

Part 1 Form (ICR):

View / Edit Part 1 Form (ICR)

Part 2 Forms (IC):

- 1 View / Edit [Financial Data Match Result File (CD Rom Transmission)]
- 2 View / Edit [Election Form]
- 3 View / Edit [Financial Data Match Result File (Electronic Transmitters)]
- 4 View / Edit []
- 5 View / Edit []
- 6 View / Edit []
- 7 View / Edit []
- 8 View / Edit []
- 9 View / Edit ∏
- 10 View / Edit []

Summary of IC/Part 2 Burden:

Adjustment New in Agency **Total** Agency Currently Requested Statute Discretion Estimate Violation **Approved Annual Responses** 1,362 1,362 0 0 0 0 0 0 Annual Hour Burden 493 0 493 0 0 0 0 0 Annual Cost Burden \$424,519 424,519

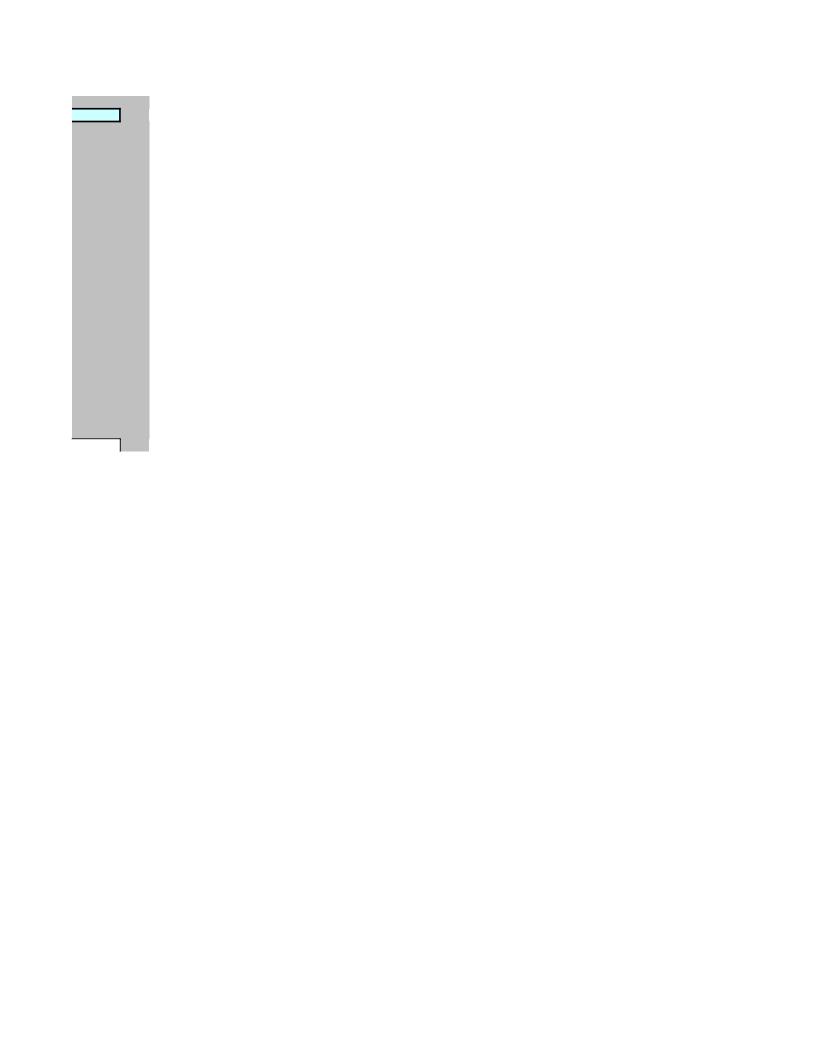
Change Due to

1. Agency/Subagency originating requ	est OCSE		4. OMB Con	trol or reference #	0970-0196
2. Title Financial Institution Data Mat	С				
3. Type of Request					
5. Type of Review Requested:		6.	Requested Expirat	ion Date:	
Regular Delegated hv.			Other:	trom trom approval reviews)	date (maxi
(if Emergency, enter justification – 4000 (characters max)		Specify date: *OR* Number of N	Months from Approve	ai Date:
7. Abstract: (4000 characters maximur	n)				
8. Authorizing Statute(s):	T:41-	Cantina	Nama		
	Title 42	Section 666(a)(17)	Name Financial Inst	itution D	
	Congress No.	Sequence No.	Section	Name	
	Congress ive.	Coquence No.	Codion	Tame	
	Title	Section	Name		
	Title	Section	Name		
9. Associated Rulemaking Information RIN: Federal Register Citation:	(eg: 9999-XX99)	Stage of rulemakin	g		
Volume: For a Proposed Rule, OMB will not consider For a Final Rule, please put the ICR reference For ICRs associated with Interim Final or Fin	e number for the ICR reviewed at	the proposed rule stage in Bo			
10. Federal Register Notices and Com					
60 day notice Volume: 30 day notice Volume:	75 Page No		cation Date: 8/	/3/2010	3
Did the Agency receive public comm	ents on this ICR?	O 7 O	No		
11. Annual Cost to the Federal Govern	ment:	\$207,000			
12. Does this ICR contain surveys, cer Yes (ATTACTI PART & OT Supporting Statement)	suses, or employ statistic	cal methods?			
13. Is the Supporting Statement intend	led to be a Privacy Impact	t Assessment required	by the E-Governm	ent Act of 2002?	
					Eil
14. Agency Contact:	First Na	me Last	Name P	hone	Email
14. Agency Contact: Primary Contact (Will be sent to OM Secondary Contact:		me Last Shav Mars	v 2	02-260-2977 02-260-5479	jean.shaw@ matthew.ma

	Inform	ation Collection Budget	(ICB)	
If a change in burden is due to a Program Change Due to New Statute, identify the Citations for New Statutory Requirements:				
ii a change iii burden is due to a Progra	Congress No.	Sequence No.	Section	Name
	Congress No.	Coquento No.	Coulon	rame
			_	
	Congress No.	Sequence No.	Section	Name
	Congress No.	Sequence No.	Section	Name
	Congress No.	Seguence No.	Section	Name
	Congress ris:	- Coquenico Hei		- Tame
			•	
If Program Change is due to Agency Dis	corotion places estano	rizo the reduction Burds	n raduation from	
il Program Change is due to Agency Dis	scretion, please catego	Tize the reduction. Burde	in reduction from:	
If Program Change is due to Agency Dis	scretion, please catego	rize the increase in burd	en. Burden increase	caused by:
Explain the reasons for any program ch	anges or adjustments	reported: that is, provide	a short statement h	ow the reduction in burden
was achieved or why the increase in bu	•	• • •		
elaborate in the Supporting Statement.)				




acf.hhs.gov rsolais@ac



	<u>View / Edit Part 1 - ĮFinanciai institutio</u>	on Data Matcj Go to Template Summary
4 777	WEIL (OD D. T)	
1. Title: Financial Data Match R	esult File (CD Rom Transmission)	
2. Is this a Common Form?	3. Obligation to Respond	4. Frequency of reporting (c
O Yes O No O N/A	Voluntary Required to obtain or retain lyandar	□ Hou □ báii □ Vveek □ Mont □ Yean
5. CFR Citation(s) for the informati	on collection under review (if applicable)	
Title:	Part:	
Title:	Part: Part:	
Title:	Part:	
7. Federal Enterprise Architecture Line of Business / Subfuction	Business Reference Model (Required for any Reporting Require	ments)
8. Privacy Act System of Records	(if applicable)	
Title: Location and Collection	System	
FR Citation:	Title: Page No.: 51446	Date: 9/7/2007

9. Number of Respondents	Affected Public		
	☐ ITIUIVIUU		
Total # 259	ארוימת ליים איני איני איני איני איני איני איני א	ldc .	
Small Entity # 0	Scateru	ucai, ur muai	
Percent Electronic 100	6 Coveran	nonto	
	O Federal		
40.5	Covorna		
10. Frequency: How often on average will eac	h respondent respond to the Information Collecti	ion?	
Number of Responses per Respondent	4 Per		
rumber of responses per respondent	101		
Calculated: Annual Frequency = 4 times a ye	ear (per respondent)		
Calculated: Annual Number of Responses =	1036 a year		
44.11			
11. Hour and Cost Burden		-UI	
Enter the hours and cost (per response) brok	ken out by reporting, record keeping, and third-party	uisciosure.	
Time Per		Hours Per	Annual Hour Burden
Response 0.33	in	Response 0.33	341.88
Record Keeping 0.33	in	0.55	0
Third party disclosure	in	0	0
Total: 0.33	""	0.33	341.88
1014.		0.00	0-1100
(Cost calculations should match the Support	ng Statement Section A, question 13.)		
Cost Per	Annual Cost		
Response	Burden		
Reporting \$344.44	\$356,839.84		
Record Keeping	\$0.00		
Third party disclosure	\$0.00		
Total: \$344.44	\$356,839.84		
12 Annual Decompose and Burden			
12. Annual Responses and Burden	Change Due to		
	Adjustment in Agency Agency		Currently
Total Requested	New Statute Discretion Estimate	Violation	Approved
Annual Responses 1,036	1,036		
Annual Hour Burden 342	342		
Annual Cost Burden \$356,840	356,840		
4000,010			


neck all that apply)
Dearch Semi- Stemindir Coccasion



	<u>View / Edit Part 1 - [Financial Institution]</u>	Data Matc Go to Template Summary
1. Title: Election Form		
2. Is this a Common Form?	3. Obligation to Respond	4. Frequency of reporting (ch
O Yes O No O N/A	Voluntary Required to obtain or retain brandian	□ Dan □ Vveek □ Mont □ Yean
5. CFR Citation(s) for the information	n collection under review (if applicable)	
Title:	Part:	
Title:	Part: Part:	
Title:	Part:	
7. Federal Enterprise Architecture B	susiness Reference Model (Required for any Reporting Requirem	ents)
Line of Business / Subfuction		
8. Privacy Act System of Records (i	f applicable)	
Title: Location and Collection S	System	
FR Citation:	Title: Page No.: 51446	Date: 9/7/2007

9. Number of Respondents Total # 122 Small Entity # 0 Percent Electronic 5 %	Affected Public Individuals of Physical Control of Thibal State, Local, or Thibal Feveraments	
10. Frequency: How often on average will each respondent respond to	the Information Collection?	
Number of Responses per Respondent	1 Per	
Calculated: Annual Frequency = 1 times a year (per respondent)		
Calculated: Annual Number of Responses = 122 a year		
11. Hour and Cost Burden Enter the hours and cost (per response) broken out by reporting, record	keeping, and third-party disclosure.	
Time Per Response	Hours Per Annual Hour Response Burden	
Reporting 0.5 in		61
Record Keeping in	0	0
Third party disclosure in	0	0
Total: 0.5	0.5	61
(Cost calculations should match the Supporting Statement Section A, q	uestion 13.)	
Cost Per Annual Cost		
Response Burden Reporting \$21.00 \$2,562.00		
Record Keeping \$0.00		
Third party disclosure \$0.00		
Total: \$21.00 \$2,562.00		
12. Annual Responses and Burden		
	Change Due to	
	Adjustment in	
Age Total Requested New Statute Discre		
Annual Responses 122	122	
Annual Hour Burden 61	61	
Annual Cost Burden \$2,562	2,562	


neck all that apply)
Dearch Semi- Stemindir Coccasion



	<u>View / Edit Part 1 - ĮFinanciai institution</u>	Data Matcj Go to Template Summary
Title: Financial Data Match F	Result File (Electronic Transmitters)	
Financial Data Match	Result File (Electronic Transmitters)	
2. Is this a Common Form?	3. Obligation to Respond	4. Frequency of reporting (ch
O Yes O No O N/A	Voluntary Required to obtain or retain โกลาณ์สำ	D'An Vveek Woont T'ean
5. CFR Citation(s) for the informa	tion collection under review (if applicable)	
Title:	Part:	
Title:	Part: Part:	
Title:	Part:	
Title:	Part:	
7. Federal Enterprise Architecture	e Business Reference Model (Required for any Reporting Requirem	nents)
Line of Business / Subfuction		
8. Privacy Act System of Records	; (if applicable)	
Title: Location and Collection	n System	
FR Citation:	Title: Page No.:	Date:

State Public Total # Small Entity # Percent Electronic 100 96		
Small Entity # Percent Electronic 100 % Seatter Louan, Or Tribual Feweramont Statter Louan, Or Tribual Feweramont Seatter Louan, Or Tribual Feweramont Seatter Louan, Or Tribual Feweramont Seatter Louan, Or Tribual Feweramont Collection? Number of Responses per Respondent 4 Per Calculated: Annual Frequency = 4 times a year (per respondent) Calculated: Annual Frequency = 4 times a year (per respondent) Calculated: Annual Prequency = 4 times a year (per respondent) Calculated: Annual Prequency = 4 times a year (per respondent) Calculated: Annual Prequency = 4 times a year (per respondent) Calculated: Annual Prequency = 4 times a year (per respondent) Calculated: Annual Prequency = 4 times a year (per respondent) Calculated: Annual Prequency = 4 times a year (per respondent) Calculated: Annual Prequency = 4 times a year (per respondent) Calculated: Annual Prequency = 4 times a year (per respondent) Calculated: Annual Prequency = 4 times a year (per respondent) Calculated: Annual Hour Surdent in Annual Prequency Agency Agency Agency Agency Approved Sunday Approved Sunday	9. Number of Respondents	
Small Entity # Percent Electronic 100 % Scatte; FLOUAI, OF THINAI Feduration to Collection? 10. Frequency: How often on average will each respondent respond to the Information Collection? Number of Responses per Respondent 4 Per Calculated: Annual Frequency = 4 times a year (per respondent) Calculated: Annual Frequency = 4 times a year (per respondent) Calculated: Annual Number of Responses = 204 a year 11. Hour and Cost Burden Enter the hours and cost (per response) broken out by reporting, record keeping, and third-party disclosure. Time Per Response Reporting Per Response O.4433333333333 Po.44 Record Keeping Price Per Percord Response Po.44 Signal Po.44 Portion Po.44 Portion Portio	Total # 51	
10. Frequency: How often on average will each respondent respond to the Information Collection? Number of Responses per Respondent Calculated: Annual Frequency = 4 times a year (per respondent) Calculated: Annual Frequency = 4 times a year (per respondent) Calculated: Annual Frequency = 4 times a year (per respondent) Calculated: Annual Frequency = 4 times a year (per respondent) Calculated: Annual Frequency = 4 times a year (per respondent) Calculated: Annual Frequency = 4 times a year (per respondent) Calculated: Annual Frequency = 4 times a year (per respondent) Calculated: Annual Frequency = 4 times a year (per respondent) Calculated: Annual Frequency = 4 times a year (per respondent) Calculated: Annual Frequency = 4 times a year (per respondent) Calculated: Annual Frequency = 4 times a year (per respondent) Calculated: Annual Frequency = 4 times a year (per respondent) Time Per Response Response Reporting		
Number of Responses per Respondent Calculated: Annual Frequency = 4 times a year (per respondent) Calculated: Annual Number of Responses = 204 a year 11. Hour and Cost Burden Enter the hours and cost (per response) broken out by reporting, record keeping, and third-party disclosure. Time Per Response Reporting Record Keeping Total: 26.6 Reporting Total: Cost Per Response Reporting Record Keeping Third party disclosure Total: Cost Per Response Burden S65,116.80	*	Skale, Local, or Tribal
Number of Responses per Respondent Calculated: Annual Frequency = 4 times a year (per respondent) Calculated: Annual Number of Responses = 204 a year 11. Hour and Cost Burden Enter the hours and cost (per response) broken out by reporting, record keeping, and third-party disclosure. Time Per Response Reporting Record Keeping Total: 26.6 Reporting Total: Cost Per Response Reporting Record Keeping Third party disclosure Total: Cost Per Response Burden S65,116.80		S Feveramente
Number of Responses per Respondent Calculated: Annual Frequency = 4 times a year (per respondent) Calculated: Annual Number of Responses = 204 a year 11. Hour and Cost Burden Enter the hours and cost (per response) broken out by reporting, record keeping, and third-party disclosure. Time Per Response Reporting Record Keeping Total: 26.6 Reporting Total: Cost Per Response Reporting Record Keeping Third party disclosure Total: Cost Per Response Burden S65,116.80	40 -	Covernment
Calculated: Annual Number of Responses = 204 a year 11. Hour and Cost Burden Enter the hours and cost (per response) broken out by reporting, record keeping, and third-party disclosure. Time Per Response Reporting Record Keeping Third party disclosure Total: Cost Per Response Reporting Record Keeping Total: Cost Per Response Reporting Record Keeping Total: Cost Per Response Reporting Record Keeping Third party disclosure Total: Cost Per Response Reporting Record Keeping Third party disclosure Total: Cost Per Response Reporting Record Keeping Third party disclosure Total: Cost Per Response Reporting Record Keeping Third party disclosure Total: Cost Per Response Reporting Record Keeping Total: Cost Per Response Solution Solution Solution Solution Solution Solution Adjustment in Agency Discretion Adjustment in Agency Discretion Estimate Violation Approved Approved Approved Approved	10. Frequency: How oπen on average will each respondent respo	and to the information Collection?
Calculated: Annual Number of Responses = 204 a year 11. Hour and Cost Burden Enter the hours and cost (per response) broken out by reporting, record keeping, and third-party disclosure. Time Per Response Reporting Record Keeping Third party disclosure Total: 26.6 in 0.4433333333333 90.44 (Cost calculations should match the Supporting Statement Section A, question 13.) Cost Per Response Reporting Record Keeping Third party disclosure Si319.20 S65,116.80 Record Keeping Third party disclosure Total: Cost Per Response Reporting Record Keeping Third party disclosure Total: Cost Per Response Si319.20 S65,116.80 S65,1	Number of Responses per Respondent	4 Per
Time Per Response Reporting Total: 26.6 in O.443333333333 90.44 (Cost calculations should match the Supporting Statement Section A, question 13.) Cost Per Response Reporting Record Keeping Third party disclosure Total: 26.6 Section A, question 13.) Cost Per Response Reporting Statement Section A, question 13.) Cost Per Response Burden Section A, question 13.) Cost Per Response Burden Section A, question 13.) Cost Per Response Sand Burden Section A, question 13.) Cost Per Response Sand Burden Section A, question Section Sectio	Calculated: Annual Frequency = 4 times a year (per respondent)	
Enter the hours and cost (per response) broken out by reporting, record keeping, and third-party disclosure. Time Per Response Reporting 26.6 in 0.4433333333333 90.44 Record Keeping Third party disclosure 1 10.4433333333333 90.44 (Cost calculations should match the Supporting Statement Section A, question 13.) Cost Per Response Burden Reporting \$319.20 \$65,116.80 Record Keeping Third party disclosure \$0.00 Total: \$319.20 \$65,116.80 12. Annual Responses and Burden Total Requested New Statute Response Adjustment in Agency Agency Agency Agency Agency Approved Annual Responses Annual Hour Burden 90 90 90 90	Calculated: Annual Number of Responses = 204 a year	
Time Per Response	11. Hour and Cost Burden	
Response	Enter the hours and cost (per response) broken out by reporting,	record keeping, and third-party disclosure.
Response		
Reporting Record Keeping Third party disclosure Total: 26.6 In		
Record Keeping Third party disclosure Total: 26.6 Cost Per Response Reporting Record Keeping Third party disclosure Total: Cost Per Response Burden \$319.20 \$65,116.80 \$0.00 \$0.4433333333333333333333333333333333333		
Third party disclosure Total: 26.6 (Cost calculations should match the Supporting Statement Section A, question 13.) Cost Per Response Reporting Record Keeping Third party disclosure Total: \$319.20 \$65,116.80 \$0.00 \$0.00 Third party disclosure Total: \$319.20 \$65,116.80 Change Due to Adjustment in Adjustment in Adjustment in Adjustment in Adjustment in Approved Annual Responses Annual Responses Annual Hour Burden 204 Annual Hour Burden 10 0 0.443333333333333333333333333333333333		
(Cost calculations should match the Supporting Statement Section A, question 13.) Cost Per Response Burden \$319.20 \$65,116.80 \$0.00 \$. •	
Cost Per Response Surden \$319.20 \$65,116.80 \$0.00 \$0.00 \$10.0		0.44333333333 90.44
Cost Per Response Surden \$319.20 \$65,116.80 \$0.00 \$0.00 Total: \$319.20 \$65,116.80		
Cost Per Response Surden \$319.20 \$65,116.80 \$0.00 \$0.00 \$10.0	(Cost calculations should match the Supporting Statement Section	n A question 12 \
Resporting	(Cost calculations should mater the Supporting Statement Section	ii A, question 13.)
Reporting		
Record Keeping Third party disclosure Total: \$319.20 \$65,116.80 12. Annual Responses and Burden Total Requested New Statute Annual Responses Annual Hour Burden \$0.00 \$\$85,116.80 Change Due to Adjustment in Agency Agency Discretion Estimate Violation Approved Approved 204 Annual Hour Burden \$0.00 \$\$19.00 \$\$19.00 \$\$ \$0.00 \$\$ \$\$19.00 \$\$ \$\$19.00 \$\$ \$\$ \$\$ \$\$ \$\$ \$\$ \$\$ \$\$ \$\$ \$\$ \$\$ \$\$ \$		
Solution		
Total: \$319.20 \$65,116.80		
12. Annual Responses and Burden Change Due to Adjustment in Agency Agency Estimate Violation Annual Responses Annual Hour Burden Output Currently Approved Approved Output Approved Output Approved Output		
Change Due to Adjustment in Agency Agency Agency Discretion Estimate Violation Annual Responses Annual Hour Burden Currently Approved 204 90 90	10tal. \$319.20 \$65,116.60	
Annual Responses Annual Hour Burden Total Requested New Statute Agency Discretion Agency Estimate Agency Estimate Violation Approved Approved Outrently Approved Approved Approved Approved Approved Approved Annual Hour Burden	12. Annual Responses and Burden	
Annual Responses Annual Hour Burden Total Requested New Statute New Statute New Statute Agency Agency Estimate Violation Approved Approved 204 Approved 90 90 90		Change Due to
Annual Responses Annual Hour Burden Total Requested New Statute Discretion Estimate Violation Approved 204 204 90 90		
Annual Responses 204 204 Annual Hour Burden 90 90	Total Requested New Statute	
Annual Hour Burden 90 90		
Annual Cost Burden \$65,117 65,117		
	Annual Cost Burden \$65,117	65,117


neck all that apply)
Dearch Semi- Stemindir Coccasion



	View / Edit Part 1 - [Financial Institution	Data Matc] Go to Template Summary
1. Title:		
2. Is this a Common Form?	3. Obligation to Respond	4. Frequency of reporting (ch
O Yes O No O N/A	Voluntary Required to obtain or retain handar	□ tháii □ Vveek □ Worit □ tháir
5. CFR Citation(s) for the inform	nation collection under review (if applicable)	
Title:	Part:	
Title:	Part: Part:	
Title:	Part:	
Title:	Part:	
7. Federal Enterprise Architectu	re Business Reference Model (Required for any Reporting Requiren	nents)
Line of Business / Subfuction		
8. Privacy Act System of Record	ds (if applicable)	
Title:		
FR Citation:	Title: Page No.:	Date:

9. Number of Respondents				Affected Public			
Total #				O			
Small Entity #	0			> Privare	NIAC .		
Percent Electronic	0 %			× Scate;r∟	Juai, ur i iiba	u	
r creent Electronic				∠ Fewerar	nonto		
				U Cavarar	nont		
10. Frequency: How often on	average will each	respondent resp	oond to the Inf	ormation Collect	ion?		
Number of Responses per	r Respondent			Per			
Calculated: Annual Freque	ency = 0 times a yea	ar (per responden	t)				
Calculated: Annual Number	er of Responses = (0 a year					
11. Hour and Cost Burden							
Enter the hours and cost (per response) broke	en out by reporting	a. record keepin	g. and third-party	disclosure.		
(, , ,		,	3,			
	Time Per				Hours Per	Annual Hour	
_	Response				Response	Burden	
Reporting		in			()	0
Record Keeping		in			()	0
Third party disclosure		in			(0
Total:	0				()	0
(Cost calculations should i	match the Sunnortin	ng Statement Sect	ion A guestion	13)			
(Cost calculations should i	materrate Supportin	ig Statement Seet	ion A, question	10.)			
	Cost Per	Annual Cost					
	Response	Burden					
Reporting		\$0.00					
Record Keeping		\$0.00					
Third party disclosure Total:	\$0.00	\$0.00 \$0.00					
i otai.	\$0.00	\$0.00					
12. Annual Responses and B	Burden						
·			Chang	e Due to			7
				Adjustment in			
			Agency	Agency		Currently	
	Total Requested	New Statute	Discretion	Estimate	Violation	Approved	4
Annual Responses	0		0				
Annual Hour Burden Annual Cost Burden	0 \$0		0				
Annual Cost Burden	\$0		0				


neck all that apply)
Dearch Semi- Stemindir Coccasion



	View / Edit Part 1 - [Financial Institution	Data Matc] Go to Template Summary
1. Title:		
2. Is this a Common Form?	3. Obligation to Respond	4. Frequency of reporting (ch
O Yes O No O N/A	Voluntary Required to obtain or retain handar	□ tháii □ Vveek □ Worit □ tháir
5. CFR Citation(s) for the inform	nation collection under review (if applicable)	
Title:	Part:	
Title:	Part: Part:	
Title:	Part:	
Title:	Part:	
7. Federal Enterprise Architectu	re Business Reference Model (Required for any Reporting Requiren	nents)
Line of Business / Subfuction		
8. Privacy Act System of Record	ds (if applicable)	
Title:		
FR Citation:	Title: Page No.:	Date:

9. Number of Respondents		Affected Public	
	() ITIUIVIUUAIS UI	
Total #		∠ ษกงลณะ olds	
Small Entity # Percent Electronic	%	≺ Scate;r∟ucai, ur πidai	_
Percent Electronic	70	∠ Feveramente	
	(Covernment	
10. Frequency: How often on average will each	h respondent respond to the Info	rmation Collection?	
Number of Responses per Respondent		Per	
Calculated: Annual Frequency = 0 times a year	ear (per respondent)		
Calculated: Annual Number of Responses =	0 a year		
11. Hour and Cost Burden			
Enter the hours and cost (per response) brok	ken out by reporting, record keeping	, and third-party disclosure.	
Time Per		Hours Per	Annual Hour
Response	in [Response	Burden
Reporting Record Keeping	inin	0	0
Third party disclosure	in -	\dashv 0	0
Total: 0			0
(Cost calculations should match the Support	ing Statement Section A, question 1	.3.)	
Cost Per	Annual Cost		
Response	Burden		
Reporting	\$0.00		
Record Keeping	\$0.00		
Third party disclosure	\$0.00 \$0.00		
Total: \$0.00	\$0.00		
12. Annual Responses and Burden			
	Change	Due to	
		Adjustment in	
Total Requested	Agency New Statute Discretion	Agency Estimate Violation	Currently Approved
Annual Responses 0	1 New Statute Discretion 0	Louinato	, ipproved
Annual Hour Burden 0	0		
Annual Cost Burden \$0	0		


neck all that apply)
Dearch Semi- Stemindir Coccasion



	View / Edit Part 1 - [Financial Institution	Data Matc] Go to Template Summary
1. Title:		
2. Is this a Common Form?	3. Obligation to Respond	4. Frequency of reporting (ch
O Yes O No O N/A	Voluntary Required to obtain or retain handar	□ tháii □ Vveek □ Worit □ tháir
5. CFR Citation(s) for the inform	nation collection under review (if applicable)	
Title:	Part:	
Title:	Part: Part:	
Title:	Part:	
Title:	Part:	
7. Federal Enterprise Architectu	re Business Reference Model (Required for any Reporting Requiren	nents)
Line of Business / Subfuction		
8. Privacy Act System of Record	ds (if applicable)	
Title:		
FR Citation:	Title: Page No.:	Date:

9. Number of Respondents		Affected Public	
	() ITIUIVIUUAIS UI	
Total #		∠ ษกงลณะ olds	
Small Entity # Percent Electronic	%	≺ Scate;r∟ucai, ur πidai	_
Percent Electronic	70	∠ Feveramente	
	(Covernment	
10. Frequency: How often on average will each	h respondent respond to the Info	rmation Collection?	
Number of Responses per Respondent		Per	
Calculated: Annual Frequency = 0 times a year	ear (per respondent)		
Calculated: Annual Number of Responses =	0 a year		
11. Hour and Cost Burden			
Enter the hours and cost (per response) brok	ken out by reporting, record keeping	, and third-party disclosure.	
Time Per		Hours Per	Annual Hour
Response	in [Response	Burden
Reporting Record Keeping	inin	0	0
Third party disclosure	in -	\dashv 0	0
Total: 0			0
(Cost calculations should match the Support	ing Statement Section A, question 1	.3.)	
Cost Per	Annual Cost		
Response	Burden		
Reporting	\$0.00		
Record Keeping	\$0.00		
Third party disclosure	\$0.00 \$0.00		
Total: \$0.00	\$0.00		
12. Annual Responses and Burden			
	Change	Due to	
		Adjustment in	
Total Requested	Agency New Statute Discretion	Agency Estimate Violation	Currently Approved
Annual Responses 0	1 New Statute Discretion 0	Louinato	, ipproved
Annual Hour Burden 0	0		
Annual Cost Burden \$0	0		


neck all that apply)
Dearch Semi- Stemindir Coccasion



	View / Edit Part 1 - [Financial Institution	Data Matc] Go to Template Summary
1. Title:		
2. Is this a Common Form?	3. Obligation to Respond	4. Frequency of reporting (ch
O Yes O No O N/A	Voluntary Required to obtain or retain handar	□ tháii □ Vveek □ Worit □ tháir
5. CFR Citation(s) for the inform	nation collection under review (if applicable)	
Title:	Part:	
Title:	Part: Part:	
Title:	Part:	
Title:	Part:	
7. Federal Enterprise Architectu	re Business Reference Model (Required for any Reporting Requiren	nents)
Line of Business / Subfuction		
8. Privacy Act System of Record	ds (if applicable)	
Title:		
FR Citation:	Title: Page No.:	Date:

9. Number of Respondents		Affected Public	
	() ITIUIVIUUAIS UI	
Total #		∠ ษกงลณะ olds	
Small Entity # Percent Electronic	%	≺ Scate;r∟ucai, ur πidai	_
Percent Electronic	70	∠ Feveramente	
	(Covernment	
10. Frequency: How often on average will each	h respondent respond to the Info	rmation Collection?	
Number of Responses per Respondent		Per	
Calculated: Annual Frequency = 0 times a year	ear (per respondent)		
Calculated: Annual Number of Responses =	0 a year		
11. Hour and Cost Burden			
Enter the hours and cost (per response) brok	ken out by reporting, record keeping	, and third-party disclosure.	
Time Per		Hours Per	Annual Hour
Response	in [Response	Burden
Reporting Record Keeping	inin	0	0
Third party disclosure	in -	\dashv 0	0
Total: 0			0
(Cost calculations should match the Support	ing Statement Section A, question 1	.3.)	
Cost Per	Annual Cost		
Response	Burden		
Reporting	\$0.00		
Record Keeping	\$0.00		
Third party disclosure	\$0.00 \$0.00		
Total: \$0.00	\$0.00		
12. Annual Responses and Burden			
	Change	Due to	
		Adjustment in	
Total Requested	Agency New Statute Discretion	Agency Estimate Violation	Currently Approved
Annual Responses 0	1 New Statute Discretion 0	Louinato	, ipproved
Annual Hour Burden 0	0		
Annual Cost Burden \$0	0		


neck all that apply)
Dearch Semi- Stemindir Coccasion



	View / Edit Part 1 - [Financial Institution	Data Matc] Go to Template Summary
1. Title:		
2. Is this a Common Form?	3. Obligation to Respond	4. Frequency of reporting (ch
O Yes O No O N/A	Voluntary Required to obtain or retain handar	□ tháii □ Vveek □ Worit □ tháir
5. CFR Citation(s) for the inform	nation collection under review (if applicable)	
Title:	Part:	
Title:	Part: Part:	
Title:	Part:	
Title:	Part:	
7. Federal Enterprise Architectu	re Business Reference Model (Required for any Reporting Requiren	nents)
Line of Business / Subfuction		
8. Privacy Act System of Record	ds (if applicable)	
Title:		
FR Citation:	Title: Page No.:	Date:

9. Number of Respondents		Affected Public	
	() ITIUIVIUUAIS UI	
Total #		∠ ษกงลณะ olds	
Small Entity # Percent Electronic	%	≺ Sαtુ;r∟υυαι, υππυαι	
Percent Electronic	70	✓ Feueramonto	
	(Covernment	
10. Frequency: How often on average will each	h respondent respond to the Info	rmation Collection?	
Number of Responses per Respondent		Per	
Calculated: Annual Frequency = 0 times a year	ear (per respondent)		
Calculated: Annual Number of Responses =	0 a year		
11. Hour and Cost Burden			
Enter the hours and cost (per response) brok	ken out by reporting, record keeping	, and third-party disclosure.	
Time Per		Hours Per	Annual Hour
Response	in [Response	Burden
Reporting Record Keeping	inin	0	0
Third party disclosure	in -	- 0	0
Total: 0			0
(2		- \	
(Cost calculations should match the Support	ing Statement Section A, question 1	3.)	
Cost Per	Annual Cost		
Response	Burden		
Reporting	\$0.00		
Record Keeping	\$0.00		
Third party disclosure	\$0.00 \$0.00		
Total: \$0.00	\$0.00		
12. Annual Responses and Burden			
	Change	Due to	
		Adjustment in	
Total Requested	Agency New Statute Discretion	Agency Estimate Violation	Currently Approved
Annual Responses 0	1 New Statute Discretion 0	Louinate	, ipproved
Annual Hour Burden 0	0		
Annual Cost Burden \$0	0	1	


neck all that apply)
Dearch Semi- Stemindir Coccasion



	View / Edit Part 1 - [Financial Institution	n Data Matc] Go to Template Summary
1. Title:		
2. Is this a Common Form?	3. Obligation to Respond	4. Frequency of reporting (ch
O Yes O No O N/A	Voluntary Required to obtain or retain brandar	Ubán Vveek Mont htean
5. CFR Citation(s) for the inform	ation collection under review (if applicable)	
Title: Title: Title:	Part: Part: Part:	
Title:	Part: Part:	
7. Federal Enterprise Architectu	re Business Reference Model (Required for any Reporting Requirer	ments)
Line of Business / Subfuction		
8. Privacy Act System of Record	ls (if applicable)	
Title:		
FR Citation:	Title: Page No.:	Date:

9. Number of Respondents			Α	ffected Public			
Total # Small Entity # Percent Electronic	%			1	lde voai, or muar	3	
10. Frequency: How often on a	erage will each res	pondent respo	nd to the Infor	mation Collecti	on?		
Number of Responses per R	espondent			Per			
Calculated: Annual Frequenc	y = 0 times a year (p	er respondent)					
Calculated: Annual Number of	of Responses = 0 a y	ear					
11. Hour and Cost Burden Enter the hours and cost (per	r response) broken o	ut by reporting,	record keeping,	and third-party	disclosure.		
	Time Per Response				Hours Per Response	Annual Hour Burden	
Reporting		in		7	. 0	0	
Record Keeping		in			0	0	
Third party disclosure		in		_	0	0	
Total:	0	_		_	0	0	
(Cost calculations should ma	tch the Supporting St	atement Sectio	n A, question 1	3.)			
		nual Cost					
Reporting	Response E	Burden \$0.00					
Record Keeping		\$0.00					
Third party disclosure		\$0.00					
Total:	\$0.00	\$0.00					
12. Annual Responses and Bur	den						
			Change l	Due to			
				Adjustment in		Commonath	
Tota	al Requested Nev	w Statute	Agency Discretion	Agency Estimate	Violation	Currently Approved	
Annual Responses	0		0	I			
Annual Hour Burden	0		0				
Annual Cost Burden	\$0		0				

neck all that apply)	
Teck all that apply) Every Quarde Semi- Breninith Onc Occasion	



	<u>View / Edit Part 1 - [Financial Institution</u>	Data Matc] Go to Template Summary
1. Title:		
2. Is this a Common Form?	3. Obligation to Respond	4. Frequency of reporting (ch
O Yes O No O N/A	Voluntary κευμπευ το ουταπτ οι τεταπτ καπτά	D'éan
5. CFR Citation(s) for the inform	nation collection under review (if applicable)	
Title:	Part:	
Title:	Part: Part:	
Title:	Part:	
Title:	Part:	
7. Federal Enterprise Architectu	ure Business Reference Model (Required for any Reporting Requiren	nents)
Line of Business / Subfuction	1	
8. Privacy Act System of Record	ds (if applicable)	
Title:		
FR Citation:	Title: Page No.:	Date:

9. Number of Respondents		Affected Public	
	() ITIUIVIUUAIS UI	
Total #		∠ ษกงลณะ olds	
Small Entity # Percent Electronic	%	≺ Sαtુ;r∟υυαι, υππυαι	
Percent Electronic	70	✓ Feueramonto	
	(Covernment	
10. Frequency: How often on average will each	h respondent respond to the Info	rmation Collection?	
Number of Responses per Respondent		Per	
Calculated: Annual Frequency = 0 times a year	ear (per respondent)		
Calculated: Annual Number of Responses =	0 a year		
11. Hour and Cost Burden			
Enter the hours and cost (per response) brok	ken out by reporting, record keeping	, and third-party disclosure.	
Time Per		Hours Per	Annual Hour
Response	in [Response	Burden
Reporting Record Keeping	inin	0	0
Third party disclosure	in -	- 0	0
Total: 0			0
(2		- \	
(Cost calculations should match the Support	ing Statement Section A, question 1	3.)	
Cost Per	Annual Cost		
Response	Burden		
Reporting	\$0.00		
Record Keeping	\$0.00		
Third party disclosure	\$0.00 \$0.00		
Total: \$0.00	\$0.00		
12. Annual Responses and Burden			
	Change	Due to	
		Adjustment in	
Total Requested	Agency New Statute Discretion	Agency Estimate Violation	Currently Approved
Annual Responses 0	1 New Statute Discretion 0	Louinate	, ipproved
Annual Hour Burden 0	0		
Annual Cost Burden \$0	0	1	

neck all that apply)
Dearch Semi- Stemindir Coccasion

