


Social Science Program National Park Service U.S. Department of the Interior

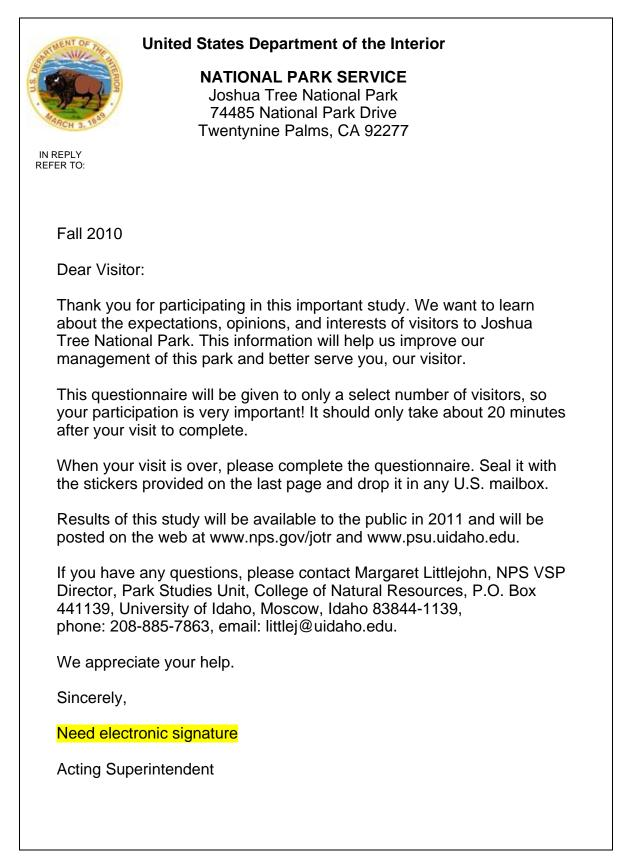
Visitor Services Project

Joshua Tree National Park

Visitor Study



OMB Control Number 1024-0224 Expiration Date:



DIRECTIONS					
 Please have the selected individual (at least 16 years old) complete this questionnaire. Answer the questions carefully since each question is different. For questions that use circles (O), please mark your answer by filling in the circle with black or blue ink, or a pencil with dark (e.g. #2) lead. 					
Like this: Not like this: Not $($					
4) Seal it with the stickers provided.5) Drop it in a U.S. mailbox.Thank you!					

PRIVACY ACT and PAPERWORK REDUCTION ACT statement:

16 U.S.C. 1a-7 authorizes collection of this information. This information will be used by park managers to better serve the public. Response to this request is voluntary. No action may be taken against you for refusing to supply the information requested. Your name is requested for follow-up mailing purposes only. When analysis of the questionnaire is completed, all name and address files will be destroyed. Thus the permanent data will be anonymous. Please do not put your name or that of any member of your group on the questionnaire. An agency may not conduct or sponsor, and a person is not required to respond to, a collection of information unless it displays a currently valid OMB control number.

Burden estimate statement: Public reporting burden for this form is estimated to average 20 minutes per response. Direct comments regarding the burden estimate or any other aspect of this form to Margaret Littlejohn, NPS Visitor Services Project, College of Natural Resources, University of Idaho, P.O. Box 441139, Moscow, ID, 83844-1139; email: littlej@uidaho.edu.

NOTE: In this questionnaire "personal group" is defined as anyone that you are visiting the park with, such as spouse, family, friends, etc. This does not include the larger group that you might be traveling with, such as school, church, scouts, or tour group. [2. TPLAN11] a) Prior to this visit, how did you and your personal group obtain information 1. about Joshua Tree National Park (NP)? Please mark (•) all that apply in column (a). b) If you were to visit Joshua Tree NP in the future, how would you and your personal group prefer to obtain information about the park? Please mark (•) all that apply in column (b). a) Prior to this visit b) Prior to future visits Ο Did not obtain information prior to visit **→** Go to part b of this question 0 Ο Joshua Tree NP website: www.nps.gov/jotr 0 0 Social media (such as Facebook, Twitter, etc.) Ο Ο Ο Ο Facebook Twitter Flickr Other \mathbf{O} Ο Other websites Ο 0 Friends/relatives/word of mouth 0 Ο Highway signs Ο O Inquiry to park via phone, mail, or email Ο O Local businesses (hotels, motels, restaurants, etc.) Ο Maps/brochures О Ο O Newspaper/magazine articles Ο 0 Other National Park Service sites/units 0 O Previous visits Ο O School class/program Ο Ο State welcome center/visitors bureau/chamber of commerce 0 Ο Television/radio programs/DVDs Ο O Travel guides/tour books (such as AAA, etc.) 0 0 Other (Please specify below)

		ational Park Visitor Study		5				
Prior to this visit Prior to future visits								
c) From the sources marked in column (a), did you and your personal group receive the type of information about the park that you needed? [2. TPLAN12]								
O No O Yes → Go to Question 2 [2. TPLAN13] d) If NO, what type of park information did you and your personal group need that was not available? Please be specific.								
	did this	visit to Joshua Tree NP fit into your personal group (●) one.	's travel pla	ans?				
0	Josl	hua Tree NP was primary destination						
0	Josl	hua Tree NP was one of several destinations						
З. а) Р is	RIATION	hua Tree NP was not a planned destination I KNOW11] this visit, were you and your personal group aware Joshua Tree NP? Please mark (●) one answer for a).	of the follc each item	wing in				
ta	alking to	and your personal group learn or learn more (via pub park staff, etc.) about these issues during this vis ase mark (●) one answer for each item in column (b	it to Joshu	signs, a Tree				
a) Av prio vis	r to		b) Lea learneo during					
Yes	No	Issue	Yes	No				
0	0	Air pollution impacts	0	0				
0	0	Damage to cryptobiotic crust (a living crust of bacteria, algae, fungi lichen and moss that decreases soil erosion and increases water and nutrient retention)	0	0				
0	0	Dark night sky	Ο	Ο				
0	0	Desert fire ecology	0	0				
0	0	Effects of climate change on the park	Ο	0				
0	0	Off-road vehicles damaging the desert	0	0				
0	0	Theft of cultural resources	Ο	0				
0	0	Theft of natural resources	Ο	Ο				
Ŭ								

O Urban/industrial development near park

0

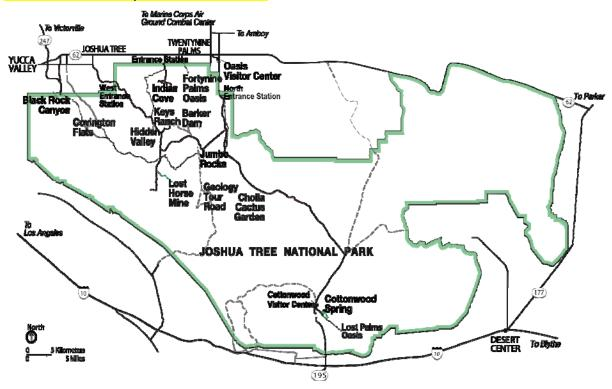
Ο

0

[1. 4.	a) Prie				nat Joshua	Tree N	IP contains Congressionally
	0	Yes	0	No		0	Not sure
[3.		TION ITIN ring this vi		a Tree I	NP, did you	ı visit tł	nese wilderness areas?
[2		Yes	0	No		0	Not sure
[3. 5.	On thi	s trip, what to the Jos	at was the p hua Tree NI	rimary ^{>} area	reason tha (within XX	t you a miles o	nd your personal group f the park) ? Please mark
	Õ	Resident	of the area	(within	XX miles o	f the pa	ark)
	0	Visit Josł	nua Tree NP)			
	0	Visit othe	r attractions	in the	area		
	0	Visit frien	ds/relatives	at the	Twentynine	Palms	U.S. Marine Corps base
	0	Visit frien	ds/relatives	in the a	area (other	than a	t the Marine Corps base)
	0	Traveling	through - u	nplann	ed visit		
	0	Business	i -				
<mark>[To</mark> 6.	a) Prio	a 2 – Trip/ or to this v	ease specify <mark>Visit Charac</mark> isit, did you for campsite	cteristic or men	nbers of yo		p attempt to make this trip?
	0	Yes	Ο	No	Go to Qı	estion	7
	b) We	re you abl	e to make c	ampsite	e reservatio	ons for	this trip?
[3. 7.	O TRIPC	-		No		al arou	ip spend visiting Joshua
1.			e list partial		•	•	ip spend visiting Joshua
		Num	ber of hours OR	, if les	s than 24 h	ours	
[3]	TRIPC2		ber of days,	if 24 h	ours or m	ore	
8.	a) At v			u and y	our person	al grou	p first enter the park?
0	Noi	th entranc	e station (T	wentyn	ine Palms)	0	Cottonwood Spring (I-10)
0	We	st entranc	e station (Jo	shua T	ree)	0	Indian Cove

JUSHUA THEE MALIOHALT AIR VISILOF OLUUY	
O Other (Please specify)	
 [3. ITIN2] b) For this trip, please list the order (1, 2, group visited the following sites in Jost please leave that line blank. Use the n you visited. 	hua Tree NP. If you did not visit a site,
Joshua Tree Visitor Center	Cholla Cactus Garden
Oasis Visitor Center	Fortynine Palms Oasis
Cottonwood Visitor Center	Lost Palms Oasis
Keys Ranch	Indian Cove
Keys View	Black Rock Canyon
Barker Dam	Lost Horse Mine
Hidden Valley	Covington Flats
Jumbo Rocks Area	Geology Tour Road
Cottonwood Spring	
Other (Please specify)	

Need to revise map—VSP can revise



[3. TRIPC13]

9. a) On this visit, did you and your personal group stay overnight away from home in Joshua Tree NP or the surrounding area (within XX miles of the park)?

8	Joshua Tree N	ational	Park Visitor Study				
[3, TF	O Yes O No → Go on to Question RIPC13]	n 10					
-	 b) Please list the number of nights you and your personal group stayed in and outside the park during this visit. 						
	Number of nights in Joshua Tree NP						
12 TI	Number of nights in the surrounding area						
[3. 17 C	 & d) In what type of lodging did you and your personal night(s)? Please mark (●) all that apply. 	group	spend the				
c) In			Irrounding area				
<u>o/ m (</u> n/a	Lodge, motel, cabin, rented condo/home, or bed & bre		0				
	RV/trailer camping	ariasi	0				
0	Tent camping in developed campground		0				
0	Backcountry campsite		0				
n/a	Personal seasonal residence		0				
0	Residence of friends or relatives		0				
0	Other (Please specify)		-				
10. C	CT22] On this visit, in which activities did you and your persona /ithin Joshua Tree NP? Please mark (●) all that apply.		o participate				
0	Attending ranger-led programs	0	Bicycling				
0	Attending field classes or other guided activities	0	Camping				
0	Backpacking overnight	0	Dayhiking				
0	Horseback riding	0	Picnicking				
0	Visiting historical or archeological sites	0	Sightseeing				
0	Bouldering (using pads and bouldering guides)	0	Visiting visitor center(s)				
0	Rock scrambling (without specialized gear or skills)		Center(3)				
0	Stargazing/viewing night sky						
0	Technical climbing (with specialized gear or skills)						
0	Walking self-guided nature trails (with brochures or sig	gns)					
0	Other (Please specify)						

[3. ACT23]

c) Which one of the above activities was the primary activity that you and your personal group participated in at Joshua Tree NP on this visit?

[6. EVALSERV21]

- 11. a) Please mark (●) all the information services and facilities that you or your personal group **used** during this visit to the Joshua Tree NP.
 - b) Next, for only those services and facilities that you or your personal group used, please rate their importance from 1-5.
 - c) Finally, for only those services and facilities that you or your personal group **used**, please rate their quality from 1-5.

a) Info Mark (rmation services/facilities used ●)	1=Not in 2=Some 3=Mode 4=Very	ed, portant? mportant ewhat important erately important important emely important	c) If used, what quality? 1=Very poor 2=Poor 3=Average 4=Good 5=Very good
0	Assistance from visitor center staff			
0	Assistance from entrance station staf	f		
0	Assistance from roving rangers			
0	Bulletin boards			
0	Climbers' coffee			
0	Joshua Tree NP website: www.nps.gov/jotr (used before or dur	ing visit)		
0	Keys Ranch tour			
0	Park brochure/map			
0	Park newspaper: Joshua Tree Guide			
0	Ranger-led programs (walks, talks, e	tc.)		
0	Roadside exhibits			
0	Sales items in visitor center (selection, price, etc.)			
0	Self-guided trail brochures			
0	Self-guided trail exhibits/signs			
0	Visitor center exhibits			

[6. EVALSERV21]

- 12. a) Please mark (●) the visitor services and facilities that you or your personal group **used** during this visit to Joshua Tree NP.
 - b) Next, for only those services and facilities that you or your personal group used, please rate their importance to your visit from 1-5.
 - c) Finally, for only those services and facilities that you or your personal group used, please rate their quality from 1-5.

-	Visitor services/facilities used	 b) If used, how important? 1=Not important 2=Somewhat important 3=Moderately important 4=Very important 5=Extremely important 	c) If used, what quality? 1=Very poor 2=Poor 3=Average 4=Good 5=Very good
0	Access for disabled persons		
0	Campgrounds		
0	Directional road signs—outside park		
0	Directional road signs—in park		
0	Emergency telephone		
0	Garbage disposal		
0	Overlooks/pullouts		
0	Park-provided water (at campgrounds and visitor centers)		
0	Paved roads		
0	Picnic areas		
0	Recycling		
0	Restrooms		
0	Trails		
0	Unpaved roads		
0	Cottonwood Visitor Center (overall)		
0	Oasis Visitor Center (overall)		

[6. OPNMGMT4]

13. Joshua Tree NP was established to preserve and protect outstanding geological features and scenery while conserving natural and cultural resources, and allowing for public enjoyment of the resources. On this visit, how important were the following attributes/resources to you? Please mark (●) one answer for each attribute/resource.

Attribute/resource	Not important	Somewhat important	Moderately important	Very important	Extremely important
Access to historical/ cultural sites	0	0	0	0	0
Access to rock formations	0	0	0	0	Ο
Clean air	0	0	0	0	0
Dark, starry night skies	0	0	0	0	0
Desert plants/wildflowers	0	0	0	0	0
Natural quiet/ sounds of nature	0	0	0	0	0
Native wildlife	0	0	0	0	0
Solitude	0	0	0	0	0
Views without development	0	0	0	0	0

[Topic area 3 – Visitor Activities and Use of Park Resources]

- 14. a) Did anyone in your personal group participate in rock climbing in Joshua Tree NP on this visit or past visit(s)? Please mark (●) one.
 - O No, have not participated in climbing activities → Go to Question 15
 - O Yes, climbed on both this visit and past visit(s)
 - O This is our first time climbing here
 - O Have climbed in the past, but not on this visit
 - b) Where is your personal group's preferred area to climb in Joshua Tree NP?
 - O Don't have a preferred area

OR list one

c) Has anyone in your personal group ever developed a new climbing route in Joshua Tree NP?

No

Ο

[6. EVALSERV19]:

15. a) For the questions below, please indicate from 1 to 5 how safe you and your group felt from crime and accidents during this visit to Joshua Tree NP? Please mark **one** response for each question.

Safety Issue	Very Unsafe	Somewhat Unsafe	Neither Safe nor Unsafe	Somewhat Safe	Very Safe
Personal property—from crime	0	0	0	0	0
Personal safety—from crime	0	0	0	0	0
Personal safety—from accidents	0	0	0	0	0

How safe did you feel in Joshua Tree NP?

b) If you marked 'very unsafe' or 'somewhat unsafe' on any of the above items, please explain why: [6. EVALSERV20]

[6. VARIATION EVALSERV21]

16. How important are the following services to the enjoyment of your visit to Joshua Tree National Park? Please circle one answer for each question.

Service	Not important	Somewhat important	Moderately important	Very important	Extremely important
Current services					
Availability of emergency medical services	0	0	0	0	Ο
Availability of park employees & volunteers	0	0	0	0	0
Availability of phones	0	0	0	0	0
Availability of search and rescue	0	0	0	0	Ο
Availability of water	0	0	0	0	0
Availability of wildland firefighting	0	0	0	Ο	0
Internet/WIFI at visitor centers	0	0	0	0	0
Law enforcement presence	0	0	0	0	0
Future services					
Shuttle system to take visitors between major park sites	0	0	0	0	0

- [3. TRIPC26]
- 17. For you and your group, please report all expenditures for the items listed below for this visit to Joshua Tree NP and **surrounding area (**within XX miles of the park). Please write "0" if no money was spent in a particular category.
 - a) Please list your group's total expenditures inside Joshua Tree NP.
 - b) Please list your group's total expenditures in the surrounding area outside the park (within XX miles of the park).

NOTE: Surrounding area residents should only include expenditures that were **directly related** to this visit to Joshua Tree NP.

Expenditures	Inside Joshua Tree NP	Outs	ide park		
Lodges, hotels, motels, cabins, B&B, etc	2.	\$			
Camping fees and charges	\$	\$			
Guide fees and charges	\$	\$			
Restaurants and bars		\$			
Groceries and take out food		\$			
Gas and oil (auto, RV, boat, etc.)		\$			
Other transportation expenses (rental cars, auto repairs, taxies, but not including airfare)	\$	\$			
Admissions, recreation, entertainment fe	es \$	\$	\$		
All other purchases (souvenirs, film, books, sporting goods, clothing, etc.)	\$	\$			
Donations	\$	\$			
c) How many people do the above exp	penses cover? [3. TRIPC2	27]			
Adults (18 years or over) Please write "0" if no c	Children (under 18 ye hildren were covered by th		litures.		
 On this visit, were you and your perso organized groups? Please mark (●) o 	nal group with the following ne for each. [1. GR6]	g types of	F		
a) Commercial guided tour group	O Yes	0	No		
b) School/educational group	O Yes	0	No		
c) Climbing group	O Yes	0	No		
d) Other group (business, church, scout	, etc.) O Yes	0	No		
 e) If you were with one of these organized groups, how many people, including yourself, were in this organized group? [1. VARIATION GR3] 					

_____ Number of people in organized group

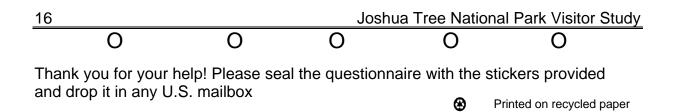
14	Joshua Tree National Park Visitor Study						
 a) On this visit, which kind of personal group (not guided tour/school/climbing/ other organized group) were you with? Please mark (●) one. [1. GR5] 							
0	Alone	0	Friends				
0	Family	0	Family and friends				
0	Other (Please specify)						
[1. GR3]b) On this visit, how many people were in your personal group, including yourself?							
	Number of people in person	al grou	р				
[1. GR4] c) On this visit, how many vehicles did you and your personal group use to arrive at the park? Please write a "0" if you did not arrive by vehicle.							
Number of vehicles							
[3. TRIP d) On th	C5] is visit, how many times did you a	nd you	r personal group enter the park?				
_	Number of times						
	3] ⁻ you and your personal group on t u do not know the answer, please						
	b) U.S.	ZIP cod	c) Number of visits to le or Joshua Tree NP				

	a) Current age	b) U.S. ZIP code or name of country other than U.S.	Joshua Tree NP (including this visit) during lifetime
Yourself			
Member #2			
Member #3			
Member #4			
Member #5			
Member #6			
Member #7			

- [1. LANG2]21. When visiting an area such as Joshua Tree NP, which language(s) do you and most members of your personal group prefer to use for the following?

a) Speaking	0	English	0	Other language (Specify)
b)Reading [1. GR2]	0	English	0	Other language (Specify)

22. Does anyone in your personal group have a physical condition that made it difficult to access or participate in activities or services in Joshua Tree NP?											
		Yes	0	No	→	Go to C	Ques	tion 24	ļ		
		services did the person(s) have difficulty Please mark (●) all that apply.									
C)	Visitor cente	r	0	Re	stroom	S	C)	Publications	ì
C)	Trails		0	Ra	nger-le	d pro	ograms			
C	C	Other (Pleas	se specify	y)							
 [Topic area 1 – Visitor Characteristics] 24. Some scientists have proposed that Joshua Tree National Park may lose its Joshua trees due to the effects of global climate change in the next 100-150 years. Were you aware that Joshua trees are declining and that climate change may be a direct cause? Please mark (●) one. 								ge			
C)	Yes	0	No		C)	Not su	re		
 [Topic area 7 – Visitor Opinions on Park Management] 25. How important is the presence of healthy Joshua tree populations to the future of Joshua Tree NP? Please mark (●) one. 											
		Not important	Somew importa			erately ortant		/ery oortant		xtremely nportant	
		0	0			0		0		0	
[6. OPNMGMT7]26. If you were a manager planning for the future of Joshua Tree NP, what you and your personal group propose? Please be specific.						9, what would					
 [6. OPNMGMT8] 27. Is there anything else you and your personal group would like to tell us about your visit to Joshua Tree NP? 											
 [6. EVALSERV1] 28. Overall, how would you and your personal group rate the quality of facilities, services, and recreational opportunities at Joshua Tree NP during this visit? Please mark (●) one. 											



OFFICIAL BUSINESS

Visitor Services Project Park Studies Unit College of Natural Resources University of Idaho P.O. Box 441139 Moscow, Idaho 83844-1139