APPENDIX E SCHOOL ADMINISTRATOR QUESTIONNAIRES

Early Childhood Longitudinal Study, Kindergarten Class of 2010-11 (ECLS-K:2011)

Spring First-Grade and Fall Second-Grade National Data Collections

OMB Clearance Package # 1850-0750 v.10

Spring First-Grade School Administrator Questionnaire for New Schools




Spring 2012 School Administrator Questionnaire

Questionnaire A

Prepared for the U.S. Department of Education

National Center for Education Statistics by:

Westat 1600 Research Boulevard Rockville, Maryland 20850



According to the Paperwork Reduction Act of 1995, no persons are required to respond to a collection of information unless it displays a valid OMB control number. The valid OMB control number for this information collection is 1850-0750. Approval expires 05/31/2013. The time required to complete this information collection is estimated to average 60 minutes per response, including the time to review instructions, search existing data resources, gather the data needed, and complete and review the information requested. If you have any comments concerning the accuracy of the time estimate or suggestions for improving the survey instrument, please write to: U.S. Department of Education, Washington, D.C. 20202-4537. If you have comments or concerns regarding the status of your individual response to this survey, write directly to: National Center for Education Statistics, 1990 K Street, N.W., Room 9086, Washington, D.C. 20006-5650.

The collection of information in this survey is authorized by 20 U.S. Code, Section 9541. Participation is voluntary. You may skip questions you do not wish to answer; however, we hope that you will answer as many questions as you can. Your responses are protected from disclosure by federal statute (20 U.S. Code, Section 9573). All responses that relate to or describe identifiable characteristics of individuals may be used only for statistical purposes and may not be disclosed, or used, in identifiable form for any other purpose except as required by law. Data will be combined to produce statistical reports. No individual data that links your name, address, telephone number, or identification number with your responses will be included in the statistical reports.

Dear School Administrator,

This questionnaire is an important part of a major longitudinal study of children's early educational experiences beginning with kindergarten and continuing through grade 5. You have received this questionnaire because one or more of the children in your school are participants in this study.

This questionnaire contains several brief sections:

- a) School characteristics
- b) School facilities and resources
- c) School-community-family connections
- d) School policies and practices
- e) School programs for particular populations
- f) Federal programs: Title I, Adequate Yearly Progress (AYP), and Title III (if applicable)
- g) Staffing and teacher characteristics
- h) School administrator characteristics

This information is vital to the study. Please feel free to ask other knowledgeable members of your staff to provide the information necessary to complete various sections of the questionnaire. However, we ask that you, yourself, please complete the final section, which is about your own background and characteristics. Taking part in the study is voluntary. You may stop at any time or choose not to answer a question you do not want to answer. Although we realize you are very busy, we urge you to complete this questionnaire as completely and accurately as possible. The information you provide is being collected for research purposes only and will be protected from disclosure to the fullest extent allowable by law (Education Sciences Reform Act of 2002, 20 U.S.C. § 9573). Information from multiple individuals will be combined to produce statistical reports; no information that identifies you will be included in any reports or provided to students, their parents, or other school staff.

Please record your answers directly on the questionnaire by marking the appropriate answer (as described in the instructions below) or by writing your responses in the space provided. Your best estimates are acceptable answers.

DEFINITIONS

For the purposes of this study, the following definitions apply.

- <u>Kindergarten</u>: Traditional year of school primarily for 5-year olds prior to first grade.
- <u>Transitional (or readiness) kindergarten</u>: Extra year of school for kindergarten-age eligible children who are judged not ready for kindergarten.
- <u>Transitional first (or prefirst) grade</u>: Extra year of school for children who have attended kindergarten but have been judged not ready for first grade.
- Multigrade: A classroom containing kindergarten and some combination of other grades (for example, a combination prekindergarten/kindergarten).
- Ungraded: A classroom containing kindergarten-aged children (possibly in combination with other ages), not formally identified as a "kindergarten" class.

Special programs. Reference is made in this questionnaire to Title I and Title III programs, individualized education programs (IEP), individualized family service plans (IFSP), Section 504 plans, and Response to Intervention (RtI). For this study, the following definitions apply:

- <u>Title I: "Improving the Academic Achievement of the Disadvantaged."</u> Title I is a program of the Elementary and Secondary Education Act (ESEA) of 1965, as reauthorized under the No Child Left Behind Act of 2001. The purpose of this program is to ensure that all children have a fair, equal, and significant opportunity to obtain a high-quality education and reach, at a minimum, proficiency on state academic achievement standards and state academic assessments.
- <u>Title III: "Language Instruction for Limited English Proficient and Immigrant Students."</u> Title III is a program of the Elementary and Secondary Education Act (ESEA) of 1965, as reauthorized under the No Child Left Behind Act of 2001. One of the main purposes of this program is to help ensure that children who have limited proficiency in English, including immigrant children and youth, attain English proficiency, develop high levels of academic attainment in English, and meet the same state academic content and student academic achievement standards as all students are expected to meet.
- <u>Individualized Education Program (IEP)</u>: A written statement of the educational program designed to meet the individual needs of a school-aged child with a disability that is judged to affect the child's educational performance. Children who receive special education services under the Individuals with Disabilities Education Act (IDEA) are expected to have an IEP or an IFSP.
- Individualized Family Service Plan (IFSP): A written statement of the educational program and other services designed to enhance the family's capacity to meet the developmental needs of an infant or toddler (preschool-aged) with a disability. The plan includes a description of the appropriate services needed to assist transition into elementary school.
- Section 504 plan: A written plan to provide appropriate services to a child with a disability, whether or not the disability is judged to affect the child's educational performance. Speech therapy services may often be specified as part of a Section 504 plan.
- Response to Intervention (Rtl): A multi-step approach to providing early and progressively intensive intervention and monitoring within the general education setting. In principle, Rtl begins with research-based instruction and behavioral support provided to students in the general education classroom, followed by screening of all students to identify those who may need systematic progress monitoring, intervention, or support. Students who are not responding to the general education curriculum and instruction are provided with increasingly intensive interventions through a "tiered" system, and they are regularly monitored to assess their progress and inform the choice of future interventions, including possibly special education for students determined to have a disability.

Language. Reference is made to English language learners (ELL), as well as to English as a Second Language (ESL), bilingual education, and dual-language programs in this questionnaire. For this study, the following definitions apply:

- Language-minority (LM) student: A student in whose home a non-English language typically is spoken. This group includes students whose English is fluent enough to benefit from instruction in academic subjects offered in English as well as students who are English language learners.
- English language learner (ELL): A student whose native language is one other than English and whose skills in listening, speaking, reading, or writing English are such that he or she has difficulty understanding school instruction in English.

- English as a Second Language (ESL): An instructional program designed to teach listening, speaking, reading, and writing English language skills to students with limited proficiency in English. The program may focus on a student's level of proficiency in general English. As a language instruction educational program, the ESL program should be connected to academic achievement with the goal of meeting the academic standards that all children must meet.
- Bilingual education program: A program in which a teacher uses a student's home language to varying degrees, in conjunction with English, to teach English and academic content to students with limited proficiency in English.
- <u>Dual-language program</u>: Also known as two-way immersion, the goal of these programs is for students to develop language proficiency in two languages by receiving content instruction in English and another language in a classroom that usually consists of both native English speakers and native speakers of the other language.

THANK YOU VERY MUCH FOR YOUR HELP.

MARKING DIRECTIONS

PLEASE READ CAREFULLY AND USE A BLACK OR BLUE BALL POINT PEN OR A SOFT LEAD (#2) PENCIL TO COMPLETE THIS QUESTIONNAIRE. DO NOT USE A FELT-TIP PEN.

MARKING BOXES

It is important that you mark an "X" in the box next to your answers and print clearly.

Shown below is the correct way to mark your answers, along with examples of incorrect ways.

Correct Mark:



Incorrect Marks:

Light and thin, outside the box, thick or scrawled.



How to Change an Answer:

Completely black out the box of the incorrect answer and mark an "X" in the box next to the correct answer.



PRINTING ANSWERS IN BOXES

Answers should be printed clearly and should not touch or cross any of the box lines. Do not cross zeroes or sevens. That is, do not write a zero with a line through it like this $-\theta$, and do not write a seven with a line through it like this -7.

Write one number per box like this:

1 2 3 4 5 6 7 8 9 0

Write words like this:

John Smith

SECTION A. SCHOOL CHARACTERISTICS

	-1 1	
Number of school	ol days	
What are the start and end da	tes for this school for the	2011-2012 school year? W
MONTH AND DAY.		
START		1
		2011
MONTH	DAY	YEAR
END		
		2012
MONTH	DAY	YEAR
FOLLOWING. IF NO CHILDREN SCHOOL YEAR, WRITE "0" ON	HAVE LEFT OR ENROLLE THE APPLICABLE LINE.	ED IN YOUR SCHOOL DURII Numbe childi
School enrollment. WRITE IN THE FOLLOWING. IF NO CHILDREN SCHOOL YEAR, WRITE "0" ON " a. Total enrollment in your school to that for which data are available.	HAVE LEFT OR ENROLLE THE APPLICABLE LINE. ol around October 1, 2011, or	ED IN YOUR SCHOOL DURII Numbe childi
FOLLOWING. IF NO CHILDREN SCHOOL YEAR, WRITE "0" ON an	HAVE LEFT OR ENROLLE THE APPLICABLE LINE. ol around October 1, 2011, or lable	Number childs the date nearest
a. Total enrollment in your school to that for which data are avail b. Number of children who have c. Number of children who have	HAVE LEFT OR ENROLLE THE APPLICABLE LINE. of around October 1, 2011, or lable enrolled in your school since	Number childs the date nearest October 1, 2011
SCHOOL YEAR, WRITE "0" ON a. Total enrollment in your school to that for which data are avail b. Number of children who have	HAVE LEFT OR ENROLLE THE APPLICABLE LINE. of around October 1, 2011, or lable enrolled in your school since	Number childs the date nearest October 1, 2011
a. Total enrollment in your school to that for which data are avail b. Number of children who have c. Number of children who have have not returned	HAVE LEFT OR ENROLLE THE APPLICABLE LINE. of around October 1, 2011, or lable enrolled in your school since left your school since Octobe	Number childs the date nearest October 1, 2011 r 1, 2011, and
a. Total enrollment in your school to that for which data are avail b. Number of children who have c. Number of children who have	HAVE LEFT OR ENROLLE THE APPLICABLE LINE. of around October 1, 2011, or lable enrolled in your school since left your school since Octobe erage Daily Attendance for	Number childs The date nearest October 1, 2011 r 1, 2011, and r your school this year? W
a. Total enrollment in your school to that for which data are avail b. Number of children who have c. Number of children who have have not returned Approximately, what is the Average Percent or Number of Number Beloostudents attending on an	HAVE LEFT OR ENROLLE THE APPLICABLE LINE. of around October 1, 2011, or lable enrolled in your school since left your school since October erage Daily Attendance for DW. TO CALCULATE PER	Number childs The date nearest October 1, 2011 The second of this year? We control of the number
a. Total enrollment in your school to that for which data are avail b. Number of children who have c. Number of children who have have not returned Approximately, what is the AVPERCENT OR NUMBER BELOOP	HAVE LEFT OR ENROLLE THE APPLICABLE LINE. of around October 1, 2011, or lable enrolled in your school since left your school since October erage Daily Attendance for DW. TO CALCULATE PER	Number childs The date nearest October 1, 2011 The second of this year? We control of the number
a. Total enrollment in your school to that for which data are avail b. Number of children who have c. Number of children who have have not returned Approximately, what is the Average Percent or Number of Number Beloostudents attending on an	HAVE LEFT OR ENROLLE THE APPLICABLE LINE. of around October 1, 2011, or lable enrolled in your school since left your school since Octobe erage Daily Attendance for DW. TO CALCULATE PER I AVERAGE DAY BY THE N	Number childs The date nearest October 1, 2011 The second of this year? We control of the number
a. Total enrollment in your school to that for which data are avail b. Number of children who have c. Number of children who have have not returned Approximately, what is the Average Daily A Average Daily A That is, number of the number of the number of the number of children who have have not returned	HAVE LEFT OR ENROLLE THE APPLICABLE LINE. of around October 1, 2011, or lable enrolled in your school since left your school since Octobe erage Daily Attendance for DW. TO CALCULATE PER I AVERAGE DAY BY THE N	Number childs The date nearest October 1, 2011 The second of this year? We recent, divide the number of students end

OF	k all grade levels included in your sch THIS QUESTIONNAIRE FOR DEFINIT DGRAMS.			
	Ungraded		1st	7th
	Prekindergarten		2nd	8th
	Transitional (or readiness) kindergarten		3rd	9th
	Kindergarten		4th	10th
	Transitional first (or prefirst) grade		5th	11th
			6th	12th
Whi	ich of the following characterizes your s	school? N	IARK ALL THAT	APPLY.
	Regular public school (not including magn	et school)		
_	Public magnet school			
	Charter school			
	Catholic school			
	Diocesan			
	☐ Parish			
	Private order			
_	Other private school, religious affiliation Private school affiliated with NAIS, no religious	rious affilis	ation	
_	Other private school, no religious or NAIS		adon	
_	Early Childhood Center (school/center inc	•	•	grades)
_	Special education school – primarily serve	s children	with disabilities	
=	Year-round school Bureau of Indian Affairs (BIA) or tribal sch	ool		
Ш	bureau of ilidian Alians (BIA) of tilbal sch	OOI		
I	F YOU MARKED "CHARTER SCH	IOOL" IN	N A6, GO TO C	Q A7. IF
YC	OU DID NOT MARK "CHARTER S	CHOOL,	" THEN SKIP	TO Q A9.
	hat year did this school start providing AR BELOW.	ınstructio	on as a public Cl	HAKTEK school? WRIT
	Year			
	i eai			

rac YO SH	proximately, what percentage of the children in your school b ial/ethnic groups? COMPLETE EITHER THE NUMBER OR PER UR SCHOOL HAS NO CHILDREN IN THAT RACIAL/ETHNIC G OULD ADD TO YOUR TOTAL SCHOOL ENROLLMENT OR THI D TO 100%.	RCENT COLUM ROUP. THE NU	IN. EN JMBEF	TER "0" R COLUN
		Number		
		of children	OR	Percen
a.	Hispanic/Latino of any race			%
b.	American Indian or Alaska Native, not Hispanic or Latino			%
c.	Asian, not Hispanic or Latino			%
d.	Black or African American, not Hispanic or Latino			%
e.	Native Hawaiian or Other Pacific Islander, not Hispanic or Latino			%
f.	White, not Hispanic or Latino			%
g.	Two or more races, not Hispanic or Latino			%
	Total school enrollment (sum of a through g)			100%

A11.	scl		he children enrolled in this school are area because(WRITE IN PERCE		
				Percent	Don't know
	a.		ifted and talented, children with to receive a specialized program or	%	
	b.	did not make adequate yea	hool because their previous school rly progress (AYP)? (Adequate yearly asure of yearly progress toward tandards.)	%	
	C.		ler public school choice for reasons chool did not make AYP (that is, ported in b)?	%	
A12.			e children enrolled in this school are ENTAGE BELOW. IF NONE, WRITE "0.		or reduced-
		Percentage o	f children		
A13.			ed to turn five to enter kindergarten f		
		No cutoff date			
		MONTH	DAY	YEAR	
<u>Mornin</u>	ıg S	chool Schedule			
A14.	Wh	at time does the first bus t	usually arrive in the morning? WRITE	IN TIME BELOW	'.
		AM			
A15.	Wh	at time does the last bus u	isually arrive in the morning? WRITE I	N TIME BELOW	
		AM			

A16.	Wł	nat time does school officia	ally start in the morning	j? WRITE IN	TIME B	ELOW.	
		AM					
	<u> </u>						
Schoo	l Br	eakfast and Lunch Eligibili	ty and Participation				
A17.		es your school participate ogram? MARK ONE RESPO		of Agricultu	ure's (U	SDA's) sch	ool breakfast
		Yes (SKIP TO Q A19)					
		No					
440	\A/I	41		4	- : IIC	ND 4'	al baadfaat
A18.		nat are the reasons why ogram? MARK YES OR NO		t participat	e in US	DDA'S SCHO	or breakfast
				•	<u>Yes</u>	<u>No</u>	
	a.	Too few eligible students					
	b.	Program too costly					
	c.	School starts too late to se	rve breakfast				
	d.	School lacks facilities to se	rve breakfast				
	e.	School lacks staff to serve	breakfast				
	f.	Other (Please specify)					
		IF YOU RESPON	DED TO Q A18 THE	N SKIP TO	Q A25	•	
A19.	\ A/ k	nat time is breakfast serve	d at the school? WRITE	IN TIME DE	I OW		
A13.		ART TIME	END TIME	IN THE BE	LOVV.		
	Ĭ.	AM	LIVE TIME	AM			
A20.	Wł	nere is the breakfast typica	Illy served for first-grad	e students?	MARK	ONE RESP	ONSE.
		Cafeteria					
		Classroom					
		In some other common are	·	akfast)			
	L	School bus (as a bag break	rfast)				
		Other (Please specify)					

A21.	Are children who are serve MARK ONE RESPONSE.	d breakfast in the car	feteria allowed to tal	ce it to the classroom?
	☐ Yes ☐ No			
A22.	How many federally-reimbur paid rates over the entire m "0."			
			Breakfasts served in October	
	Number of paid school brea October	akfasts served in		
	b. Number of free school brea October	kfasts served in		
	c. Number of reduced-price so served in October	chool breakfasts		
A23.	What is the price of a USI Record the most common prices (for example, a highe WRITE IN PRICE BELOW.	orice (standard price)	if your cafeteria offe	rs breakfast at different
	\$	Standard full-price br	eakfast	
A24.	What is the price of a USDA WRITE IN PRICE BELOW.	A-reimbursable breakfa	ast for students who	pay the <u>reduced price?</u>
	\$	Reduced-price break	dast	

	ogram? MARK ONE RESPON		artment of Agriculture's (USDA's) school lunch
	Yes		
	No (SKIP TO Q A29)		
			es did you serve at free, reduced price, and paid IN NUMBERS BELOW. IF NONE, WRITE "0."
			Lunches served in October
a.	Number of paid school lunche October	es served in	
b.	Number of free school lunche October	es served in	
C.	Number of reduced-price scho served in October	ool lunches	
th ex	e most common price (stanc	dard price) if you	ch for students who pay the <u>full price</u> ? Record ur cafeteria offers lunch at different prices (for a discount for a weekly meal ticket). WRITE IN
9	5	Standard full-price	e lunch
	RITE IN PRICE BELOW.	reimbursable lu	nch for students who pay the reduced price?
lu		the date neares	ved for free or reduced-price meals (breakfast or to that for which data are available? WRITE IN
			Number of children approved for free/reduced-price meals
a.	Number of children approved meals	for free school	
b.	Number of children approved price school meals	for reduced-	

SECTION B. SCHOOL FACILITIES AND RESOURCES

B1.	In general, how adequate are each of the following school facilities for meeting the needs of the children in your school? MARK ONE RESPONSE ON EACH ROW.							
			Do not have	Never adequate	Often not adequate	Sometimes not adequate	Always adequate	
	a.	Cafeteria						
	b.	Computer lab						
	C.	Library/media center						
	d.	Art room						
	e.	Gymnasium						
	f.	Music room						
	g.	Playground						
	h.	Classrooms						
	i.	Auditorium						
	j.	Multi-purpose room						
B2.	Ho	w many children is this Number of		e designed to a	accommodate	? WRITE IN NUM	BER BELOW.	

SECTION C. SCHOOL-FAMILY-COMMUNITY CONNECTIONS

C1.	sch	Are any of the following programs available for first-grade children and their families at you school site? Please include programs run by the school and those run by outside groups MARK YES OR NO ON EACH ROW.									
			<u>Yes</u>	<u>No</u>							
	a.	Before-school child care									
	b.	After-school child care									
	c.	Hearing screening									
	d.	Vision screening									
C2.	site	e any of the following programs or services for parents and families and Programs run by the school and those run by outs NO ON EACH ROW.									
			<u>Yes</u>	<u>No</u>							
	a.	Parenting education programs (for example, classes on child development, education in being a parent, understanding children with special needs)									
	b.	Adult literacy program (including Adult Basic Education)									
	c.	Family literacy program									
	d.	Health or social services offered collaboratively by service agencies such as hospitals									
	e.	Orientation to school setting for new families									
	f.	Child care so that parents can attend school parent meetings or events									
	g.	Programs to learn English for parents or families whose native language is not English									

		Ne	ever	Once a year	2 to 3 times a year	4 to 6 times a year	7 or mor times a year
a.	PTA, PTO, or Parent-Teacher-Stu organization meetings	ıdent [
b.	Reports (report cards) of child's performance provided to parents	[
c.	Information on the child's standard assessment scores provided to pa	r					
d.	Teacher-parent conferences	[
e.	School performances to which pa are invited	rents [
	Classroom programs like class plate book nights, or family math nights cate how much you agree or dramunity and parents. MARK ONE	isagree wit				ts about t	he schoo
ndi	book nights, or family math nights	isagree wit RESPONS Strongly	E ON I	EACH RO	W. Neither agree nor		Strongly
ndi con	book nights, or family math nights	isagree wit	E ON I	EACH RO	W. Neither	ts about t	he school Strongly agree
ndi com	book nights, or family math nights cate how much you agree or domunity and parents. MARK ONE	isagree wit RESPONS Strongly	E ON I	EACH RO	W. Neither agree nor		Strongly

C5.		w much of a problem are the follow RK ONE RESPONSE ON EACH ROW		ne neighbor	hood where th	is school is	located?
				Big problem	Somewhat of a problem	No problem	Don't know
	a.	Tensions based on racial, ethnic, or religious differences					
	b.	Selling or using drugs or excessive d in public	Irinking				
	c.	Gangs					
	d.	Vacant houses and buildings					
	e.	Crime in the neighborhood					
	f.	Violence in the neighborhood					
C6.		the best of your knowledge how one of the best of your knowledge how one of the best of your knowledge how of the best of the best of your knowledge how of the best of your knowledge had not have the had not have the best of your knowledge ha		/. Happen	s Happens		ır at your
			Happen daily	at leas s once a week		Happens on occasion	Never happens
	a.	Children bringing weapons to school					
	b.	Theft					
	C.	Physical conflicts among students					
	d.	Children bringing in or using alcohol at school					
	e.	Children bringing in or using illegal drugs at school					
	f.	Vandalism of school property					
	g.	Student bullying					
	h.	Widespread disorder in classrooms					
	i.	Class cutting					
C7.		es your school take either of the foll S OR NO ON EACH ROW.	owing m	easures to e	nsure the safe	ty of childre	n? MARK
	a.	Security guards				<u>Yes</u> □	<u>No</u>
	b.	Metal detectors					
	5.	motal dottotors					

C5.

C8.	is	what extent is each of the following matters a SERIOUS problem, a MODERATE proble hool. MARK ONE RESPONSE ON EACH ROV	m, a MINOR			
			Serious problem	Moderate problem	Minor problem	Not a problem
	a.	Student tardiness				
	b.	Student absenteeism				
	c.	Student aggressive or disruptive behavior				
	d.	Teacher absenteeism				
	e.	Teacher turnover				
	f.	Overcrowding				
C9.		ring the past year, to what extent did any ARK ONE RESPONSE ON EACH ROW.	of the follow	ring changes	occur at yo	ur <u>school</u> ?
			Not at all	Small extent	Moderate extent	Large extent
	a.	Funding levels decreased				
	b.	Enrollment increased				
	C.	Enrollment decreased				
	d.	The number of students receiving free or reduced-price lunch increased				
	e.	Student mobility increased (that is, the numbe of students transferring in and out of the school increased)				
	f.	There has been a reduction in staffing				
	g.	Class sizes increased				
	h.	Class sizes decreased				
	i.	Salaries increased				
	j.	Salaries decreased				
	k.	Number of English language learners increased				

C10.	During the past year, did any of the following changes occur at your NO ON EACH ROW.	school?	MARK YES OR
		<u>Yes</u>	<u>No</u>
	a. Salaries were frozen		
	 b. Changes were made to the school's assigned attendance area (IF YOURS IS A PRIVATE, CHARTER, OR MAGNET SCHOOL, PLEASE SKIP ITEM b). 		

SECTION D. SCHOOL POLICIES AND PRACTICES

D1.		e first graders at this school required to wear a school uniform?	Do not incl	ude required
		Yes		
	Ш	No		
D2.		ich of the following statements describe your school's grade ctices or policies? MARK TRUE OR FALSE ON EACH ROW.	promotion a	and retention
			<u>True</u>	<u>False</u>
	a.	This school has a formal retention policy		
	b.	Children can be retained for maturational reasons (for example, social/emotional immaturity)		
	C.	Children can be retained at the request of their parents		
	d.	Children can be retained due to academic deficiencies (for example, below grade level)		
	e.	Children can be retained due to failing a school-wide standardized test		
	f.	Children can be retained more than once in each grade		
	g.	Children can be retained without their parents' permission		
	h.	Children with disabilities can be retained		
	i.	Children can be retained in kindergarten		
D3.		w many kindergarten children were retained at their current grad RITE NUMBER BELOW. IF NONE, WRITE "0."	e level last	school year?
		Number of kindergarten children retaine	d last year	
D4.		w many first-grade children were retained at their current grade	e level last	school year?
		Number of first-grade children retained I	ast year	

	navioral Support, Positive RK ONE RESPONSE.			·	, .	·	
	Yes						
] No						
	each of the following state ee or disagree. MARK ONE				ATH, indi	cate how st	rongly
		Strongly disagree	Disagree	Neither agree nor disagree	Agree	Strongly agree	Don kno
Fo	r READING						
a.	This school has a set of clear, predetermined, grade-level benchmarks (that is, cut scores, goals/targets, or percentiles) that are used to determine which students are struggling or at risk of failure in READING.						
b.	At this school, we use data from screening tests to determine if core instruction in READING is meeting the needs of most of our students.						
Fo	r MATH						
C.	This school has a set of clear, predetermined, grade-level benchmarks (that is, cut scores, goals/targets, or percentiles) that are used to determine which students are struggling or at risk of failure in MATH.						
d.	At this school, we use data from screening tests to determine if core instruction in MATH is meeting the needs of most of our students.						

D7.	Is Response to Intervention (Rtl) currently u fully implemented? MARK ONE RESPONSE		ol in first grade,	either partially or
	RESPONSE TO INTERVENTION (RTI) IS A M AND PROGRESSIVELY INTENSIVE INTERVE EDUCATION SETTING. SEE PAGE 3 FOR A	ENTION AND MOI	NITORING WITH	
	Yes No (SKIP TO Q E1)			
D8.	Is Rtl currently implemented at your school RESPONSE ON EACH ROW.	in first grade in t	he following area	as? MARK ONE
		Yes, fully implemented in first grade	Yes, partially implemented in first grade	No, not implemented in first grade
	a. Math			
	b. Reading			
	c. Writing			
	d. Behavior/Social skills			
D9.	Approximately how many years ago did you any subject? MARK ONE RESPONSE.	r school begin in	nplemementing F	RtI in first grade in
	Less than 1 year ago			
	1 to 2 years ago			
	More than 2 years ago			
D10.	For the 2011-2012 school year, how has you parents/guardians to help them understand MARK ALL THAT APPLY.			
	Communication through written materials	s such as letters, e	mail, school webs	site, or newsletters
	Communication through workshops, disc	ussion groups, oth	ner meetings such	as PTA meetings
	Communication through individual meeting	ngs with parents o	r phone calls	
	Information is not distributed on this topic			

SECTION E. SCHOOL PROGRAMS FOR PARTICULAR POPULATIONS

Language Minority Students and Families

E1.	spoken? MARK ONE RESPONSE.	n a nome where a languag	e other than English is
	Yes		
	No (SKIP TO Q E5)		
E2.	What percentage of children in this school a (ELL)? SEE PAGES 3 AND 4 FOR DEFINITION PERCENTAGES BELOW.		
	% ELL among all students in school	I	
	% ELL among all students in first g	ırade	
E3.	Approximately what percentage of <u>first-grad</u> Language), bilingual, or dual-language (also kn		
	SEE PAGES 3 AND 4 FOR DEFINITIONS RELA BELOW. WRITE "0" IF INSTRUCTION NOT PRO NO FIRST-GRADERS RECEIVE THE INSTRUCT	OVIDED OR IF INSTRUCT	
	First-grade students		
		In regular classroom	In pull-out setting
	a. Percent receiving ESL instruction	%	%
	b. Percent receiving bilingual instruction	%	%
	c. Percent receiving dual-language instruction	%	

E4.	lang	any of the following services provided to families of chil uage other than English is spoken? SEE PAGES 3 AND 4 I GUAGE. MARK YES OR NO ON EACH ROW.			
				<u>Yes</u>	<u>No</u>
	a.	Translators are made available to parents for parent/teacher a parent/school staff meetings and/or meetings are conducted in parents' non-English language			
	b.	Translation of written communications are provided to these families			
	C.	Home visits are made to families of these children			
	d.	An outreach worker assists in enrolling these children when fire entering school	st		
	e.	The school conducts special parent meetings for families from non-English background	а		
<u>Childro</u>	en wit	th Special Needs			
E5.		te the beginning of this school year (2011-2012), how ma uated at your school to determine if they are eligible for an			
		Total number of newly evaluated students at your se	chool		
E6.	2012	hose students who have been NEWLY evaluated at your 2), how many were found eligible for an IEP, including the ech only? WRITE NUMBER IN BOX.			
		Total number of newly evaluated students found eliq	gible at you	r school	
E7.	stud	nt method(s) are used in your school to determine spe lents with learning disabilities? MARK YES OR NO ON EAC SE METHODS IS USED AT YOUR SCHOOL, MARK YES FOR	CH ROW. IF	A COMBINA	
	a.	IQ-achievement discrepancy model which shows whether there is a discrepancy between <i>expected</i> performance and <i>actual</i> performance			
	b.	Response to Intervention (RtI) model			
				_	

E8.	Approximately what percentage of your first-graders are in each of the following instructional
	programs? WRITE PERCENTAGES IN BOXES. IF NONE, WRITE "0" AND INDICATE IF THE
	PROGRAM IS NOT OFFERED IN FIRST GRADE OR IN ANY GRADE IN YOUR SCHOOL.

		Percent	Not offered in first grade	Not offered in any grade
a.	Special education with an Individualized Education Program (IEP)	%		
b.	Receive accommodations through a 504 plan	%		
C.	Reading instruction for students performing below grade level in reading	%		
d.	Math instruction for students performing below grade level in math	%		
e.	A gifted and talented program	%		
Where are children with Individualized Education Programs (IEPs) typically served in this school? MARK ONE RESPONSE.				
	Children with IEPs are not served in this continued the Children with IEPs typically spend most of		arate classes	

Children with IEPs typically spend most of their day in the regular classroom

E9.

SECTION F. FEDERAL PROGRAMS: TITLE I, ADEQUATE YEARLY PROGRESS, AND TITLE III¹

	ng and Programs
_ `	our school receive Federal Title I funds for this school year? MARK ONE RESP es
=	lo (SKIP TO Q F4)
	PLEASE NOTE THE FOLLOWING DEFINITIONS THAT ARE RELEVANT TO QUESTION F2 BELOW:
•	A targeted assistance program uses Title I funds to provide supplemental academic services (usually in reading and/or math) to specific students, sometimes referred to as "Title I students," who have been identified as low achieving.
	A schoolwide program may use Title I funds to improve the quality of educational programs and services throughout the school. A school may use Title I funds for a schoolwide program if at least 40 percent of its students are from low-income families, or if it receives a waiver permitting it to operate a schoolwide program.

¹ Title I and Title III and their accompanying requirements are programs of the Elementary and Secondary Education Act of 1965 (ESEA), as reauthorized by the No Child Left Behind Act of 2001. See the introductory section of this questionnaire for more information on these programs.

F3.	Does your school use Title I funds for any of the following purposes? MARK YES OR NO ON EACH ROW.						
			<u>Yes</u>	<u>No</u>			
	a.	To serve children in a pull-out setting					
	b.	To serve children in an in-class setting					
	c.	To reduce class sizes					
	d.	To provide extended time learning opportunities before and/or after school for children					
	e.	To provide professional development activities					
	f.	To provide family literacy services					
	g.	To provide summer learning opportunities					
	h.	To serve children in preschool					
<u>Title II</u>	l Fui	nding and Programs					
F4.		I your school receive Federal Title III funds for this school y truction for Limited English Proficient and Immigrant Students." Yes					
		No (SKIP TO Q F6)					
F5.		es your school use Title III funds for any of the following purpo CH ROW.	ses? MARK YES	S OR NO ON			
			<u>Yes</u>	<u>No</u>			
	a.	To serve children in a pull-out setting for second language instruction					
	b.	To serve children in an in-class setting for second language instruction					
	C.	To provide extended time learning opportunities before and/or after school for children					
	d.	To improve the entire educational program through a schoolwide program					
	e.	To provide professional development activities for teachers who serve English language learners					
	f.	To provide family literacy services (usually done out of Title III immigrant funds)					
	g.	To provide summer learning opportunities					
	h.	To provide student support in the student's home language for second language instruction					

Federal Requirements

F6.	At the end of the LAST school year (2010-2011), did this school make Adequate Yearly Progress (AYP)? (Adequate Yearly Progress is your state's measure of yearly progress toward achieving state academic standards.) MARK ONE RESPONSE.
	☐ Yes (SKIP TO Q F9)
	□ No
	☐ Not applicable (SKIP TO Q F9)
F7.	At the end of the LAST school year (2010-2011), was this school identified for improvement due to Adequate Yearly Progress (AYP) requirements? (A school is identified for improvement if it does not make Adequate Yearly Progress for two consecutive years or more in the same content area.) MARK ONE RESPONSE.
	□ No (SKIP TO Q F9)

F8.	Please indicate in part 1 whether any of the following actions have taken place in your school
	in the past three years. For each action that you mark as having taken place, please indicate in
	part 2 whether the action took place at your school in response to being identified for
	improvement due to AYP requirements. MARK ONE RESPONSE ON EACH ROW FOR PART 1.
	IF YES IS MARKED IN PART 1, MARK ONE RESPONSE IN PART 2 FOR THAT ROW

		PAF		If yes to part in respons	RT 2 1, was action se to being ied for
		Action take the past th			ement?
	-	Yes	<u>No</u>	Yes	<u>No</u>
a. Developed or revised a school improvement pl					
b. Offered students the c transfer to another pub					
 Offered supplemental services to students fro families 					
d. Replaced school staff					
e. Implemented a new cu on scientifically based					
f. Extended the school d year	ay or school				
g. Appointed an outside of the school on its programaking AYP					
h. Reorganized the school significant changes we both the school's staffingovernance)	re made to				
i. Offered professional d	evelopment				
Does this school have gr ☐ Yes	ade 3 students?	MARK ONE F	RESPONSE.		

		year			
	g.	Appointed an outside expert to advise the school on its progress toward making AYP			
	h.	Reorganized the school (that is, significant changes were made to both the school's staffing and governance)			
	i.	Offered professional development			
F9.	Do	es this school have grade 3 students? M	ARK ONE	RESPONSE.	
		Yes No (SKIP TO Q G1)			

F10. Based on recent state assessments, what percentage of the grade 3 students in your school in the prior school year (2010-2011) scored "proficient" or above in the subjects in this table? Please also indicate the percentage of students scoring proficient or above that was needed to meet your AYP (Adequate Yearly Progress) goals for that school year. WRITE PERCENTAGES BELOW. IF THE AYP COLUMN IS NOT APPLICABLE FOR YOUR SCHOOL OR IF GRADE 3 STUDENTS IN YOUR SCHOOL DO NOT TAKE A STATE ASSESSMENT, WRITE "NA" IN THE APPROPRIATE COLUMN.

		Percentage of students whose achievement level was "proficient" or above in 2010-2011	Percentage required by AYP goals in 2010-2011
a.	Reading/Language Arts	%	%
b.	Mathematics	%	%
C.	Science (WRITE NA IF NO STUDENTS WERE ASSESSED IN SCIENCE)	%	

SECTION G. STAFFING AND TEACHER CHARACTERISTICS

G1. Approximately how many staff members does your school currently have in the following categories?

PLEASE PROVIDE RESPONSES IN COLUMN (1) FOR STAFF MEMBERS WHO WORK FULL TIME AT YOUR SCHOOL AND IN COLUMN (2) FOR STAFF WHO WORK PART TIME AT YOUR SCHOOL. IF A STAFF MEMBER IS SHARED WITH OTHER SCHOOLS, COUNT THAT PERSON AS "PART TIME" IN YOUR SCHOOL.

PLACE EACH STAFF MEMBER IN ONLY ONE STAFF CATEGORY; IF A STAFF MEMBER FITS MORE THAN ONE CATEGORY, PICK THE CATEGORY MOST DESCRIPTIVE OF HIS/HER WORK.

WRITE NUMBERS IN BOXES. IF THERE ARE NO STAFF IN YOUR SCHOOL IN A CATEGORY, WRITE "0."

		(1) Number who work full time in your school	(2) Number who work part time in your school
a.	Regular classroom teachers		
b.	ESL/bilingual education/dual-language immersion teachers		
C.	Drama, music, or art teachers		
d.	Gym/PE or health teachers		
e.	Special education teachers and related service providers (for example, speech therapist, physical therapist, adaptive physical education, etc.)		
f.	Teachers of gifted/talented students		
g.	Reading teachers, specialists, and interventionists		
h.	Math teachers, specialists, and interventionists		
i.	School nurses or health professionals		
j.	School psychologists or social workers		
k.	Guidance counselors		
I.	Paraprofessionals (for example, classroom aides)		
m.	Library media specialists/librarians		
n.	Computer/technology teachers or support staff		

		<u>Yes</u>	<u>No</u>	
a.	A school staff member who provides ongoing training or support to classroom teachers in the delivery of effective READING instruction			
b.	A school staff member who provides ongoing training or support to classroom teachers in the delivery of effective MATH instruction			
C.	A school staff member who provides ongoing training or support to classroom teachers in the delivery of effective behavioral supports			
d.	A school staff member who supports teachers in collecting, organizing, and managing assessment data			
e.	A school staff member who supports teachers in the interpretation			
TEA	and use of assessment data to guide instruction cher mobility. WRITE IN THE APPROXIMATE NUMBER OF I ACHERS FOR EACH OF THE FOLLOWING. IF NO TEACHERS HAV UR SCHOOL DURING THE SCHOOL YEAR, WRITE "0" ON THE APP	E LEFT	OR STA	ARTE · mber
TEA YOU	cher mobility. WRITE IN THE APPROXIMATE NUMBER OF INTEREST OF LACHERS FOR EACH OF THE FOLLOWING. IF NO TEACHERS HAVE UR SCHOOL DURING THE SCHOOL YEAR, WRITE "0" ON THE APPORTURE OF THE SCHOOL YEAR. "ON THE APPORTURE OF THE SCHOOL YEAR, WRITE "0" ON THE APPORTURE OF THE SCHOOL YEAR, WRITE "0" ON THE APPORTURE OF THE SCHOOL YEAR, WRITE "0" ON THE APPORTURE OF THE SCHOOL YEAR, WRITE "0" ON THE APPORTU	E LEFT LICAB	OR STA LE LINE. Nur	ARTE · mber
TEA YOU a. b.	cher mobility. WRITE IN THE APPROXIMATE NUMBER OF INCHERS FOR EACH OF THE FOLLOWING. IF NO TEACHERS HAVIOR SCHOOL DURING THE SCHOOL YEAR, WRITE "0" ON THE APP	E LEFT LICAB	OR STA LE LINE. Nur	ARTE · mber
TEA YOU a. b.	Cher mobility. WRITE IN THE APPROXIMATE NUMBER OF INTERCHERS FOR EACH OF THE FOLLOWING. IF NO TEACHERS HAVE UR SCHOOL DURING THE SCHOOL YEAR, WRITE "0" ON THE APPROXIMATE OF THE SCHOOL YEAR, WRITE OF THE YEAR, WRITE OF TH	E LEFT LICAB	OR STA LE LINE. Nur	ARTE · mber

G4. What percentage of your part-time and full-time teachers, including regular classroom, ESL/bilingual, remedial, special education, art, music, and physical education teachers, belongs to each of the following racial/ethnic groups?

COMPLETE EITHER THE NUMBER OR PERCENT COLUMN. ENTER "0" IF YOUR SCHOOL HAS NO TEACHERS IN THAT RACIAL/ETHNIC GROUP. THE NUMBER COLUMN SHOULD ADD TO YOUR TOTAL NUMBER OF TEACHERS OR THE PERCENT COLUMN SHOULD ADD TO 100%

	Number of teachers OR	Percent
a. Hispanic/Latino of any race		%
b. American Indian or Alaska Native, not Hispanic or Latino		%
c. Asian, not Hispanic or Latino		%
d. Black or African American, not Hispanic or Latino		%
e. Native Hawaiian or Other Pacific Islander, not Hispanic or Latino		%
f. White, not Hispanic or Latino		%
g. Two or more races, not Hispanic or Latino		%
h. Total number of teachers (sum of a through g)		100%

G5. Indicate how much you agree or disagree with the following statements about your school and staff. MARK ONE RESPONSE ON EACH ROW.

		Strongly disagree	<u>Disagree</u>	Neither agree nor <u>disagree</u>	<u>Agree</u>	Strongly <u>agree</u>
a.	There is a consensus among administrators and teachers on goals and expectations					
b.	We have an active professional development program for teachers					
C.	Teachers are very active in planning staff development activities in this school					
d.	There is adequate time for teacher professional development					

	•	n as cash bonuses, salary i school to reward teachers fo		•
			<u>Yes</u>	<u>No</u>
a.	Improved student performance	ce on state tests?		
b.	Reaching target goals on sta	te tests?		
the	following information for	ol principal has completed the individual who completed the majority of FIRST NAME	eted them, or - if mo	ore than one PRINT
	ТІТІ	 _E		

The school principal or headmaster should complete the remainder of this questionnaire. If a designee is chosen to complete this in his or her place, please be sure that the background and education characteristics provided are about the school's principal or headmaster.

SECTION H. SCHOOL ADMINISTRATOR CHARACTERISTICS

H1.	What is your gender? MARK ONE RESPONSE. Male Female
H2.	In what year were you born? WRITE IN YEAR BELOW. 1 9 YEAR
Н3.	Are you Hispanic or Latino? MARK ONE RESPONSE. Yes No
H4.	Which best describes your race? MARK ONE OR MORE RESPONSES TO INDICATE WHAT YOU CONSIDER YOURSELF TO BE.
	American Indian or Alaska Native Asian Black or African American Native Hawaiian or Other Pacific Islander White
H5.	How many years experience do you have in each of the following positions? WRITE THE NUMBER OF YEARS TO THE NEAREST HALF YEAR (FOR EXAMPLE, 2.5, 3, 3.5). PLEASE INCLUDE PART-TIME TEACHING.
	Number of years
	a. Years as a teacher before becoming a principal
	b. Total number of years as a principal
	c. Number of years as principal at this school

	fulfilling your role as a school administrator? MARK YES OR NO ON EACH ROW.							
				<u>Yes</u>	<u>No</u>			
	a.	Traditional university-based training and certification program						
	b.	District-based training program (for example, the Boston Princip Fellowship, New York City Leadership Academy's Aspiring Principals Program, Chicago's LAUNCH program)	al					
	C.	City-based training program (for example, Cleveland's First Ring Leadership Academy)						
	d.	State-based training program (for example, New Jersey EXCEL)					
	e.	Training and/or certification program run by a national non-profit organization (for example, KIPP School Leadership Program, No Leaders for New Schools)						
	f.	Another school administration preparation program						
H7.	Wh	at is the highest level of education you have completed? MA	RK ONE F	RESPONSE	-			
		High school diploma or equivalent/GED						
		Associate's degree						
		Bachelor's degree						
		At least one year of coursework beyond a Bachelor's degree but not a graduate degree						
		Master's degree						
	Education specialist or professional diploma based on at least one year of coursework past a Master's degree level							
		Doctorate						
H8.		at was your major field(s) of study in the highest degree y ON EACH ROW.	ou compl	eted? MAF	₹K YES OR			
			<u>Yes</u>	<u>No</u>				
	a.	Early childhood education						
	b.	Elementary education						
	C.	Education administration/management						
	d.	Special education						
	e.	Other education-related major (such as secondary education, educational psychology, science education, music education, etc.)						
	f.	Non-education major (such as history, English, etc.)						

Through which, if any, of the types of training programs below did you receive preparation for

H6.


	WF	RITE IN NUMBER OF HOURS BELOW. IF NONE, WRITE "0."	
			Hours per week
	a.	Working with teachers on instructional issues	
	b.	Internal school management (weekly calendars, vendors, office, memos, etc.)	
	C.	Student discipline/attendance	
	d.	Monitoring hallways, playground, lunchroom	
	e.	Teaching	
	f.	Talking and meeting with parents	
	g.	Meeting with students	
	h.	Paperwork required by local, state, or federal authorities	
H10.	ON Du	nat is your best estimate of the number of children in your school you know by the RESPONSE. Nearly every child 76% or more 51% to 75% 26% to 50% 25% or less ring school hours, do you speak a language other than English with students a lose native language is not English? MARK ONE RESPONSE. Yes No	
H11.		26% to 50% 25% or less ring school hours, do you speak a language other than English with students a lose native language is not English? MARK ONE RESPONSE. Yes	it your sch

Please estimate how many hours you spend on average per week in the following activities.

H9.

H12.	Do you speak a language oth not English? MARK ONE RES		families whose native language is
	☐ Yes ☐ No		
H13.		uage other than English with Elī age is not English, mark here an	
H14.	What language(s) other than families? MARK ALL THAT A		idents at your school or with their
	 □ Spanish □ Vietnamese □ A Chinese language □ Japanese □ Korean □ A Filipino language □ Arabic □ Other (Please specify) 		
H15.	Date Questionnaire Complete	ed:	
	MONTH	DAY	YEAR
	Questionnaire completed by:		
	LAST NAME	FIRST NAME	MIDDLE INITIAL
	THANK	YOU FOR YOUR COOPERATIO	ON ON

Spring First-Grade School Administrator Questionnaire for Continuing Schools




Spring 2012 School Administrator Questionnaire

Questionnaire B

Prepared for the U.S. Department of Education National Center for Education Statistics by:

Westat 1600 Research Boulevard Rockville, Maryland 20850



Use a black or blue ball point pen or #2 pencil to complete this questionnaire.

According to the Paperwork Reduction Act of 1995, no persons are required to respond to a collection of information unless it displays a valid OMB control number. The valid OMB control number for this information collection is 1850-0750. Approval expires 05/31/2013. The time required to complete this information collection is estimated to average 60 minutes per response, including the time to review instructions, search existing data resources, gather the data needed, and complete and review the information requested. If you have any comments concerning the accuracy of the time estimate or suggestions for improving the survey instrument, please write to: U.S. Department of Education, Washington, D.C. 20202-4537. If you have comments or concerns regarding the status of your individual response to this survey, write directly to: National Center for Education Statistics, 1990 K Street, N.W., Room 9086, Washington, D.C. 20006-5650.

The collection of information in this survey is authorized by 20 U.S. Code, Section 9541. Participation is voluntary. You may skip questions you do not wish to answer; however, we hope that you will answer as many questions as you can. Your responses are protected from disclosure by federal statute (20 U.S. Code, Section 9573). All responses that relate to or describe identifiable characteristics of individuals may be used only for statistical purposes and may not be disclosed, or used, in identifiable form for any other purpose except as required by law. Data will be combined to produce statistical reports. No individual data that links your name, address, telephone number, or identification number with your responses will be included in the statistical reports.

Dear School Administrator.

This questionnaire is an important part of a major longitudinal study of children's early educational experiences beginning with kindergarten and continuing through grade 5. You have received this questionnaire because one or more of the children in your school are participants in this study.

This questionnaire contains several brief sections:

- a) School characteristics
- b) School-community-family connections
- c) School policies and practices
- d) School programs for particular populations
- e) Federal programs: Title I, Adequate Yearly Progress (AYP), and Title III (if applicable)
- f) Staffing and teacher characteristics
- g) School administrator characteristics

This information is vital to the study. Please feel free to ask other knowledgeable members of your staff to provide the information necessary to complete various sections of the questionnaire. However, we ask that you, yourself, please complete the final section, which is about your own background and characteristics. Taking part in the study is voluntary. You may stop at any time or choose not to answer a question you do not want to answer. Although we realize you are very busy, we urge you to complete this questionnaire as completely and accurately as possible. The information you provide is being collected for research purposes only and will be protected from disclosure to the fullest extent allowable by law (Education Sciences Reform Act of 2002, 20 U.S.C. § 9573). Information from multiple individuals will be combined to produce statistical reports; no information that identifies you will be included in any reports or provided to students, their parents, or other school staff.

Please record your answers directly on the questionnaire by marking the appropriate answer (as described in the instructions below) or by writing your responses in the space provided. Your best estimates are acceptable answers.

DEFINITIONS

For the purposes of this study, the following definitions apply.

- Kindergarten: Traditional year of school primarily for 5-year olds prior to first grade.
- <u>Transitional (or readiness) kindergarten</u>: Extra year of school for kindergarten-age eligible children who are judged not ready for kindergarten.
- <u>Transitional first (or prefirst) grade</u>: Extra year of school for children who have attended kindergarten but have been judged not ready for first grade.
- <u>Multigrade</u>: A classroom containing kindergarten and some combination of other grades (for example, a combination prekindergarten/kindergarten).
- <u>Ungraded</u>: A classroom containing kindergarten-aged children (possibly in combination with other ages), not formally identified as a "kindergarten" class.

Special programs. Reference is made in this questionnaire to Title I and Title III programs, individualized education programs (IEP), individualized family service plans (IFSP), Section 504 plans, and Response to Intervention (RtI). For this study, the following definitions apply:

- Title I: "Improving the Academic Achievement of the Disadvantaged." Title I is a program of the Elementary and Secondary Education Act (ESEA) of 1965, as reauthorized under the No Child Left Behind Act of 2001. The purpose of this program is to ensure that all children have a fair, equal, and significant opportunity to obtain a high-quality education and reach, at a minimum, proficiency on state academic achievement standards and state academic assessments.
- <u>Title III: "Language Instruction for Limited English Proficient and Immigrant Students."</u> Title III is a program of the Elementary and Secondary Education Act (ESEA) of 1965, as reauthorized under the No Child Left Behind Act of 2001. One of the main purposes of this program is to help ensure that children who have limited proficiency in English, including immigrant children and youth, attain English proficiency, develop high levels of academic attainment in English, and meet the same state academic content and student academic achievement standards as all students are expected to meet.
- Individualized Education Program (IEP): A written statement of the educational program designed to meet the individual needs of a school-aged child with a disability that is judged to affect the child's educational performance. Children who receive special education services under the Individuals with Disabilities Education Act (IDEA) are expected to have an IEP or an IFSP.
- <u>Individualized Family Service Plan (IFSP)</u>: A written statement of the educational program and other services designed to enhance the family's capacity to meet the developmental needs of an infant or toddler (preschool-aged) with a disability. The plan includes a description of the appropriate services needed to assist transition into elementary school.
- Section 504 plan: A written plan to provide appropriate services to a child with a disability, whether or not the disability is judged to affect the child's educational performance. Speech therapy services may often be specified as part of a Section 504 plan.
- Response to Intervention (Rtl): A multi-step approach to providing early and progressively intensive intervention and monitoring within the general education setting. In principle, Rtl begins with research-based instruction and behavioral support provided to students in the general education classroom, followed by screening of all students to identify those who may need systematic progress monitoring, intervention, or support. Students who are not responding to the general education curriculum and instruction are provided with increasingly intensive interventions through a "tiered" system, and they are regularly monitored to assess their progress and inform the choice of future interventions, including possibly special education for students determined to have a disability.

Language. Reference is made to English language learners (ELL), as well as to English as a Second Language (ESL), bilingual education, and dual-language programs in this questionnaire. For this study, the following definitions apply:

- Language-minority (LM) student: A student in whose home a non-English language typically is spoken. This group includes students whose English is fluent enough to benefit from instruction in academic subjects offered in English as well as students who are English language learners.
- English language learner (ELL): A student whose native language is one other than English and whose skills in listening, speaking, reading, or writing English are such that he or she has difficulty understanding school instruction in English.
- English as a Second Language (ESL): An instructional program designed to teach listening, speaking, reading, and writing English language skills to students with limited proficiency in English. The program may focus on a student's level of proficiency in general English. As a language instruction educational

program, the ESL program should be connected to academic achievement with the goal of meeting the academic standards that all children must meet.

- Bilingual education program: A program in which a teacher uses a student's home language to varying degrees, in conjunction with English, to teach English and academic content to students with limited proficiency in English.
- <u>Dual-language program</u>: Also known as two-way immersion, the goal of these programs is for students to develop language proficiency in two languages by receiving content instruction in English and another language in a classroom that usually consists of both native English speakers and native speakers of the other language.

THANK YOU VERY MUCH FOR YOUR HELP.

MARKING DIRECTIONS

PLEASE READ CAREFULLY AND USE A BLACK OR BLUE BALL POINT PEN OR A SOFT LEAD (#2) PENCIL TO COMPLETE THIS QUESTIONNAIRE. DO NOT USE A FELT-TIP PEN.

MARKING BOXES

It is important that you mark an "X" in the box next to your answers and print clearly.

Shown below is the correct way to mark your answers, along with examples of incorrect ways.

Correct Mark:



Incorrect Marks:

Light and thin, outside the box, thick or scrawled.



How to Change an Answer:

Completely black out the box of the incorrect answer and mark an "X" in the box next to the correct answer.



PRINTING ANSWERS IN BOXES

Answers should be printed clearly and should not touch or cross any of the box lines. Do not cross zeroes or sevens. That is, do not write a zero with a line through it like this $-\theta$, and do not write a seven with a line through it like this -7.

Write one number per box like this:

1 2 3 4 5 6 7 8 9 0

Write words like this:

John Smith

SECTION A. SCHOOL CHARACTERISTICS

		•	
MON	ITH AND DAY.	ates for this school for the	2011-2012 school year? V
STA	RT		2011
	MONTH	DAY	YEAR
END			
			2012
	MONTH	DAY	YEAR
		ol around October 1, 2011, or t	Numl chile the date nearest
	Fotal enrollment in your schoot that for which data are ava		chile
t	o that for which data are ava		chile the date nearest
t b. ! c. !	o that for which data are ava	ilable	chile the date nearest October 1, 2011

A5.	Approximately, what percentage of the children in your school belongs to each of the following
	racial/ethnic groups? COMPLETE EITHER THE NUMBER OR PERCENT COLUMN. ENTER "0" IF
	YOUR SCHOOL HAS NO CHILDREN IN THAT RACIAL/ETHNIC GROUP. THE NUMBER COLUMN
	SHOULD ADD TO YOUR TOTAL SCHOOL ENROLLMENT OR THE PERCENT COLUMN SHOULD
	ADD TO 100%.

		Number		_
		of children	OR	Percent
a.	Hispanic/Latino of any race			%
b.	American Indian or Alaska Native, not Hispanic or Latino			%
c.	Asian, not Hispanic or Latino			%
d.	Black or African American, not Hispanic or Latino			%
e.	Native Hawaiian or Other Pacific Islander, not Hispanic or Latino			%
f.	White, not Hispanic or Latino			%
g.	Two or more races, not Hispanic or Latino			%
h.	Total school enrollment (sum of a through g)			100%

A6.	If your school is a private, magnet, or charter school, please check here and SKIP TO Q A8.
	W AVI

a.		Percent	kn
	They have special needs (gifted and talented, children with disabilities, etc.) and attend to receive a specialized program or service?	%	
b.	They transferred into the school because their previous school did not make adequate yearly progress (AYP)? (Adequate yearly progress is your state's measure of yearly progress toward achieving state academic standards.)	%	
C.	They attend this school under public school choice for reasons other than their assigned school did not make AYP (that is, excluding those who are reported in b)?	%	
	Percentage of children		
Ву	what date did a child need to turn five to enter kindergarten	tor this school	year,
	what date did a child need to turn five to enter kindergarten 12? WRITE IN MONTH, DAY, AND YEAR. IF NO CUTOFF DATE, M		
	Percentage of children		

A7.

School Breakfast and Lunch Eligibility and Participation

A10.	Does your school participate in the U.S. Department of Agriculture's (USDA's) school breakfast program? MARK ONE RESPONSE.				
		Yes (SKIP TO Q A12)			
] No			
A11.		nat are the reasons why your school does not participogram? MARK YES OR NO ON EACH ROW.	oate in U	SDA's school breakfast	
			<u>Yes</u>	<u>No</u>	
	a.	Too few eligible students			
	b.	Program too costly			
	c.	School starts too late to serve breakfast			
	d.	School lacks facilities to serve breakfast			
	e.	School lacks staff to serve breakfast			
	f.	Other (Please specify)			
		IF YOU RESPONDED TO Q A11 THEN SKIP	TO Q A1	8	
A12.	WI	hat time is breakfast served at the school? WRITE IN TIME	BELOW.		
		ART TIME END TIME	_		
		AM AM			
A13.	WI	here is the breakfast typically served for first-grade student	ts? MARK	ONE RESPONSE.	
		Cafeteria			
		Classroom			
		In some other common area of school (as a bag breakfast)			
	L	School bus (as a bag breakfast)			
	L	Other (Please specify)		7	

A14.	Are children who are served breakfast in the cafeteria allowed to take it to the classroom? MARK ONE RESPONSE.				
	Yes				
	☐ No				
A15.			did you serve at free, reduced price, and IN NUMBERS BELOW. IF NONE, WRITE		
			Breakfasts		
			served in October		
	a. Number of paid school brea October	kfasts served in			
	b. Number of free school break October	dasts served in			
	c. Number of reduced-price sc served in October	hool breakfasts			
A16.	Record the most common p	rice (standard price) if y	st for students who pay the <u>full price?</u> our cafeteria offers breakfast at different s or a discount for a weekly meal ticket).		
	\$	Standard full-price break	fast		
A17.	What is the price of a USDA WRITE IN PRICE BELOW.	-reimbursable breakfast	for students who pay the <u>reduced price</u> ?		
	\$	Reduced-price breakfas	t		
A18.	Does your school participate program? MARK ONE RESPO		of Agriculture's (USDA's) school lunch		
	Yes				
	No (SKIP TO Q A22)				

A19.		d rates over the entire mo		es did you serve at free, reduced p RITE IN NUMBERS BELOW. IF NON	
				Lunches served in October	
	a.	Number of paid school lunc October	ches served in		
	b.	Number of free school lunc October	hes served in		
	C.	Number of reduced-price se served in October	chool lunches		
A20.	the exa	e most common price (sta	ndard price) if your	for students who pay the full price cafeteria offers lunch at different p discount for a weekly meal ticket).	rices (for
	\$		Standard full-price I	unch	
A21.		nat is the price of a USD RITE IN PRICE BELOW.	A-reimbursable lun	ch for students who pay the <u>reduc</u>	ed price?
	\$		Reduced-price lunc	h	
A22.	lun		or the date nearest	d for free or reduced-price meals (bro	
				Number of children approved for free/reduced- price meals	
	a.	Number of children approve school meals	ed for free		
	b.	Number of children approve price school meals	ed for reduced-		

SECTION B. SCHOOL-FAMILY-COMMUNITY CONNECTIONS

B1. Are any of the following programs available for first-grade children and their families at school site? Please include programs run by the school and those run by outside gro MARK YES OR NO ON EACH ROW.							
	a.	Before-school child care				Yes	<u>No</u>
	b.	After-school child care					
	C.	Hearing screening					
	d.	Vision screening					
B2.		ase indicate how often each of the folk E RESPONSE ON EACH ROW.	owing act	ivities is p	provided b	y your scl	hool. MARK
			Never	Once a year	2 to 3 times a year	4 to 6 times a year	7 or more times a year
	a.	PTA, PTO, or Parent-Teacher-Student organization meetings					
	b.	Reports (report cards) of child's performance provided to parents					
	C.	Information on the child's standardized assessment scores provided to parents					
	d.	Teacher-parent conferences					
	e.	School performances to which parents are invited					
	f.	Classroom programs like class plays, book nights, or family math nights					

		Strongly disagree	<u>Disagree</u>	Neither agree nor <u>disagree</u>	<u>Agree</u>	Strongly agree
a.	Parents are actively involved in this school's programs					
b.	The community served by this school is supportive of its goals and activities					
C.	Parents of children in this school are welcome to observe classes any time they are in session					
_						ur of vou
	the best of your knowledge how nool? MARK ONE RESPONSE ON E		e following	types of pr	oblems occ	ur at you
			Happens at least once a week	Happens at least once a month	Happens on occasion	Never
		Happens	Happens at least once a	Happens at least once a	Happens on	Never
scl	nool? MARK ONE RESPONSE ON E	Happens	Happens at least once a	Happens at least once a	Happens on	Never
a.	children bringing weapons to school	Happens	Happens at least once a	Happens at least once a	Happens on	Never
a. b.	Children bringing weapons to school	Happens	Happens at least once a	Happens at least once a	Happens on	Never
a. b. c.	Children bringing weapons to school Theft Physical conflicts among students Children bringing in or using alcohol	Happens	Happens at least once a	Happens at least once a	Happens on	Never
a. b. c. d.	Children bringing weapons to school Theft Physical conflicts among students Children bringing in or using alcohol at school Children bringing in or using illegal	Happens	Happens at least once a	Happens at least once a	Happens on	-
a. b. c. d.	Children bringing weapons to school Theft Physical conflicts among students Children bringing in or using alcohol at school Children bringing in or using illegal drugs at school	Happens	Happens at least once a	Happens at least once a	Happens on	Never
a. b. c. d. e.	Children bringing weapons to school Theft Physical conflicts among students Children bringing in or using alcohol at school Children bringing in or using illegal drugs at school Vandalism of school property	Happens	Happens at least once a	Happens at least once a	Happens on	Never

Indicate how much you agree or disagree with the following statements about the school's

B3.

B5.	ead	what extent is each of the following matt ch is a SERIOUS problem, a MODERATE p s school. MARK ONE RESPONSE ON EACH	roblem, a M			
			Serious problem	Moderate problem	Minor problem	Not a problem
	a.	Student tardiness				
	b.	Student absenteeism				
	C.	Student aggressive or disruptive behavior				
	d.	Teacher absenteeism				
	e.	Teacher turnover				
	f.	Overcrowding				
B6.		ring the past year, to what extent did any ARK ONE RESPONSE ON EACH ROW.			·	ur <u>school</u> ?
			Not at all	Small extent	Moderate extent	Large extent
	a.	Funding levels decreased				
	b.	Enrollment increased				
	C.	Enrollment decreased				
	d.	The number of students receiving free or reduced-price lunch increased				
	e.	Student mobility increased (that is, the number of students transferring in and out of the school increased)				
	f.	There has been a reduction in staffing				
	g.	Class sizes increased				
	h.	Class sizes decreased				
	i.	Salaries increased				
	j.	Salaries decreased				
	k.	Number of English language learners increased				

B7.		ring the past year, did any of the following changes occur at you ON EACH ROW.	r <u>school</u> ?	MARK YES OR
			<u>Yes</u>	<u>No</u>
	a.	Salaries were frozen		
	b.	Changes were made to the school's assigned attendance area (IF YOURS IS A PRIVATE, CHARTER, OR MAGNET SCHOOL, PLEASE SKIP ITEM b).		

SECTION C. SCHOOL POLICIES AND PRACTICES

	NRITE IN THE NUMBER BELOW. IF NONE, WRITE "0."
	Number of kindergarten children retained last year
	low many first-grade children were retained at their current grade level last school year? VRITE IN THE NUMBER BELOW. IF NONE, WRITE "0."
	Number of first-grade children retained last year
E	s a school-wide positive behavioral intervention and support program (for example, Positive Behavioral Support, Positive Behavioral Intervention System) implemented at your school? MARK ONE RESPONSE.
	Yes
	No.

C4. For each of the following statements about READING and MATH, indicate how strongly you agree or disagree. MARK ONE RESPONSE ON EACH ROW.

		Strongly disagree	Disagree	Neither agree nor disagree	Agree	Strongly agree	Don't know
For	READING						
a.	This school has a set of clear, predetermined, grade-level benchmarks (that is, cut scores, goals/targets, or percentiles) that are used to determine which students are struggling or at risk of failure in READING.						
b.	At this school, we use data from screening tests to determine if core instruction in READING is meeting the needs of most of our students.						
For	MATH						
C.	This school has a set of clear, predetermined, grade-level benchmarks (that is, cut scores, goals/targets, or percentiles) that are used to determine which students are struggling or at risk of failure in MATH.						
d.	At this school, we use data from screening tests to determine if core instruction in MATH is meeting the needs of most of our students.						

C5.	Is Response to Intervention (RtI) currently usefully implemented? MARK ONE RESPONSE		ol in first grade,	either partially or
	RESPONSE TO INTERVENTION (RTI) IS A M AND PROGRESSIVELY INTENSIVE INTERVE EDUCATION SETTING. SEE PAGE 3 FOR A	ENTION AND MO	NITORING WITH	
	Yes			
	No (SKIP TO Q D1)			
C6.	Is Rtl currently implemented at your school RESPONSE ON EACH ROW.	in first grade in t	he following area	as? MARK ONE
		Yes, fully implemented in first grade	Yes, partially implemented in first grade	No, not implemented in first grade
	a. Math			
	b. Reading			
	c. Writing			
	d. Behavior/Social skills			
C7.	Approximately how many years ago did you any subject? MARK ONE RESPONSE.	r school begin in	nplemementing I	RtI in first grade in
	Less than 1 year ago			
	1 to 2 years ago			
	More than 2 years ago			
C8.	For the 2011-2012 school year, how has you parents/guardians to help them understand MARK ALL THAT APPLY.			
	Communication through written materials	s such as letters, e	email, school web	site, or newsletters
	Communication through workshops, disc	cussion groups, otl	ner meeting such	as PTA meetings
	Communication through individual meeting	ngs with parents o	r phone calls	
	Information is not distributed on this topic		•	

SECTION D. SCHOOL PROGRAMS FOR PARTICULAR POPULATIONS

Language Minority Students and Families

D1.	Do any of the children in this school come from spoken? MARK ONE RESPONSE.	n a home where a languag	e other than English is
	☐ Yes☐ No (SKIP TO Q D4)		
D2.	What percentage of children in this school a (ELL)? SEE PAGES 3 and 4 FOR DEFINITION PERCENTAGES BELOW.		
	% ELL among all students in school	ol	
	% ELL among all students in first of	grade	
D3.	Approximately what percentage of <u>first-grad</u> Language), bilingual, or dual-language (also kr		
	SEE PAGES 3 and 4 FOR DEFINITIONS RELATED BELOW. WRITE "0" IF INSTRUCTION NOT PROPOSED THE INSTRUCTION FIRST-GRADERS RECEIVE THE INSTRUCT	OVIDED OR IF INSTRUCT	
	<u>First-grade students</u>		
		In regular classroom	In pull-out setting
	a. Percent receiving ESL instruction	%	%
	b. Percent receiving bilingual instruction	%	%
	c. Percent receiving dual-language instruction	%	

Children with Special Needs

	ce the beginning of this school year (in luated at your school to determine if the			
	Total number of newly eva	luated students	at your school	
201	those students who have been NEWL' 2), how many were found eligible for ech only? WRITE NUMBER IN BOX.	an IEP, includ	ling those who n	nay have an IEP fo
	Total number of newly evaluate	ed students four	nd eligible at your s	chool
stu	at method(s) are used in your school dents with learning disabilities? MARK ESE METHODS IS USED AT YOUR SCHO	YES OR NO O	N EACH ROW. IF A	A COMBINATION OF
a.	IQ-achievement discrepancy model which there is a discrepancy between <i>expected</i> actual performance			<u>'-</u>]
b.	Response to Intervention (RtI) model			
App pro	Response to Intervention (RtI) model proximately what percentage of your <u>fir</u> grams? WRITE PERCENTAGES IN BO DGRAM IS NOT OFFERED IN FIRST GRA	XES. IF NON	E, WRITE "0" AN	D INDICATE IF THE
App pro	proximately what percentage of your <u>fir</u> grams? WRITE PERCENTAGES IN BO	XES. IF NON	E, WRITE "0" AN Y GRADE IN YOUF	D INDICATE IF THE R SCHOOL.
Apr pro PR(proximately what percentage of your <u>fir</u> grams? WRITE PERCENTAGES IN BO	XES. IF NON ADE OR IN AN	E, WRITE "0" AN Y GRADE IN YOUF Not offered	D INDICATE IF THE R SCHOOL. Not offered
Apporo PR(proximately what percentage of your <u>fir</u> grams? WRITE PERCENTAGES IN BO DGRAM IS NOT OFFERED IN FIRST GRA Special education with Individualized	XES. IF NON ADE OR IN AN'	E, WRITE "0" AN Y GRADE IN YOUF Not offered	D INDICATE IF THE R SCHOOL. Not offered
Appropro PR(proximately what percentage of your fir grams? WRITE PERCENTAGES IN BOOGRAM IS NOT OFFERED IN FIRST GRAMS Special education with Individualized Education Program (IEP) Receive accommodations through a	Percent	E, WRITE "0" AN Y GRADE IN YOUF Not offered	D INDICATE IF THE R SCHOOL. Not offered
Approro	Special education with Individualized Education Program (IEP) Receive accommodations through a 504 plan Reading instruction for students performing below grade level in	Percent %	E, WRITE "0" AN Y GRADE IN YOUF Not offered	D INDICATE IF THE R SCHOOL. Not offered

SECTION E. FEDERAL PROGRAMS: TITLE I, ADEQUATE YEARLY PROGRESS, AND TITLE III¹

ndin	ng and Programs
Did y —	our school receive Federal Title I funds for this school year? MARK ONE RESP
Y	es
N	o (SKIP TO Q E4)
	PLEASE NOTE THE FOLLOWING DEFINITIONS THAT ARE RELEVANT TO QUESTION F2 BELOW:
•	A targeted assistance program uses Title I funds to provide supplemental academic services (usually in reading and/or math) to specific students, sometimes referred to as "Title I students," who have been identified as low achieving.
•	A schoolwide program may use Title I funds to improve the quality of educational programs and services throughout the school. A school may use Title I funds for a schoolwide program if at least 40 percent of its students are from low-income families, or if it receives a waiver permitting it to operate a schoolwide program.

¹ Title I and Title III and their accompanying requirements are programs of the Elementary and Secondary Education Act of 1965 (ESEA), as reauthorized by the No Child Left Behind Act of 2001. See the introductory section of this questionnaire for more information on these programs.

E3.		es your school use Title I funds for any of the following purposes? CH ROW.	MARK YES O	R NO ON
			<u>Yes</u>	<u>No</u>
	a.	To serve children in a pull-out setting		
	b.	To serve children in an in-class setting		
	c.	To reduce class sizes		
	d.	To provide extended time learning opportunities before and/or after school for children		
	e.	To provide professional development activities		
	f.	To provide family literacy services		
	g.	To provide summer learning opportunities		
	h.	To serve children in preschool		
Title III	Fur	nding and Programs		
E4.		d your school receive Federal Title III funds for this school year? struction for Limited English Proficient and Immigrant Students.") MA		
		Yes		
		No (SKIP TO Q E6)		

EΑ	CH ROW.		
		<u>Yes</u>	<u>No</u>
a.	To serve children in a pull-out setting for second language instruction		
b.	To serve children in an in-class setting for second language instruction		
Э.	To provide extended time learning opportunities before and/or after school for children		
d.	To improve the entire educational program through a schoolwide program		
e.	To provide professional development activities for teachers who serve English language learners		

To provide family literacy services (usually done out of Title III

h. To provide student support in the student's home language for

immigrant funds)

g. To provide summer learning opportunities

second language instruction

Does your school use Title III funds for any of the following purposes? MARK YES OR NO ON

E5.

Federal Requirements

EO.	Progress (AYP)? (Adequate Yearly Progress is your state's measure of yearly progress toward achieving state academic standards.) MARK ONE RESPONSE.
	☐ Yes (SKIP TO Q E9)
	□ No
	☐ Not applicable (SKIP TO Q E9)
E7.	At the end of the LAST school year (2010-2011), was this school identified for improvement due to Adequate Yearly Progress (AYP) requirements? (A school is identified for improvement if it does not make Adequate Yearly Progress for two consecutive years or more in the same content area.) MARK ONE RESPONSE.
	☐ Yes
	☐ No (SKIP TO Q E9)

E8.	Please indicate in part 1 whether any of the following actions have taken place in your school
	in the past three years. For each action that you mark as having taken place, please indicate in
	part 2 whether the action took place at your school in response to being identified for
	improvement due to AYP requirements. MARK ONE RESPONSE ON EACH ROW FOR PART 1.
	IF YES IS MARKED IN PART 1, MARK ONE RESPONSE IN PART 2 FOR THAT ROW.

		PART 1		PAF	1, was action
	_	Action take	•	in respons identif improve	ied for
		<u>Yes</u>	<u>No</u>	<u>Yes</u>	<u>No</u>
Developed or revise school improvement					
b. Offered students the transfer to another p					
 c. Offered supplement services to students families 					
d. Replaced school sta	aff				
e. Implemented a new on scientifically base					
f. Extended the school year	l day or school				
g. Appointed an outsid the school on its pro making AYP					
h. Reorganized the sci significant changes both the school's sta governance)	were made to				
i. Offered professiona	I development				
Does this school have	grade 3 students?	MARK ONE F	RESPONSE.		
☐ Yes	-				
☐ No (SKIP TO Q F1)					

E9.

E10. Based on recent state assessments, what percentage of the grade 3 students in your school in the prior school year (2010-2011) scored "proficient" or above in the subjects in this table? Please also indicate the percentage of students scoring proficient or above that was needed to meet your AYP (Adequate Yearly Progress) goals for that school year. WRITE PERCENTAGES BELOW. IF THE AYP COLUMN IS NOT APPLICABLE FOR YOUR SCHOOL OR IF GRADE 3 STUDENTS IN YOUR SCHOOL DO NOT TAKE A STATE ASSESSMENT, WRITE "NA" IN THE APPROPRIATE COLUMN.

		Percentage of students whose achievement level was "proficient" or above in 2010-2011	Percentage required by AYP goals in 2010-2011
a.	Reading/Language Arts	%	%
b.	Mathematics	%	%
C.	Science		
	(WRITE NA IF NO STUDENTS WERE ASSESSED IN SCIENCE)	%	

SECTION F. STAFFING AND TEACHER CHARACTERISTICS

F1. Approximately how many staff members does your school currently have in the following categories?

PLEASE PROVIDE RESPONSES IN COLUMN (1) FOR STAFF MEMBERS WHO WORK FULL TIME AT YOUR SCHOOL AND IN COLUMN (2) FOR STAFF WHO WORK PART TIME AT YOUR SCHOOL. IF A STAFF MEMBER IS SHARED WITH OTHER SCHOOLS, COUNT THAT PERSON AS "PART TIME" IN YOUR SCHOOL.

PLACE EACH STAFF MEMBER IN ONLY ONE STAFF CATEGORY; IF A STAFF MEMBER FITS MORE THAN ONE CATEGORY, PICK THE CATEGORY MOST DESCRIPTIVE OF HIS/HER WORK.

WRITE NUMBERS IN BOXES. IF THERE ARE NO STAFF IN YOUR SCHOOL IN A CATEGORY, WRITE "0."

		(1)	(2)
		Number who work full time in your school	Number who work part time in your school
a.	Regular classroom teachers		
b.	ESL/bilingual education/dual-language immersion teachers		
C.	Drama, music, or art teachers		
d.	Gym/PE or health teachers		
e.	Special education teachers and related service providers (for example, speech therapist, physical therapist, adaptive physical education		
f.	Teachers of gifted/talented students		
g.	Reading teachers, specialists, and interventionists		
h.	Math teachers, specialists, and interventionists		
i.	School nurses or health professionals		
j.	School psychologists or social workers		
k.	Guidance counselors		
l.	Paraprofessionals (for example, classroom aides)		
m.	Library media specialists/librarians		

	n.	Computer/technology teachers or support staff			
F2.	or (es your school currently have any staff members who do the folloone of their primary roles? MARK YES OR NO ON EACH ROW. IN LL- OR PART-TIME STAFF MEMBERS AT YOUR SCHOOL.			
			<u>Yes</u>	<u>No</u>	
		A school staff member who provides ongoing training or support to classroom teachers in the delivery of effective READING instruction			
	b.	A school staff member who provides ongoing training or support to classroom teachers in the delivery of effective MATH instruction			
	C.	A school staff member who provides ongoing training or support to classroom teachers in the delivery of effective behavioral supports			
	d.	A school staff member who supports teachers in collecting, organizing, and managing assessment data			
	e.	A school staff member who supports teachers in the interpretation and use of assessment data to guide instruction			
F3.	TE	acher mobility. WRITE IN THE APPROXIMATE NUMBER OF ACHERS FOR EACH OF THE FOLLOWING. IF NO TEACHERS HAN UR SCHOOL DURING THE SCHOOL YEAR, WRITE "0" ON THE AP	/E LEFT	OR STAR	TED AT
				of teach	
	a.	Number of regular classroom teachers who have begun teaching in yo school since October 1, 2011	ur		
	b.	Number of regular classroom teachers who have left your school since October 1, 2011, and have not returned			
	C.	Number of regular classroom teachers for whom this school year is the year of teaching	ir first		
	d.	Number of regular classroom teachers for whom this school year is the year teaching in this school	ir first		

F4. What percentage of your part-time and full-time teachers, including regular classroom, ESL/bilingual, remedial, special education, art, music, and physical education teachers, belongs to each of the following racial/ethnic groups?

COMPLETE EITHER THE NUMBER OR PERCENT COLUMN. ENTER "0" IF YOUR SCHOOL HAS NO TEACHERS IN THAT RACIAL/ETHNIC GROUP. THE NUMBER COLUMN SHOULD ADD TO YOUR TOTAL NUMBER OF TEACHERS OR THE PERCENT COLUMN SHOULD ADD TO 100%.

	Number of teachers OF	R Percent
a. Hispanic/Latino of any race		%
b. American Indian or Alaska Native, not Hispanic or Latino		%
c. Asian, not Hispanic or Latino		%
d. Black or African American, not Hispanic or Latino		%
e. Native Hawaiian or Other Pacific Islander, not Hispanic or Latino		%
f. White, not Hispanic or Latino		%
g. Two or more races, not Hispanic or Latino		%
h. Total number of teachers (sum of a through g)		100%

F5. Indicate how much you agree or disagree with the following statements about your school and staff. MARK ONE RESPONSE ON EACH ROW.

		Strongly <u>disagree</u>	<u>Disagree</u>	Neither agree nor <u>disagree</u>	<u>Agree</u>	Strongly <u>agree</u>
a.	There is a consensus among administrators and teachers on goals and expectations					
b.	We have an active professional development program for teachers					
C.	Teachers are very active in planning staff development activities in this school					
d.	There is adequate time for teacher professional development					

F6.	Are monetary incentives such as cash bonuses, salary increases, or different steps on salary schedule used in your school to reward teachers for (MARK YES OR NO ON EAROW.)				
				<u>Yes</u>	<u>No</u>
	a.	Improved student performan	ce on state tests?		
	b.	Reaching target goals on sta	ate tests?		
F7.	pro	ovide the following informat	school principal has complet tion for the individual who con who completed the majority of	pleted them, or – if mor	e than one
		LAST NAME	FIRST NAME	MIDDLE INITIAL	
F8.	MC	w long has the individual IONTHS BELOW. EARS MONTHS	isted above been employed a	this school? WRITE YE	EARS AND
		·	or headmaster should comple designee is chosen to comple		

The school principal or headmaster should complete the remainder of this questionnaire. If a designee is chosen to complete this in his or her place, please be sure that the background and education characteristics provided are about the school's principal or headmaster.

SECTION G. SCHOOL ADMINISTRATOR CHARACTERISTICS

G1.	What is your gender? MARK ONE RESPONSE
	☐ Male
	☐ Female
G2.	In what year were you born? WRITE IN YEAR BELOW.
	1 9 YEAR
G3.	Are you Hispanic or Latino? MARK ONE RESPONSE.
	Yes
	□ No
G4.	Which best describes your race? MARK ONE OR MORE RESPONSES TO INDICATE WHAT YOU CONSIDER YOURSELF TO BE.
	American Indian or Alaska Native
	Asian
	Black or African American
	Native Hawaiian or Other Pacific Islander
	White
G5.	How many years experience do you have in each of the following positions? WRITE THE NUMBER OF YEARS TO THE NEAREST HALF YEAR (FOR EXAMPLE, 2.5, 3, 3.5). PLEASE INCLUDE PART-TIME TEACHING.
	Number of years
	a. Years as a teacher before becoming a principal
	b. Total number of years as a principal
	c. Number of years as principal at this school

G6. Through which, if any, of the types of training programs below did you rule fulfilling your role as a school administrator? MARK YES OR NO ON EAC					
				<u>Yes</u>	<u>No</u>
	a.	Traditional university-based training and certification program			Ш
	b.	District-based training program (for example, the Boston Princip Fellowship, New York City Leadership Academy's Aspiring Principals Program, Chicago's LAUNCH program)	oal		
	C.	City-based training program (for example, Cleveland's First Rin Leadership Academy)	g		
	d.	State-based training program (for example, New Jersey EXCEI	_)		
	e.	Training and/or certification program run by a national non-prof organization (for example, KIPP School Leadership Program, N Leaders for New Schools)			
	f.	Another school administration preparation program			
G 8.		Bachelor's degree At least one year of coursework beyond a Bachelor's degree by Master's degree Education specialist or professional diploma based on at least of Master's degree level Doctorate at was your major field(s) of study in the highest degree in the CALBOW.	one year of	coursew	ork past a
	NO	ON EACH ROW.	Voc	No	
	a.	Early childhood education	Yes	No	
	b.	Elementary education			
	c.	Education administration/management			
	d.	Special education			
	e.	Other education-related major (such as secondary education, educational psychology, science education, music education, etc.)			
	f.	Non-education major (such as history, English, etc.)			

G9.	WRITE IN NUMBER OF HOURS BELOW. IF NONE, WRITE "0."			
		_	Hours per week	
	a.	Working with teachers on instructional issues		
	b.	Internal school management (weekly calendars, vendors, office, memos, etc.)		
	C.	Student discipline/attendance		
	d.	Monitoring hallways, playground, lunchroom		
	e.	Teaching		
	f.	Talking and meeting with parents		
	g.	Meeting with students		
	h.	Paperwork required by local, state, or federal authorities		
G10.		hat is your best estimate of the number of children in your school you know by NE RESPONSE. Nearly every child 76% or more 51% to 75% 26% to 50% 25% or less	name? MARK	
G11.		rring school hours, do you speak a language other than English with students a nose native language is not English? MARK ONE RESPONSE. Yes No	it your school	

G12.	Do you speak a language other not English? MARK ONE RES		families whose native language is
	☐ Yes		
	□ No		
G13.		age other than English with EIT ge is not English, mark here and	
G14.	What language(s) other than families? MARK ALL THAT AP		dents at your school or with their
	☐ Spanish		
	☐ Vietnamese		
	☐ A Chinese language		
	☐ Japanese		
	☐ Korean		
	☐ A Filipino language		
	☐ Arabic		
	Other (Please specify)		
G15.	Date Questionnaire Completed	d:	
	MONTH	DAY	YEAR
	Questionnaire completed by:		
	LAST NAME	FIRST NAME	MIDDLE INITIAL

THANK YOU FOR YOUR COOPERATION