# ACME TIRE COMPANY WILEY RR-S

SIZE: P225/60R16



**FUEL EFFICIENCY RATING (ROLLING RESISTANCE)** 





**DURABILITY RATING (TREAD WEAR)** 





Ratings are based on tires that are properly inflated. Compare this tire with others before you buy.

Source: National Highway Traffic Safety Administration (NHTSA)



## ACME TIRE COMPANY WILEY RR-S

SIZE: P225/60R16



Measurement of a tire's ability to stop on wet pavement. A 5-star rating indicates excellent performance.



For a medium-sized passenger vehicle, on average this tire will save you an additional 3 gallons of fuel per year as compared to a 2-star tire assuming the vehicle is driven 15,000 miles per year.



On average this tire will last 2x longer than a 1-star tire.

Ratings are based on tires that are properly inflated. Compare this tire with others before you buy.

Source: National Highway Traffic Safety Administration (NHTSA)



## **ACME TIRE COMPANY WILEY RR-S**

SIZE: P225/60R16



**FUEL EFFICIENCY RATING (ROLLING RESISTANCE)** 





**DURABILITY RATING (TREAD WEAR)** 





Ratings are based on tires that are properly inflated. Compare this tire with others before you buy.

Source: National Highway Traffic Safety Administration (NHTSA)



## **ACME TIRE COMPANY WILEY RR-S**

SIZE: P225/60R16



**FUEL EFFICIENCY RATING (ROLLING RESISTANCE)** 





**DURABILITY RATING (TREAD WEAR)** 





Measurement of a tire's ability to stop on wet pavement. A 4-star rating indicates good performance.

For a medium-sized passenger vehicle, on average this tire will save you an additional 3 gallons of fuel per year as compared to a 4-star tire assuming the vehicle is driven 15,000 miles per year.

On average this tire will last 2x longer than a 3-star tire.

Ratings are based on tires that are properly inflated. Compare this tire with others before you buy.

Source: National Highway Traffic Safety Administration (NHTSA)



## ACME TIRE COMPANY WILEY RR-S

SIZE: P225/60R16



**FUEL EFFICIENCY RATING (ROLLING RESISTANCE)** 



**DURABILITY RATING (TREAD WEAR)** 



Ratings are based on tires that are properly inflated. Compare this tire with others before you buy.

Source: National Highway Traffic Safety Administration (NHTSA)



## ACME TIRE COMPANY WILEY RR-S

SIZE: P225/60R16



Measurement of a tire's ability to stop on wet pavement. A 4-star rating indicates good performance.





For a medium-sized passenger vehicle, on average this tire will save you an additional 3 gallons of fuel per year as compared to a 2-star tire assuming the vehicle is driven 15,000 miles per year.





On average this tire will last 2x longer than a 3-star tire.

Ratings are based on tires that are properly inflated. Compare this tire with others before you buy.

Source: National Highway Traffic Safety Administration (NHTSA)



# ACME TIRE COMPANY WILEY RR-S

SIZE: P225/60R16

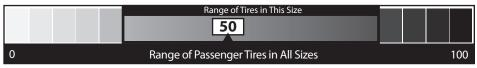
#### **SAFETY RATING (WET TRACTION)**





#### **FUEL EFFICIENCY RATING (ROLLING RESISTANCE)**





#### **DURABILITY RATING (TREAD WEAR)**





Ratings are based on tires that are properly inflated. Compare this tire with others before you buy.

Source: National Highway Traffic Safety Administration (NHTSA)



# **ACME TIRE COMPANY**WILEY RR-S

SIZE: P225/60R16

#### **SAFETY RATING (WET TRACTION)**





Measurement of a tire's ability to stop on wet pavement. A rating of 90 indicates excellent performance.

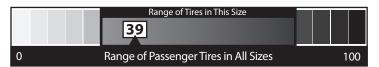
#### **FUEL EFFICIENCY RATING (ROLLING RESISTANCE)**





#### DURABILITY RATING (TREAD WEAR)





For a medium-sized passenger vehicle, on average this tire will save you an additional 3 gallons of fuel per year as compared to one with a rating of 30 assuming the vehicle is driven 15,000 miles per year.

On average this tire will last 2x longer than one with a rating of 19.

Ratings are based on tires that are properly inflated. Compare this tire with others before you buy.

Source: National Highway Traffic Safety Administration (NHTSA)



# ACME TIRE COMPANY WILEY RR-S

SIZE: P225/60R16

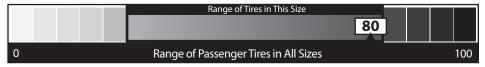
#### **SAFETY RATING (WET TRACTION)**





#### **FUEL EFFICIENCY RATING (ROLLING RESISTANCE)**





#### **DURABILITY RATING (TREAD WEAR)**





Ratings are based on tires that are properly inflated. Compare this tire with others before you buy.

Source: National Highway Traffic Safety Administration (NHTSA)

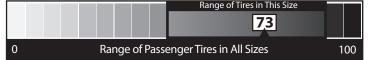


## ACME TIRE COMPANY WILEY RR-S

SIZE: P225/60R16

#### **SAFETY RATING (WET TRACTION)**





Measurement of a tire's ability to stop on wet pavement. A rating of 73 indicates good performance.

#### **FUEL EFFICIENCY RATING (ROLLING RESISTANCE)**





For a medium-sized passenger vehicle, on average this tire will save you an additional 3 gallons of fuel per year as compared to one with a rating of 60 assuming the vehicle is driven 15,000 miles per year.

#### **DURABILITY RATING (TREAD WEAR)**





On average this tire will last 2x longer than one with a rating of 44.

Ratings are based on tires that are properly inflated. Compare this tire with others before you buy.

Source: National Highway Traffic Safety Administration (NHTSA)



# ACME TIRE COMPANY WILEY RR-S

SIZE: P225/60R16

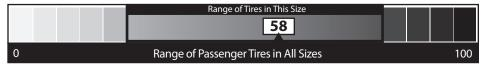
#### **SAFETY RATING (WET TRACTION)**





#### **FUEL EFFICIENCY RATING (ROLLING RESISTANCE)**





#### **DURABILITY RATING (TREAD WEAR)**





Ratings are based on tires that are properly inflated. Compare this tire with others before you buy.

Source: National Highway Traffic Safety Administration (NHTSA)



## ACME TIRE COMPANY WILEY RR-S

SIZE: P225/60R16

#### **SAFETY RATING (WET TRACTION)**





Measurement of a tire's ability to stop on wet pavement. A rating of 72 indicates good performance.

#### **FUEL EFFICIENCY RATING (ROLLING RESISTANCE)**

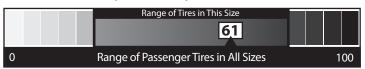




For a medium-sized passenger vehicle, on average this tire will save you an additional 3 gallons of fuel per year as compared to one with a rating of 38 assuming the vehicle is driven 15,000 miles per year.

#### **DURABILITY RATING (TREAD WEAR)**





On average this tire will last 2x longer than one with a rating of 41.

Ratings are based on tires that are properly inflated. Compare this tire with others before you buy.

Source: National Highway Traffic Safety Administration (NHTSA)



# ACME TIRE COMPANY WILEY RR-S

SIZE: P225/60R16

#### **SAFETY RATING (WET TRACTION)**













#### **FUEL EFFICIENCY RATING (ROLLING RESISTANCE)**













#### **DURABILITY RATING (TREAD WEAR)**













Ratings are based on tires that are properly inflated. Compare this tire with others before you buy.

Source: National Highway Traffic Safety Administration (NHTSA)



## ACME TIRE COMPANY WILEY RR-S

SIZE: P225/60R16

#### **SAFETY RATING (WET TRACTION)**











Mea: wet exce

Measurement of a tire's ability to stop on wet pavement. A 5-tire rating indicates excellent performance.

#### **FUEL EFFICIENCY RATING (ROLLING RESISTANCE)**













## For a medium-sized passenger vehicle, on average this tire will save you an additional 3 gallons of fuel per year as compared to one with a 2-tire rating assuming the vehicle is driven 15,000 miles per year.

#### **DURABILITY RATING (TREAD WEAR)**













On average this tire will last 2x longer than one with a 1-tire rating.

Ratings are based on tires that are properly inflated. Compare this tire with others before you buy.

Source: National Highway Traffic Safety Administration (NHTSA)



## **ACME TIRE COMPANY WILEY RR-S**

SIZE: P225/60R16

#### **SAFETY RATING (WET TRACTION)**













#### **FUEL EFFICIENCY RATING (ROLLING RESISTANCE)**













#### **DURABILITY RATING (TREAD WEAR)**















Ratings are based on tires that are properly inflated. Compare this tire with others before you buy.

Source: National Highway Traffic Safety Administration (NHTSA)



## ACME TIRE COMPANY

**WILEY RR-S** 

SIZE: P225/60R16

#### **SAFETY RATING (WET TRACTION)**













Measurement of a tire's ability to stop on wet pavement. A 4-tire rating indicates good performance.

#### **FUEL EFFICIENCY RATING (ROLLING RESISTANCE)**













## For a medium-sized passenger vehicle, on average this tire will save you an additional 3 gallons of fuel per year as compared to one with a 4-tire rating assuming the vehicle is driven 15,000 miles per year.

#### **DURABILITY RATING (TREAD WEAR)**













On average this tire will last 2x longer than one with a 3- tire rating.

Ratings are based on tires that are properly inflated. Compare this tire with others before you buy.

Source: National Highway Traffic Safety Administration (NHTSA) For more information visit www.SaferCar.gov



## **ACME TIRE COMPANY WILEY RR-S**

SIZE: P225/60R16

#### **SAFETY RATING (WET TRACTION)**













#### **FUEL EFFICIENCY RATING (ROLLING RESISTANCE)**













#### **DURABILITY RATING (TREAD WEAR)**













Ratings are based on tires that are properly inflated. Compare this tire with others before you buy.

Source: National Highway Traffic Safety Administration (NHTSA)



## **ACME TIRE COMPANY**

**WILEY RR-S** 

SIZE: P225/60R16

#### **SAFETY RATING (WET TRACTION)**











Measurement of a tire's ability to stop on wet pavement. A 4-tire rating indicates good performance.

#### **FUEL EFFICIENCY RATING (ROLLING RESISTANCE)**



























For a medium-sized passenger vehicle, on average this tire will save you an additional 3 gallons of fuel per year as compared to one with a 2-tire rating assuming the vehicle is driven 15,000 miles per year.

On average this tire will last 2x longer than one with a 3- tire rating.

Ratings are based on tires that are properly inflated. Compare this tire with others before you buy.

Source: National Highway Traffic Safety Administration (NHTSA) For more information visit www.SaferCar.gov



## ACME TIRE COMPANY WILEY RR-S

SIZE: P225/60R16

As compared to a set of four XYZ Tire Company tires mounted on a passenger car, assuming the vehicle is driven 15,000 miles per year, fuel costs are \$2.50 per gallon, and the initial tire cost is \$480 for 4 tires.



#### **SAFETY RATING (WET TRACTION)**

**24** less feet in stopping distance



#### **FUEL EFFICIENCY RATING (ROLLING RESISTANCE)**

\$32.50 less in fuel costs per year



#### TREAD WEAR RATING (DURABILITY)

**0** more miles before tires need to be replaced

Ratings are based on tires that are properly inflated. Compare this tire with others before you buy.

Source: National Highway Traffic Safety Administration (NHTSA)



## ACME TIRE COMPANY

**WILEY RR-S** 

SIZE: P225/60R16

As compared to a set of four XYZ Tire Company tires mounted on a passenger car, assuming the vehicle is driven 15,000 miles per year, fuel costs are \$2.50 per gallon, and the initial tire cost is \$480 for 4 tires.



#### **SAFETY RATING (WET TRACTION)**

**25** more feet in stopping distance



#### **FUEL EFFICIENCY RATING (ROLLING RESISTANCE)**

**\$25.00** less in fuel cost per year



#### **DURABILITY RATING (TREAD WEAR)**

 $\mathbf{30,000}$  more miles before tires need to be replaced

Ratings are based on tires that are properly inflated. Compare this tire with others before you buy.

Source: National Highway Traffic Safety Administration (NHTSA)

