HIV Clinician Workforce Study

Final Design Report

March 31, 2011

Mathematica Policy Research

Ellen Bouchery Boyd Gilman Julie Ingels Margaret Hargreaves Cicely Thomas

The Lewin Group

Paul Hogan Namrata Sen Rita Furst-Seifert Rod Hooker



Contract Number: GS10F0050L/HHSH250201000122G

Mathematica Reference Number: 06869

Submitted to: HIV/AIDS Bureau Health Resources and Services Administration Parklawn Building, Suite 7-05 5600 Fisher's Lane Rockville, MD 20857 Task Order Officer: Sylvia Trent-Adams, PhD, MS, RN

Submitted by: Mathematica Policy Research 955 Massachusetts Avenue Suite 801 Cambridge, MA 02139 Telephone: (617) 491-7900 Facsimile: (617) 491-8044 Project Director: Boyd Gilman

HIV Clinician Workforce Study

Final Design Report

March 31, 2011

Mathematica Policy Research

Ellen Bouchery Boyd Gilman Julie Ingels Margaret Hargreaves Cicely Thomas

Positive Outcomes, Inc.

Paul Hogan Namrata Sen Rita Furst-Seifert Rod Hooker





www.mathematica-mpr.com

Improving public well-being by conducting high-quality, objective research and surveys

Princeton, NJ
Ann Arbor, MI
Cambridge, MA
Chicago, IL
Oakland, CA
Washington, DC

Mathematica® is a registered trademark of Mathematica Policy Research

CONTENTS

I	INT	ROD	UCTION	. 1
	Α.	Obj	ectives of the Model	.1
	В.	Ove	rview of Approach	.1
		1. 2.	Primary Data and Information Sources Components of the Model	
II	MO	DEL	DESIGN	.5
	Α.	Bas	eline Estimates of Supply and Demand	.5
		1. 2.	Baseline Supply of HIV Clinicians Baseline Demand for HIV Clinicians1	
	В.	Esti	mating Excess Demand1	13
		1. 2.	Needs-Based Estimate of Demand Market-Based Estimate of Demand	
	C.	Proj	jecting Supply and Demand1	16
		1. 2.	Projecting Supply of HIV Clinicians Projecting Demand for HIV Clinicians	
	REF	ERE	NCES	25
	APPENDIX A: METHODOLOGY FOR IDENTIFYING HIV CLINICIANS FROM CLAIMS DATA			
			NX B: ICD-9-CM AND CPT CODES FOR IDENTIFYING TREATED	31
			DIX C: NATIONAL DRUG CODES FOR IDENTIFYING TREATED	35

This page has been left blank for double-sided copying.

TABLES

II.1	Number of FTE Clinicians in Total and HIV Care	. 9
II.2	Open Vacancies for Funded HIV Clinicians and Length of Time to Fill Position	16
II.3	Summary of Supply-Side Factors	21
II.4	Summary of Demand-Side Factors	24

This page has been left blank for double-sided copying.

FIGURES

II.1	Approach to Estimating FTE Physician Supply	11
II.2	Approach to Projecting Total FTE Supply of HIV Clinicians	22

I. INTRODUCTION

The purpose of this report is to provide a comprehensive description of our methodology for developing, estimating, and projecting the HIV clinician supply and demand model. We have tailored the approach to the specific characteristics of the HIV clinician workforce, and have incorporated comments made by participants at the expert consultation meeting held on February 23-24 in Washington, DC. In the next section, we outline the objectives of the model. Then we provide an overview of the primary data and information sources that will be used to develop the model and the basic components of the model.

A. Objectives of the Model

The objective of the study is to provide the HIV/AIDS Bureau (HAB) in the Health Resources and Services Administration (HRSA) with national- and regional-level estimates of the number of clinicians providing HIV-related medical care and projections of the magnitude of expected HIV clinician shortages or surpluses in the future.

The primary research questions related to the HIV clinician supply and demand model are as follows:

- How many clinicians currently provide HIV-related medical care in Ryan White- and non-Ryan White-funded settings and what are their characteristics?
- What is the current market demand and need for HIV-related clinicians? What will be the market demand and need for HIV-related clinicians in the future?
- What specific factors will influence the market demand and need for HIV-related clinicians in the future?
- What specific factors will influence the supply of HIV-related clinicians in the future?
- Will the projected supply of HIV-related clinicians in the future be sufficient to meet the demand and need for HIV-related care?
- How does HIV workforce capacity vary by type of clinician, practice setting, and geographic region?

We designed the HIV clinician supply and demand model to address these research questions. We model baseline and projected supply and demand by geographic location so that regional variation in workforce capacity issues can be addressed.

B. Overview of Approach

In this section we provide an overview of our approach to the model. First, we highlight the primary data and information sources that will provide the basis for our estimates. Then we provide a brief overview of our approach to developing estimates for each component of the model.

1. Primary Data and Information Sources

In this section we provide an overview of the primary data and information sources that will provide the basis for the model. The primary data sources include:

• Expert Consultation Meeting. The project team convened and facilitated an expert consultation meeting on February 23-24, 2011. The participating experts and staff from

HRSA reviewed the proposed model design and provided feedback. We revised the model design based on this feedback.

- Clinical Consultants. The project team includes several clinical consultants with experience providing HIV medical care in a range of settings and geographic locations. On an ad hoc basis, the project team will consult with these individuals to obtain information on clinical topics.
- National HIV Clinic and Clinician Workforce Surveys. We will conduct two nationally representative surveys, one of HIV clinicians who bill independently for their services and the other of the clinics in which they practice as part of this study. The clinician (individual-level) survey will include questions on provider demographic and professional characteristics, hours worked in total and HIV patient care, practice setting characteristics, and strategies for increasing HIV clinician workforce capacity. The clinic (organization-level) survey will include questions on facility characteristics, workforce capacity characteristics, organizational characteristics, patient characteristics, staffing and patient management practices, and output measures.
- **Claims Data.** We will use ambulatory medical and pharmacy claims data representing Medicare and Medicaid fee-for-service beneficiaries and the commercially insured population to identify physicians, nurse practitioners, and physician assistants who bill for services and provide a minimum level of HIV care. We will also use these data to understand utilization and practice patterns to support our model assumptions.
- Centers for Disease Control and Prevention (CDC) Surveillance System. The CDC surveillance system provides counts of the number of individuals living with HIV and AIDS by demographic and clinical characteristics including age, gender, geographic location, and AIDS diagnosis. They also provide estimates of undiagnosed cases. These data will form the basis of our demand assumptions.
- Other Existing Data Sources. We will use other existing sources of utilization and provider characteristics data to support the study. In particular, the National Center for Health Statistics (NCHS) health care utilization surveys will help inform the demand analysis, and data from the *Surveys of Physicians Over/Under 50* conducted jointly by the American Association of Medical College (AAMC) and the American Medical Association (AMA) will provide information on physician retirement and hours worked by age and gender. In addition, we will supplement our counts of HIV providers with membership and certification data from the HIV Medicine Association (HIVMA) and American Academy of HIV Medicine (AAHIVM), as well with lists of attendees at the 2010 national HIV/AIDS Clinical Conference and participations in regional AIDS Education and Training Center (AETC) training programs.

In the next section, we provide information on how these data and information sources will be used to support the model.

2. Components of the Model

We divide the model into three components: (1) baseline or the current stock of supply and demand, (2) estimates of excess demand, and (3) projected supply and demand. We address each of these components below.

Baseline Supply and Demand

Our baseline estimates will be developed for 2010, the most recent year for which claims data are available for our analysis. We provide an overview of our approach to measuring baseline supply and demand here.

Baseline Supply. Because no specific credential or specialty exists that is common across physicians providing HIV care, we will identify physicians who appear to focus on HIV care based on the services they provide as reported in ambulatory medical and pharmacy claims data. Because nurse practitioners and physician assistants often do not bill directly for their services, we will supplement our estimate of the number of nurse practitioners and physician assistants currently providing HIV services based on data reported in this study's clinician survey, using the average number of nonphysician clinicians providing HIV care per physician providing HIV care.

Baseline Demand. We will develop two estimates of baseline demand: market-based and needs-based demand. Market-based demand, as defined in this study, is the effective demand for services observed in the healthcare market today. We will estimate market-based demand based on observed utilization of HIV services nationally. The foundation for our needs-based demand estimate will be the HRSA clinical guidelines for the treatment of HIV/AIDS. We will review these guidelines and current utilization levels with clinical experts to obtain their input on how the guidelines translate into clinician time and how observed utilization patterns today would need to shift to achieve the optimal standards reflected in the guidelines.

Excess Demand

We will also develop two estimates of current excess demand: market-based and needs-based. Excess demand is the amount of demand for care that cannot be met by current supply. The market-based estimate will rely primarily on findings from the clinic survey as measured by (1) the difficulty of hiring clinicians, (2) the difference between the number of open positions and the number of new entrants, and (3) measures of patient access to care. The needs-based estimate of excess demand will be calculated as the difference between the baseline estimate of needs-based demand and the baseline supply of care.

Projected Supply and Demand

We will project supply and demand from 2010 through 2015. To capture the effect of retirement among the second half of the baby boom generation, we will also discuss with HAB the value of projecting HIV clinician supply through 2020. We provide a brief overview of our approach to projecting supply and demand here.

Projected Supply. We will estimate active clinician supply in the next year as clinician supply in the current year plus new entrants minus attrition. We will calculate our estimate of new entrants as a share of recent graduates. We will base our estimate of attrition on retirements and mortality. During the expert consultation meeting, the majority view was that mid-career entrance into and exit from HIV clinical care was rare; participants explained that most clinicians enter HIV care early in their career and remain in HIV care until they retire. Thus, we do not plan for these mid-career shifts to be a significant component of entry and exit in the model. Nevertheless, we will test this conclusion in the clinician survey. Supply projections will also allow for simulation of the impact of changes in productivity and substitution of supply across provider type and medical specialty on the capacity of the HIV clinician workforce.

Projected Demand. We will develop two distinct estimates of projected demand: marketbased and needs-based. We will base both estimates on the same set of factors. However, the baseline assumptions for the two projections will be distinct. We will derive market-based demand estimates from observed utilization patterns in the market. We will derive needs-based demand estimates from normative assumptions and recommended treatment guidelines about the optimal use of services among people with HIV and AIDS. We will adjust both estimates for changes in population size, prevalence of HIV, and service use per individual with HIV over time relative to their baseline estimate. For both demand projections, the model will allow for simulating the impact of changes in diagnosis rates, economic growth rates, the distribution of insurance coverage, and advances in clinical treatments for HIV.

In the next section, we further detail our approach to each of these components.

This page has been left blank for double-sided copying.

II. MODEL DESIGN

This section discusses our approach to model development. We first discuss our plan for estimating baseline supply and demand. Then, we discuss how we will estimate whether current supply and demand are in equilibrium. Finally, we discuss our methodology for projecting HIV clinician supply and demand from 2010 to 2015.

A. Baseline Estimates of Supply and Demand

In this section, we present our approach to estimating the baseline supply of and demand for HIV clinicians. To estimate this baseline, we use observed data on the number of clinicians currently providing HIV-related health care services and the number of services they currently provide. Because there is a lag between the provision of health care services and the availability of data for research on these services, the most recent period of observed data available for analysis from most of the sources for this study will be 2010.¹ Therefore, baseline estimates will be for 2010. We will project supply and demand from 2010 through 2015.

1. Baseline Supply of HIV Clinicians

Within the baseline HIV clinician supply model, we will develop baseline counts (or stock) of currently practicing clinicians with the following dimensions:

- Age/Gender. Within the model, counts of physicians will be available by year of age and gender. Counts of nonphysician clinicians may not available by age/gender.
- **Provider Specialty/Type.** We will organize the clinician workforce into four types/specialties. These will be (1) physicians specializing in infectious disease; (2) primary care physician (including internal medicine, family/general medicine, pediatrics, and geriatrics); (3) nurse practitioners, and (4) physician assistants.
- **Geographic Location.** We will develop clinician counts for the eligible metropolitan areas (EMAs) and transitional grant areas (TGAs) defined under the Ryan White program, as well as other metropolitan statistical areas (MSAs) defined by the United States census bureau. For each state, we will group rural areas not otherwise included in these metropolitan jurisdictions and analyze them separately.
- **Type of Practice.** Because individual clinicians may organize their time across care settings differently, we will develop estimates of the total number of clinician hours and the share of total hours dedicated to HIV patient care by type of primary practice. We will define the practice type categories based on the survey data, but they may include (1) community health centers, (2) hospital-based ambulatory care clinics, (3) community-based organizations, (4) health department clinics, and (5) private physician practices. We will also consider developing separate supply estimates for Ryan White-funded clinics versus non-Ryan White-funded primary and specialty ambulatory care settings.

¹ This assumes we will use a proprietary national all-payer claims database developed by SDI for this study. Because of the greater lag in availability of Medicare and Medicaid claims data directly from the Centers for Medicare & Medicaid Services, the most recent public claims data for this study would be 2009.

Including this level of detail within the model will enable us to profile the clinician workforce by age, gender, provider type and specialty, geographic location, and type of practice. We can also use details on clinician characteristics, such as age and gender, to develop a foundation for projection assumptions, such as retirement rates.

We will measure the baseline count of HIV clinicians in two ways. First, we will present the "active supply." This count is simply the number of active clinicians in each year providing a minimum threshold of HIV care. The second measure is the full-time equivalent (FTE) supply. This measure normalizes the count of clinicians by average weekly hours worked in HIV care per clinician relative to the average hours worked by all HIV-related clinicians in all types of patient care in 2010. For example, if a given HIV clinician works 30 hours per week in HIV-related care and the average number of patient care hours worked across all HIV clinicians is 40 hours per week, the FTE supply of that given HIV clinician would be 0.75 or 75 percent of the active supply. The FTE supply provides a more precise measure of the supply of HIV services that each active clinician can be expected to produce. If many HIV clinicians work part-time or devote a substantial share of their time to general primary care or other infectious disease care, for example, then the level of HIV services each active clinician can be expected to provide will be reduced accordingly. Next, we describe our approach to estimating the baseline active supply. Then, we discuss our approach to estimating the baseline FTE supply.

Estimating Baseline Active Supply

One of the most difficult challenges in the model development is identifying how many physicians, nurse practitioners, and physician assistants provide HIV-specific services nationally. The master file of the AMA is often used to provide an estimate of the current number of physicians of a given medical specialty. Information on board certification, fellowship/residency training, or self-reported specialty in the AMA file is used to infer medical specialty. However, there is no explicit credential or self-reported specialty for those who provide, focus on, or specialize in the provision of services to HIV patients. Moreover, many of those who focus on providing HIV-related health care services do not do so exclusively. A primary care physician might, in addition to providing care to a significant number of HIV patients, provide primary care services to a general patient population, and an infectious disease specialist who focuses on HIV might also treat patients with other infectious diseases. Although the HIVMA and AAHIVM offer credentialing in HIV medicine, many physicians providing HIV care do not have this certification. This is also true for physician assistants and nurse practitioners providing care to HIV patients. There is no specific required credential or list of professionals that we can use to estimate the baseline supply of HIV clinicians for this study.

As a result, we propose using a two-tiered approach to identifying the baseline supply or stock of HIV clinicians. The first tier will focus on physicians and mid-level clinicians who independently bill for their services. We will organize physicians into two groups: primary care and infectious disease specialists. The second tier of clinicians will include physician assistants and nurse practitioners, some of whom may not be able to bill independently or do not bill under their own name. We will base our approach to identifying the number of clinicians in the first tier primarily on prescription drug and other HIV-related ambulatory medical claims data. These data enable us to link the delivery of a particular type of service—medical treatment of HIV patients—with the billing clinicians to discern which clinicians focus on the provision of services to patients with HIV. Physicians and mid-level providers who bill independently are identifiable in claims data. Because clinicians in the second tier often do not bill for their services independently, we will estimate the number of each of these clinician types currently providing HIV services based on data reported in the HIV clinic workforce survey to be conducted as part of this project.

Tier One: Baseline Count or Stock of HIV Physicians.² Given the lack of an established credential for physicians and other nonphysician clinicians providing HIV services, we propose to define HIV clinicians based on the services they provide and for which they bill. Using prescription drug and other ambulatory medical claims data, we will identify HIV services based on HIV-related diagnosis, procedure, and drug codes. Then, for each clinician providing and billing for HIV care, we will determine the total number of visits and/or prescriptions and the percentage of the visits and/or prescriptions provided that are for HIV care. We will include clinicians exceeding a minimum threshold in the number of visits and/or prescriptions or the share of visits and/or prescriptions that are for HIV care in our list of HIV clinicians. Alternatively, we can use the number and share of patients treated for HIV to identify HIV clinicians. We will determine this minimum threshold empirically (in consultation with HAB and clinical experts) based on an analysis of the claims data; it could vary by provider type. We will establish this threshold high enough to filter-out episodic providers (such as emergency department physicians or medical residents), but low enough to capture a substantial majority of HIV care. We will also test various combinations of thresholds based on pharmacy and medical claims and assess the effect of each algorithm on the selected list of clinicians before making the final determination.³

The detail on clinician characteristics will enable us to profile the HIV clinician workforce by age, gender, provider type and specialty, geographic location, and type of practice. We will also be able to also use the details on clinician characteristics to develop a foundation for projection assumptions, such as differences in retirement rates by age category or differences in number of hours worked between men and women. We are currently reviewing these sources for this information.

The services included in the claims data that we will use to identify HIV clinicians do not comprehensively reflect HIV services provided nationally. As a result, by using claims, we might inadvertently exclude subsets of clinicians who provide services to individuals not represented in these data, such as the uninsured. To address this limitation, representatives of HIVMA and AAHIVM have agreed to provide data from their membership lists for this study. We will compare their membership lists with the list of clinicians providing HIV services derived from the claims analysis. If substantial numbers of physicians in the membership lists are not included on the list derived from the claims analysis, we will work with the medical associations to understand these gaps. We will supplement the clinicians identified through the claims analysis with those who appear on the organization membership lists only. We will also match and supplement the claims-based list of clinicians with individuals who attended the 2010 national HIV/AIDS clinical conference and/or participated in the regional AETC training sessions.

This list of physicians and nonphysician clinicians who independently billing for HIV services will give us our baseline count or stock of active supply of Tier One HIV clinicians.

Tier Two: Baseline Count of Nonphysician HIV Clinicians. The claims analysis will identify some nonphysician clinicians who can bill independently. We will include these clinicians in our list of tier one HIV clinicians. However, we expect representation of these nonphysician

² The baseline supply identified in tier one will include a limited number of physician assistants and nurse practitioners who can bill independently. These clinicians will be deduplicated from those identified in tier two.

³ Appendix A includes a detailed description of the analytic approach for identifying HIV clinicians in claims data. Appendices B and C contain, respectively, a comprehensive list of diagnosis/procedures codes and drug codes for HIV disease.

clinicians to be limited and potentially biased. We will address this limitation through the HIV clinic survey. This survey will be sent to a sample of the clinics in which the clinicians identified in tier one practice. To estimate the number of nonphysician clinicians providing HIV services who are not billing independently, we will include the following question on the survey (see Table II.1):

• We are interested in the number of clinician FTEs in this clinic and the share of these FTEs that is allocated to caring for patients with HIV or AIDS. In column A, please indicate the number of clinician FTEs in this clinic providing patient care in general. In column B, please indicate the number of clinician FTEs devoted to HIV patient care.

Type of Clinician	Column A Number of FTE clinicians in total patient care	Column B Number of FTE clinicians in HIV patient care
Infectious disease specialists		
Primary care physicians		
Physician assistants		
Nurse practitioners		

Table II.1. Number of FTE Clinicians in Total and HIV Care

Note: Primary care physicians include internal medicine, family/general medicine, pediatrics, and geriatrics.

We will use responses to this survey question to estimate the ratio of nonphysician HIV clinicians to physicians providing HIV services. We will assess the variation in this ratio across practice settings and geographic areas (for example, regions and urban versus rural areas) and incorporate it into the baseline estimate of nonphysician clinician supply. Then, the number of nonphysician clinicians nationally will be calculated for each geographic areas and practice settings and nationally, based on the number of physicians identified in tier one and this ratio.

Estimating Baseline FTE Supply

The clinic survey questions related to nonphysician clinicians will ask for FTE clinicians only. That is, if an administrator respondent has two part-time nonphysician clinicians in his or her practice each working 20 hours per week, the respondent will be asked to report this as one FTE clinician assuming full-time is 40 hours per week.⁴ Thus, estimates of nonphysician clinicians (tier two) will be produced only as FTE supply. To translate the active supply of HIV physicians (tier one) into FTE supply, we will need to apply two supply-intensity adjustments for each HIV physician identified in our baseline count of active HIV physicians. These adjustments will be

• Percentage of total time spent in HIV-related patient care⁵

⁴ The number of hours worked by a full-time clinician is likely to be in excess of 40 hours per week. We will base our estimate of the average hours worked by a full-time clinician on the observed number of hours worked reported in the clinician survey.

⁵ Our previous work with specialists and subspecialists indicates that some provide "nonspecialty" care (that is, primary care) to round out the time they have available. As greater opportunity for providing care in their specialty arises, they reduce the amount of nonspecialty care and provide more specialty care. We do not know if this type of relationship holds for infectious disease specialists who focus on HIV or for erstwhile primary care physicians who focus on HIV. We will address this issue in the survey, but it is also useful to interview some physician clinicians in HIV to understand their perspective on this issue, as it will affect the implied supply of HIV clinicians.

• Expected hours worked per week relative to the average HIV physician

Percentage of Time in HIV Patient Care. We will estimate the percentage of time a clinician spends in HIV patient care based on the claims analysis. For each physician specialty in the study, we will establish a threshold share of visits, prescriptions, or patients with HIV diagnoses or services above which the clinician will be considered to be fully engaged in HIV care. Then, for each active clinician identified in the claims analysis, we will calculate the share of visits, prescriptions, or patients for HIV patient care relative to this threshold to yield the clinician's percentage of time in HIV care. For example, if the threshold number of visits per year is 100, then we will consider a clinician with 50 visits reported on the claims data to be 0.5 FTE. Alternatively, we can determine a patient threshold (say, 20 patients in care) to identify full-time HIV physicians. If we set the patient threshold at 20 patients, then we would consider a physician with only 10 unique patients observable from the claims data to be 0.5 FTE. We will use findings from the national HIV clinician workforce survey to refine this calculation. For physicians identified in the claims analysis we will estimate this measure empirically. For physicians identified through other potential sources—such as HIV provider association membership—we will assign the average share of time in HIV care for physicians and practice characteristics.

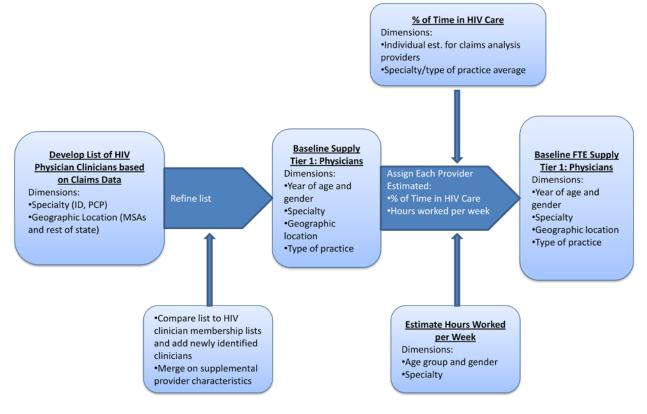
Expected Hours Worked Relative to the Average HIV Physician. The expected relative hours worked for each active physician will be assigned based on the estimated average hours worked for physicians of the same age and gender. We will develop estimates of hours worked specific to HIV clinicians based on our study's HIV clinician survey by including questions on age, gender, and mean weekly hours spent in all patient care generally and HIV patient care specifically across all practice locations. The benefit of using our study's survey is that the results will be specific to physicians providing HIV care. We will compare the results from our survey to national norms for physician hours worked for primary care physicians and medical specialties from existing surveys. Existing surveys include a survey sponsored by the Bureau of Health Professions (BHPr) during 2002 and 2003 that collected information on patient care hours worked and the AMA/AAMC's *Survey of Physicians Over/Under 50*.

We will use Equation (1) to calculate FTE clinician supply based on these two adjustments. The FTE supply for each physician equals the share of time in HIV-related patient care multiplied by the ratio of expected hours spent in HIV-related care relative to the average hours worked for all HIV physicians. We will add FTE supply across physician HIV providers (*i*) to yield the estimate of total FTE supply of HIV physicians.

Eq. (1)

Figure II.1 below illustrates our approach to estimating the baseline supply or stock of FTE physicians.





2. Baseline Demand for HIV Clinicians

Within the model, we will develop baseline estimates of demand based on counts of patients with HIV or AIDS. We will disaggregate patients into cells based on the following dimensions:

- **Patient Age and Gender.** Within the model, we will develop estimates of demand by patient age group and gender.
- **Geographic Location.** We will develop HIV patient counts by geographic location at multiple levels. Geographic areas modeled will include EMA and TGA jurisdictions funded under the Ryan White program, MSAs, and nonmetropolitan areas within each state. Using Part A and MSA designations, which can cross state boundaries, will help us develop estimates based on actual patient flow patterns. We will also develop demand estimates for all non-metropolitan areas within each state.
- Insurance Coverage. We will estimate the distribution of HIV patients by insurance status and type of insurance, including privately insured, Medicaid only, Medicare, and uninsured.
- **AIDS Status.** We will organize HIV patients into two groups, one based on diagnosis of HIV infection only and one based on having an AIDS-defining condition.

For each of these cells or subgroups, we will estimate the level of HIV care demanded and how this care is currently distributed by provider type.

We will estimate baseline market demand for clinical services per individual with HIV infection or AIDS diagnosis based on two separate components. These components are

- 1. **Population.** This measure includes the number of individuals living with HIV infection only or with an AIDS-defining diagnosis.
- 2. Utilization of HIV Services. This measure can be based on counts of visits or prescriptions or on medical expenditures. All utilization measures will be for HIV care only and will vary by patient subgroup.

We will disaggregate both of these components (prevalence and service use) into cells defined by patients' age group, gender, geographic location, health insurance coverage, and AIDS status. We will divide the estimate of service utilization for each of these cells by the estimate of the United States population living with HIV infection only or an AIDS-defining diagnosis for the respective cell to calculate the demand per individual living with HIV infection or AIDS diagnosis in each cell. Baseline estimates of demand will reflect only those individuals who are currently diagnosed and in care. In the projections of future demand, we will consider how increased screening and diagnosis and improvements in retention in care will affect demand. Next, we describe in more detail the data sources for developing population and utilization of service estimates.

Population

We will obtain counts of the number of individuals living with HIV infection and AIDS from the Centers for Disease Control and Prevention (CDC). These counts are available by age group, gender, geographic location, and AIDS status. The CDC does not provide information on the insurance status of individuals with HIV. We will review the literature to determine whether another source for estimating this dimension exists.

Service Utilization

We will consider three potential sources for estimating market utilization of services among individuals living with HIV infection or an AIDS diagnosis:

- 1. National Center for Health Statistics (NCHS) National Health Care Utilization Surveys. NCHS offers three nationally representative provider surveys of health care utilization, each representing a different type of care. These are the National Ambulatory Medicare Care Survey (NAMCS), National Hospital Ambulatory Medicare Care Survey (NHAMCS), and the National Hospital Discharge Survey (NHDS). We will use information on patient diagnoses in these surveys to identify HIV-related care. These surveys also provide information on patient demographics, such as age, gender, urban/rural location, and health insurance coverage. Physician specialty is included so that utilization can be disaggregated by type of clinician. The strength of these surveys is that they are nationally representative and they include uninsured patients who would receive services through Ryan White clinics.
- 2. **Medicaid, Medicare, and Private Health Insurance Claims Data.** We can also use the claims to identify service utilization per unique HIV or AIDS patient represented in these data. The claims data include patient demographic information, such as age, gender, and location. The claims also include physician specialty, so we can disaggregate

utilization by physician specialty. However, the population included in claims data may not be nationally representative; these data sources would not include information on services provided to uninsured patients and medical services not covered by health plans.

3. **Ryan White HIV/AIDS Program Services Reports.** Ryan White HIV/AIDS Program Services Reports (RSRs) include client-level data on client characteristics and services provided to clients of Ryan White-funded clinics. These data reflect only services provided through the clinics. Despite that limitation, this is an important segment of the current care system and may provide a useful source of information for estimating demand for medical care.

The NCHS surveys are likely to provide a good source of data for the market demand analysis because they are nationally representative and include a variety of insurers and care settings. However, the data in the NCHS surveys provide less detail on providers and services than is likely to be available through the other sources. We believe these data comprehensively represent HIV services. Pooling multiple years of the NCHS survey data might be necessary to get a sufficient sample of HIV services.

The NCHS surveys provide estimates of market utilization nationally. The Medicaid, Medicare, and private health insurance claims data also provide a promising source for the demand analysis. However, we would have to adjust utilization estimates derived from these data based on the subset of the national population represented. For example, the claims analysis will not represent services provided to the uninsured (including those covered under the Ryan White program), but the NCHS survey data will include these services. Similarly the claims analysis includes services for only a subset of the commercially insured population. Given the limitations of each of the three data sources, no single data source is likely to be able to provide a reliable estimate of the national average level of service utilization per individual living with HIV. Thus, the sources will be used in combination to develop nationally representative estimates of market-based service utilization per individual living with AIDS.

B. Estimating Excess Demand

Mounting evidence suggests that HIV clinician supply might not be keeping pace with the growth in demand for HIV-related health care services. In the general literature, studies in the 1990s predicted shortages of primary care physicians and surpluses of specialists by the end of the 1990s (see Greenberg and Cultice [1997] for an example of this research). However, by the early 2000s, new approaches to studying supply and demand of health care clinicians predicted shortages of all types of physicians (Cooper et al. 2002). The more recent literature emphasizes that physician work effort might be declining because the workforce is aging, more likely to be employees (rather than self-employed or in partnerships), experiencing greater pressure on personal time, facing greater complexity in treatment, and retiring. These and other pressures on clinician supply are believed to be particularly true for HIV-related care (HRSA CARE Action April 2010).

In a letter to Congress requesting greater support, HIVMA concluded

Both the increase in patient load and the demands of HIV medicine are exacerbated by retirement and burnout among the first generation of HIV clinicians. Many of us from the first generation of HIV care clinicians will be retiring during the next decade, and there is not a sufficient and qualified pool of HIV medical clinicians to take our places (HIVMA 2008).

Mathematica's study for HAB on the effect of state health reforms on access to care found that HIV care clinicians across the country face increasing administrative pressures associated with credentialing, prior approvals, referrals, and billing (Gilman et al. 2008). Clinicians also reported spending more time helping patients manage their treatment protocols when limitations on the use of pharmaceuticals and other medical services are imposed, and helping clients navigate the increasingly stringent requirements for Supplemental Security Income (SSI) and Medicaid eligibility. In addition, clinicians reported that Medicaid reimbursement rates are insufficient to cover the cost of treating people with HIV. The study concluded that low Medicaid payment rates, combined with increased administrative responsibilities, contribute to a lack of qualified clinicians—particularly medical specialists and clinicians in rural areas—willing to treat people with HIV. Mathematica's qualitative assessment of clinician workforce capacity issues in Ryan White program care settings for HAB echoed many of these findings (Gilman et al. 2009).

Excess Demand or Supply

We suggest using two approaches to estimating baseline excess demand or supply. The first approach will use observed data, clinical guidelines, and expert opinion from clinicians to estimate the level of care that would be minimally adequate to meet the needs of those currently living with HIV or AIDS and compare this level of services with the level currently provided. The second approach would look at market-based indicators of excess demand or supply. Many health care workforce studies focus on market-based measures of supply and demand. However, because this study is motivated by a public health concern about the adequacy of treatment for HIV patients, we believe it is appropriate to estimate a needs-based model as well as to develop a market-based estimate. We describe these two approaches in turn.

1. Needs-Based Estimate of Demand

A needs-based approach would use a combination of observed data, clinical guidelines, and expert opinion to estimate demand per individual with HIV infection or AIDS, as well as to estimate the need for AIDS treatment for currently undiagnosed individuals. They will differ from market demand because of two components. First, undiagnosed patients or patients who have been diagnosed but are not currently in treatment will be the major component of needs-based demand that is not included in observed market demand. The second component will be the implications on needs based demand of treating HIV patients according to accepted guidelines or protocols of appropriate standards of care. Clinical guidelines published by HRSA will be the foundation of the needs-based estimates developed under this study. However, the guidelines only provide guidance on the frequency of appointments and specify the treatment goals for certain clinical phases. The guidelines do not specify a particular level of clinician effort or a volume of clinical services recommended. As a result, they cannot be used directly to an estimate of needs-based demand, but rather need to be translated into an estimate of clinician time.

As a starting point for the needs-based estimates, we will examine observed data on the current volume of treatment being provided in Ryan White-funded clinics separately for patients diagnosed with HIV only and those diagnosed with AIDS. With input from clinical experts, we will compare this observed level of treatment to the HRSA treatment guidelines and the HAB performance and HIV Quality Improvement (HIVQUAL) measures. We will ask the clinical experts to assess how the level of care currently being provided deviates from the HRSA treatment guidelines and how the level of clinician time per person diagnosed with HIV only or those diagnosed with AIDS would need to change to meet the guidelines. Based on this input, we will develop a range of estimates for needs-based demand under alternative assumptions as recommended by the clinical experts.

The second and larger source of needs-based demand is to include those patients who are currently undiagnosed or diagnosed but not in treatment. We will use CDC estimates of the undiagnosed population, as well as the targets set forth in the national HIV/AIDS strategy, to measure unmet need among the undiagnosed. We rely on use estimates from the literature, as well as the targets from the national HIV/AIDS strategy, to capture the demand that would occur if those who are diagnosed but not in regular care were to receive the appropriate levels and duration of treatment.

2. Market-Based Estimate of Demand

We will use data from this study's clinic survey to develop our market-based estimate of excess demand for HIV providers. Our clinic survey will include questions to collect the following information, which will help us to develop this estimate:⁶

- Assuming no change in current resource levels, such as funding or HIV medical clinician FTE, what is the total number of new HIV-positive patients that your clinic would be able to absorb?
- Is your clinic currently accepting new commercially insured patients with HIV? Medicaid patients? Medicare patients? Uninsured patients?
- What is the average waiting time (in weeks) for scheduling appointments for each of the following types of patient: newly diagnosed patients, patients new to your clinic but not newly diagnosed, and established patients?
- What is the average length of the typical visit for each of the following types of patient: newly diagnosed patients, patients new to your clinic but not newly diagnosed, and established patients?
- How difficult is it to recruit HIV primary care clinicians (physicians, nurse practitioners, and physician assistants) or infectious disease specialists? How easy is it to retain HIV primary care clinicians or infectious disease specialists?
- Please indicate in column A the number of HIV-care related clinical vacancies (by FTE) in your clinic that are the result of retirement or staff expansion (as opposed to turnover), and in column B the average length of time these positions have been vacant. Please limit vacancies to only to positions for which funding exists.

⁶ The HIVMA Workforce Survey conducted in 2009 included the first four of these questions.

Type of Clinician	Column A Current FTE Vacancies Resulting from Staff Retirement or Expansion	Column B Average Length of Time Position(s) Has Been Vacant (in months)
Infectious disease specialists		
Primary care physicians		
Physician assistants		
Nurse practitioners		

Table II.2. Open Vacancies for Funded HIV Clinicians and Length of Time to Fill Position

We will regard as excess demand the difference between the number of new positions or positions available as a result of retirement and the number of individuals expected to complete training and enter HIV care in the current year. For example if we find that clinics and physician offices have 75 open positions that are new or related to retirement (not related to staff turnover) for primary care physicians providing HIV care, but we estimate that only 50 of the primary care physicians completing their training in the given year will enter HIV care, we would estimate a shortage of 25 primary care physicians in the baseline year. The results from this analysis will be validated against information reported in other survey questions such as questions related to patient access to care, appointment waiting times, and difficulty hiring new clinicians.

C. Projecting Supply and Demand

In this section, we discuss our proposed approach to projecting supply and demand from the baseline year 2010 to 2015.

1. Projecting Supply of HIV Clinicians

We will project the supply of HIV clinicians from 2010 through 2015, and will discuss with HRSA the benefit of projecting supply through 2020 to capture the retirement rates associated with the second half of the baby boom generation. Similar to baseline supply, we will include measures of both active and FTE supply. We first discuss how we will project active supply. Then, we discuss how we will adjust the active supply estimate to produce an estimate of FTE supply.

Mathematically, active supply in the next year (t + 1) is a function of supply in the current year (t) plus new entrants minus attrition:

Eq. (2)

New entrants are physicians completing fellowship training who chose to enter HIV care, as well as currently practicing physicians who shift into HIV medicine. Attrition is physicians who have retired, changed careers, shifted out of HIV medicine into another medical specialty, or died. Since mid-career shifts in clinical specialty are atypical, our projections will focus on new entrants who have just completed clinical training, mortality, and retirement as these are likely to cause the most substantial shifts in supply.

New Entrants into HIV Care

Similar to our method of estimating baseline supply, we will use a two-tiered approach to estimate new entrants, with different approaches for estimating new entrants for physicians and nonphysician clinicians.

Tier One: Estimating New Physician Entrants. We will base our estimate of the number of new physician entrants to HIV care in each year between 2010 and 2015 on the following components:

- Share of Physicians Completing Training and Entering HIV Care Between 2000 and 2010. For primary care physicians and infectious disease specialists in the claims analysis we will empirically identify the cohorts of new entrants into HIV care for the past 10 years based on the age of the physicians. For example if the youngest age observed with a substantial number of physicians is 32, we would assume all 32-year-old physicians entered in the most recent year, all 33-year-old physicians entered in the prior year, and so on. We will compare the counts of physicians in these cohorts with the number of clinicians completing training in the respective specialty in the particular year to estimate the share of primary care physicians completing residency and the share of infectious disease specialists completing fellowship training who entered HIV care over the past 10 years. For example, if 100 infectious disease specialists reported that they entered HIV care in 2005 and we know that there were a total of 300 infectious disease specialists who graduated in 2005, then the share of infectious disease specialists entering HIV care is 33 percent. We will assess whether a trend exists in this share and whether we expect the factors that might influence this trend to continue between 2010 and 2015. Based on this analysis, we will project the share of primary care and infectious disease physicians completing training over the next 5 years who will begin providing HIV care.
- Number of Physicians Completing Training by Specialty Between 2000 and 2010. We will also assess recent trends in the number of primary care physicians completing residency and infectious disease specialists completing fellowship training annually. Based on this analysis we will develop projections for the number of physicians completing training in these specialities in each year between 2010 and 2015.

We will multiply our projections of the number of specialists completing training each year by the share of each of these specialties projected to enter HIV care to project the number of physicians completing training who will become new entrants in HIV care in each year between 2010 and 2015. In addition to estimating the number of physicians entering HIV medicine, we will develop estimates of the mean number of hours these clinicians will work and the share of their hours that will be devoted to HIV care. The primary source for these estimates will be the clinician survey. Based on this survey, we will estimate the age and gender distribution of new entrants, the number of hours worked, and the share of these hours devoted to HIV care.

Tier Two: Estimating New Nonphysician Clinician Entrants. We will project the number of new nonphysician clinician entrants to HIV care based on data collected in the clinic survey, as well as on national policy changes, such as the change in the community health center physician to PA/NP staffing ratio from a current ratio of 1:1 or 1:2 to a ratio of 1:4 as documented in the *Access Transformed* report by the National Association of Community Health Centers (NACHC).

We will ask clinic survey respondents to answer the following questions about the nonphysician workforce in their clinic:

- How many clinicians of the following types providing HIV care have been added (not replacing another staff member) to the staff in your unit within the past 12 months:
 - o Physician assistants
 - o Nurse practitioners

Based on these survey responses, known policy changes, and the number of new mid-level clinicians entering the workforce annually, we will develop a range for the number of new physician assistant and nurse practitioner entrants annually between 2010 and 2015.

Attrition: Retirement and Mortality

We model attrition from HIV care provision related to two primary sources: retirement and mortality. For each of these types of attrition we address attrition for tier one and two types of clinicians.

Tier One: Estimating Physician Retirement. We will develop baseline estimates of retirement rates for physicians providing HIV care from two sources. The first source identifies recently observed retirement rates among physicians generally. The second source will be specific to physicians providing HIV services. It will reflect anticipated age of retirement in most cases rather than observed behavior, because we will be surveying active clinicians. Because the latter source is based on anticipated age of retirement, it may be less accurate than a source based on observed retirement rates. Prior analysis conducted by The Lewin Group (2009) compared the distribution of observed and anticipated ages of retirement. The analysis found that physicians intend to retire earlier than predicted by historical observed retirement rates. Thus, we expect that the estimates of anticipated age of retirement rates for all physicians to HIV clinicians may result in lower retirement rate projections than will likely be observed because of the aging of the HIV clinician workforce and the relatively high burn-out rate among HIV clinicians (Gilman et al. 2009).

We plan to use the following two sources:

- 1. **AMA/AAMC Surveys of Physicians 50 and Over.** Respondents to a survey of retired physicians older than 50 conducted by the AMA and AAMC were asked to report the age at which they retired. All other respondents were asked to report the age at which they expected to retire. For those physicians ages 70 or older, we will use the reported retirement age or the reported anticipated age of retirement if the physician is still active to estimate the observed distribution of physicians by age of retirement. We will assume that all physicians not yet retired will retire at age 75.
- 2. **HIV Clinician Survey.** In our survey of HIV clinicians, clinicians will be asked how likely they are to reduce the number of HIV patients they serve in the next five years. If they respond that they are somewhat or very likely to reduce their HIV patient load, they will be asked if this is due to retirement. We will also ask them how likely they are to retire from the health profession entirely within the next five years. We will use these responses to estimate the number of HIV physicians expected to retire in the next five years.

Tier Two: Estimating Nonphysician Clinician Retirement and Career Change. As part of the clinic survey, we will ask respondents to provide the age distribution of the physician assistants and nurse practitioners who work in their clinic. We will use this information to project rates of retirement for these mid-level clinicians. We will develop estimates for nonphysician provider attrition associated with retirement from the following sources:

- **Bureau of Labor Statistics Data on Retirement Rates.** We will apply overall rates of retirement across all professions by age to the nonphysician HIV clinicians to determine attrition related to retirement.
- Parameter Estimates from the Nursing Supply Literature. A rich literature on nursing supply associates factors such as economic conditions with nursing supply. We will review this literature and adapt parameter estimates developed in this literature for use in our model.

Attrition: Mortality

We will estimate separate mortality rates based on CDC estimates by age and for men and women. We will apply average mortality rates to estimates for tier-two providers based on their age at baseline. To adjust for lower occupational risk of mortality for physicians, their greater access to quality health care services, and their generally better health associated with affluence, we will adjust the average mortality rates for the physician providers in tier-one to 80 percent of the national average for each age group. This adjustment is based on work by Johnson et al. (1999), which found that mortality rates among people ages 25 to 64 are lower for physicians and other professional and technical occupations. For white males, age-adjusted mortality rates for professional and technical occupations are approximately 75 percent as high as the rates across all occupations. For white females, the mortality rates for professional and technical occupations. Mortality rates for men.

Attrition: Overall

We will apply losses related to mortality to the baseline supply of physicians by age and gender in 2010. Then, we will apply retirement and change-of-profession rates to the remaining supply of physicians to calculate the number of physicians remaining in the workforce in 2011. These adjustments will again be applied to the 2011 projection to obtain the remaining workforce in 2012. We will repeat this process until we can calculate the workforce remaining in 2015.

FTE Supply

After projecting an estimate of active supply for each year between 2010 and 2015, we can translate this measure into FTE supply. Under the previous discussion of baseline supply, we discussed the potential data sources for estimating hours worked by the age and gender of the provider. We will start by multiplying the number of physicians in each age and gender category in each projection year by the estimated hours worked for their respective age and gender groups. We will then sum the products for each age and gender group across all the groups. Finally, we will divide this total by the average hours worked across all physicians in the baseline year to estimate the FTE supply in each year of the projection. Thus, the FTE supply in each future year (t) is equal to multiplying the active supply in year (t) by the adjustment for changes in average patient care hours worked in the baseline year.

Eq. (3)

For example, if clinicians increasingly work part-time in HIV care, we might find that the ratio of patient care hours per clinician in 2011 is 90 percent of that for the base year 2010. Then, if the active supply of clinicians in 2011 is 1,100, the effective FTE supply will be only 990 (90 percent of 1,100).

We will review the general literature on physician supply and incorporate any findings on generation shifts in hours worked into our model. We will also test the sensitivity of our findings to potential shifts in hours worked among clinicians.

Productivity Change and Substitution Across Provider Types

Based on information collected on this study's clinic survey, we will estimate a production function for HIV care. Gilman and Green (2008) estimated a similar model to identify the determinants of cost variation among programs that offer early intervention services to people living with HIV and AIDS in the United States. Their model found that practice setting and patient characteristics had a significant impact on average costs, measured in terms of both costs per visit and costs per client. Hogan and Bouchery (2009) estimated a production function for cardiology services. This model provided estimates of the marginal productivity of cardiologists, nurse practitioners, and physician assistants in the practice setting.

For this study, we will estimate a production function for HIV care at the clinic level. We will test the variability of the model results based on alternative measures of level of HIV care produced. These measures may include number of HIV care visits, total revenue, and/or total relative value units (RVUs), as feasible given the data. The level of HIV care produced will be a function of

- Physician hours worked in HIV care
- Nonphysician clinician hours worked in HIV care
- Practice setting characteristics (for example, primary/specialty care, practice size, Ryan White clinic, share of patients non-English speakers, and hospital- versus community-based)
- Practice location characteristics (for example, urban/rural, and local HIV prevalence)
- Patient mix (proportion new to care, AIDS diagnosis, and other comorbidity)
- Meaningful use of health information technology (such as electronic medical records and telemedicine)
- Implementation of streamlined scheduling procedures (such as open booking)
- Use of improved workflow strategies (such as task shifting and task sharing)
- Use of care coordination and management models (such as medical homes and patient-centered navigation)

Parameters estimated in the model will indicate whether each factor has a significant impact on HIV workforce productivity. We will use the size of these parameter estimates to model the impact of improvements in efficiency or shifts in a practice or patient characteristics between 2010 and 2015 on clinician supply.

Summary

In this section, we summarize our approach to the supply side of the model. Table II.3 indicates the factors that we will include in the model with the associated data sources and methods.

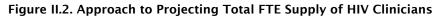
Factor	Measure	Data Sources
Baseline supply of physicians	 Number of HIV primary care physicians Number of HIV infectious disease specialists 	 Medicaid Analytic eXtract (MAX) claims data Medicare Standard Analytic Files (SAF) SDI claims data Ingenix private insurance claims data HIVMA and AAHIVM membership lists List of attendees at 2010 HIV/AIDS Clinical Conference and participants in regional AETC trainings
Baseline supply of nonphysician clinicians	 Number of physician assistants per HIV physician Number of nurse practitioners per HIV physician 	
Base supply of physicians completing training	 Number of primary care physicians completing training Number of infectious disease specialists completing training 	• American Board of Internal Medicine and <i>Journal of the American Medical</i> <i>Association</i>
Share of physicians completing training and providing HIV services	 Share of primary care physicians completing training and providing HIV services Share of infectious disease specialists completing training and providing HIV services 	• Primary care and infectious disease specialists younger than 42 providing HIV services as a share of the overall count of physicians younger than 42 in the respective specialty based on claims analysis.
Retirement rates	 Rate at which clinicians plan to retire 	 AMA/AAMC Surveys of Physicians 50 and Over National HIV Clinician Survey
Professional entry/exit	Rate at which nonphysician clinicians will exit or enter profession	 National HIV Clinician Workforce Survey Nursing supply literature
Hours worked	 Average number of hours worked per week by age/gender 	 Bureau of Health Professions Survey AMA/AAMC Survey of Physicians Over/Under 50 National HIV Clinician Workforce Survey

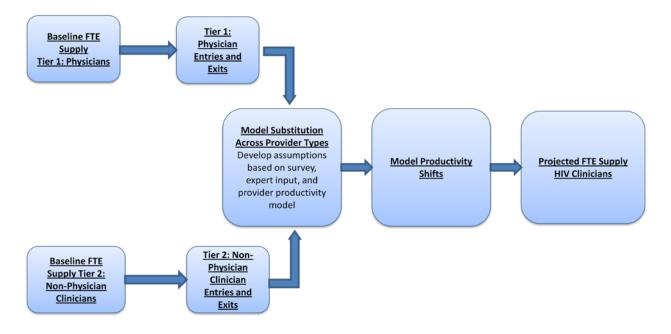
Table II.3. Summary of Supply- Side Factors

Note:

HIVMA = HIV Medical Association, AAHIVM = American Academy of HIV Medicine, AAMC = American Association of Medical Colleges.

Figure II.2 illustrates the steps we will take to project the supply of HIV clinicians through 2015.





2. Projecting Demand for HIV Clinicians

We will base our HIV-related health care demand projections on the following components:

- **Demographic Trends.** We will use United States census population projections to estimate the size of the United States population by age and gender in each year between 2010 and 2015. To project future demand, we will use population projections stratified by age, gender, and region.
- **HIV Prevalence Rates.** We will multiply CDC estimates of HIV/AIDS prevalence rates in each age and gender group by the United States census population projections in each age and gender group to produce estimates of the number of people living with HIV infection or AIDS in each year from 2010 to 2015.
- Service Use per Individual with HIV. We will multiply estimates of service use per individual by age group, gender, urban/rural location, health insurance coverage, type and specialty of clinician (primary care physician, infectious disease specialist, and mid-level clinician), and HIV infection versus AIDS. We will derive the baseline demand estimates based on currently observed levels of demand observed in Medicare, Medicaid, and private insurance claims data, in NCHS survey data, and in RSR reports, by the projected number of individuals in these cells to yield the total level of services that those individuals will demand. We will translate the total level of services demanded into an estimate of the number of FTE physicians demanded using the estimate of FTE services provided by each physician also developed as part of the baseline demand estimate.

We will use these three components to produce the baseline demand projections. We will also consider alternative scenarios incorporating the following additional demand-side factors:

- Trends in HIV Diagnosis. CDC estimates that approximately one-fifth of people living with HIV in the United States are unaware of their serostatus; it recommends implementing routine opt-out testing in nonprimary care settings. Prevalence estimates might increase if more people are tested and diagnosed with HIV. We will develop estimates of the likely impact of increased testing on prevalence from the literature. We will also review estimates of the impact of testing and outreach initiatives on the cost of serving the out-of-care population being developed by NIH, the CDC Medical Monitoring Project, and the AHRQ HIV research network to develop a needs-based estimate of the cost of treating individuals currently not in care. Finally, we will refer to the targets put forth in the national HIV/AIDS strategy to develop scenarios for the number of people who might enter care within the next five years.
- Economic Growth. Continued income growth in the United States will result in increased demand for all types of medical care, including HIV care. In general, as income increases, the demand for goods and services that people value also rises.
- **Insurance Status.** The Patient Protection and Affordable Care Act of 2010 (ACA) will increase insurance coverage for many individuals living with HIV. This increase in insurance coverage is likely to result in increased diagnosis and demand for services. In the baseline demand calculations, we will estimate demand by type of insurance coverage. We will use these estimates of the variation in demand by type of insurance coverage to develop an estimate of the impact of the expected insurance coverage changes under the ACA.
- **Technological Advances.** As new procedures are developed and prove efficacious, demand for care could increase above the projected increases related to demographic trends. Alternatively, new ARV treatments might require fewer doses and offer more resistance, reducing demand for care.

Based on this list of epidemiological and clinical factors, we will develop various scenarios for the demand for the HIV workforce. Next, we summarize our approach to the demand-side factors of the model and the associated data sources and methods.

Table II.4 provides a summary of the demand-side factors that we will use to forecast the demand for HIV clinical services, along with the data sources we will use to measure each factor.

Factor	Measure	Data Sources
Demographic trends	 Population projections from 2010 to 2015 by age, gender, region, and insurance status 	U.S. Census Bureau data
HIV prevalence rates	 Recent HIV prevalence rates by age and gender group 	 Centers for Disease Control and Prevention
Service use per HIV patient	 Service use estimates measured by visits by age group, gender, urban/rural location, health insurance coverage, and physician specialty for market-based demand Service use estimates by age group, gender, urban/rural location, health insurance coverage, and physician specialty for future needs- based demand 	 Claims analysis for market- based demand RSR data for market-based demand NCHS survey data for market- based demand Input from clinical guidelines and expert panel for needs- based demand
Change in insurance status	 Increase in the number of covered people from Congressional Budget Office estimates Increase in the number of people diagnosed with HIV that were previously undiagnosed; difference in age-specific prevalence between insured and uninsured populations 	Difference in prevalence and service use between claims analysis (Medicare, Medicaid, and private insurance claims) and RSR data
Impact of increased testing	 Increased age- and gender- specific incidence leading to higher prevalence 	 Model the impact of increased testing
Change in treatment	 Change in service use due to maintenance regimen with ARV therapy, adverse side effects of ARV therapy, and lower incidence of acute illness/infection 	 Guidelines for ARV therapy Published literature and clinical consultants

Table II.4. Summary of Demand- Side Factors

Notes: ARV = antiretroviral; RSR = Ryan White HIV/AIDS Program Services Report; NCHS = National Center for Health Statistics.

REFERENCES

- Cooper, RA; Getzen, TE; McKee, HJ; and Prakash, L. "Economic and Demographic Trends Signal an Impending Physician Shortage." *Health Affairs.* 21(1) 2002:140-153.
- Gilman B, Hargreaves M, Au M, Kim J, Mathematica Policy Research, Inc. Factors impacting the retention of clinical providers and other key personnel in Ryan White HIV/AIDS Program care settings. [unpublished]; March 6, 2009.
- Gilman, Boyd H., and Jeremy C. Green. "Understanding the Variation in Costs Among HIV Primary Care Providers." *AIDS Care: Psychological and Socio-Medical Aspects of AIDS/HIV*, vol. 20, no. 9, 2008, pp. 1050–1056. Retrieved from http://www.informaworld.com /10.1080/09540120701854626 on January 10, 2011.
- Greenberg, L. and J. M. Cultice. "Forecasting the need for physicians in the United States: the Health Resources and Services Administration's physician requirements model." *Health Services Research* 31(6) 1997:723-37.
- Greenberg, Leonard; Cultice, James M. "Forecasting the need for physicians in the United States: the Health Resources and Services Administration's physician requirements model" Health Services Research , Feb 1, 1997.
- HRSA CareAction. "Workforce Capacity in HIV" US Department of Health and Human Services, Health Resources and Services Administration, HIV/AIDS Bureau, Rockville, MD, April 2010.
- Johnson, N.J., P. D. Sorlie, and E. Backlund. The Impact of Specific Occupation on Mortality in the U.S. National Longitudinal Mortality Study." *Demography*, vol. 36, no. 3, 1999, pp. 355–367.
- The Lewin Group and the American Association of Medical Colleges. "Cardiovascular Workforce Assessment: Final Report." Falls Church, VA: March 2009.

This page has been left blank for double-sided copying.

APPENDIX A

METHODOLOGY FOR IDENTIFYING HIV CLINICIANS FROM CLAIMS DATA

This page has been left blank for double-sided copying.

Objective of the Claims Analysis

This analysis aims to identify providers (physicians and nonphysicians) who have a critical volume of HIV-related visits, prescriptions and/or HIV-related patients. To meet this objective, we will undertake a two-pronged approach using SDI claims data representative of those insured by Medicare, Medicaid, and commercial insurance

Approach 1: Using the Physician Claims Database

Step 1: Identify HIV-Related Clinical Events at the Provider Level

- 1. We will create a national extract of ambulatory medical claims from the DX database.
- 2. Using International Classification of Diseases, 9th Edition, diagnosis codes and current procedural terminology codes (see Appendix B), we will identify claims associated with HIV-related clinical events.⁷
- 3. We will perform a quality check on the extracted claims and remove duplicate claims.
- 4. We will merge information on medical specialty using the national provider identifier code of the provider.
- 5. We will create a summary-level file (File 1) at the provider level with provider information (for example, medical specialty) and total count of HIV-related visits (N). We will arrange File 1 by health profession (physician, nurse practitioner, and physician assistant) and medical specialty (internal medicine, general/family medicine, infectious disease, pediatrics, and geriatrics).

Step 2: Identify Total Number of Services Provided at the Provider Level

- 1. We will create a finder file of providers and extract claims for all visits provided by the providers.
- 2. We will create a variable that sums all the visits (D) provided by the providers and merge it to File 1 using the national provider identifier.
- 3. The proportion of provider visits (P) that is dedicated to HIV-related events at the provider level is N divided by D.
- 4. We will repeat these steps to calculate the number and proportion of patients who are treated for HIV for each provider.

⁷ Guides from the Centers for Disease Control and Prevention (CDC) and the American Academy of HIV Medicine (AAHIVM).

Step 3: Define HIV Providers

Issues associated with defining HIV providers include the following:

- Should the threshold used to define an HIV provider be based on the absolute volume of visits or patients (N) or the proportion of visits or patients related to HIV (P)?
- Should the threshold vary by health profession, medical specialty, and/or geography?
- Should the threshold be based on the distribution of N (for example, will providers with N above the 25th percentile be defined as HIV providers)?

Approach 2: Using Pharmacy Claims Database

- 1. We will create an extract of pharmacy claims from the RX database as Approach 1.
- 2. We will identify pharmacy claims for HIV medications (see Appendix C) using the national drug codes (NDCs).⁸
- 3. Using the prescribing date as a marker, we will summarize the pharmacy claims for HIV medications by prescribing date, patient ID, and prescribing clinician.
- 4. We will derive the total count of prescribing visits related to HIV by counting the prescribing dates for HIV medications. This assumes that HIV medications were prescribed during an HIV-related visit. The goal is to count the number of prescribing visits for each provider.
- 5. We will link the file with provider information using the national provider identifier of the prescribing clinician.
- 6. The resulting file (File 2) will include the number of visits related to HIV clinical events at the provider level. In addition, it will include information on health profession and medical specialty.
- 7. We will establish a minimum volume threshold requirement for inclusion in the study, based on the number of visits, scripts, or patients and apply this rule to File 2 to define our baseline HIV clinician population.

⁸ "Guidelines by the DHHS panel on Antiretroviral Guidelines for Adults and Adolescents – A working Group of the Office of AIDS Research Advisory Council (OARAC)." Department of Health and Human Services, December 1, 2009.

APPENDIX B ICD- 9- CM AND CPT CODES FOR IDENTIFYING TREATED PATIENTS WITH HIV INFECTION

This page has been left blank for double-sided copying.

ICD- 9- CM Codes (Diagnosis)

- 042x to HIV disease, with codes for the HIV-related manifestations or conditions, if the results are positive and the patient exhibits symptoms
- V08 Asymptomatic HIV infection status if the results are positive but the patient is asymptomatic
- V01.79 Exposure to HIV virus
- 795.71 Nonspecific serologic evidence of HIV
- V65.44 HIV counseling (if counseling is provided during the encounter for the test or after the results are available)

CPT Codes (Laboratory tests)

86701	antik	ody HIV-	-1 test

- antibody HIV-2 test
- 86703 antibody HIV-1 and HIV-2 single assay
- 86689 Antibody; HTLV or HIV antibody, confirmatory test (for example, Western Blot)
- 87534 Infectious agent detection by nucleic acid (DNA or RNA); HIV-1, direct probe technique
- 87535 Infectious agent detection by nucleic acid (DNA or RNA); HIV-1, amplified probe technique
- 87536 Infectious agent detection by nucleic acid (DNA or RNA); HIV-1, quantification
- 87390 Infectious agent antigen detection by enzyme immunoassay technique, qualitative or semi-quantitative, multiple step method; HIV-1
- 99211- HIV counseling for patients with positive test results; office or other outpatient
- 99215 visit for the evaluation and management of an established patient
- 87536 HIV viral load test
- 86359 T-cells, total count
- Absolute CD4/CD8 count with ratio

After February 2010 (Medicare HCPCS) (Laboratory tests)

G0432 Infectious agent antigen detection by enzyme immunoassay (EIA) technique, qualitative or semi-quantitative, multiple-step method, HIV-1 or HIV-2, screening (conventional test)
 G0433 Infectious agent antigen detection by enzyme-linked immunosorbent assay (ELISA) technique, antibody, HIV-1 or HIV-2, screening
 G0435 Infectious agent antigen detection by rapid antibody test of oral mucosa transudate, HIV-1 or HIV-2, screening

Source: http://www.nachc.org/client/2010HIVTestingandICD-9CodingGuideUpdatedFrom2008.pdf

Notes: CD4/CD8 = cluster of differentiation 4/8; CPT = current procedural terminology; DNA = deoxyribonucleic acid; HCPCS = Health Care Procedural Coding System; HTLV = human T-lymphotropic virus; ICD-9-CM = International Classification of Diseases, 9th Edition, Clinical Modification; RNA = ribonucleic acid.

This page has been left blank for double-sided copying.

APPENDIX C

NATIONAL DRUG CODES FOR IDENTIFYING TREATED PATIENTS WITH HIV INFECTION

This page has been left blank for double-sided copying.

NDC Code	NDC Description
00003196401	ZERIT 15 MG CAPSULE
00003196501	ZERIT 20 MG CAPSULE
00003196601	ZERIT 30 MG CAPSULE
00003196701	ZERIT 40 MG CAPSULE
00003196801	ZERIT 1 MG/ML SOLN RECON
00003362212	REYATAZ 300 MG CAPSULE
00003362312	REYATAZ 100 MG CAPSULE
00003362412	REYATAZ 150 MG CAPSULE
00003363112	REYATAZ 200 MG CAPSULE
00004024451	INVIRASE 500 MG TABLET
00004024515	INVIRASE 200 MG CAPSULE
00004038039	FUZEON 90 MG KIT
00006022761	ISENTRESS 400 MG TABLET
00006057062	CRIXIVAN 100 MG CAPSULE
00006057143	CRIXIVAN 200 MG CAPSULE
00006057301	CRIXIVAN 400 MG CAPSULE
00006057318	CRIXIVAN 400 MG CAPSULE
00006057340	CRIXIVAN 400 MG CAPSULE
00006057342	CRIXIVAN 400 MG CAPSULE
00006057354	CRIXIVAN 400 MG CAPSULE
00006057362	CRIXIVAN 400 MG CAPSULE
00006057465	CRIXIVAN 333 MG CAPSULE
00054005221	ZIDOVUDINE 300 MG TABLET
00056047030	SUSTIVA 50 MG CAPSULE
00056047330	SUSTIVA 100 MG CAPSULE
00056047492	SUSTIVA 200 MG CAPSULE
00056051030	SUSTIVA 600 MG TABLET
00069080760	SELZENTRY 150 MG TABLET
00069080860	SELZENTRY 300 MG TABLET
00074052260	KALETRA 100MG-25MG TABLET
00074194063	NORVIR 80 MG/ML SOLUTION
00074333330	NORVIR 100 MG TABLET
00074395646	KALETRA 400-100/5 SOLUTION
00074395977	KALETRA 133.3-33.3 CAPSULE
00074663322	NORVIR 100 MG CAPSULE
00074663330	NORVIR 100 MG CAPSULE
00074679922	KALETRA 200MG-50MG TABLET
00087663241	VIDEX FNL10MG/ML SOLN RECON
00087663341	VIDEX FNL10MG/ML SOLN RECON
00087667117	VIDEX EC 125 MG CAPSULE DR
00087667217	VIDEX EC 200 MG CAPSULE DR
00087667317	VIDEX EC 250 MG CAPSULE DR
00087667417	VIDEX EC 400 MG CAPSULE DR
00173010793	RETROVIR 10 MG/ML VIAL
00173010855	RETROVIR 100 MG CAPSULE
00173010856	RETROVIR 100 MG CAPSULE
00173011318	RETROVIR 10 MG/ML SYRUP
00173047001	EPIVIR 150 MG TABLET

NDC Code	NDC Description
00173047100	EPIVIR 10 MG/ML SOLUTION
00173050100	RETROVIR 300 MG TABLET
00173059500	COMBIVIR 150-300MG TABLET
00173059502	COMBIVIR 150-300MG TABLET
00173066100	ZIAGEN 300 MG TABLET
00173066101	ZIAGEN 300 MG TABLET
00173066400	ZIAGEN 20 MG/ML SOLUTION
00173067900	AGENERASE 50 MG CAPSULE
00173068700	AGENERASE 15 MG/ML SOLUTION
00173069100	TRIZIVIR 150-300MG TABLET
00173071400	EPIVIR 300 MG TABLET
00173072100	LEXIVA 700 MG TABLET
00173072700	LEXIVA 50 MG/ML ORAL SUSP
00173074200	EPZICOM 600-300MG TABLET
00378504091	STAVUDINE 15 MG CAPSULE
00378504191	STAVUDINE 20 MG CAPSULE
00378504291	STAVUDINE 30 MG CAPSULE
00378504391	STAVUDINE 40 MG CAPSULE
00378610691	ZIDOVUDINE 300 MG TABLET
00378888693	DIDANOSINE 125 MG CAPSULE DR
00378888793	DIDANOSINE 200 MG CAPSULE DR
00378888893	DIDANOSINE 250 MG CAPSULE DR
00378888993	DIDANOSINE 400 MG CAPSULE DR
00555058801	DIDANOSINE 200 MG CAPSULE DR
00555058901	DIDANOSINE 250 MG CAPSULE DR
00555059001	DIDANOSINE 400 MG CAPSULE DR
00597000201	APTIVUS 100 MG/ML SOLUTION
00597000302	APTIVUS 250 MG CAPSULE
00597004660	VIRAMUNE 200 MG TABLET
00597004724	VIRAMUNE 50 MG/5 ML ORAL SUSP
15584010101	ATRIPLA 600-200MG TABLET
16590006106	COMBIVIR 150-300MG TABLET
16590006110	COMBIVIR 150-300MG TABLET
16590006418	CRIXIVAN 400 MG CAPSULE
16590006430	CRIXIVAN 400 MG CAPSULE
16590006460	CRIXIVAN 400 MG CAPSULE
16590006490	CRIXIVAN 400 MG CAPSULE
173010793	RETROVIR 10 MG/ML VIAL
173010855	RETROVIR 100 MG CAPSULE
173010856	RETROVIR 100 MG CAPSULE
173011318	RETROVIR 10 MG/ML SYRUP
173047001	EPIVIR 150 MG TABLET
173047100	EPIVIR 10 MG/ML SOLUTION
173050100	RETROVIR 300 MG TABLET
173059500	COMBIVIR 150-300MG TABLET
173059502	COMBIVIR 150-300MG TABLET
173066100	ZIAGEN 300 MG TABLET
173066101	ZIAGEN 300 MG TABLET

173066400 ZIAGEN 20 MG/ML SOLUTION 173067200 AGENERASE 150MG CAPSULE 173067900 AGENERASE 50 MG CAPSULE 173068700 AGENERASE 15 MG/ML SOLUTION	
173067900 AGENERASE 50 MG CAPSULE	
173068700 AGENERASE 15 MG/ML SOLUTIO	
	N
173069100 TRIZIVIR 150-300MG TABLET	
173069120 TRIZIVIR 150-300MG TABLET	
173071400 EPIVIR 300 MG TABLET	
173072100 LEXIVA 700 MG TABLET	
173072700 LEXIVA 50 MG/ML ORAL SUSP	
173074200 EPZICOM 600-300MG TABLET	
21695036212 KALETRA 200MG-50MG TABLET	
21695036618 CRIXIVAN 400 MG CAPSULE	
21695036706 EPIVIR 150 MG TABLET	
21695036918 ZIDOVUDINE 300 MG TABLET	
21695084606 COMBIVIR 150-300MG TABLET	
23490708706 COMBIVIR 150-300MG TABLET	
31722050960 ZIDOVUDINE 300 MG TABLET	
31722051560 STAVUDINE 15 MG CAPSULE	
31722051660 STAVUDINE 20 MG CAPSULE	
31722051760 STAVUDINE 30 MG CAPSULE	
31722051860 STAVUDINE 40 MG CAPSULE	
3196401 ZERIT 15 MG CAPSULE	
3196501 ZERIT 20 MG CAPSULE	
3196601 ZERIT 30 MG CAPSULE	
3196701 ZERIT 40 MG CAPSULE	
3196801 ZERIT 1 MG/ML SOLN RECON	
3362212 REYATAZ 300 MG CAPSULE	
3362312 REYATAZ 100 MG CAPSULE	
3362412 REYATAZ 150 MG CAPSULE	
3363112 REYATAZ 200 MG CAPSULE	
35356006406 ATRIPLA 600-200MG TABLET	
35356006430 ATRIPLA 600-200MG TABLET	
35356006530 EPIVIR 300 MG TABLET	
35356006624 EPIVIR 10 MG/ML SOLUTION	
35356006706 LEXIVA 700 MG TABLET	
35356006760 LEXIVA 700 MG TABLET	
35356006806 REYATAZ 150 MG CAPSULE	
35356006860 REYATAZ 150 MG CAPSULE	
35356006990 SUSTIVA 200 MG CAPSULE	
35356007006 TRUVADA 200-300MG TABLET	
35356007030 TRUVADA 200-300MG TABLET	
35356007106 VIRAMUNE 200 MG TABLET	
35356007160 VIRAMUNE 200 MG TABLET	
35356007224 VIRAMUNE 50 MG/5 ML ORAL SUS	SP
35356007306 VIREAD 300 MG TABLET	
35356007330 VIREAD 300 MG TABLET	
35356007460 ZERIT 40 MG CAPSULE	
35356007506 ZIAGEN 300 MG TABLET	

NDC Code	NDC Description
35356007560	ZIAGEN 300 MG TABLET
35356010906	EPZICOM 600-300MG TABLET
35356010930	EPZICOM 600-300MG TABLET
35356011006	ISENTRESS 400 MG TABLET
35356011060	ISENTRESS 400 MG TABLET
35356011160	KALETRA 100MG-25MG TABLET
35356011201	KALETRA 200MG-50MG TABLET
35356011230	KALETRA 200MG-50MG TABLET
35356011301	PREZISTA 300 MG TABLET
35356011330	PREZISTA 300 MG TABLET
35356011406	REYATAZ 300 MG CAPSULE
35356011430	REYATAZ 300 MG CAPSULE
35356011506	SUSTIVA 600 MG TABLET
35356011530	SUSTIVA 600 MG TABLET
35356011606	TRIZIVIR 150-300MG TABLET
35356011660	TRIZIVIR 150-300MG TABLET
35356011701	VIRACEPT 625 MG TABLET
35356013830	NORVIR 100 MG CAPSULE
35356013918	CRIXIVAN 400 MG CAPSULE
35356013960	CRIXIVAN 400 MG CAPSULE
35356018630	VIDEX EC 400 MG CAPSULE DR
35356020530	EMTRIVA 200 MG CAPSULE
35356020660	FUZEON 90 MG KIT
35356020760	REYATAZ 200 MG CAPSULE
35356020860	SELZENTRY 150 MG TABLET
35356020960	SELZENTRY 300 MG TABLET
35356025930	DIDANOSINE 400 MG CAPSULE DR
35356028460	PREZISTA 600 MG TABLET
35356028560	ZERIT 30 MG CAPSULE
378504091	STAVUDINE 15 MG CAPSULE
378504191	STAVUDINE 20 MG CAPSULE
378504291	STAVUDINE 30 MG CAPSULE
378504391	STAVUDINE 40 MG CAPSULE
378610691	ZIDOVUDINE 300 MG TABLET
4022001	HIVID 0.375MG TABLET
4022101	HIVID 0.750MG TABLET
4024451	INVIRASE 500 MG TABLET
4024515	INVIRASE 200 MG CAPSULE
4024648	FORTOVASE 200MG CAPSULE
4038039	FUZEON 90 MG KIT
49999006206	COMBIVIR 150-300 MG TABLET
49999006210	COMBIVIR 150-300MG TABLET
49999006260	COMBIVIR 150-300MG TABLET
49999011906	EPIVIR 150 MG TABLET
49999011960	EPIVIR 150 MG TABLET
49999038618	RETROVIR 100 MG CAPSULE
49999043103	VIRACEPT 250 MG TABLET
50962045010	RETROVIR 10MG/ML SYRUP

NDC Code	NDC Description
50962045205	UNKNOWN
51129299902	DIDANOSINE 400 MG CAPSULE DR
52959028930	VIRACEPT 250 MG TABLET
52959038706	RETROVIR 300 MG TABLET
52959050712	CRIXIVAN 400 MG CAPSULE
52959050718	CRIXIVAN 400 MG CAPSULE
52959050724	CRIXIVAN 400 MG CAPSULE
52959050730	CRIXIVAN 400 MG CAPSULE
52959050802	EPIVIR 150 MG TABLET
52959050804	EPIVIR 150 MG TABLET
52959050806	EPIVIR 150 MG TABLET
52959050808	EPIVIR 150 MG TABLET
52959050814	EPIVIR 150 MG TABLET
52959050815	EPIVIR 150 MG TABLET
52959050860	EPIVIR 150 MG TABLET
52959050906	RETROVIR 100 MG CAPSULE
52959050912	RETROVIR 100 MG CAPSULE
52959050918	RETROVIR 100 MG CAPSULE
52959050920	RETROVIR 100 MG CAPSULE
52959050924	RETROVIR 100 MG CAPSULE
52959050928	RETROVIR 100 MG CAPSULE
52959050930	RETROVIR 100 MG CAPSULE
52959054602	COMBIVIR 150-300MG TABLET
52959054603	COMBIVIR 150-300MG TABLET
52959054604	COMBIVIR 150-300MG TABLET
52959054606	COMBIVIR 150-300MG TABLET
52959054608	COMBIVIR 150-300MG TABLET
52959054610	COMBIVIR 150-300MG TABLET
52959054614	COMBIVIR 150-300MG TABLET
52959054615	COMBIVIR 150-300MG TABLET
52959054620	COMBIVIR 150-300MG TABLET
52959054628	COMBIVIR 150-300MG TABLET
52959096812	KALETRA 100MG-25MG TABLET
52959096903	TRUVADA 200-300MG TABLET
54005221	ZIDOVUDINE 300 MG TABLET
54390558	VIRAMUNE 50MG/5ML ORAL SUSP
54464721	VIRAMUNE 200MG TABLET
54464725	VIRAMUNE 200MG TABLET
54569177200	RETROVIR 100MG CAPSULE
54569177201	RETROVIR 100MG CAPSULE
54569177202	RETROVIR 100MG CAPSULE
54569177203	RETROVIR 100MG CAPSULE
54569177204	RETROVIR 100MG CAPSULE
54569177205	RETROVIR 100MG CAPSULE
54569365700	VIDEX 100MG TAB CHEW
54569387700	HIVID 0.750MG TABLET
54569387701	HIVID 0.750MG TABLET
54569397100	VIDEX 150MG TABLET
0-000007100	

NDC Code	NDC Description
54569405300	ZERIT 30 MG CAPSULE
54569405400	ZERIT 40 MG CAPSULE
54569405401	ZERIT 40MG CAPSULE
54569422100	EPIVIR 150 MG TABLET
54569422101	EPIVIR 150MG TABLET
54569422102	EPIVIR 150MG TABLET
54569424200	INVIRASE 200MG CAPSULE
54569424201	INVIRASE 200MG CAPSULE
54569424202	INVIRASE 200MG CAPSULE
54569424203	INVIRASE 200MG CAPSULE
54569431300	VIDEX 100MG TAB CHEW
54569431301	VIDEX 100MG TAB CHEW
54569433300	EPIVIR 10 MG/ML SOLUTION
54569433400	RETROVIR 10MG/ML SYRUP
54569433500	NORVIR 100MG CAPSULE
54569448500	HIVID 0.375MG TABLET
54569451400	VIDEX FNL10MG/ML SOLN RECON
54569452400	COMBIVIR 150-300MG TABLET
54569452401	COMBIVIR 150-300MG TABLET
54569452402	COMBIVIR 150-300MG TABLET
54569452403	COMBIVIR 150-300MG TABLET
54569453800	RETROVIR 300 MG TABLET
54569454300	VIRACEPT 250MG TABLET
54569454301	VIRACEPT 250MG TABLET
54569454302	VIRACEPT 250MG TABLET
54569454303	VIRACEPT 250 MG TABLET
54569454304	VIRACEPT 250MG TABLET
54569454305	VIRACEPT 250MG TABLET
54569454306	VIRACEPT 250MG TABLET
54569456100	VIRAMUNE 200 MG TABLET
54569456101	VIRAMUNE 200MG TABLET
54569456200	RESCRIPTOR 100MG TAB DISPER
54569456300	FORTOVASE 200MG CAPSULE
54569456301	FORTOVASE 200MG CAPSULE
54569461100	SUSTIVA 200 MG CAPSULE
54569461300	NORVIR 80MG/ML SOLUTION
54569479200	NORVIR 100MG CAPSULE
54569481300	AGENERASE 150MG CAPSULE
54569488300	ZIAGEN 300 MG TABLET
54569490500	VIDEX 200MG TAB CHEW
54569512200	RESCRIPTOR 200MG TABLET
54569514200	KALETRA 133.3-33.3 CAPSULE
54569517600	VIDEX EC 400 MG CAPSULE DR
54569519100	TRIZIVIR 150-300MG TABLET
54569533400	VIREAD 300 MG TABLET
54569537400	SUSTIVA 600 MG TABLET
54569538700	ZERIT 1MG/ML SOLN RECON
54569539000	ZIAGEN 20 MG/ML SOLUTION

NDC Code	NDC Description
54569541200	ZERIT 15MG CAPSULE
54569548000	ZERIT 20 MG CAPSULE
54569550100	EPIVIR 300 MG TABLET
54569550400	VIDEX EC 250 MG CAPSULE DR
54569552100	EMTRIVA 200 MG CAPSULE
54569552500	KALETRA 100-400/5 SOLUTION
54569553000	REYATAZ 150 MG CAPSULE
54569553200	REYATAZ 200 MG CAPSULE
54569555000	LEXIVA 700 MG TABLET
54569558800	TRUVADA 200-300MG TABLET
54569559400	EPZICOM 600-300MG TABLET
54569560200	RESCRIPTOR 200 MG TABLET
54569564200	DIDANOSINE 250 MG CAPSULE DR
54569564300	DIDANOSINE 400 MG CAPSULE DR
54569565600	NORVIR 100 MG CAPSULE
54569566400	INVIRASE 500 MG TABLET
54569575200	KALETRA 200MG-50MG TABLET
54569578100	FUZEON 90 MG KIT
54569580500	ATRIPLA 600-200MG TABLET
54569581400	PREZISTA 300 MG TABLET
54569603400	ISENTRESS 400 MG TABLET
54569614300	SELZENTRY 150 MG TABLET
54569615900	PREZISTA 400 MG TABLET
54569617000	NORVIR 100 MG TABLET
54569617100	ZIDOVUDINE 300 MG TABLET
54569862000	CRIXIVAN 400 MG CAPSULE
54569862001	CRIXIVAN 400MG CAPSULE
54864725	VIRAMUNE 200MG TABLET
54868011700	ISENTRESS 400 MG TABLET
54868197400	RETROVIR 100 MG CAPSULE
54868197402	RETROVIR 100 MG CAPSULE
54868197403	RETROVIR 100 MG CAPSULE
54868249901	HIVID 0.375MG TABLET
54868250001	HIVID 0.750MG TABLET
54868250002	HIVID 0.750MG TABLET
54868250200	VIDEX 100 MG TAB CHEW
54868250401	RETROVIR 10 MG/ML SYRUP
54868335200	ZERIT 40 MG CAPSULE
54868335201	ZERIT 40 MG CAPSULE
54868335300	ZERIT 20 MG CAPSULE
54868336000	ZERIT 15 MG CAPSULE
54868344800	ZERIT 30 MG CAPSULE
54868369300	EPIVIR 150 MG TABLET
54868369302	EPIVIR 150 MG TABLET
54868369900	INVIRASE 200 MG CAPSULE
54868369901	INVIRASE 200 MG CAPSULE
54868369902	INVIRASE 200 MG CAPSULE
54868378200	NORVIR 100MG CAPSULE

NDC Code	NDC Description
54868378201	NORVIR 100 MG CAPSULE
54868378202	NORVIR 100 MG CAPSULE
54868378203	NORVIR 100 MG CAPSULE
54868384400	VIRAMUNE 200 MG TABLET
54868384401	VIRAMUNE 200 MG TABLET
54868394700	VIRACEPT 250 MG TABLET
54868411000	FORTOVASE 200MG CAPSULE
54868411300	CRIXIVAN 400 MG CAPSULE
54868411400	COMBIVIR 150-300MG TABLET
54868411406	COMBIVIR 150-300MG TABLET
54868452000	RESCRIPTOR 200 MG TABLET
54868452200	ZIAGEN 300 MG TABLET
54868452201	ZIAGEN 300 MG TABLET
54868452400	KALETRA 133.3-33.3 CAPSULE
54868466600	VIDEX EC 400 MG CAPSULE DR
54868466800	SUSTIVA 600 MG TABLET
54868466900	VIREAD 300 MG TABLET
54868485300	EMTRIVA 200 MG CAPSULE
54868485400	REYATAZ 200 MG CAPSULE
54868485700	REYATAZ 150 MG CAPSULE
54868495400	LEXIVA 700 MG TABLET
54868506100	VIRACEPT 625 MG TABLET
54868514100	TRUVADA 200-300MG TABLET
54868541600	EPIVIR 300 MG TABLET
54868546400	DIDANOSINE 250 MG CAPSULE DR
54868556600	KALETRA 200MG-50MG TABLET
54868559500	VIDEX EC 250 MG CAPSULE DR
54868560000	EPZICOM 600-300MG TABLET
54868563100	PREZISTA 300 MG TABLET
54868580900	SELZENTRY 300 MG TABLET
54868583800	REYATAZ 300 MG CAPSULE
54868586400	INTELENCE 100 MG TABLET
54868596900	PREZISTA 400 MG TABLET
55045220701	HIVID 0.750MG TABLET
55045348103	TRUVADA 200-300MG TABLET
55045348201	KALETRA 200MG-50MG TABLET
55045354901	ZIDOVUDINE 300 MG TABLET
55175449401	RETROVIR 100MG CAPSULE
55175520706	COMBIVIR 150-300MG TABLET
55175520807	VIRACEPT 250MG TABLET
55175520901	CRIXIVAN 400MG CAPSULE
55289038904	COMBIVIR 150-300MG TABLET
55289038906	COMBIVIR 150-300MG TABLET
55289038914	COMBIVIR 150-300MG TABLET
55289038920	COMBIVIR 150-300MG TABLET
55289039203	VIRAMUNE 200 MG TABLET
55289047727	VIRACEPT 250 MG TABLET
55289093118	KALETRA 133.3-33.3 CAPSULE
0020000110	

55289094712 KALETRA 200MG-50MG TABLET 555058801 DIDANOSINE 200 MG CAPSULE DR 55505801 DIDANOSINE 250 MG CAPSULE DR 55505901 DIDANOSINE 400 MG CAPSULE DR 55887023060 CRIXIVAN 400 MG CAPSULE DR 55887023090 CRIXIVAN 400 MG CAPSULE 55887023090 CRIXIVAN 400 MG CAPSULE 55887023100 COMBIVIR 150-300MG TABLET 55887023190 COMBIVIR 150-300MG TABLET 56047030 SUSTIVA 50 MG CAPSULE 56047300 SUSTIVA 200 MG CAPSULE 56047492 SUSTIVA 200 MG CAPSULE 56047492 SUSTIVA 200 MG CAPSULE 56051030 SUSTIVA 50 MG TABLET 58016068900 EPIVIR 150 MG TABLET 58016068900 EPIVIR 150 MG TABLET 58016068900 EPIVIR 150 MG CAPSULE 58016069018 RETROVIR 100 MG CAPSULE 58016069030 RETROVIR 100 MG CAPSULE 58016069900 COMBIVIR 150-300MG TABLET	NDC Code	NDC Description
555058901 DIDANOSINE 250 MG CAPSULE DR 555059001 DIDANOSINE 400 MG CAPSULE DR 55887023030 CRIXIVAN 400 MG CAPSULE 55887023060 CRIXIVAN 400 MG CAPSULE 55887023130 COMBIVIR 150-300MG TABLET 55887023160 COMBIVIR 150-300MG TABLET 55887023190 COMBIVIR 150-300MG TABLET 56047030 SUSTIVA 50 MG CAPSULE 5604730 SUSTIVA 50 MG CAPSULE 5604730 SUSTIVA 200 MG CAPSULE 5604730 SUSTIVA 400 MG CAPSULE 5604730 SUSTIVA 400 MG CAPSULE 5604730 SUSTIVA 600 MG TABLET 58016068900 EPIVIR 150 MG CAPSULE 58016068900 RETROVIR 100 MG CAPSULE 5801606900 RETROVIR 100 MG CAPSULE 5801606990 COMBIVIR 150-300MG TABLET 5801606980	55289094712	KALETRA 200MG-50MG TABLET
555059001 DIDANOSINE 400 MG CAPSULE DR 55887023030 CRIXIVAN 400 MG CAPSULE 55887023090 CRIXIVAN 400 MG CAPSULE 55887023130 COMBIVIR 150-300MG TABLET 55887023190 COMBIVIR 150-300MG TABLET 55887023190 COMBIVIR 150-300MG TABLET 5687023190 COMBIVIR 150-300MG TABLET 56047300 SUSTIVA 100 MG CAPSULE 58016068900 EPIVIR 150 MG TABLET 58016068900 EPIVIR 150 MG TABLET 58016068900 EPIVIR 150 MG CAPSULE 58016068900 RETROVIR 100 MG CAPSULE 5801606900 COMBIVIR 150-300MG TABLET 5801606990 RETROVIR 100 MG CAPSULE 5801606980 COMBIVIR 150-300MG TABLET <	555058801	DIDANOSINE 200 MG CAPSULE DR
55887023030 CRIXIVAN 400 MG CAPSULE 55887023090 CRIXIVAN 400 MG CAPSULE 55887023130 COMBIVIR 150-300MG TABLET 55887023130 COMBIVIR 150-300MG TABLET 55887023190 COMBIVIR 150-300MG TABLET 558870330 SUSTIVA 50 MG CAPSULE 56047030 SUSTIVA 100 MG CAPSULE 56047492 SUSTIVA 200 MG CAPSULE 56051030 SUSTIVA 200 MG CAPSULE 58016068900 EPIVIR 150 MG TABLET 58016068900 RETROVIR 100 MG CAPSULE 5801606900 RETROVIR 100 MG CAPSULE 58016069030 RETROVIR 100 MG CAPSULE 58016069040 RETROVIR 100 MG CAPSULE 58016069050 RETROVIR 100 MG CAPSULE 58016069900 COMBIVIR 150-300MG TABLET 58016069930 COMBIVIR 150-300MG TABLET 58016069930 COMBIVIR 150-300MG TABLET <td< td=""><td>555058901</td><td>DIDANOSINE 250 MG CAPSULE DR</td></td<>	555058901	DIDANOSINE 250 MG CAPSULE DR
55887023060 CRIXIVAN 400 MG CAPSULE 55887023090 CRIXIVAN 400 MG CAPSULE 55887023130 COMBIVIR 150-300MG TABLET 55887023160 COMBIVIR 150-300MG TABLET 55887023190 COMBIVIR 150-300MG TABLET 56877023190 COMBIVIR 150-300MG TABLET 56047030 SUSTIVA 50 MG CAPSULE 56047330 SUSTIVA 200 MG CAPSULE 56047492 SUSTIVA 600 MG TABLET 58016068900 EPIVIR 150 MG TABLET 58016068930 EPIVIR 150 MG TABLET 58016068900 EPIVIR 150 MG TABLET 58016068900 EPIVIR 150 MG TABLET 5801606900 RETROVIR 100 MG CAPSULE 5801606900 RETROVIR 100 MG CAPSULE 5801606903 RETROVIR 100 MG CAPSULE 58016069030 RETROVIR 100 MG CAPSULE 58016069030 RETROVIR 100 MG CAPSULE 58016069030 RETROVIR 100 MG CAPSULE 58016069930 COMBIVIR 150-300MG TABLET 58016069860 COMBIVIR 150-300MG TABLET 58016069930 COMBIVIR 150-300MG TABLET 58016069930 CRIXIVAN 400 MG CAPSULE	555059001	DIDANOSINE 400 MG CAPSULE DR
55887023090 CRIXIVAN 400 MG CAPSULE 55887023130 COMBIVIR 150-300MG TABLET 55887023190 COMBIVIR 150-300MG TABLET 55887023190 COMBIVIR 150-300MG TABLET 56047030 SUSTIVA 50 MG CAPSULE 56047030 SUSTIVA 200 MG CAPSULE 56047330 SUSTIVA 200 MG CAPSULE 56047492 SUSTIVA 600 MG TABLET 58016068900 EPIVIR 150 MG TABLET 58016068930 EPIVIR 150 MG TABLET 58016068930 EPIVIR 150 MG TABLET 58016068960 EPIVIR 150 MG TABLET 58016068900 RETROVIR 100 MG CAPSULE 58016068900 RETROVIR 100 MG CAPSULE 5801606900 RETROVIR 100 MG CAPSULE 58016069018 RETROVIR 100 MG CAPSULE 58016069030 RETROVIR 100 MG CAPSULE 58016069030 RETROVIR 100 MG CAPSULE 58016069030 COMBIVIR 150-300MG TABLET 58016069930 COMBIVIR 150-300MG TABLET 58016069800 COMBIVIR 150-300MG TABLET 58016069800 COMBIVIR 150-300MG TABLET 58016069800 COMBIVIR 150-300MG TABLET	55887023030	CRIXIVAN 400 MG CAPSULE
55887023130 COMBIVIR 150-300MG TABLET 55887023190 COMBIVIR 150-300MG TABLET 55887023190 COMBIVIR 150-300MG TABLET 56047030 SUSTIVA 50 MG CAPSULE 56047330 SUSTIVA 100 MG CAPSULE 56047330 SUSTIVA 200 MG CAPSULE 56047330 SUSTIVA 200 MG CAPSULE 5604730 SUSTIVA 200 MG CAPSULE 5604730 SUSTIVA 600 MG TABLET 58016068900 EPIVIR 150 MG TABLET 58016068900 EPIVIR 150 MG TABLET 58016068900 EPIVIR 150 MG TABLET 58016068900 RETROVIR 100 MG CAPSULE 58016069000 RETROVIR 100 MG CAPSULE 58016069000 RETROVIR 100 MG CAPSULE 58016069000 RETROVIR 100 MG CAPSULE 58016069800 COMBIVIR 150-300MG TABLET 58016069930 CRIXIVAN 400 MG CAPSULE	55887023060	CRIXIVAN 400 MG CAPSULE
55887023160 COMBIVIR 150-300MG TABLET 55887023190 COMBIVIR 150-300MG TABLET 56047030 SUSTIVA 50 MG CAPSULE 56047330 SUSTIVA 200 MG CAPSULE 56047492 SUSTIVA 600 MG CAPSULE 56051030 SUSTIVA 600 MG TABLET 58016068930 EPIVIR 150 MG TABLET 58016068930 EPIVIR 150 MG TABLET 58016068900 EPIVIR 150 MG TABLET 58016068900 RETROVIR 100 MG CAPSULE 58016069000 RETROVIR 100 MG CAPSULE 58016069018 RETROVIR 100 MG CAPSULE 58016069030 RETROVIR 100 MG CAPSULE 58016069060 RETROVIR 100 MG CAPSULE 58016069000 RETROVIR 100 MG CAPSULE 58016069800 COMBIVIR 150-300MG TABLET 58016069800 COMBIVIR 150-300MG TABLET 58016069800 COMBIVIR 150-300MG TABLET 58016069800 COMBIVIR 150-300MG TABLET 58016069800 CRIXIVAN 400 MG CAPSULE 58016069800 CRIXIVAN 400 MG CAPSULE 58016069900 CRIXIVAN 400 MG CAPSULE 58016069900 CRIXIVAN 400 MG CAPSULE	55887023090	CRIXIVAN 400 MG CAPSULE
55887023190 COMBIVIR 150-300MG TABLET 56047030 SUSTIVA 50 MG CAPSULE 56047330 SUSTIVA 100 MG CAPSULE 56047492 SUSTIVA 200 MG CAPSULE 56051030 SUSTIVA 600 MG TABLET 58016068900 EPIVIR 150 MG TABLET 58016068900 RETROVIR 100 MG CAPSULE 58016069000 RETROVIR 100 MG CAPSULE 58016069030 COMBIVIR 150-300MG TABLET 58016069800 COMBIVIR 150-300MG TABLET 58016069830 COMBIVIR 150-300MG TABLET 58016069930 CRIXIVAN 400 MG CAPSULE 58016079500 EPIVIR 300 MG TABLET 5801	55887023130	COMBIVIR 150-300MG TABLET
56047030 SUSTIVA 50 MG CAPSULE 56047330 SUSTIVA 100 MG CAPSULE 56047330 SUSTIVA 200 MG CAPSULE 56051030 SUSTIVA 600 MG TABLET 58016068900 EPIVIR 150 MG TABLET 58016068930 EPIVIR 150 MG TABLET 58016068900 RETROVIR 100 MG CAPSULE 58016068900 RETROVIR 100 MG CAPSULE 58016069000 RETROVIR 100 MG CAPSULE 58016069800 COMBIVIR 150-300MG TABLET 58016069800 COMBIVIR 150-300MG TABLET 58016069800 COMBIVIR 150-300MG TABLET 58016069800 COMBIVIR 150-300MG TABLET 58016069900 CRIXIVAN 400 MG CAPSULE	55887023160	COMBIVIR 150-300MG TABLET
56047330 SUSTIVA 100 MG CAPSULE 56047492 SUSTIVA 200 MG CAPSULE 56051030 SUSTIVA 600 MG TABLET 58016068900 EPIVIR 150 MG TABLET 58016068930 EPIVIR 150 MG TABLET 58016068900 EPIVIR 150 MG TABLET 58016068900 EPIVIR 150 MG TABLET 58016068900 EPIVIR 150 MG CAPSULE 58016068900 RETROVIR 100 MG CAPSULE 5801606900 RETROVIR 100 MG CAPSULE 58016069800 COMBIVIR 150-300MG TABLET 58016069800 COMBIVIR 150-300MG TABLET 58016069800 COMBIVIR 150-300MG TABLET 58016069800 COMBIVIR 150-300MG TABLET 58016069800 CRIXIVAN 400 MG CAPSULE 58016069800 CRIXIVAN 400 MG CAPSULE 58016069900 CRIXIVAN 400 MG CAPSULE 58016069900 CRIXIVAN 400 MG CAPSULE 58016079500 EPIVIR 300 MG TABLET 58016079500 EPIVIR 300 MG TABLET 58016	55887023190	COMBIVIR 150-300MG TABLET
56047492 SUSTIVA 200 MG CAPSULE 56051030 SUSTIVA 600 MG TABLET 58016068900 EPIVIR 150 MG TABLET 58016068930 EPIVIR 150 MG TABLET 58016068900 EPIVIR 150 MG TABLET 58016068900 EPIVIR 150 MG TABLET 58016069000 RETROVIR 100 MG CAPSULE 58016069018 RETROVIR 100 MG CAPSULE 58016069000 RETROVIR 100 MG CAPSULE 58016069800 COMBIVIR 150-300MG TABLET 58016069900 CRIXIVAN 400 MG CAPSULE 58016079500 EPIVIR 300 MG TABLET 58016079500 EPIVIR 300 MG TABLET	56047030	SUSTIVA 50 MG CAPSULE
56051030 SUSTIVA 600 MG TABLET 58016068900 EPIVIR 150 MG TABLET 58016068930 EPIVIR 150 MG TABLET 58016068990 EPIVIR 150 MG TABLET 58016068990 EPIVIR 150 MG TABLET 5801606900 RETROVIR 100 MG CAPSULE 58016069018 RETROVIR 100 MG CAPSULE 58016069030 RETROVIR 100 MG CAPSULE 58016069060 RETROVIR 100 MG CAPSULE 58016069080 COMBIVIR 150-300MG TABLET 58016069800 CRIXIVAN 400 MG CAPSULE 58016069900 CRIXIVAN 400 MG CAPSULE 58016069900 CRIXIVAN 400 MG CAPSULE 58016069900 CRIXIVAN 400 MG CAPSULE 58016079500 EPIVIR 300 MG TABLET 58016079500 EPIVIR 300 MG TABLET 58016079500 EPIVIR 300 MG TABLET 58016086400 RETROVIR 300 MG TABLET	56047330	SUSTIVA 100 MG CAPSULE
58016068900 EPIVIR 150 MG TABLET 58016068930 EPIVIR 150 MG TABLET 58016068990 EPIVIR 150 MG TABLET 5801606900 RETROVIR 100 MG CAPSULE 58016069018 RETROVIR 100 MG CAPSULE 58016069030 RETROVIR 100 MG CAPSULE 58016069030 RETROVIR 100 MG CAPSULE 58016069030 RETROVIR 100 MG CAPSULE 58016069090 RETROVIR 100 MG CAPSULE 58016069800 COMBIVIR 150-300MG TABLET 58016069900 CRIXIVAN 400 MG CAPSULE 58016079500 EPIVIR 300 MG TABLET	56047492	SUSTIVA 200 MG CAPSULE
58016068930 EPIVIR 150 MG TABLET 58016068960 EPIVIR 150 MG TABLET 58016069000 RETROVIR 100 MG CAPSULE 58016069018 RETROVIR 100 MG CAPSULE 58016069030 RETROVIR 100 MG CAPSULE 58016069030 RETROVIR 100 MG CAPSULE 58016069060 RETROVIR 100 MG CAPSULE 58016069060 RETROVIR 100 MG CAPSULE 58016069800 COMBIVIR 150-300MG TABLET 58016069830 COMBIVIR 150-300MG TABLET 58016069860 COMBIVIR 150-300MG TABLET 58016069830 COMBIVIR 150-300MG TABLET 58016069890 COMBIVIR 150-300MG TABLET 58016069900 CRIXIVAN 400 MG CAPSULE 58016069930 CRIXIVAN 400 MG CAPSULE 58016069930 CRIXIVAN 400 MG CAPSULE 58016079500 EPIVIR 300 MG TABLET 58016086400 RETROVIR 300 MG TABLET 58016086400 RETROVIR 300 MG TABLET	56051030	SUSTIVA 600 MG TABLET
58016068960 EPIVIR 150 MG TABLET 58016068900 EPIVIR 150 MG TABLET 58016069000 RETROVIR 100 MG CAPSULE 58016069018 RETROVIR 100 MG CAPSULE 58016069030 RETROVIR 100 MG CAPSULE 58016069060 RETROVIR 100 MG CAPSULE 58016069090 RETROVIR 100 MG CAPSULE 58016069800 COMBIVIR 150-300MG TABLET 58016069830 COMBIVIR 150-300MG TABLET 58016069830 COMBIVIR 150-300MG TABLET 58016069800 COMBIVIR 150-300MG TABLET 58016069800 COMBIVIR 150-300MG TABLET 58016069800 COMBIVIR 150-300MG TABLET 58016069800 CRIXIVAN 400 MG CAPSULE 58016069900 CRIXIVAN 400 MG CAPSULE 58016069930 CRIXIVAN 400 MG CAPSULE 58016069930 CRIXIVAN 400 MG CAPSULE 58016079500 EPIVIR 300 MG TABLET 58016079500 EPIVIR 300 MG TABLET 58016086400 RETROVIR 300 MG TABLET 58016086400 RETROVIR 300 MG TABLET 58016086400 RETROVIR 300 MG TABLET 58864046200 RETROVIR 300 MG TABLET	58016068900	EPIVIR 150 MG TABLET
58016068990 EPIVIR 150 MG TABLET 58016069000 RETROVIR 100 MG CAPSULE 58016069018 RETROVIR 100 MG CAPSULE 58016069030 RETROVIR 100 MG CAPSULE 58016069060 RETROVIR 100 MG CAPSULE 58016069090 RETROVIR 100 MG CAPSULE 58016069800 COMBIVIR 150-300MG TABLET 58016069830 COMBIVIR 150-300MG TABLET 58016069860 COMBIVIR 150-300MG TABLET 58016069890 COMBIVIR 150-300MG TABLET 58016069900 CRIXIVAN 400 MG CAPSULE 58016079500 EPIVIR 300 MG TABLET 58016079500 EPIVIR 300 MG TABLET 58016086400 RETROVIR 300 MG TABLET 58864046230 RETROVIR 300 MG TABLET	58016068930	EPIVIR 150 MG TABLET
58016069000 RETROVIR 100 MG CAPSULE 58016069018 RETROVIR 100 MG CAPSULE 58016069030 RETROVIR 100 MG CAPSULE 58016069060 RETROVIR 100 MG CAPSULE 58016069090 RETROVIR 100 MG CAPSULE 58016069800 COMBIVIR 150-300MG TABLET 58016069830 COMBIVIR 150-300MG TABLET 58016069860 COMBIVIR 150-300MG TABLET 58016069890 COMBIVIR 150-300MG TABLET 58016069990 CRIXIVAN 400 MG CAPSULE 58016069930 CRIXIVAN 400 MG CAPSULE 58016069960 CRIXIVAN 400 MG CAPSULE 58016069960 CRIXIVAN 400 MG CAPSULE 58016079500 EPIVIR 300 MG TABLET 58016086400 RETROVIR 300 MG TABLET 58016086400 RETROVIR 300 MG TABLET 58016086400 RETROVIR 300 MG TABLET 58864046230 RETROVIR 300 MG TABLET 58864046230 RETROVIR 100MG CAPSULE 58864046293 RETROVIR 100MG CAPSULE <tr< td=""><td>58016068960</td><td>EPIVIR 150 MG TABLET</td></tr<>	58016068960	EPIVIR 150 MG TABLET
58016069018 RETROVIR 100 MG CAPSULE 58016069030 RETROVIR 100 MG CAPSULE 58016069060 RETROVIR 100 MG CAPSULE 58016069090 RETROVIR 100 MG CAPSULE 58016069800 COMBIVIR 150-300MG TABLET 58016069830 COMBIVIR 150-300MG TABLET 58016069860 COMBIVIR 150-300MG TABLET 58016069890 COMBIVIR 150-300MG TABLET 58016069900 CRIXIVAN 400 MG CAPSULE 58016069930 CRIXIVAN 400 MG CAPSULE 58016069960 CRIXIVAN 400 MG CAPSULE 58016069960 CRIXIVAN 400 MG CAPSULE 58016079500 EPIVIR 300 MG TABLET 58016086400 RETROVIR 300 MG TABLET 58016086400 RETROVIR 300 MG TABLET 58016086430 RETROVIR 300 MG TABLET 58864046230 RETROVIR 300 MG TABLET 58864046230 RETROVIR 100MG CAPSULE 58864046260 RETROVIR 100MG CAPSULE	58016068990	EPIVIR 150 MG TABLET
58016069030 RETROVIR 100 MG CAPSULE 58016069060 RETROVIR 100 MG CAPSULE 58016069900 RETROVIR 100 MG CAPSULE 58016069800 COMBIVIR 150-300MG TABLET 58016069830 COMBIVIR 150-300MG TABLET 58016069860 COMBIVIR 150-300MG TABLET 58016069890 COMBIVIR 150-300MG TABLET 58016069990 COMBIVIR 150-300MG TABLET 58016069900 CRIXIVAN 400 MG CAPSULE 58016069930 CRIXIVAN 400 MG CAPSULE 58016069960 CRIXIVAN 400 MG CAPSULE 58016069960 CRIXIVAN 400 MG CAPSULE 58016079500 EPIVIR 300 MG TABLET 58016086400 RETROVIR 300 MG TABLET 58016086400 RETROVIR 300 MG TABLET 58016086400 RETROVIR 300 MG TABLET 58864046230 RETROVIR 100MG CAPSULE 58864046200 RETROVIR 100MG CAPSULE	58016069000	RETROVIR 100 MG CAPSULE
58016069060 RETROVIR 100 MG CAPSULE 58016069900 RETROVIR 100 MG CAPSULE 58016069800 COMBIVIR 150-300MG TABLET 58016069830 COMBIVIR 150-300MG TABLET 58016069860 COMBIVIR 150-300MG TABLET 58016069890 COMBIVIR 150-300MG TABLET 58016069990 CRIXIVAN 400 MG CAPSULE 58016069900 CRIXIVAN 400 MG CAPSULE 58016069930 CRIXIVAN 400 MG CAPSULE 58016069960 CRIXIVAN 400 MG CAPSULE 58016069990 CRIXIVAN 400 MG CAPSULE 58016079500 EPIVIR 300 MG TABLET 58016086400 RETROVIR 300 MG TABLET 58016086400 RETROVIR 300 MG TABLET 58016086400 RETROVIR 300 MG TABLET 58864046230 RETROVIR 100MG CAPSULE 58864046200 RETROVIR 100MG CAPSULE 58864046293 RETROVIR 100MG CAPSULE	58016069018	RETROVIR 100 MG CAPSULE
58016069090 RETROVIR 100 MG CAPSULE 58016069800 COMBIVIR 150-300MG TABLET 58016069830 COMBIVIR 150-300MG TABLET 58016069860 COMBIVIR 150-300MG TABLET 58016069890 COMBIVIR 150-300MG TABLET 58016069900 CRIXIVAN 400 MG CAPSULE 58016069930 CRIXIVAN 400 MG CAPSULE 58016069960 CRIXIVAN 400 MG CAPSULE 58016069960 CRIXIVAN 400 MG CAPSULE 58016079500 EPIVIR 300 MG TABLET 58016086400 RETROVIR 300 MG TABLET 58016086400 RETROVIR 300 MG TABLET 58016086420 RETROVIR 300 MG TABLET 58864046230 RETROVIR 100MG CAPSULE 58864046260 RETROVIR 100MG CAPSULE 58864046293 RETROVIR 100MG CAPSULE 58864046293 RETROVIR 100MG CAPSULE 59676056011 PREZISTA 300 MG TABLET	58016069030	RETROVIR 100 MG CAPSULE
58016069800 COMBIVIR 150-300MG TABLET 58016069830 COMBIVIR 150-300MG TABLET 58016069860 COMBIVIR 150-300MG TABLET 58016069890 COMBIVIR 150-300MG TABLET 58016069900 CRIXIVAN 400 MG CAPSULE 58016069930 CRIXIVAN 400 MG CAPSULE 58016069960 CRIXIVAN 400 MG CAPSULE 58016069990 CRIXIVAN 400 MG CAPSULE 58016079500 EPIVIR 300 MG TABLET 58016086400 RETROVIR 300 MG TABLET 58864046230 RETROVIR 100MG CAPSULE 5886404620 RETROVIR 100MG CAPSULE 58864046293 RETROVIR 100MG CAPSULE 58864046293 RETROVIR 100MG CAPSULE 59676056011 PREZISTA 300 MG TABLET 59676056011 PREZISTA 600 MG TABLET	58016069060	RETROVIR 100 MG CAPSULE
58016069830 COMBIVIR 150-300MG TABLET 58016069860 COMBIVIR 150-300MG TABLET 58016069890 COMBIVIR 150-300MG TABLET 58016069900 CRIXIVAN 400 MG CAPSULE 58016069930 CRIXIVAN 400 MG CAPSULE 58016069960 CRIXIVAN 400 MG CAPSULE 58016069990 CRIXIVAN 400 MG CAPSULE 58016069990 CRIXIVAN 400 MG CAPSULE 58016079500 EPIVIR 300 MG TABLET 58016079590 EPIVIR 300 MG TABLET 58016086400 RETROVIR 300 MG TABLET 58016086400 RETROVIR 300 MG TABLET 58016086400 RETROVIR 300 MG TABLET 58864046230 RETROVIR 100MG CAPSULE 58864046230 RETROVIR 100MG CAPSULE 58864046260 RETROVIR 100MG CAPSULE 58864046293 RETROVIR 100MG CAPSULE 59676056001 PREZISTA 300 MG TABLET 5967605601 PREZISTA 400 MG TABLET <t< td=""><td>58016069090</td><td>RETROVIR 100 MG CAPSULE</td></t<>	58016069090	RETROVIR 100 MG CAPSULE
58016069860 COMBIVIR 150-300MG TABLET 58016069890 COMBIVIR 150-300MG TABLET 58016069900 CRIXIVAN 400 MG CAPSULE 58016069930 CRIXIVAN 400 MG CAPSULE 58016069960 CRIXIVAN 400 MG CAPSULE 58016069990 CRIXIVAN 400 MG CAPSULE 58016079500 EPIVIR 300 MG TABLET 58016086400 RETROVIR 300 MG TABLET 58864046230 RETROVIR 100MG CAPSULE 58864046230 RETROVIR 100MG CAPSULE 58864046293 RETROVIR 100MG CAPSULE 59676056001 PREZISTA 300 MG TABLET 5967605601 PREZISTA 400 MG TABLET 5967605601 PREZISTA 75 MG TABLET 5967	58016069800	COMBIVIR 150-300MG TABLET
58016069890 COMBIVIR 150-300MG TABLET 58016069900 CRIXIVAN 400 MG CAPSULE 58016069930 CRIXIVAN 400 MG CAPSULE 58016069960 CRIXIVAN 400 MG CAPSULE 58016069990 CRIXIVAN 400 MG CAPSULE 58016079500 EPIVIR 300 MG TABLET 58016079530 EPIVIR 300 MG TABLET 58016079500 EPIVIR 300 MG TABLET 58016086400 RETROVIR 300 MG TABLET 58064046230 RETROVIR 100MG CAPSULE 58864046260 RETROVIR 100MG CAPSULE 58864046293 RETROVIR 100MG TABLET 59676056001 PREZISTA 300 MG TABLET 59676056101 PREZISTA 400 MG TABLET 59676056201 PREZISTA 75 MG TABLET 59676056	58016069830	COMBIVIR 150-300MG TABLET
58016069900 CRIXIVAN 400 MG CAPSULE 58016069930 CRIXIVAN 400 MG CAPSULE 58016069960 CRIXIVAN 400 MG CAPSULE 58016069990 CRIXIVAN 400 MG CAPSULE 58016079500 EPIVIR 300 MG TABLET 58016079530 EPIVIR 300 MG TABLET 58016079560 EPIVIR 300 MG TABLET 58016079590 EPIVIR 300 MG TABLET 58016086400 RETROVIR 300 MG TABLET 58016086400 RETROVIR 300 MG TABLET 58016086430 RETROVIR 300 MG TABLET 58016086430 RETROVIR 300 MG TABLET 58016086420 RETROVIR 300 MG TABLET 58864046230 RETROVIR 100MG CAPSULE 58864046293 RETROVIR 100MG CAPSULE 59676056001 PREZISTA 400 MG TABLET 59676056101 PREZISTA 400 MG TABLET 59676056101 PREZISTA 75 MG TABLET 59676056001 PREZISTA 75 MG TABLET 59676056401 PREZISTA 150 MG TABLET	58016069860	COMBIVIR 150-300MG TABLET
58016069930 CRIXIVAN 400 MG CAPSULE 58016069960 CRIXIVAN 400 MG CAPSULE 58016069990 CRIXIVAN 400 MG CAPSULE 58016079500 EPIVIR 300 MG TABLET 58016079530 EPIVIR 300 MG TABLET 58016079560 EPIVIR 300 MG TABLET 58016079590 EPIVIR 300 MG TABLET 58016079590 EPIVIR 300 MG TABLET 58016086400 RETROVIR 300 MG TABLET 58016086430 RETROVIR 300 MG TABLET 58016086430 RETROVIR 300 MG TABLET 58016086460 RETROVIR 300 MG TABLET 58016086490 RETROVIR 300 MG TABLET 58864046230 RETROVIR 100MG CAPSULE 58864046260 RETROVIR 100MG CAPSULE 58864046293 RETROVIR 100MG CAPSULE 59676056001 PREZISTA 300 MG TABLET 59676056101 PREZISTA 400 MG TABLET 59676056101 PREZISTA 600 MG TABLET 59676056301 PREZISTA 75 MG TABLET 59676056301 PREZISTA 150 MG TABLET	58016069890	COMBIVIR 150-300MG TABLET
58016069960 CRIXIVAN 400 MG CAPSULE 58016069990 CRIXIVAN 400 MG CAPSULE 58016079500 EPIVIR 300 MG TABLET 58016079530 EPIVIR 300 MG TABLET 58016079560 EPIVIR 300 MG TABLET 58016079590 EPIVIR 300 MG TABLET 58016079590 EPIVIR 300 MG TABLET 58016086400 RETROVIR 300 MG TABLET 58016086430 RETROVIR 300 MG TABLET 58016086430 RETROVIR 300 MG TABLET 58016086490 RETROVIR 300 MG TABLET 58864046230 RETROVIR 300 MG TABLET 58864046260 RETROVIR 100MG CAPSULE 58864046293 RETROVIR 100MG CAPSULE 5967605601 PREZISTA 300 MG TABLET 59676056101 PREZISTA 400 MG TABLET 59676056101 PREZISTA 600 MG TABLET 59676056201 PREZISTA 75 MG TABLET 59676056301 PREZISTA 150 MG TABLET	58016069900	CRIXIVAN 400 MG CAPSULE
58016069990 CRIXIVAN 400 MG CAPSULE 58016079500 EPIVIR 300 MG TABLET 58016079530 EPIVIR 300 MG TABLET 58016079560 EPIVIR 300 MG TABLET 58016079590 EPIVIR 300 MG TABLET 58016086400 RETROVIR 300 MG TABLET 58016086430 RETROVIR 300 MG TABLET 58016086460 RETROVIR 300 MG TABLET 58016086490 RETROVIR 300 MG TABLET 58864046230 RETROVIR 300 MG TABLET 58864046260 RETROVIR 100MG CAPSULE 58864046293 RETROVIR 100MG CAPSULE 59676056001 PREZISTA 300 MG TABLET 59676056101 PREZISTA 400 MG TABLET 5967605601 PREZISTA 75 MG TABLET 59676056301 PREZISTA 150 MG TABLET	58016069930	CRIXIVAN 400 MG CAPSULE
58016079500 EPIVIR 300 MG TABLET 58016079530 EPIVIR 300 MG TABLET 58016079560 EPIVIR 300 MG TABLET 58016079590 EPIVIR 300 MG TABLET 58016086400 RETROVIR 300 MG TABLET 58016086460 RETROVIR 300 MG TABLET 58016086490 RETROVIR 300 MG TABLET 58864046230 RETROVIR 100MG CAPSULE 58864046260 RETROVIR 100MG CAPSULE 58864046293 RETROVIR 100MG CAPSULE 59676056001 PREZISTA 300 MG TABLET 59676056001 PREZISTA 400 MG TABLET 59676056201 PREZISTA 600 MG TABLET 59676056301 PREZISTA 75 MG TABLET 59676056401 PREZISTA 150 MG TABLET	58016069960	CRIXIVAN 400 MG CAPSULE
58016079530 EPIVIR 300 MG TABLET 58016079560 EPIVIR 300 MG TABLET 58016079590 EPIVIR 300 MG TABLET 58016086400 RETROVIR 300 MG TABLET 58016086430 RETROVIR 300 MG TABLET 58016086430 RETROVIR 300 MG TABLET 58016086460 RETROVIR 300 MG TABLET 58016086490 RETROVIR 300 MG TABLET 58864046230 RETROVIR 300 MG TABLET 58864046260 RETROVIR 100MG CAPSULE 58864046293 RETROVIR 100MG CAPSULE 58676056001 PREZISTA 300 MG TABLET 59676056101 PREZISTA 400 MG TABLET 59676056201 PREZISTA 75 MG TABLET 59676056301 PREZISTA 150 MG TABLET	58016069990	CRIXIVAN 400 MG CAPSULE
58016079560 EPIVIR 300 MG TABLET 58016079590 EPIVIR 300 MG TABLET 58016086400 RETROVIR 300 MG TABLET 58016086430 RETROVIR 300 MG TABLET 58016086460 RETROVIR 300 MG TABLET 58016086490 RETROVIR 300 MG TABLET 58016086490 RETROVIR 300 MG TABLET 58864046230 RETROVIR 100MG CAPSULE 58864046260 RETROVIR 100MG CAPSULE 58864046293 RETROVIR 100MG CAPSULE 59676056001 PREZISTA 300 MG TABLET 59676056101 PREZISTA 400 MG TABLET 59676056201 PREZISTA 600 MG TABLET 59676056301 PREZISTA 75 MG TABLET 59676056401 PREZISTA 150 MG TABLET	58016079500	EPIVIR 300 MG TABLET
58016079590 EPIVIR 300 MG TABLET 58016086400 RETROVIR 300 MG TABLET 58016086430 RETROVIR 300 MG TABLET 58016086460 RETROVIR 300 MG TABLET 58016086490 RETROVIR 300 MG TABLET 58016086490 RETROVIR 300 MG TABLET 58864046230 RETROVIR 100MG CAPSULE 58864046260 RETROVIR 100MG CAPSULE 58864046293 RETROVIR 100MG CAPSULE 59676056001 PREZISTA 300 MG TABLET 59676056101 PREZISTA 400 MG TABLET 59676056201 PREZISTA 600 MG TABLET 59676056301 PREZISTA 75 MG TABLET 59676056401 PREZISTA 150 MG TABLET	58016079530	EPIVIR 300 MG TABLET
58016086400 RETROVIR 300 MG TABLET 58016086430 RETROVIR 300 MG TABLET 58016086460 RETROVIR 300 MG TABLET 58016086490 RETROVIR 300 MG TABLET 58864046230 RETROVIR 100MG CAPSULE 58864046260 RETROVIR 100MG CAPSULE 58864046293 RETROVIR 100MG CAPSULE 58864046293 RETROVIR 100MG CAPSULE 59676056001 PREZISTA 300 MG TABLET 59676056101 PREZISTA 400 MG TABLET 59676056201 PREZISTA 600 MG TABLET 59676056301 PREZISTA 75 MG TABLET 59676056401 PREZISTA 150 MG TABLET	58016079560	EPIVIR 300 MG TABLET
58016086430 RETROVIR 300 MG TABLET 58016086460 RETROVIR 300 MG TABLET 58016086490 RETROVIR 300 MG TABLET 58016086490 RETROVIR 300 MG TABLET 58864046230 RETROVIR 100MG CAPSULE 58864046260 RETROVIR 100MG CAPSULE 58864046293 RETROVIR 100MG CAPSULE 58864046293 RETROVIR 100MG CAPSULE 59676056001 PREZISTA 300 MG TABLET 59676056101 PREZISTA 400 MG TABLET 59676056201 PREZISTA 600 MG TABLET 59676056301 PREZISTA 75 MG TABLET 59676056401 PREZISTA 150 MG TABLET	58016079590	EPIVIR 300 MG TABLET
58016086460 RETROVIR 300 MG TABLET 58016086490 RETROVIR 300 MG TABLET 58864046230 RETROVIR 100MG CAPSULE 58864046260 RETROVIR 100MG CAPSULE 58864046293 RETROVIR 100MG CAPSULE 59676056001 PREZISTA 300 MG TABLET 59676056101 PREZISTA 400 MG TABLET 59676056201 PREZISTA 600 MG TABLET 59676056301 PREZISTA 75 MG TABLET 59676056401 PREZISTA 150 MG TABLET	58016086400	RETROVIR 300 MG TABLET
58016086490 RETROVIR 300 MG TABLET 58864046230 RETROVIR 100MG CAPSULE 58864046260 RETROVIR 100MG CAPSULE 58864046293 RETROVIR 100MG CAPSULE 59676056001 PREZISTA 300 MG TABLET 59676056101 PREZISTA 400 MG TABLET 59676056201 PREZISTA 600 MG TABLET 59676056301 PREZISTA 75 MG TABLET 59676056401 PREZISTA 150 MG TABLET	58016086430	RETROVIR 300 MG TABLET
58864046230 RETROVIR 100MG CAPSULE 58864046260 RETROVIR 100MG CAPSULE 58864046293 RETROVIR 100MG CAPSULE 59676056001 PREZISTA 300 MG TABLET 59676056101 PREZISTA 400 MG TABLET 59676056201 PREZISTA 600 MG TABLET 59676056301 PREZISTA 75 MG TABLET 59676056401 PREZISTA 150 MG TABLET	58016086460	RETROVIR 300 MG TABLET
58864046260 RETROVIR 100MG CAPSULE 58864046293 RETROVIR 100MG CAPSULE 59676056001 PREZISTA 300 MG TABLET 59676056101 PREZISTA 400 MG TABLET 59676056201 PREZISTA 600 MG TABLET 59676056301 PREZISTA 75 MG TABLET 59676056401 PREZISTA 150 MG TABLET	58016086490	RETROVIR 300 MG TABLET
58864046293 RETROVIR 100MG CAPSULE 59676056001 PREZISTA 300 MG TABLET 59676056101 PREZISTA 400 MG TABLET 59676056201 PREZISTA 600 MG TABLET 59676056301 PREZISTA 75 MG TABLET 59676056401 PREZISTA 150 MG TABLET	58864046230	RETROVIR 100MG CAPSULE
59676056001 PREZISTA 300 MG TABLET 59676056101 PREZISTA 400 MG TABLET 59676056201 PREZISTA 600 MG TABLET 59676056301 PREZISTA 75 MG TABLET 59676056401 PREZISTA 150 MG TABLET	58864046260	RETROVIR 100MG CAPSULE
59676056101 PREZISTA 400 MG TABLET 59676056201 PREZISTA 600 MG TABLET 59676056301 PREZISTA 75 MG TABLET 59676056401 PREZISTA 150 MG TABLET	58864046293	RETROVIR 100MG CAPSULE
59676056201 PREZISTA 600 MG TABLET 59676056301 PREZISTA 75 MG TABLET 59676056401 PREZISTA 150 MG TABLET	59676056001	PREZISTA 300 MG TABLET
59676056301 PREZISTA 75 MG TABLET 59676056401 PREZISTA 150 MG TABLET	59676056101	PREZISTA 400 MG TABLET
59676056401 PREZISTA 150 MG TABLET	59676056201	PREZISTA 600 MG TABLET
	59676056301	PREZISTA 75 MG TABLET
59676057001 INTELENCE 100 MG TABLET	59676056401	PREZISTA 150 MG TABLET
	59676057001	INTELENCE 100 MG TABLET

NDC Code	NDC Description
597000201	APTIVUS 100 MG/ML SOLUTION
597000302	APTIVUS 250 MG CAPSULE
597004601	VIRAMUNE 200MG TABLET
597004660	VIRAMUNE 200 MG TABLET
597004661	VIRAMUNE 200MG TABLET
597004724	VIRAMUNE 50 MG/5 ML ORAL SUSP
59762119001	STAVUDINE 15 MG CAPSULE
59762119101	STAVUDINE 20 MG CAPSULE
59762119201	STAVUDINE 30 MG CAPSULE
59762119301	STAVUDINE 40 MG CAPSULE
59762365001	ZIDOVUDINE 300 MG TABLET
6022761	ISENTRESS 400 MG TABLET
6057062	CRIXIVAN 100 MG CAPSULE
6057142	CRIXIVAN 200MG CAPSULE
6057143	CRIXIVAN 200 MG CAPSULE
6057301	CRIXIVAN 400 MG CAPSULE
6057318	CRIXIVAN 400 MG CAPSULE
6057340	CRIXIVAN 400 MG CAPSULE
6057342	CRIXIVAN 400 MG CAPSULE
6057354	CRIXIVAN 400 MG CAPSULE
6057362	CRIXIVAN 400 MG CAPSULE
6057465	CRIXIVAN 333 MG CAPSULE
60760001018	VIRACEPT 250 MG TABLET
60760001063	VIRACEPT 250 MG TABLET
60760059504	COMBIVIR 150-300MG TABLET
60760059514	COMBIVIR 150-300MG TABLET
61958040101	VIREAD 300 MG TABLET
61958060101	EMTRIVA 200 MG CAPSULE
61958060201	EMTRIVA 10 MG/ML SOLUTION
61958070101	TRUVADA 200-300MG TABLET
62584004611	DIDANOSINE 250 MG CAPSULE DR
62584004621	DIDANOSINE 250 MG CAPSULE DR
62584004811	DIDANOSINE 400 MG CAPSULE DR
62584004821	DIDANOSINE 400 MG CAPSULE DR
62682104801	COMBIVIR 150-300MG TABLET
63010001027	VIRACEPT 250MG TABLET
63010001030	VIRACEPT 250 MG TABLET
63010001190	VIRACEPT 50 MG/G POWDER
63010002036	RESCRIPTOR 100 MG TAB DISPER
63010002118	RESCRIPTOR 200 MG TABLET
63010002770	VIRACEPT 625 MG TABLET
63304092060	ZIDOVUDINE 300 MG TABLET
65862002460	ZIDOVUDINE 300 MG TABLET
65862004660	STAVUDINE 30 MG CAPSULE
65862004760	STAVUDINE 40 MG CAPSULE
65862004824	ZIDOVUDINE 10 MG/ML SYRUP
65862010701	ZIDOVUDINE 100 MG CAPSULE
65862011160	STAVUDINE 15 MG CAPSULE

NDC Code	NDC Description
65862011260	STAVUDINE 20 MG CAPSULE
65862031030	DIDANOSINE 125 MG CAPSULE DR
65862031130	DIDANOSINE 200 MG CAPSULE DR
65862031230	DIDANOSINE 250 MG CAPSULE DR
65862031330	DIDANOSINE 400 MG CAPSULE DR
66267050906	COMBIVIR 150-300 MG TABLET
66267051418	VIRACEPT 250 MG TABLET
66267051463	VIRACEPT 250 MG TABLET
67253010910	ZIDOVUDINE 100 MG CAPSULE
67253076120	STAVUDINE 1 MG/ML SOLN RECON
67253096124	ZIDOVUDINE 10 MG/ML SYRUP
67263023060	REYATAZ 150 MG CAPSULE
67263023212	KALETRA 200 MG-50 MG TABLET
67263025860	EPIVIR 150 MG TABLET
67263026030	TRUVADA 200-300 MG TABLET
67263038760	LEXIVA 700 MG TABLET
67263040260	SELZENTRY 150 MG TABLET
67263043460	VIRAMUNE 200 MG TABLET
67263045530	VIREAD 300 MG TABLET
67263045836	RESCRIPTOR 100 MG TAB DISPER
67263051401	ZIDOVUDINE 100 MG CAPSULE
67263056830	SUSTIVA 600 MG TABLET
67263059060	PREZISTA 600 MG TABLET
68030605901	RETROVIR 100 MG CAPSULE
68030606001	EPIVIR 150 MG TABLET
68030606401	EPIVIR 150 MG TABLET
68030606501	RETROVIR 100 MG CAPSULE
68030728301	COMBIVIR 150-300 MG TABLET
68030728401	VIRACEPT 250 MG TABLET
68115009006	COMBIVIR 150-300 MG TABLET
68258900301	VIREAD 300 MG TABLET
68258902001	SUSTIVA 600 MG TABLET
68258902101	SUSTIVA 200 MG CAPSULE
68258910801	EPIVIR 150 MG TABLET
68258912601	ZERIT 20 MG CAPSULE
68258914201	REYATAZ 150 MG CAPSULE
68258915801	TRIZIVIR 150-300 MG TABLET
69080760	SELZENTRY 150 MG TABLET
69080860	SELZENTRY 300 MG TABLET
74052260	KALETRA 100 MG-25 MG TABLET
74194063	NORVIR 80 MG/ML SOLUTION
74333330	NORVIR 100 MG TABLET
74395646	KALETRA 400-100/5 SOLUTION
74395977	KALETRA 133.3-33.3 CAPSULE
74663322	NORVIR 100 MG CAPSULE
74663330	NORVIR 100 MG CAPSULE
74679922	KALETRA 200 MG-50 MG TABLET
74949202	NORVIR 100 MG CAPSULE

NDC Code	NDC Description
74949254	NORVIR 100 MG CAPSULE
81010793	RETROVIR IV 10 MG/ML VIAL
81010855	RETROVIR 100 MG CAPSULE
81010856	RETROVIR 100 MG CAPSULE
81011318	RETROVIR 10 MG/ML SYRUP
87661443	VIDEX 100MG PACKET
87661543	VIDEX 167MG PACKET
87661643	VIDEX 250MG PACKET
87661743	UNKNOWN
87662443	VIDEX 50MG TAB CHEW
87662643	VIDEX 150MG TAB CHEW
87662743	VIDEX 100MG TAB CHEW
87662843	VIDEX 25MG TAB CHEW
87663241	VIDEX FNL10 MG/ML SOLN RECON
87663341	VIDEX FNL10 MG/ML SOLN RECON
87665001	VIDEX 25MG TAB CHEW
87665101	VIDEX 50MG TAB CHEW
87665201	VIDEX 100MG TAB CHEW
87665301	VIDEX 150MG TAB CHEW
87666515	VIDEX 200MG TAB CHEW
87667117	VIDEX EC 125 MG CAPSULE DR
87667217	VIDEX EC 200 MG CAPSULE DR
87667317	VIDEX EC 250 MG CAPSULE DR
87667417	VIDEX EC 400 MG CAPSULE DR
93553006	ZIDOVUDINE 300 MG TABLET
9376103	RESCRIPTOR 100 MG TABLET
9757601	RESCRIPTOR 200 MG TABLET