
Economic Data Collection (EDC) Form



WEST COAST GROUNDFISH LIMITED ENTRY TRAWL CATCHER-PROCESSOR VESSEL 2011

NOAA Fisheries – Northwest Fisheries Science Center

Who is responsible for submitting. All owners, lessees, and charterers of a catcher processor vessel registered to a catcher processor permit at any time in 2011.

Complete all required questions. If a required question is not applicable, write "NA" in the answer box. The survey will not be considered complete unless there is an answer to every question.

Submit by September 1, 2012. Completed and signed EDC forms must be mailed and postmarked by or hand-delivered to NMFS no later than September 1, 2012. Mail or deliver to

Economic Data Collection Program (FRAM Division), Northwest Fisheries Science Center 2725 Montlake Boulevard East Seattle, WA 98112

Retain a copy. Retain a copy of the completed form.

Fillable forms and more information. www.nwfsc.noaa.gov/research/divisions/fram/economic_data.cfm **Questions.** Visit the website above or contact Erin Steiner at (866) 791-3726 or NWFSC.EDC@noaa.gov

Public Reporting Burden Statement

Public reporting burden for this collection of information is estimated to take 8 hours per response, including time for reviewing the instructions, searching existing data sources, gathering and maintaining the data needed, and completing and reviewing the collection of information. Send comments regarding this burden to Erin Steiner, National Marine Fisheries Service, Northwest Fisheries Science Center, 2725 Montlake Blvd E, Seattle, WA 98112.

Additional Information

Before completing this form, please note the following: 1) Notwithstanding any other provision of the law, no person is required to respond to, nor shall any person be subject to a penalty for failure to comply with, a collection of information subject to the requirements of the Paperwork Reduction Act, unless that collection of information displays a currently valid OMB Control Number; 2) This information is mandatory and is required to manage commercial fishing efforts under 50 CFR part 660 and under section 402(a) of the Magnuson-Stevens Act (16 U.S.C. 1801, *et seq.*); 3) Responses to this information request are confidential under 402(b) of the Magnuson-Stevens Act (16 U.S.C. 1801, *et seq.*). They are also confidential under NOAA Administrative Order 216-100, which sets forth procedures to protect the confidentiality of fishery statistics.

I. Contact Information and Vessel Characteristics

1. Provide the following information about this vessel and its physical characteristics.

Item	Vessel Information
Vessel Name	
USCG Vessel Number	
Home Port	
Length Overall (feet)	
Fuel Capacity (gallons)	
Horsepower of Main Engines	

2. Provide the contact information for the owner of the catcher-processor vessel.

Name of Company, Partnership, or Other Business Entity			
Business Mailing Address Street / PO Box			Business Phone
		Business Fax	
City	State	Zip Code	Business Email

3. 3. If the vessel was leased or bareboat chartered during 2011, provide the contact information for **the leaseholder or charterer of the catcher-processor vessel**. If necessary, use the last page for additional leaseholders or charterers.

Name of Company, Partnership, or Other Business Entity			
Business Mailing Address			Business Phone
Street / PO Box			()
			Business Fax
			()
City	State	Zip Code	Business Email

4. List the catcher-processor endorsed limited entry trawl permit(s) used with this vessel during 2011 in the West

Coast whiting fishery below. *West Coast* includes Washington, Oregon, and California.

Catcher-Processor Endorsed Permit	Permit Owned or Leased?	
	Owned Leased	
Catcher-Processor Endorsed Permit Number (2)	Permit Owned or Leased?	
	Owned Leased	
Catcher-Processor Endorsed Permit Number (3)	Permit Owned or Leased?	
	Owned Leased	

5. Provide the contact information for the **individual completing this report**. If your address, phone, and email are provided in the Owner or Leaseholder information above, you do not need to repeat them here but please provide your name and title.

Catcher-Processor Vessel Owner (or Designated Representative) Catcher-Processor Vessel Leaseholder or Charterer (or Designated Representative)				
Name			Tit	
Business Mailing Address Street / PO Box			Business Phone () Business Fax ()	
City State Zip Code			Business Email	

6. Read the following statement, and sign and date the box below.

I certify under penalty of perjury that I have reviewed all the information in this questionnaire and that it is true and complete to the best of my knowledge.		
Signature	Date signed	
	//	
	mm dd yyyy	

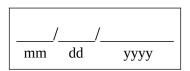
Please proceed to the next page	1
---------------------------------	---

If a question is not applicable, write "NA" in the answer box.

7. Answer the following questions related to the most recent survey value of the vessel.

What was the year of this vessel's last value survey?		уууу
What was the <i>market value</i> of the vessel from the survey, rounded to the nearest 100 dollars?	\$	
What was the <i>replacement value</i> of the vessel from the survey, rounded to the nearest 100 dollars?	\$	
Did the survey values given above include the value of permits associated with the vessel at the time of the survey?	Yes	No
Did the survey values given above include the value of quota associated with the vessel at the time of the survey?	Yes	No
Did the survey values given above include the value of all processing equipment on the vessel at the time of the survey?	Yes	No
Did the survey values given above include the value of all fishing gear on the vessel at the time of the survey?	Yes	No

8. For the remainder of the survey, report values from your 2011 fiscal year. When did this vessel's 2011 fiscal year begin?



Please report values from your 2011 fiscal year for the remainder of this survey.

9. Was this vessel hauled out in 2011?

Yes No

- **10.** Provide this vessel's average fuel use per day (for propulsion or other uses) when engaged in each of the following activities.
 - *West Coast* includes Washington, Oregon, and California.
 - Fuel use should include all fuels used for propulsion or other uses

Activity	Fuel Use
Fishing, processing, and steaming in the West Coast whiting fishery	gal/day
Steaming between the West Coast and Alaska	gal/day

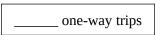
- **11.** How many gallons of fuel did this vessel use (for propulsion or other uses) during 2011 in the West Coast whiting fishery?
 - Please exclude any steaming between the West Coast and Alaska in these calculations.

Type of Fuel	Gallons
Diesel	gal
Bunker oil	gal
Fish oil	gal

- **12.** Provide the number of days this vessel was at sea during 2011 in each of the following activities. Please note that there is a special category for days at sea traveling between the West Coast and Alaska. *(This information will be used to allocate some of your expenditures between the West Coast and Alaska in order to avoid asking more detailed information about the vessel's activity in Alaska)*
 - Count partial days as full days

Activity	Days at Sea
Fishing and Processing in the West Coast whiting fishery	days
Steaming in the West Coast whiting fishery	days
Off-loading in the West Coast whiting fishery	days
Steaming between the West Coast and Alaska	days
All Alaska fisheries	days

13. Provide the number of **one-way** trips (count a round trip as 2 one-way trips) this vessel made steaming between the West Coast and Alaska during 2011.



- **14.** Provide the average number of processing crew members and the average number of non-processing crew members (including the captain) when the vessel was operating in the West Coast whiting fishery during 2011.
 - *Processing crew* includes line workers, fishmeal crew, quality control, technicians, cleanup, factory managers, mechanics who work on processing equipment, and combis
 - *Non-processing crew* includes deckhands, wheelhouse, galley, and engineers

Fishery	Average Number of Processing Crew Members	Average Number of Non-processing Crew Members
West Coast whiting		

II. Capitalized Investments

15. Provide the 2011 capitalized expenditures associated with each of the following categories for this vessel. Note that some capitalized expenditures are for all fisheries (West Coast, Alaska and other) and others are only for the **West Coast** whiting fishery. Round all answers to the nearest 100 dollars. (*Capital investments on the vessel and gear shared across fisheries will be allocated to the West Coast based on days or tonnage*.)

		Capitalized
	Capitalized	Expenditures in All
Capitalized Expenditure Category	Expenditures in	West Coast
Capitanzeu Expenditure Category	All Fisheries	Fisheries
	West Coast,	California, Oregon,
	Alaska	Washington

Vessel and On-board Equipment

- Exclude processing equipment and fishing gear
- Include all electronics, safety equipment, and machinery not used to harvest or process fish

New and used vessel and on-board equipment	\$	
--	----	--

Processing Equipment

- Exclude all equipment, machines, and buildings based primarily on shore
- Exclude any processing equipment that is not used at least partially in the West Coast whiting fishery
- Include on-board freezers, storage equipment, packing equipment, conveyers, and on-board cargo handling equipment

Processing equipment <u>used only in the West Coast whiting</u> <u>fishery</u>	\$
Processing equipment <u>shared by the West Coast whiting and</u> <u>other fisheries</u>	\$

Fishing Gear

- Include nets, cables, doors, and fishing machinery used in the West Coast whiting fishery
- Exclude any fishing gear that is not used at least partially in the West Coast whiting fishery

Fishing gear used only in the West Coast whiting fishery	\$
Fishing gear <u>shared by the West Coast whiting and other</u> <u>fisheries</u>	\$

III. Quota and Permit Expenses

16. Provide the total cost of co-op shares and catcher-processor endorsed limited entry trawl permits purchased or leased during 2011 in the West Coast whiting fishery.

Purchase or Lease of Quota and Permits	Total Cost
Purchase of co-op shares	\$
Lease of co-op shares	\$
Purchase of catcher-processor endorsed permit	\$
Lease of catcher-processor endorsed permit	\$

IV. Annual Expenses

- **17.** Provide the total amount expensed during 2011 in each of the categories below. Note that some expenses are for all fisheries (West Coast, Alaska and other) and some expenses are only for the West Coast whiting fishery.
 - Round all answers to the nearest 100 dollars.

1	• Round all answers to the nearest 100 dollars.		
	Expenses Category	Expenses in All Fisheries West Coast, Alaska	Expenses in All West Coast Fisheries California, Oregon, Washington
a.	Processing crew (include wages, bonuses, benefits, payroll taxes, and unemployment insurance)		\$
b.	Non-processing crew (include wages, bonuses, benefits, payroll taxes, and unemployment insurance)		\$
c.	Crew travel not deducted from crew wages		\$
d.	Observer fees		\$
e.	Sea State data monitoring		\$
f.	Co-op membership fees		\$
g.	Marine Stewardship Council fees		\$
h.	Fuel and lubrication (do not include steaming between West Coast and Alaska)		\$
	Food		\$
	Non-fish ingredients (additives)		\$
	Packing materials		\$
	Freight to the vessel on supplies		\$
	Other supplies (linens, clothing, cleaning, etc.)		\$
	Communications		\$
	Off-load expenses (cross-dock fees, port tariffs, etc.)		\$
k.	On-board cargo / product insurance		\$
	Repair and maintenance on fishing gear <u>used only in the West</u> <u>Coast whiting fishery</u> (expensed in 2011)		\$
m.	Repair and maintenance on fishing gear <u>shared by the West Coast</u> <u>whiting fishery and other fisheries</u> (expensed in 2011)	\$	
n.	Processing equipment repair and maintenance (expensed in 2011)	\$	
0.	Vessel and on-board equipment repair and maintenance (expensed in 2011)	\$	

	Expenses Category (continued)	Expenses in All Fisheries West Coast, Alaska	Expenses in All West Coast Fisheries California, Oregon, Washington
p.	Insurance premium payments (hull and machinery, protection and indemnity, and pollution insurance)	\$	
q.	Moorage	\$	
r.	Lease or bareboat charter of this catcher-processor vessel	\$	
s.	Depreciation (vessel, on-board equipment, fishing gear, processing equipment, and quota share)	\$	

18. Provide the total round weight of all fish processed by this catcher-processor vessel in all fisheries (West Coast, and Alaska) during 2011. Round to the nearest metric ton. (*This information will be used to allocate some of your expenditures between the West Coast and Alaska in order to avoid asking more detailed information about the vessel's activity in Alaska.*)

_____ mt

Please proceed to the next page

V. Annual Earnings

- **19.** Provide the total weight and value of production in the West Coast whiting fishery during 2011. Report weights to the nearest metric ton.
 - Do not include any additional payment you received to cover any shipping, handling, or storage costs associated with the sale beyond the f.o.b. port of discharge.
 - Please include any post-season adjustments for products produced in 2011 and products shipped to other establishments of your company.
 - For products produced in 2011 and held in inventory at the end of the year, estimate the value on the basis of the average price received for similar products sold during the year.
 - Include Do not include revenue associated with fish caught in any fishery except the West Coast whiting fishery.

Type of Fish	Total Weight of Production	Total Value of Production
Whiting		
Surimi	mt	\$
Fillets	mt	\$
H&G	mt	\$
Round (unprocessed)	mt	\$
Fishmeal	mt	\$
Fish oil	mt	\$
Roe	mt	\$
Minced	mt	\$
Stomachs	mt	\$
Other:	mt	\$
Other Species		
All other species	mt	\$

20. Provide the percentage, by value, of all products off-loaded from this catcher-processor vessel in the West Coast whiting fishery at each of the following locations. Column sum should total 100%.

Location	Percentage of Total Off-load Value
Seattle	%
Blaine / Bellingham	%
Port Angeles	%
Tacoma	%
Astoria	%
Coos Bay	%
At sea (tramper)	%
Tacoma	%
Other:	%

21. Provide the revenue received during 2011 from the sale or lease of West Coast whiting catcher-processor endorsed

limited entry trawl permits that were associated with this vessel.

Sale / Lease of Permits	Revenue Received
Sale of West Coast catcher-processor endorsed permits	\$
Lease of West Coast catcher-processor endorsed permits	\$

22. Provide the revenue received during 2011 from the sale or lease of West Coast co-op shares.

Sale / Lease of Quota	Revenue Received
Sale of co-op shares	\$
Lease of co-op shares	\$

23. Provide the revenue received during 2011 from the lease or bareboat charter of this catcher-processor vessel.

\$