Green Technologies and Practices

105-
T02-

٠



- Please provide information only for the location in Number 1 below, even if you have more than one location.
- Please respond even if you do not use any green technologies or practices at your location.
- Please respond within 30 days to reduce follow-up costs.
- Need help? Send an e-mail to BLSGREEN@ESD.WA.GOV or call 1-866-406-0165.

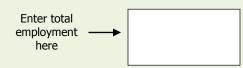
You can also respond using the Internet. For instructions please go to: www.bls.gov/respondents/gtp/forms.htm

1 If the physical location address shown below is no longer correct, please provide corrections in the space provided.

Enter address corrections	

2

What was the total employment at this location as of September 12, 2012?



Include:

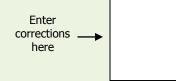
- For incorporated firms paid owners, officers, and staff
- Total number of full- and part-time paid workers
- Workers assigned temporarily to other locations

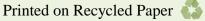
Do Not Include:

- For unincorporated firms owners, proprietors, and partners
- Unpaid family workers
- Workers on unpaid leave
- · Workers not covered by unemployment insurance
- Contractors and temporary agency employees not on your payroll

3 Our records show that your main products or services are related to those listed below. If they are not, please list your main products or services in the space provided and continue with the rest of the survey.

Current product or service description:





Did your location use any of the following green technologies or practices?

Column A:

4

Please indicate whether this location actively used the type of green technology or practice listed during the pay period including September 12, 2012.

Column B:

For any green technologies or practices used at this location <u>during that same pay period</u>, please indicate whether there were any employees at this location who spent <u>any of their time</u> involved in:

- > researching, developing, maintaining, using, or installing technologies or practices to lessen the environmental impact of their establishment, or
- > training the establishment's workers in these technologies or practices.

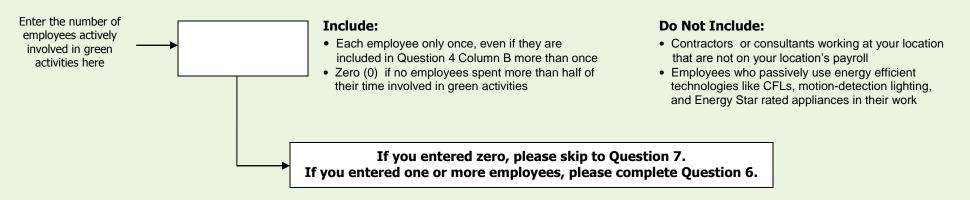
Please include employees on the establishment's payroll. **Do not include contract employees or consultants when completing Column B**. The types of employees to include are listed in Question 2 on Page 1.

			Column A	Column B
Item	Type of green technology or practice	Examples	Did your location?	Did any of your employees?
	Energy from Renewable Sources a	and Energy Efficiency		
1	Generate electricity, heat, or fuel from renewable sources primarily <u>for use within your establishment</u> ?	 Wind Geothermal Ocean Landfill gas Biomass Solar Hydropower Municipal solid waste 	Yes, If Yes No Does not apply	↓ { □Yes □No
2	Use technologies or practices to improve energy efficiency <u>within</u> <u>your establishment</u> ?	 Energy Star rated appliances LEED certified building Energy efficient lighting Programmable thermostats Cogeneration (combined heat and power) Energy efficient manufacturing equipment 	Yes, If Yes —— No Does not apply	T→ { ☐Yes ☐No
	Greenhouse Gas Reduction and Po	ollution Reduction & Removal		
3	Use technologies or practices <u>in</u> <u>your operations</u> to reduce greenhouse gas emissions through methods other than those listed in Items 1 and 2 above (renewable energy generation and energy efficiency)?	 Purchase and use of carbon offsets Promotion and/or subsidy of alternative forms of transportation for employees, such as carpools, fuel efficient vehicles, cycling, or mass transit Implementation of a telework program for employees 	 Yes, If Yes — No Does not apply 	→ - { □Yes □No

			Column A	Column B
Item	Type of green technology or practice	Examples	Did your location?	Did any of your employees?
4	Use technologies or practices to either reduce the creation or release of pollutants or toxic compounds <u>as a result of</u> <u>operations</u> , or to remove pollutants or hazardous waste from the environment?	 Carbon monoxide Sulfur dioxide Chlorofluorocarbons (CFCs) Nitrogen oxides Chlorinated hydrocarbons Herbicides or pesticides Heavy metals Radioactive contamination 	 Yes, If Yes No Does not apply 	→ { Yes No
	Recycling & Reuse and Natural Re	sources Conservation		
5	Use technologies or practices to reduce or eliminate the creation of waste materials <u>as a result of your</u> <u>operations</u> ?	 Collecting and reusing or recycling waste Managing wastewater Composting solid waste Remanufacturing 	Yes, If Yes No Does not apply	Yes No
6	Use technologies or practices <u>in</u> <u>your operations</u> to conserve natural resources? Please do not include using recycled inputs in your production processes.	 Managing land resources Managing storm water Conserving soil, water, or wildlife Implementing organic agriculture or sustainable forestry practices Implementing a paperless office or reducing paper usage and consumption 	 Yes, If Yes No Does not apply 	Yes No
	Other technologies or practices n	ot included previously. Please describe.		
7			☑ Yes ———	Yes No
8			☑ Yes	→ Yes No

Please complete Question 5 on the next page.

5 Please provide the total number of employees who spent more than <u>half</u> of their time actively involved in the green technologies or practices reported in Question 4 in the pay period including September 12, 2012.



6 What are the occupations and wages of the employees reported in Question 5 who spent more than <u>half</u> of their time involved in green technologies and practices?

1. Complete only for employees reported in Question 5.		A	В	С	D	E	F	G	н	I	J	к	L	Total
 Please provide the specific job titles used at your company, a brief description of duties, and 	Hourly Wages		\$9.25 - 11.49	\$11.50 - 14.49	\$14.50 - 18.24	\$18.25 - 22.74	\$22.75 - 28.74	\$28.75 - 35.99	\$36.00 - 45.24	\$45.25 - 56.99	\$57.00 - 71.49	\$71.50 - 89.99	\$90.00 and over	
the number of workers by wage category in the space provided.	Salary	under \$19,240	\$19,240 - 23,919	\$23,920 - 30,159	\$30,160 - 37,959	\$37,960 - 47,319	\$47,320 - 59,799	\$59,800 - 74,879	\$74,880 - 94,119	\$94,120 - 118,559	\$118,560 - 148,719	\$148,720 - 187,199	\$187,200 and over	
3. Report part-time employees at their hourly rate.														
-								C	¬.≁					
Example:							Number o employee	of your s with this	Y		Tota	l number of	,	
Job Title: Electrician							salary or h				your	employees		
Job Description: Install, maintain	n,						wage for t	this job				this job title		
and repair electrical wiring,						2	title		_1		(3 11	this examp	le)	▶3
equipment, and fixtures														
Job Title 1:														
Job Description 1:														

		А	В	С	D	E	F	G	н	I	J	к	L	Total
Question 6 Continued	Hourly Wages	under 9.25	\$9.25 - 11.49	\$11.50 - 14.49	\$14.50 - 18.24	\$18.25 - 22.74	\$22.75 - 28.74	\$28.75 - 35.99	\$36.00 - 45.24	\$45.25 - 56.99	\$57.00 - 71.49	\$71.50 - 89.99	\$90.00 and over	
	Salary	under \$19,240	\$19,240 - 23,919	\$23,920 - 30,159	\$30,160 - 37,959	\$37,960 - 47,319	\$47,320 - 59,799	\$59,800 - 74,879	\$74,880 - 94,119	\$94,120 - 118,559	\$118,560 - 148,719	\$148,720 - 187,199	\$187,200 and over	
Job Title 2:														
Job Description 2:														
Job Description 2.														
		I	1. 	L I	L I				L I		L			
Job Title 3:														
Job Description 3:														
Job Title 4:														[]
Job Description 4:														
											L			
Job Title 5:														
Job Description 5:														
Job Title 6:														
Job Description 6:														
Job Title 7:														
Job Description 7:														

If you need additional space, please copy this page and attach the completed page(s) to this form. If done, please complete Question 7.

Please tell us who provided the information on this form for:

7

Green Technol	ogies and Practices:	Occupations and Wages:						
		Check here, i	if the same person as green technologies & practice					
Contact Name:		Contact Name:						
E-Mail:		E-Mail:						
Job Title:		Job Title:						
Business Website:		Business Website:						
Phone Number:		Phone Number:						

Thank you for completing this survey.

Please return this form in the enclosed envelope to:

Attn: Green Technologies and Practices Survey Washington State Employment Security Department PO Box 9046 Olympia, WA 98507-9046

Confidentiality Statement. The Bureau of Labor Statistics, its employees, agents, and partner statistical agencies, will use the information you provide for statistical purposes only and will hold the information in confidence to the full extent permitted by law. In accordance with the Confidential Information Protection and Statistical Efficiency Act of 2002 (Title 5 of Public Law 107-347) and other applicable Federal laws, your responses will not be disclosed in identifiable form without your informed consent. This report is authorized by law 29 U.S.C. 2. Paperwork Reduction Act Statement. Your voluntary cooperation is needed to make the results of this survey comprehensive, accurate, and timely. We estimate that completing this form will take an average of 30 minutes. This estimate takes into account time for reviewing instructions, searching existing data sources, gathering and maintaining the data needed, and completing and reviewing the information. If you have any comments regarding this survey, including suggestions for reducing the burden, send them to the Bureau of Labor Statistics, Office of Occupational Employment Statistics, Paperwork Reduction Project, 2 Massachusetts Avenue, N.E., Room 2135, Washington, DC 20212. The OMB control number for this voluntary survey is 1220-0184 and expires on mmmm dd, yyyy. Without a currently valid number BLS would not be able to conduct this survey.