National Electronic Data Interchange Transaction Set Implementation Guide

Ε

Benefit Enrollment and Maintenance

834

ASC X12N 834 (004010X095A1)

October 2002

\$45.00 - Bound Document

\$35.00 - Portable Document (PDF) on Diskette

Portable Documents may be downloaded at no charge.

Contact Washington Publishing Company for more Information.

1.800.972.4334 www.wpc-edi.com

© 2002 WPC

Copyright for the members of ASC X12N by Washington Publishing Company.

Permission is hereby granted to any organization to copy and distribute this material internally as long as this copyright statement is included, the contents are not changed, and the copies are not sold.

Table of Contents

Introduction	5
Modified pages	7

OCTOBER 2002 3

4 OCTOBER 2002

1 Introduction to Modified Pages

This document is addenda to the X12N Benefit Enrollment and Maintenance Implementation Guide, originally published May 2000 as 004010X095. As a result of the post publication review process, items were identified that could be considered impediments to implementation. These items were passed to the X12N Health Care Work Group that created the original Implementation Guide for their review.

Modifications based on those comments were reflected in a draft version of the Addenda to the X12N 004010X095 Implementation Guide. Since the X12N 004010X095 Implementation Guide is named for use under the Health Insurance Portability and Accountability Act of 1996 (HIPAA), an NPRM Draft Addenda went through a Notice of Proposed Rule Making (NPRM) comment process that began on May 31, 2002. Only the modifications noted in the NPRM Draft Addenda were considered in the NPRM and X12N review processes. No changes to the Addenda were necessary based on comments received during the NPRM process and X12N's own review processes. The Addenda was approved for publication by X12N on October 10, 2002. When using the X12N Benefit Enrollment and Maintenance Implementation Guide, originally published May 2000 as 004010X095 and incorporating the changes identified in the Addenda, the value used in GS08 must be "004010X095A1".

Each of the changes made to the 004010X095 Implementation Guide has been annotated with a note in red and a line pointing to the location of the change. For convenience, the affected 004010X095 Implementation Guide page number is noted at the bottom of the page. Please note that as a result of insertion or deletion of material Addenda pages may not begin or end at the same place as the original referenced page. Because of this, Addenda pages are not page for page replacements and the original pages should be retained.

Changes in the Addenda may have caused changes to the Data Element Dictionary and the Data Element Name Index (Appendix E in the original Implementation Guide), but these changes are not identified in the Addenda. Changes in the Addenda may also have caused changes to the Examples and the EDI Transmission Examples (Section 4 in the original Implementation Guide), again these are not identified in the Addenda.

OCTOBER 2002

6 OCTOBER 2002

If the termination date is passed at the HD level for any member; the DTP segment in position 270, loop 2300; then coverage for that specific insurance product for that member will be terminated, effective on that date. Coverage for other insurance products for that member will not be affected nor will coverage for other members linked to the same subscriber.

Termination dates are not to be sent at both the HD and the INS levels for a particular occurrence of loop 2000.

Terminating all covered insurance products for a dependent at the HD level is the equivalent of terminating that dependent at the INS level. Terminating all insurance products for a subscriber at the HD level is different, in that there may be dependents that continue to be covered, i.e. - dependent only plans. A subscriber with all insurance product coverages terminated will be terminated as a member only if there are no dependents linked to that subscriber.

In the case of a transfer from one coverage to another, it is necessary to terminate the old coverage and then add the new coverage. An add to a new coverage must never be assumed to result in the automatic termination of the prior coverage.

2.6 Updates Versus Full File Audits

The 834 transaction can be used to provide either updates to the enrollment database or full file audits.

An update is either an "add", "terminate" or "change" request. The transaction only contains information about the changed members. This is identified in BGN08 by a code value of '2', Change (Update).

A full file audit lists all current members, whether involved in a change or not. This facilitates keeping the sponsor's and payer's systems in sync. This is not intended to contain a history of all previous enrollments. The full file audit is intended to identify all active members, at a given point in time and may or may not include terminated members based on your Trading Partner Agreement. This type of transaction is identified by a BGN08 code value of '4', Verify. Any response back to the sponsor from the received transactions are outside the scope of the 834 and are the responsibility of the sponsor and payer.

The most efficient and preferred method for regular maintenance of enrollment files is to use 'Change (Update)' transactions. Periodic audit files can be used to verify synchronization.

When required by sponsor's system limitations, full replacement files can be used to report all enrollees. Because this model is more costly and requires more resources to process, it is not recommended. 'Verify' should not be used for regular, daily, processing. It is recommended that this be used no more frequently than monthly.

2.7 Coverage Levels and Dependents

Differences exist in how Payers handle dependents. Some Payers identify a coverage level (HD05) for the subscriber which defines the coverage for eligible dependents as well. Other Payers need detailed information on each dependent in order to maintain their databases. Still other Payers require both types of information.

Paragraph revised

USAGE	REF. DES.	DATA ELEMENT	NAME			ATTRIBU	res
REQUIRED	REF01	128		Reference Identification Qualifier Code qualifying the Reference Identification M		ID	2/3
			CODE	DEFINITION			
			0F	Subscriber Number			
New note added to code ———				The assignment of the Subscriber designated within the Insurance C			
REQUIRED	REF02	127		ntification nation as defined for a particular Transactic e Identification Qualifier	X on Set	AN or as sp	1/30 ecified
			INDUSTRY: Subse	INDUSTRY: Subscriber Identifier			
			SYNTAX : R0203				
NOT USED	REF03	352	Description		X	AN	1/80
NOT USED	REF04	C040	REFERENCE	IDENTIFIER	0		

MEMBER POLICY NUMBER

Loop: 2000 — MEMBER LEVEL DETAIL

Usage: SITUATIONAL

Repeat: 1

Notes: 1. This segment should be used if the policy or group number applies to

all coverage data (all 2300 loops) that apply for this member.

2. This segment is required unless the policy number is sent in the $\ensuremath{\mathsf{REF}}$

segment, loop 2300 position 290.

Example: REF*1L*9CC4123~

STANDARD

REF Reference Identification

Level: Detail

Position: 020

Loop: 2000

Requirement: Mandatory

Max Use: >1

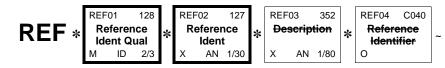
Purpose: To specify identifying information

Set Notes: 1. The REF segment is required to link the dependent(s) to the subscriber.

Syntax: 1. R0203

At least one of REF02 or REF03 is required.

DIAGRAM



USAGE	REF. DES.	DATA ELEMENT	NAME			ATTRIBU	ITES
REQUIRED	REF01	128		entification Qualifier the Reference Identification	M	ID	2/3
			CODE	DEFINITION			
			1L	Group or Policy Number			
New note added	to code —			The payer is responsible for mak of the Group or Policy Number.	ing th	e assig	ınment

			23	Client Number To be used to pass a payer specific identifier for member. Not to be used after the HIPAA standar National Identifier for Individuals is implemented.	rd			
			3H	Case Number				
New code v	alue ——		60	Cross Reference Number This number is used to tie the Surviving Insured back to the original Subscriber ID.	i			
			DX	Department/Agency Number Use when members in a coverage group are set as different departments or divisions under the terms of the insurance policy.	up			
			F6	Health Insurance Claim (HIC) Number Use when reporting Medicare eligibility for a member until the National Identifier is mandated for use.				
			Q4	Prior Identifier Number Use to pass the Identifier Number under which to member had previous coverage with the payer. could be the result of a change in employment of coverage that resulted in a new ID number being assigned but left the member covered by the sampayer.	This or g			
			ZZ	Mutually Defined Use this code to transmit the title of the member employment position.	rs			
REQUIRED REF02 127	127		ntification X AN 1 nation as defined for a particular Transaction Set or as spec e Identification Qualifier	1/30 cified				
			INDUSTRY: Subse SYNTAX: R0203	criber Supplemental Identifier				
NOT USED	REF03	352	Description	X AN 1	1/80			
NOT USED	REF04	C040	REFERENCE	IDENTIFIER O				

MEMBER NAME

Loop: 2100A — MEMBER NAME Repeat: 1

Usage: REQUIRED Note changed

Repeat: 1

Notes: 1. REQUIRED when enrolling a new member, changing a member's

demographic information, or terminating a member.

Example: NM1*IL*1*SMITH*JOHN*M**SR~

STANDARD

NM1 Individual or Organizational Name

Level: Detail **Position:** 030

Loop: 2100 **Repeat:** >1

Requirement: Optional

Max Use: 1

Purpose: To supply the full name of an individual or organizational entity

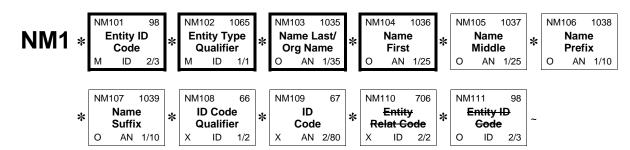
Syntax: 1. P0809

If either NM108 or NM109 is present, then the other is required.

2. C1110

If NM111 is present, then NM110 is required.

DIAGRAM



MEMBER DEMOGRAPHICS

Loop: 2100A — MEMBER NAME

Note changed **Usage: SITUATIONAL**

Repeat: 1

Notes: 1. REQUIRED when enrolling a new member, changing a member's

demographic information, or terminating a member.

2. This segment is REQUIRED for dependent changes records until the

National Individual Identifier is mandated.

Example: DMG*D8*19450915*F*M~

STANDARD

DMG Demographic Information

Level: Detail

Position: 080

Loop: 2100

Requirement: Optional

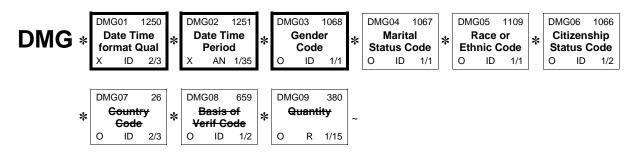
Max Use: 1

Purpose: To supply demographic information

1. P0102 Syntax:

If either DMG01 or DMG02 is present, then the other is required.

DIAGRAM



USAGE	REF. DES.	DATA ELEMENT	NAME			ATTRIBU	ITES
REQUIRED	DMG01	1250		riod Format Qualifier the date format, time format, or date and time	X ne for	ID mat	2/3
			SYNTAX: P0102				
			CODE	DEFINITION			
			D8	Date Expressed in Format CCYYM	MDD		

REQUIRED	DMG02	1251	Date Time Pe Expression of a	riod date, a time, or range of dates, times or da	X ates an	AN d times	1/35
			INDUSTRY: Mem l	ber Birth Date			
			SYNTAX : P0102				
			SEMANTIC: DMG(02 is the date of birth.			
REQUIRED	DMG03	1068	Gender Code Code indicating	the sex of the individual	0	ID	1/1
			CODE	DEFINITION			
			F	Female			
			M	Male			
			U	Unknown			
				This code is to be used when the or when it can not be report for a Unknown should only be used wl of obtaining the gender of the me cause problems in some systems avoided.	ny oth hen th ember.	er reas ere is r . This n	son. no way nay
SITUATIONAL	DMG04	1067	Marital Status	s Code	0	ID	1/1

Code defining the marital status of a person

This data should only be transmitted when such transmission is required under the insurance contract between the sponsor and payer and allowed by federal and state regulations. This element is NOT USED when the member identified in the related INS segment is not the subscriber. See section 2.7, "Coverage Levels and Dependents", for additional information.

CODE	DEFINITION
В	Registered Domestic Partner
D	Divorced
I	Single
M	Married
R	Unreported
S	Separated
U	Unmarried (Single or Divorced or Widowed) This code should be used if the previous status is unknown.
W	Widowed
X	Legally Separated

SITUATIONAL DMG05 1109 Race or Ethnicity Code O ID 1/1

Code indicating the racial or ethnic background of a person; it is normally self-reported; Under certain circumstances this information is collected for United States Government statistical purposes

This data should only be transmitted when such transmission is required under the insurance contract between the sponsor and payer and allowed by federal and state regulations. This element is NOT USED when the member identified in the related INS segment is not the subscriber. See section 2.7, "Coverage Levels and Dependents", for additional information.

		CODE	DEFINITION			
	7		Not Provided			
/	8		Not Applicable			
	Α		Asian or Pacific Islander			
	В		Black			
	С		Caucasian			
,	D		Subcontinent Asian American			
,	E		Other Race or Ethnicity			
,	F		Asian Pacific American			
	G		Native American			
	Н		Hispanic			
	I		American Indian or Alaskan Native			
-	J		Native Hawaiian			
	N		Black (Non-Hispanic)			
	0		White (Non-Hispanic)			
	Р		Pacific Islander			
	Z		Mutually Defined			
	Citiz	enship Sta	atus Code	0	ID	1/2

This data should only be transmitted when such transmission is required under the insurance contract between the sponsor and payer and allowed by federal and state regulations. This element is NOT USED when the member identified in the related INS segment is not the subscriber. See section 2.7, "Coverage Levels and Dependents", for additional information.

COI	DE DEFINITION	
1	U.S. Citize	n
2	Non-Resid	dent Alien
3	Resident A	Alien

New code values

SITUATIONAL DMG06

1066

Code indicating citizenship status

USAGE	REF. DES.	DATA ELEMENT	NAME			ATTRIBUT	TES
REQUIRED NM101	98	Entity Identifi Code identifying individual	er Code an organizational entity, a physical location	M n, prop	ID erty or a	2/3 an	
			CODE	DEFINITION			
			E1	Person or Other Entity Legally Rec	spon	sible fo	r a
				Used to identify a legal indemnity	situa	tion.	
New text added to note ————				This code should be used when a Child Support Order (QMSCO) is p			edical
			El	Executor of Estate			
				This is used when the subscriber the executor/responsible party is surviving spouse.			and
			EXS	Ex-spouse This is used to identify a separate separation agreement, or that the divorced spouse and self respons USED to identify the custodial parchildren after a divorce.	mem ible.	ber is t This is	he NOT
			GD	Guardian			
			J6	Power of Attorney			
			QD	Responsible Party			
REQUIRED	NM102	1065	Entity Type Q Code qualifying	tualifier the type of entity	M	ID	1/1
			SEMANTIC: NM10	2 qualifies NM103.			
			CODE	DEFINITION			
			1	Person			
REQUIRED	NM103	1035		Organization Name ame or organizational name	0	AN	1/35
			INDUSTRY: Resp	onsible Party Last or Organization N	lame		
REQUIRED	NM104	1036	Name First Individual first na	ame	0	AN	1/25
			INDUSTRY: Resp	onsible Party First Name			
SITUATIONAL NM105	5 1037	Name Middle Individual middle	e name or initial	0	AN	1/25	
			INDUSTRY: Resp	onsible Party Middle Name			
			Send if suppl	ied by the subscriber.			

SITUATIONAL NM107	1039	Name Suffix Suffix to individu	ial name	0	AN	1/10
		INDUSTRY: Provi	der Name Suffix			
			ould only be used when the spons tandard ID number.	sor is n	ot able	to
SITUATIONAL NM108	66		Code Qualifier g the system/method of code structure to	X used for	ID Identifica	1/2 ation
		SYNTAX: P0809				
		Sand when re	equired by X12 syntax.			
		CODE	DEFINITION			
		34	Social Security Number			£
			The social security number may Federally administered program or CHAMPUS.			
		FI	Federal Taxpayer's Identification	n Numl	ber	
New code value ——		SV	Service Provider Number			
			This is a number assigned by the	ne paye	r used	to
			identify a provider.			
		xx	Health Care Financing Administ Provider Identifier Required value if the National P mandated for use. Otherwise, o codes may be used.	Provide	r ID is	
SITUATIONAL NM109	67	Identification Code identifying	Code a party or other code	X	AN	2/80
		INDUSTRY: Provi	der Identifier			
		SYNTAX: P0809				
			en available to the sponsor and tra local, state, or Federal law.	ansmis	sion is	not
REQUIRED NM110	706	Entity Relatio Code describing	nship Code entity relationship	X	ID	2/2
		SYNTAX: C1110				
		COMMENT: NM11	0 and NM111 further define the type of e	entity in N	NM101.	
		This element patient of the	indicates whether or not the mem provider.	ber is	an exis	ting
		CODE	DEFINITION			
		25	Established Patient			
		26	Not Established Patient			
		72	Unknown			
NOT USED NM111	no			0	ID	2/2
NOT USED NM111	98	Entity Identifi	er Code	U	טו	2/3

Data elements are assigned a unique reference number. Each data element has a name, description, type, minimum length, and maximum length. For ID type data elements, this guide provides the applicable ASC X12 code values and their descriptions or references where the valid code list can be obtained.

Each data element is assigned a minimum and maximum length. The length of the data element value is the number of character positions used except as noted for numeric, decimal, and binary elements.

The data element types shown in matrix A4, Data Element Types, appear in this implementation guide.

SYMBOL	TYPE
Nn	Numeric
R	Decimal
ID	Identifier
AN	String
DT	Date
TM	Time
В	Binary

Matrix A4. Data Element Types

A.1.3.1.1 Numeric

A numeric data element is represented by one or more digits with an optional leading sign representing a value in the normal base of 10. The value of a numeric data element includes an implied decimal point. It is used when the position of the decimal point within the data is permanently fixed and is not to be transmitted with the data.

This set of guides denotes the number of implied decimal positions. The representation for this data element type is "Nn" where N indicates that it is numeric and n indicates the number of decimal positions to the right of the implied decimal point.

If n is 0, it need not appear in the specification; N is equivalent to N0. For negative values, the leading minus sign (-) is used. Absence of a sign indicates a positive value. The plus sign (+) should not be transmitted.

EXAMPLE

A transmitted value of 1234, when specified as numeric type N2, represents a value of 12.34.

Leading zeros should be suppressed unless necessary to satisfy a minimum length requirement. The length of a numeric type data element does not include the optional sign.

A.1.3.1.2 Decimal

A decimal data element may contain an explicit decimal point and is used for numeric values that have a varying number of decimal positions. This data element type is represented as "R."

The decimal point always appears in the character stream if the decimal point is at any place other than the right end. If the value is an integer (decimal point at the right end) the decimal point should be omitted. For negative values, the leading minus sign (-) is used. Absence of a sign indicates a positive value. The plus sign (+) should not be transmitted.

Leading zeros should be suppressed unless necessary to satisfy a minimum length requirement. Trailing zeros following the decimal point should be suppressed unless necessary to indicate precision. The use of triad separators (for example, the commas in 1,000,000) is expressly prohibited. The length of a decimal type data element does not include the optional leading sign or decimal point.

EXAMPLE

A transmitted value of 12.34 represents a decimal value of 12.34.

New note

For implementation of this guide under the rules promulgated under the Health Insurance Portability and Accountability Act (HIPAA), decimal data elements in Data Element 782 (Monetary Amount) will be limited to a maximum length of 10 characters including reported or implied places for cents (implied value of 00 after the decimal point). Note the statement in the preceding paragraph that the decimal point and leading sign, if sent, are not part of the character count.

A.1.3.1.3 Identifier

An identifier data element always contains a value from a predefined list of codes that is maintained by the ASC X12 Committee or some other body recognized by the Committee. Trailing spaces should be suppressed unless they are necessary to satisfy a minimum length. An identifier is always left justified. The representation for this data element type is "ID."

A.1.3.1.4 String

A string data element is a sequence of any characters from the basic or extended character sets. The significant characters shall be left justified. Leading spaces, when they occur, are presumed to be significant characters. Trailing spaces should be suppressed unless they are necessary to satisfy a minimum length. The representation for this data element type is "AN."

A.1.3.1.5 **Date**

A date data element is used to express the standard date in either YYMMDD or CCYYMMDD format in which CC is the first two digits of the calendar year, YY is the last two digits of the calendar year, MM is the month (01 to 12), and DD is the day in the month (01 to 31). The representation for this data element type is "DT." Users of this guide should note that all dates within transactions are 8-character dates (millennium compliant) in the format CCYYMMDD. The only date data element that is in format YYMMDD is the Interchange Date data element in the ISA segment, and also used in the TA1 Interchange Acknowledgment, where the century can be readily interpolated because of the nature of an interchange header.

A.1.3.1.6 Time

A time data element is used to express the ISO standard time HHMMSSd..d format in which HH is the hour for a 24 hour clock (00 to 23), MM is the minute (00 to 59), SS is the second (00 to 59) and d..d is decimal seconds. The representation for this data element type is "TM." The length of the data element determines the format of the transmitted time.

EXAMPLE

Transmitted data elements of four characters denote HHMM. Transmitted data elements of six characters denote HHMMSS.

FUNCTIONAL GROUP HEADER

Example: GS*BE*SENDER CODE*RECEIVER

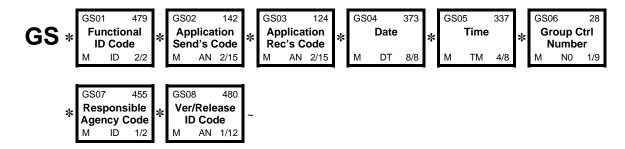
CODE*19940331*0802*1*X*004010X095A1~ Changed example

STANDARD

GS Functional Group Header

Purpose: To indicate the beginning of a functional group and to provide control information

DIAGRAM



USAGE	REF. DES.	DATA ELEMENT	NAME	ATTRIBUTES			
REQUIRED	GS01	479	Functional Identifier Code Code identifying a group of application related transaction s CODE DEFINITION	M sets	ID	2/2	
			BE Benefit Enrollment and Maintenan	ce (8	34)		
REQUIRED	GS02	142	Application Sender's Code Code identifying party sending transmission; codes agreed	M to by	AN trading p	2/15 artners	
			Use this code to identify the unit sending the information.				
REQUIRED	GS03	124	Application Receiver's Code Code identifying party receiving transmission. Codes agree	M d to b	AN y trading	2/15 partners	
			Use this code to identify the unit receiving the information.				
REQUIRED	GS04	373	Date Date expressed as CCYYMMDD	M	DT	8/8	
			SEMANTIC: GS04 is the group date.				
			Use this date for the functional group creation date.				
REQUIRED	GS05	337	Time Time expressed in 24-hour clock time as follows: HHMM, or HHMMSS, or HHMMSSD, or HHMMSSDD, where H = hours (00-23), M = minutes (00-59), S = integer seconds (00-59) and DD = decimal seconds; decimal seconds are expressed as follows: D = tenths (0-9) and DD = hundredths (00-99)				
			SEMANTIC: GS05 is the group time.				
			Use this time for the creation time. The recomme \ensuremath{HHMM} .	nded	format	is	

GS06	28	•		M	N0	1/9			
		SEMANTIC: The data interchange control number GS06 in this header must be identical to the same data element in the associated functional group trailer, GE02.							
GS07	455	Responsible Agency Code M ID 1/2 Code used in conjunction with Data Element 480 to identify the issuer of the standard							
		CODE	DEFINITION						
		X	Accredited Standards Committee	X12					
GS08	480	Version / Release / Industry Identifier Code M AN 1/12 Code indicating the version, release, subrelease, and industry identifier of the EDI standard being used, including the GS and GE segments; if code in DE455 in GS segment is X, then in DE 480 positions 1-3 are the version number; positions 4-6 are the release and subrelease, level of the version; and positions 7-12 are the industry or trade association identifiers (optionally assigned by user); if code in DE455 in GS segment is T, then other formats are allowed							
			DEFINITION						
New code value			11 Draft Standards Approved for Publication by ASC X12 Procedures Review Board through October 1997, as published in this implementation guide. When using the X12N Benefit Enrollment and Maintenance Implementation Guide, originally published May 2000 as 004010X095 and incorporating the changes identified in the Addendathe value used in GS08 must be "004010X095A1".			er de. / ddenda,			
	GS07	GS07 455 GS08 480	Assigned numb SEMANTIC: The didentical to the s GE02. GS07 455 Responsible Code used in costandard CODE X GS08 480 Version / Rele Code indicating standard being segment is X, the are the release industry or trade DE455 in GS seconds.	Assigned number originated and maintained by the sender SEMANTIC: The data interchange control number GS06 in this identical to the same data element in the associated function GE02. GS07 455 Responsible Agency Code Code used in conjunction with Data Element 480 to identify standard CODE DEFINITION X Accredited Standards Committee GS08 480 Version / Release / Industry Identifier Code Code indicating the version, release, subrelease, and indust standard being used, including the GS and GE segments; it segment is X, then in DE 480 positions 1-3 are the version are the release and subrelease, level of the version; and poindustry or trade association identifiers (optionally assigned DE455 in GS segment is T, then other formats are allowed CODE DEFINITION Value O04010X095A1 Draft Standards Approved for Pub X12 Procedures Review Board thrace 1997, as published in this implementation Guide published May 2000 as 004010X09 incorporating the changes identification in the change identificat	Assigned number originated and maintained by the sender semantic: The data interchange control number GS06 in this head identical to the same data element in the associated functional gr GE02. GS07 455 Responsible Agency Code M Code used in conjunction with Data Element 480 to identify the is standard CODE DEFINITION X Accredited Standards Committee X12 GS08 480 Version / Release / Industry Identifier Code M Code indicating the version, release, subrelease, and industry ide standard being used, including the GS and GE segments; if code segment is X, then in DE 480 positions 1-3 are the version number are the release and subrelease, level of the version; and positions industry or trade association identifiers (optionally assigned by us DE455 in GS segment is T, then other formats are allowed CODE DEFINITION Value 004010X095A1 Draft Standards Approved for Publication X12 Procedures Review Board through 1997, as published in this implementation When using the X12N Benefit Enrollme Maintenance Implementation Guide, or published May 2000 as 004010X095 and incorporating the changes identified in	Assigned number originated and maintained by the sender semantic: The data interchange control number GS06 in this header mus identical to the same data element in the associated functional group trail GE02. GS07 455 Responsible Agency Code M ID Code used in conjunction with Data Element 480 to identify the issuer of standard CODE DEFINITION X Accredited Standards Committee X12 GS08 480 Version / Release / Industry Identifier Code M AN Code indicating the version, release, subrelease, and industry identifier o standard being used, including the GS and GE segments; if code in DE44 segment is X, then in DE 480 positions 1-3 are the version number; posit are the release and subrelease, level of the version; and positions 7-12 a industry or trade association identifiers (optionally assigned by user); if code DEFINITION Value O04010X095A1 Draft Standards Approved for Publication by X12 Procedures Review Board through Octob 1997, as published in this implementation gui When using the X12N Benefit Enrollment and Maintenance Implementation Guide, originally published May 2000 as 004010X095 and incorporating the changes identified in the Acceptance of the process of the proc			