Class A External Power Supplies Other Than Switch-Product Type: Selectable Single-Voltage External Power Supplies -Basic Model

Version 4.3

	Status of This Certification Sheet	No Data
	Overall Status of Template	No Data
Code maister or burfarmore at in or		
Submitter Information I am a(n) (check one only):		
Domestic Manufacturer		
O Importer		Please enter required data
Third-Party		
not import and are submitting on be	des industry organizations submitting on behalf of their members, foreign manufacturers who do ehalf of their importers, private labelers submitting on behalf of an importer or domestic organizations submitting on behalf of a manufacturer, etc.	
Submitter Information (Required fo	or all submissions):	
Company Name:		Please enter required data
Company Address:		Please enter required data
Contact Name:		Please enter required data
Contact Telephone Number: Contact Fax Number:		Please enter required data Please enter required data
Contact email address:		Please enter required data
For importers, the U.S. Customs and		·
Border Protection importer identification number (OPTIONAL):		
identification number (OF HONAL).		
Third Party-Representativ	es (If Submitter is not a Third-Party Representative, skip t	o Certification
	resentative, provide the following information on <u>each</u> company on whose b nal template if you are certifying on behalf of more than five companies.	ehalf you are certifying.
If you are a Third-Party Representative, for how many companies on whose behalf are you certifying? (Maximum of 5)		
1. Company Name:		
Company Address:		
Responsible Person at Company:		
Telephone Number:		
Fax Number:		
Email Address:		
	☐ Domestic Manufacturer	
Select all that apply (at least one):	Importer - OPTIONAL: Provide U.S. Customs and Border	
(at least one).	☐ Protection importer identification number below ☐ Private Labeler - Provide all of the brand name(s) below	
		ı
For Importer - U.S. Customs and Border Protection importer identification number (OPTIONAL):		
For Private Labeler - Provide all of the		

2. Company Name:	
Company Address:	
Responsible Person at Company:	
Telephone Number:	
Fax Number:	
Email Address:	
1	Domestic Manufacturer
Select all that apply (at least one):	Importer - OPTIONAL: Provide U.S. Customs and Border Protection importer identification number below
	Private Labeler - Provide all of the brand name(s) below
l	Trivate Labeler Triovide all of the brand hame(s) below
For Importer - U.S. Customs and Border Protection importer identification number	
(OPTIONAL):	
For Private Labeler - Provide all of the	
brand name(s):	
•	
3. Company Name:	
Company Address:	
Responsible Person at Company: Telephone Number:	
Fax Number:	
Email Address:	
	Domestic Manufacturer
Select all that apply	Importer - OPTIONAL: Provide U.S. Customs and Border
(at least one):	Protection importer identification number below
	Private Labeler - Provide all of the brand name(s) below
For Importer - U.S. Customs and Border	
Protection importer identification number (OPTIONAL):	
(01 1101012).	
For Private Labeler - Provide all of the	
brand name(s):	
4. Company Name:	
Company Address:	
Responsible Person at Company:	
Telephone Number: Fax Number:	
Email Address:	
Zilidii Addiessi.	
	Domestic Manufacturer
Select all that apply	Importer - OPTIONAL: Provide U.S. Customs and Border
(at least one):	Protection importer identification number below
	Private Labeler - Provide all of the brand name(s) below
For Importer - U.S. Customs and Border	
Protection importer identification number	
(OPTIONAL):	
For Division Labolate Description 19 10 1	
For Private Labeler - Provide all of the brand name(s):	

5.	Company Name:		
	Company Address:		
Responsi	ible Person at Company:		
	Telephone Number:		
	Fax Number:		
	Email Address:		
Select all that		☐ Domestic Manufacturer ☐ Importer - OPTIONAL: Provide U.S. Customs and Border	
	(at least one):	Protection importer identification number below	
		☐ Private Labeler - Provide all of the brand name(s) below	
For Importer - Protection imp	U.S. Customs and Border orter identification number (OPTIONAL):		
For Private	Labeler - Provide all of the brand name(s):		
<u>Certificat</u>	<u>ion</u>		
Compliance	e Statement		
SELECT SUBI	MITTER TYPE AT THE TO	P OF THIS WORKSHEET	
	your full name to signify compliance (required):		Please enter required data
-	email address (required):		Please enter required data
Date (N	MM/DD/YYYY) (required):		Please enter required data

OMB Control Number: 1910-1400

<u>Paperwork Reduction Act Statement</u> <u>OMB Burden Disclosure Statement</u>

This data is being collected for manufacturers to certify compliance to DOE's energy conservation, water conservation, or design standards. The data you supply will be used by the Department to monitor compliance with the energy conservation, water conservation, and design standards and testing requirements for the consumer products and commercial and industrial equipment mandated by the Energy Policy and Conservation Act, as amended.

Public reporting burden for this collection of information is estimated to average 20 hours per response, including the time for reviewing instructions, searching existing data sources, gathering and maintaining the data needed, and completing and reviewing the collection of information. Send comments regarding this burden estimate or any other aspect of this collection of information, including suggestions for reducing this burden, to Office of the Chief Information Officer, Records Management Division, IM-23, Paperwork Reduction Project (1910-1400), U.S. Department of Energy, 1000 Independence Ave SW, Washington, DC, 20585-1290; and to the Office of Management and Budget (OMB), OIRA, Paperwork Reduction Project (1910-1400), Washington, DC 20503.

Notwithstanding any other provision of the law, no person is required to respond to, nor shall any person be subject to a penalty for failure to comply with a collection of information subject to the requirements of the Paperwork Reduction Act unless that collection of information displays a currently valid OMB control number.

Submission of this data is mandatory.

Class A External Power Supplies Other Than Switch-Selectable Single-Voltage External Power Supplies - Basic Model Product Type:

Version 4.3

Status of This Input Sheet No Data

Overall Status of Template No Data

Certification Report

Please enter your data in the columns shaded in gray below, using a separate line for each model.

Click on the column heading for instructions on how to complete cells in that column.

Cells highlighted in yellow includes an "Error." "Error" means that information is missing or there is an issue with the entry.

If the "Status" for a row is "Error," you can see an explanation in the columns to the right of the Status column.

Reports submitted with errors cannot be processed and will be returned for resubmission.

Line No.	Status	Manu-facturer	For Third-Party Representatives, Company Number From Certification Sheet	Brand Name(s)	Basic Model Number	Individual Model Number Covered by Basic Model	Action	Product Class	Sample Size (Number of Units Tested)	Is the Certification for this Basic Model Based on a Walver of DOE's Test Procedure Requirements?	Date of Test Procedure Waiver, if Applicable	Is the Certification based upon any Exception Relief from an Applicable Standard by DOE's Office of Hearing and Appeals?	Date of Exception Relief, if Applicable	Is this an AC-to-AC EPS that is designed to be connected to a security or life safety alarm or surveillance system component?	Average Active Mode Efficiency (%)	No-Load Mode Power Consumption (watts) (If Applicable)	Nameplate Output Power (watts)	Output Current (amps) If Missing From Nameplate
1																		
3																		
4																		
5																		
6																		
7																		
9																		
10																		
11																		
12																		
14																		
15																		
16																		
17																		
19																		
20																		
21																		
22																		
24																		
25																		
26																		
27																		
29																		
30																		
31																		
32																		
34																		
35																		
36																		
37																		
39																		
40																		
41																		
42																		
44																		
45																		
46																		
47																		
48																		
50																		
51																		
52 53																		
53																		
55																		
56																		
57 58																		
58																		
60																		
61																		
62																		
63																		
65																		
66																		
67																		
68 69																		
69																		

70 71 72 73 74				by Basic Model	Action	Product Class	Sample Size (Number of Units Tested)	this Basic Model Based on a Waiver of DOE's Test Procedure Requirements?	Date of Test Procedure Waiver, if Applicable	Is the Certification based upon any Exception Relief from an Applicable Standard by DOE's Office of Hearing and Appeals?	Date of Exception Relief, if Applicable	Is this an AC-to-AC EPS that is designed to be connected to a security or life safety alarm or surveillance system component?	Average Active Mode Efficiency (%)	Power Consumption (watts) (if Applicable)	Nameplate Output Power (watts)	Output Current (amps) If Missing From Nameplate
72 73 74																
73	+															
74																
75																
76																
77																
78																
79	_															
80																
81	_															
82																
83	_															
84																
85																
86	_															
	_															
88																
90	_															
91																
92																
93																
94																
95																
96																
97																
98																
99																
100																

The following is a description of each product class:

Product Class	Product Class Description
1	Nameplate output less than 1 watt
2	Nameplate output from 1 watt to not more than 51 watts
3	Nameplate output greater than 51 watts but not more than 250 watts

Instructions for CCMS Reporting Certification & Templates

You are currently on the Instructions sheet. Please refer to these instructions when completing the Certification and Input sheets



Use your mouse, the "Tab" key and/or arrows on your keyboard to navigate through the fillable fields in both the Certification and Input sheets. If all fields have been completed correctly, the "Status" indicators on the top of the Certification sheet and the top of the Input sheet will show "OK" in green.

- If these indicators read "Error" in red on the Certification sheet, look for an explanation in the column to the right of the entry field.

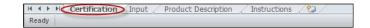
- If these indicators read "Error" in red on the Input sheet, look for explanations about incomplete/incorrect field entries by looking in the mirrored cells to

- the far right of the sheet.

Please go to https://www.regulations.doe.gov/contact-us if you have any questions about the regulations or need help with the template.

Please click on the tab for the Certification Sheet at the bottom of the page:


O Third-Party Representative



CERTIFICATION INSTRUCTIONS

Step 1 Enter the Submitter Information - required for all submissions. **Submitter Information** I am a(n) (check one only): O Domestic Manufacturer Olmporter

Submitter Information (Required for all submissions):



If you are not a Third-Party Representative, skip to the Compliance Statement (Step 3)

Enter the Third Party Representative Information

- Third Party Representatives should enter data on the companies for which they are reporting.
 Enter the number of companies for which you are reporting on this copy of the template in the box on the Certification sheet similar to the
- On each copy of the template, you may report for no more than five companies.

 If you need to report for more than five companies, complete as many separate copies of the template as are necessary.

If you are a Third-Party Representative, for how many companies on whose behalf are you certifying? (Maximum of 5)

- For each of the Companies that you are reporting on in this template, you will need to fill out a full section as shown below.

1.	Company Name:	
	Company Address:	
	Responsible Person at Company:	
	Telephone Number:	
	Fax Number:	
	Email Address:	
	Select all that apply (at least one):	Domestic Manufacturer Importer - OPTIONAL: Provide U.S. Customs and Border Protection importer identification number below Private Labeler - Provide all of the brand name(S) below
	For Importer - U.S. Customer and Border Protection importer identification number (OPTIONAL):	
	For Private Labeler - Provide all of the brand name(s):	

Compliance Statement

- The Compliance Statement will be different depending on whether you are a Domestic Manufacturer, Importer, or a Third-Party Representative
- Review the statement carefully and then, in order to signify compliance, complete the information in the spaces provided below the statement.

Type your full name to signify compliance (required):	
Enter your email address (required):	
Date (MM/DD/YYYY) required:	

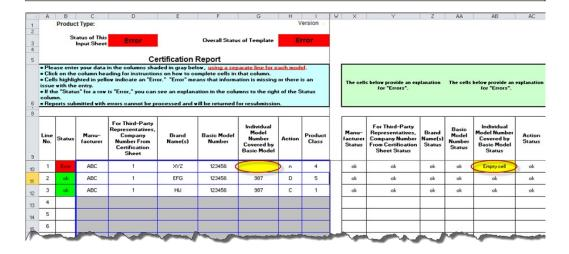
Please click on the tab for the Input Sheet at the bottom of the page:



TEMPLATE INSTRUCTIONS

Filling out the Template

- Starting on line No. 1, begin entering applicable data in each field.
- Enter a separate line of data for each individual model.
 If you need more than the number of lines available in the template, complete as many additional copies of the template as are necessary.
- At any time you may click on a column heading for a complete explanation of what to enter in each cell.
 If the status at the beginning of the line reads "Error," review your data to verify entries and check the explanation table to the right of the data entry table for a description of the error.
- Click on the Product Description tab to see a description of the product classes and to determine what number should be entered in the Product Class field for each line.



Completed template

- Lines with an "ok" status have been completed correctly. Be sure your "Overall Status of Template" and "Status of This Input Sheet" reflects "OK" status as expected.
- Save the template to a local drive for safekeeping. You will upload this template later to DOE via the CCMS application.

