# Product Type: Commercial Electric Storage Water Heaters

Version 4.3

	Obstance of This Countil and the Obstance	No Data
	Status of This Certification Sheet	No Data
	Overall Status of Template	No Data
Submitter Information		
I am a(n) (check one only):  Domestic		
O Domestic Manufacturer		
O Importer		Please enter required data
O Third-Party Representative		
The third-party representative inclunot import and are submitting on be	ides industry organizations submitting on behalf of their members, foreign manufacturers who do ehalf of their importers, private labelers submitting on behalf of an importer or domestic organizations submitting on behalf of a manufacturer, etc.	
Submitter Information (Required f	or all submissions):	
Company Name:		Please enter required data
Company Address:		Please enter required data
Contact Name:		Please enter required data
Contact Telephone Number: Contact Fax Number:		Please enter required data
Contact Fax Number:		Please enter required data  Please enter required data
For importers, the U.S. Customs and Border Protection importer		Trease effet required data
identification number (OPTIONAL):		
		l
Third Party-Renresentativ	res (If Submitter is not a Third-Party Representative, skip t	o Certification
If the submitter is a third-party rep	presentative, provide the following information on <u>each</u> company on whose b nal template if you are certifying on behalf of more than five companies.	
		1
If you are a Third-Party Representative, for how many companies on whose behalf are you certifying? (Maximum of 5)		
		•
1. Company Name:		
Company Address:		
Responsible Person at Company:		
Telephone Number:		
Fax Number: Email Address:		
Email Address:		
	☐ Domestic Manufacturer	
Select all that apply	Importer - OPTIONAL: Provide U.S. Customs and Border	
(at least one):	☐ Protection importer identification number below ☐ Private Labeler - Provide all of the brand name(s) below	
For Importer - U.S. Customs and Border Protection importer identification number (OPTIONAL):		
For Private Labeler - Provide all of the		· [
brand name(s):		
		-
2 Company Namo		1

Company Address:	
Responsible Person at Company:	
Telephone Number:	
Fax Number:	
Email Address:	
Select all that apply (at least one):	□ Domestic Manufacturer □ Importer - OPTIONAL: Provide U.S. Customs and Border Protection importer identification number below □ Private Labeler - Provide all of the brand name(s) below
For Importer - U.S. Customs and Border Protection importer identification number (OPTIONAL):	
For Private Labeler - Provide all of the brand name(s):	
3. Company Name:	
Company Address:	
Responsible Person at Company:	
Telephone Number:	
Fax Number:	
Email Address:	
Select all that apply (at least one):	☐ Domestic Manufacturer ☐ Importer - OPTIONAL: Provide U.S. Customs and Border Protection importer identification number below ☐ Private Labeler - Provide all of the brand name(s) below
For Importer - U.S. Customs and Border Protection importer identification number (OPTIONAL):	
For Private Labeler - Provide all of the brand name(s):	
4. Company Name:	
Company Address:	
Responsible Person at Company:	
Telephone Number:	
Fax Number:	
Email Address:	
Select all that apply (at least one):	☐ Domestic Manufacturer ☐ Importer - OPTIONAL: Provide U.S. Customs and Border Protection importer identification number below ☐ Private Labeler - Provide all of the brand name(s) below
For Importer - U.S. Customs and Border Protection importer identification number (OPTIONAL):	
For Private Labeler - Provide all of the brand name(s):	
5. Company Name:	7

Company Address:		
Responsible Person at Company:		
Telephone Number: Fax Number:		
Email Address:		
Enan Address.		
	☐ Domestic Manufacturer	
Select all that apply (at least one):	Importer - OPTIONAL: Provide U.S. Customs and Border Protection importer identification number below	
	☐ Private Labeler - Provide all of the brand name(s) below	
For Importer - U.S. Customs and Border Protection importer identification number (OPTIONAL):		
For Private Labeler - Provide all of the brand name(s):		
Certification Compliance Statement		
SELECT SUBMITTER TYPE AT THE TO	P OF THIS WORKSHEET	
Type your full name to signify compliance (required):		Please enter required data
Enter your email address (required):		Please enter required data
Date (MM/DD/YYYY) (required):		Please enter required data

OMB Control Number: 1910-1400

## Paperwork Reduction Act Statement OMB Burden Disclosure Statement

This data is being collected for manufacturers to certify compliance to DOE's energy conservation, water conservation, or design standards. The data you supply will be used by the Department to monitor compliance with the energy conservation, water conservation, and design standards and testing requirements for the consumer products and commercial and industrial equipment mandated by the Energy Policy and Conservation Act, as amended.

Public reporting burden for this collection of information is estimated to average 20 hours per response, including the time for reviewing instructions, searching existing data sources, gathering and maintaining the data needed, and completing and reviewing the collection of information. Send comments regarding this burden estimate or any other aspect of this collection of information, including suggestions for reducing this burden, to Office of the Chief Information Officer, Records Management Division, IM-23, Paperwork Reduction Project (1910-1400), U.S. Department of Energy, 1000 Independence Ave SW, Washington, DC, 20585-1290; and to the Office of Management and Budget (OMB), OIRA, Paperwork Reduction Project (1910-1400), Washington, DC 20503.

Notwithstanding any other provision of the law, no person is required to respond to, nor shall any person be subject to a penalty for failure to comply with a collection of information subject to the requirements of the Paperwork Reduction Act unless that collection of information displays a currently valid OMB control number.

Submission of this data is mandatory.

Version 4.3

Status of This Input Sheet No Data

Overall Status of Template

No Data

## Certification Report

Click Cells	on the co highlighte "Status" !	lumn heading f ed in yellow ind for a row is "En	to complete cells or" means that info eplanation in the co	in that column. rmation is missing dumns to the right	or there is an issue with the entry.	
					Enter Information in Only One of the	

						Enter Information	in Only One of the in Each Row										Danasha			
Line No.	Status	Manu-facturer	For Third-Party Representatives, Company Number From Certification Sheet	Brand Name(s)	Basic Model				Product Class	Sample Size (Number of	Is the Certification for this Basic Model Based on a Waiver of DOE's Test Procedure Requirements?	Date of Test Procedure Waiver, if Applicable	Is the Certification based upon any Exception Relief from an Applicable Standard by DOE's Office of Hearing and Appeals?	Date of Exception Relief, if Applicable	Is Certification Based on the use of an Alternative Efficiency Determination Method (AEDM)?	Name of AEDM (If Applicable)	Does the Manufacturer Elect the Witness Test Option for Verification Testing? (If Applicable)	Maximum Standby Loss (%/hour)	Measured Storage Volume (gal)	Supplemental Testing Instructions PDF Filename (Optional)
No.	Status	mano-ractorer	From Certification Sheet	Diana Nanc(s)	Number	Individual Model Number Covered by Basic Model	Private Model Number Covered by Basic Model	Action	Class	Units Tested)	of DOE's Test Procedure Requirements?	Waiver, if Applicable	Standard by DOE's Office of Hearing and Appeals?	Relief, if Applicable	Efficiency Determination Method (AEDM)?	(If Applicable)	Verification Testing? (If	(%hour)	(gal)	Instructions PDF Filename (Optional)
						,	7										<b>Аррисавіе</b> )			
2																				
3																				
4																				
5																				
7																				
8																				
9																				
10																				
12																				
13																				
14																				
16																				
17																				
18																				
19 20																				
21																				
22																				
23																				
24 25																				
26																				
27																				
28																				
30																				
31																				
32																				
33																				
34 35																				
36																				
37																				
38																				
40																				
41																				
42																				
43																				
45																				
46																				
47																				
48																				
50																				
51																				
52 53																				
53																				
55																				
56																				
57 58																				
58 59																				
60																				
60 61 62 63																				
63																				
64																				
65 66 67 68																				
66																				
68																				
69 70																				
70																				
71																				
73																				
74																				
73 74 75 76																				
76																				
77 78 79 80 81																				
79																				
80																				
P 81	1																			

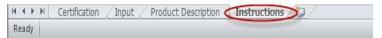
Line No.	Status	Manu-facturer	Representatives, Company Number From Certification Sheet	Brand Name(s)	Basic Model Number	Individual Model Number Covered by Basic Model	Private Model Number Covered by Basic Model	Action	Product Class	Sample Size (Number of Units Tested)	for this Basic Model Based on a Waiver of DOE's Test Procedure Requirements?	Date of Test Procedure Waiver, if Applicable	upon any Exception Relief from an Applicable Standard by DOE's Office of Hearing and Appeals?	Date of Exception Relief, if Applicable	Based on the use of an Alternative Efficiency Determination Method (AEDM)?	Name of AEDM (If Applicable)	Elect the Witness Test Option for Verification Testing? (If Applicable)	Maximum Standby Loss (%/hour)	Measured Storage Volume (gal)	Supplemental Testing Instructions PDF Filename (Optional)
82																				
83																				
84																				
85																				
86																				
87																				
88																				
89																				
90																				
91																				
92																				
93																				
94																				
95																				
96																				
97																				
98																				
99																				
100																				

## The following is a description of each product class:

Product Class	Product Class Description
1	Commercial Electric Storage Water Heaters (all sizes)

### Instructions for CCMS Reporting Certification & Templates

You are currently on the Instructions sheet. Please refer to these instructions when completing the Certification and Input sheets



Use your mouse, the "Tab" key and/or arrows on your keyboard to navigate through the fillable fields in both the Certification and Input sheets. If all fields have been completed correctly, the "Status" indicators on the top of the Certification sheet and the top of the Input sheet will show "OK" in green.

- If these indicators read "Error" in red on the Certification sheet, look for an explanation in the column to the right of the entry field.

- If these indicators read "Error" in red on the Input sheet, look for explanations about incomplete/incorrect field entries by looking in the mirrored cells to

- the far right of the sheet.

Please go to https://www.regulations.doe.gov/contact-us if you have any questions about the regulations or need help with the template.

### Please click on the tab for the Certification Sheet at the bottom of the page:



## **CERTIFICATION INSTRUCTIONS** Enter the Submitter Information - required for all submissions. Step 1 **Submitter Information** I am a(n) (check one only): O Domestic Manufacturer Olmporter OThird-Party Representative Submitter Information (Required for all submissions): Company Name Company Address **Contact Name** Contact Telephone Number Contact Fax Number Contact email Address For importers, the U.S. Customs and Border Protection importer identification number (OPTIONAL): If you are not a Third-Party Representative, skip to the Compliance Statement (Step 3) Step 2 **Enter the Third Party Representative Information** Third Party Representatives should enter data on the companies for which they are reporting Enter the number of companies for which you are reporting on this copy of the template in the box on the Certification sheet similar to the one shown below. - On each copy of the template, you may report for no more than five companies. - If you need to report for more than five companies, complete as many separate copies of the template as are necessary.

If you are a Third-Party Representative, for how many companies on whose behalf are you certifying? (Maximum of 5)

- For each of the Companies that you are reporting on in this template, you will need to fill out a full section as shown below.

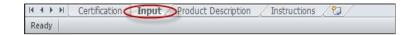
 Company Name:	
Company Address:	
Responsible Person at Company:	
Telephone Number:	
Fax Number:	
Email Address:	
Select all that apply (at least one):	□ Domestic Manufacturer     │ Importer - OPTIONAL: Provide U.S. Customs and Border Protection importer     │ identification number below     │ Private Labeler - Provide all of the brand name(S) below
For Importer - U.S. Customer and Border Protection importer identification number (OPTIONAL):	
For Private Labeler - Provide all of the brand name(s):	

- The Compliance Statement will be different depending on whether you are a Domestic Manufacturer, Importer, or a Third-Party Representative.

- Review the statement carefully and then, in order to signify compliance, complete the information in the spaces provided below the statement.

Type your full name to signify compliance (required):	
Enter your email address (required):	
Date (MM/DD/YYYY) required:	

### Please click on the tab for the Input Sheet at the bottom of the page:



### TEMPLATE INSTRUCTIONS

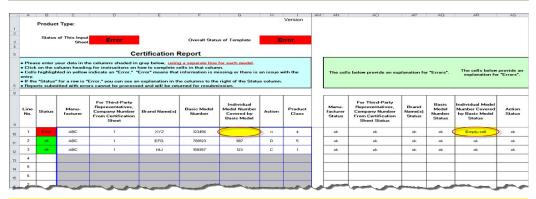
### Step 1 Filling out the Template

- Starting on line No. 1, begin entering applicable data in each field. Enter a separate line of data for each individual model.

- If you need more than the number of lines available in the template, complete as many additional copies of the template as are necessary.

  At any time you may click on a column heading for a complete explanation of what to enter in each cell.

  If the status at the beginning of the line reads "Error," review your data to verify entries and check the explanation table to the right of the data entry table for a description of the error.
- If applicable, click on the Product Description tab to see a description of the product classes and to determine what number should be entered in the Product Class field for each line.



"OK" status as expected.

- Save the template to a local drive for safekeeping. You will upload this template later to DOE via the CCMS application.

