GRAPE PRODUCTION AND DISPOSITION INQUIRY - DECEMBER 2013

OMB No. 0535-0039 Approval Expires: 6/30/2013 Project Code: xxx QID: xxxxxx SMetaKey: xxxx





NATIONAL AGRICULTURAL STATISTICS SERVICE

U.S. Department of Agriculture NOC Division 9700 Page Avenue, Suite 400 St. Louis, MO 63132-1547 Phone: 1-888-424-7828 FAX: 314-595-9990 nass@nass.usda.gov

Please make corrections to name, address and ZIP Code, if necessary.

Information requested in this survey is used to prepare estimates of selected agricultural commodities. Under Title 7 of the U.S. Code and CIPSEA (Public Law 107-347), facts about your operation are kept **confidential** and used only for statistical purposes in combination with similar reports from other producers. Response is **voluntary**.

According to the Paperwork Reduction Act of 1995, an agency may not conduct or sponsor, and a person is not required to respond to, a collection of information unless it displays a valid OMB control number. The valid OMB control number for this information collection is 0535-0039. The time required to complete this information collection is estimated to average 20 minutes per response, including the time for reviewing instructions, searching existing data sources, gathering and maintaining the data needed, and completing and reviewing the collection of information.

1. Please answer the following question(s) for the operation name on the label. Include all grape acreage grown by this operation and any open market purchases.

a.	Will this operation grow any Raisin Type Grapes this year 2013?	P Yes (Go to Section 1) No (Continue)	
b.	Will this operation grow any Table Type Grapes this year 2013?	Yes (Go to Section 2) No (Continue)	
c.	Will this operation grow any Wine Type Grapes this year 2013?	Yes (Go to Section 3) No (Continue)	
d.	Will this operation grow any Juice Type Grapes this year 2013?	Yes (Go to Section 4) No (Continue)	
e.	Will this operation grow any Concord Grapes this year 2013?	☐ Yes (Go to Section 5) ☐ No (Continue)	
f.	Will this operation grow any Niagara Grapes this year 2013?	☐ Yes (Go to Section 6) ☐ No (Go to Section	7)

SECTION 1 – RAISIN TYPE GRAPES

1. Did this operation have any raisin type grape vines in 2013?

 $_{1}$ \Box Yes – Continue $_{3}$ \Box No – Go to Section 2

Report for the vineyards you operated or managed in 2013.

(**Include** vineyards rented or leased from others. **Exclude** those rented or leased to someone else.)

- Quantity of raisin type grapes harvested for all purposes during 2013? (Include those harvested but not used).....
- 3. Of the total quantity reported in item 2, how many were:
 - a. sold for fresh market as:
 - (i) FOB sales of packed fruit? (Include fruit packed by you and sales through co-ops.).
 (ii) local calca at readaids stands, misk your and at her direct.
 - (ii) local sales at roadside stands, pick-your own, and other direct sales to consumers?.....
 - (iii) bulk sales to packers or truckers? (**Include** vineyard run.).
 - b. sold for commercial processing (canning, wine, jam, jelly, etc.). . . .
 - c. used to make processed items for sale by this operation?.....
 d. used in your household or given away to friends, hired workers, etc.?....
 e. harvested but not sold because of poor quality, marketing restrictions, or other reasons?.....

NOTE. Total of quantities in item 3a through 3e should equal item 2

4. Quantity of mature raisin type grapes not harvested because of weather conditions, insect or disease damage, labor shortages, low prices, or other economic reasons.....

5. How many **total acres** of raisin type grape vines were on this operation during 2013?.....

6. Of the (item 5) total acres of raisin type grape vines, how many were **harvested** during 2013?

Quantity Tons	Average Price Dollars per Ton
•	Price at local shipping point after deducting packing and marketing charges
•	xxxx \$
•	\$ xxxx

\$

\$

•

•

٠

хххх

xxxx

xxxx

XXXX

XXXX

хххх

хххх

хххх

хххх

=

+

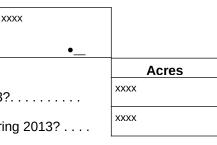
+

+

+

+

+



2

	Code	
хххх		

3

SECTION 2 – TABLE TYPE GRAPES

1. Did this operation have any table type grape vines in 2013?

Report for the vineyards you operated or managed in 2013.

 $_{1}$ **Yes** – Continue $_{3}$ **No** – Go to Section 3

(Include vineyards rented or leased from others. Exclude those rented or leased to someone else.) Quantity of table type grapes harvested for all purposes 2. during 2013, including those harvested but not used..... = 3. Of the total quantity reported in item 2, how many were: a. sold for fresh market as: (i) FOB sales of packed fruit? (Include fruit packed + (ii) local sales at roadside stands, pick-your own, and other direct sales to consumers?..... (iii) bulk sales to packers or truckers? (Include vineyard run.). . . . sold for commercial processing (canning, wine, jam, b. jelly, etc.). . . . used to make processed items for sale by this C. operation?.... d. used in your household or given away to friends, hired workers. etc.?.... + e. harvested but not sold because of poor quality, marketing restrictions, or other reasons?.....

NOTE: Total of quantities in item 3a through 3e should

4. Quantity of mature table type grapes not harvested because of weather conditions, insect or disease damage, labor shortages, low prices, or other economic reasons.....

	Quantity Tons	Average Price Dollars per Ton
=	xxxx	Price at local shipping point after deducting packing and marketing charges
+	xxxx	\$ \$
+	xxxx	\$ \$
+	•	\$ •
+	•	\$ <u>•</u>
+	•	
+	•	
+	•	

xxxx •___

5. How many total acres of table type grape vines were on this operation during 2013?

6. Of the (item 5) total acres of table type grape vines, how many were **harvested** during 2013?.....

Code

хххх

Acres

XXXX

XXXX

SECTION 3 – WINE TYPE GRAPES

1.	Did this operation have any wine type grape vines in 2013?
----	--

 $_1$ \Box Yes – Continue $_3$ \Box No – Go to Section 4

Report for the vineyards you operated or managed in 2013. (Include vineyards rented or leased from others. Exclude those rented or

leased to someone else.)

- 2. Quantity of wine type grapes harvested for all purposes during 2013, including those harvested but not used....
- 3. Of the total quantity reported in item 2, how many were:
 - a. sold for fresh market as:

	(i)	FOB sales of packed fruit? (Include fruit packed by you and sales through co-ops.)
	(ii)	local sales at roadside stands, pick-your own, and other direct sales to consumers?
	(iii)	bulk sales to packers or truckers? (Include vineyard run.)
b.	sol	d for commercial processing (canning, wine, jam, jelly, etc.)

- c. used to make processed items for sale by this operation?.....
- d. used in your household or given away to friends, hired workers, etc.?.e. harvested but not sold because of poor quality, marketing
- restrictions, or other reasons?....

NOTE: Total of quantities in item 3a through 3e should equal item 2.

4. Quantity of mature wine type grapes not harvested because of weather conditions, insect or disease damage, labor shortages, low prices, or other economic reasons.....

5. How many **total acres** of wine type grape vines were on this operation during 2013?

6. Of the (item 5) total acres of wine type grape vines, how many were **harvested** during 2013?....

	Code	
ххх		

Quantity Tons	Average Price Dollars per Ton
xxxx	Price at local shipping point after deducting packing and marketing charges
xxxx •	\$
xxxx •	xxxx \$
xxxx	xxxx \$
xxxx •	xxxx \$
xxxx	
xxxx •	_
xxxx	

=

+

XXXX	
•	
	Acres
13?	хххх
uring 2013?	хххх

SECTION 4 – JUICE TYPE GRAPES

- 1. Did this operation have any juice type grape vines in 2013?
- $_{1}$ **Yes** Continue $_{3}$ **No** Go to Section 5

Report for the vineyards you operated or managed in 2013. (Include vineyards rented or leased from others. Exclude those rented or leased to someone else.)

- 2. Quantity of juice type grapes harvested for all purposes during 2013, including those harvested but not used.....
- 3. Of the total quantity reported in item 2, how many were:
 - a. sold for fresh market as:
 - (i) FOB sales of packed fruit? (**Include** fruit packed by you and sales through co-ops.).....
 - (ii) local sales at roadside stands, pick-your own, and other direct sales to consumers?.....
 - (iii) bulk sales to packers or truckers? (**Include** vineyard run.)....
 - b. sold for commercial processing (canning, wine, jam, jelly, etc.)....
 c. used to make processed items for sale by this operation?.....
 d. used in your household or given away to friends, hired workers, etc.?....
 e. harvested but not sold because of poor quality, marketing restrictions, or other reasons?....
 - **NOTE:** Total of quantities in item 3a through 3e should equal item 2.
- 4. Quantity of mature juice type grapes not harvested because of weather conditions, insect or disease damage, labor shortages, low prices, or other economic reasons.....
- 5. How many total acres of juice type grape vines were on this operation during 2013?

6. Of the (item 5) total acres of juice type grape vines, how many were harvested during 2013?....


Code

	l antity Fons		ige Price s per Ton	
xxxx	•	shipp after c pack ma	Price at local shipping point after deducting packing and marketing charges	
хххх	•	xxxx \$	•	
хххх	•	xxxx \$	•	
хххх	•	xxxx \$	•	
хххх	•	xxxx \$	•	
XXXX	•			
хххх	•			
хххх	•			

=

+

+



|--|

XXXX

XXXX

SECTION 5- CONCORD GRAPES

1. Did this operation have any Concord grape vines in 2013?

 $_{1}$ **Yes** – Continue $_{3}$ **No** – Go to Section 6

Report for the vineyards you operated or managed in 2013.

(**Include** vineyards rented or leased from others. **Exclude** those rented or leased to someone else.)

- Quantity of Concord grapes harvested for all purposes during 2013? (Include those harvested but not used).....
- 3. Of the total quantity reported in item 2, how many were:
 - a. sold for fresh market as:
 - (i) FOB sales of packed fruit? (**Include** fruit packed by you and sales through co-ops.)....
 - (ii) local sales at roadside stands, pick-your own, and other direct sales to consumers?.....
 - (iii) bulk sales to packers or truckers? (**Include** vineyard run.).
 - b. sold for commercial processing (canning, wine, jam, jelly, etc.)....
 - c. used to make processed items for sale by this operation?.....
 d. used in your household or given away to friends, hired workers, etc.?.
 e. harvested but not sold because of poor quality, marketing
 - restrictions, or other reasons?.....
- 4. Quantity of mature Concord grapes not harvested because of weather conditions, insect or disease damage, labor shortages, low prices, or other economic reasons.....
- 5. How many **total acres** of Concord grape vines were on this operation during 2013?....
- 6. Of the (item 5) total acres of Concord grape vines, how many were harvested during 2013?

SECTION 6 – NIAGARA GRAPES

1. Did this operation have any Niagara grape vines in 2013?

 $_{1}$ **Yes** – Continue $_{3}$ **No** – Go to Section 7

Report for the vineyards you operated or managed in 2013.

(**Include** vineyards rented or leased from others. **Exclude** those rented or leased to someone else.)

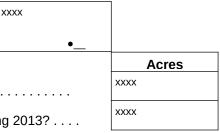
- 2. Quantity of Niagara grapes harvested for all purposes during 2013, including those harvested but not used.....
- 3. Of the total quantity reported in item 2, how many were:

Code		
хххх		

Quantity Tons	Average Price Dollars per Ton
xxxx	Price at local shipping point after deducting packing and marketing charges
xxxx	\$
xxxx	xxxx \$
xxxx	xxxx \$ •
xxxx	\$ •
××××	
xxxx	
xxxx	

=

+



	Code	
XXX		



7

	a.	sold for fresh market as:			
		(i) FOB sales of packed fruit? (Include fruit packed by you and sales through co-ops.)+	xxxx		
		(ii) local sales at roadside stands, pick-your own, and other direct sales to consumers?+	xxxx		
		(iii) bulk sales to packers or truckers? (Include vineyard run.) +	××××		
	b.	sold for commercial processing (canning, wine, jam, jelly, etc.) +	××××		
	c.	used to make processed items for sale by this operation?	•		
	d.	used in your household or given away to friends, hired workers, etc.?+	xxxx		
	e.	harvested but not sold because of poor quality, marketing restrictions, or other reasons?+	xxxx		
	NC	TE: Total of quantities in item 3a through 3e should equal item 2.			
4.		antity of mature Niagara grapes not harvested because of weather nditions, insect or disease damage, labor shortages, low prices, or	xxxx		
	oth	er economic reasons	•		
5.	Ho	w many total acres of Niagara grape vines were on this operation during 2013?	2		
6.	Of the (item 5) total acres of Niagara grape vines, how many were harvested during 2013?				
4.	cor	antity of mature Niagara grapes not harvested because of weather nditions, insect or disease damage, labor shortages, low prices, or	xxxx		
	oth	er economic reasons	•		
5.	Ho	w many total acres of Niagara grape vines were on this operation during 2013?	>		
э.	110	Thany total across of Magara grape white were on this operation during 2010			

5.

6.

6. Of the (item 5) total acres of Niagara grape vines, how many were **harvested** during 2013?....

Acres

XXXX

хххх

xxxx

packing and marketing

٠

•

٠

•

\$

XXXX \$

xxxx \$

xxxx \$

SECTION 7 – COMMENTS

099 Would you rather have a brief summary mailed to you at a later date? Yes = 1 No = 39911 9910 MM DD YΥ Respondent Name: Phone: () OFFICE USE ONLY Respondent Mode Enum. Eval. Change Office Use for POID Response 1-Comp 9901 1-Op/Mgr 9902 1-Mail 9903 098 100 785 789 2-R 3-Inac 2-Sp 2-Tel 3-Acct/Bkpr 3-Face-to-Face 4-Office Hold 4-Partner 4-CATI 5-R – Est 9-Oth 5-Web 6-Inac – Est 6-E-mail R. Unit **Optional Use** 7-Off Hold – Est 7-Fax 8-Known Zero 8-CAPI 921 407 408 9906 9916 19-Other S/E Name

Survey Results: To receive the complete results of this survey on the release date, go to http://www.nass.usda.gov/results