2018 Census Test Group Quarters Operation

Help Telephone: 1-800-528-3049 (8:00 a.m. - 4:45 p.m. ET/M-F)

Welcome to the Group Quarters (eResponse) 2018 Census Test.

Your responses to the 2018 Census Test will assist us in our planning efforts to enumerate Group Quarters (GQ) facilities for the 2020 Census.

If you have questions regarding the 2018 Census test, please email <u>dcmd.group.quarters@census.gov</u> or call 301-763-9333.

Thank you for your participation.

Login

- Login by entering the user ID given to you in the Census letter and press the 'Login' button.
- User Id is case sensitive.

User Id:

Please note: sessions will expire (requiring you to log back in) after 15 minutes of inactivity. No data will be lost.

	U.S. Census Bureau Not	ice and Consent Warning	
	Jnited States Government computer netwo nsus Bureau for statistical purposes and to this system, and how your privacy is prot http://www.census.gov/about/po	o improve the website. If you want to k	now more about the use of
lawful government po identify unauthorized	cates your consent to collection, monitorir urpose. So that our website remains safe a attempts to access, upload, change inform puter network for unauthorized purposes is imprisonment (PUI	nd available for its intended use, netwo ation, or otherwise cause damage to th	ork traffic is monitored to be web service. Use of the
den Statement	Accessibility	Privacy	Security

2018 Census Test Group Quarters Operation

Help Telephone: 1-800-528-3049 (8:00 a.m. - 4:45 p.m. ET/M-F)

Welcome to the Group Quarters (eResponse) 2018 Census Test.

Your responses to the 2018 Census Test will assist us in our planning efforts to enumerate Group Quarters (GQ) facilities for the 2020 Census.

If you have questions regarding the 2018 Census test, please email <u>dcmd.group.quarters@census.gov</u> or call 301-763-9333.

Thank you for your participation.

Login

• Login by entering the user ID given to you in the Census letter and press the 'Login' button.

• User Id is case sensitive.

User Id:

Enter the 6-digit PIN we gave you the last time you entered the survey.

PIN:

Click here if you do not know your PIN.

Please note: sessions will expire (requiring you to log back in) after 15 minutes of inactivity. No data will be lost.

U.S. Census Bureau Notice and Consent Warning

You are accessing a United States Government computer network. Any information you enter into this system is confidential. It may be used by the Census Bureau for statistical purposes and to improve the website. If you want to know more about the use of this system, and how your privacy is protected, visit our online privacy webpage at http://www.census.gov/about/policies/privacy/privacy-policy.html.

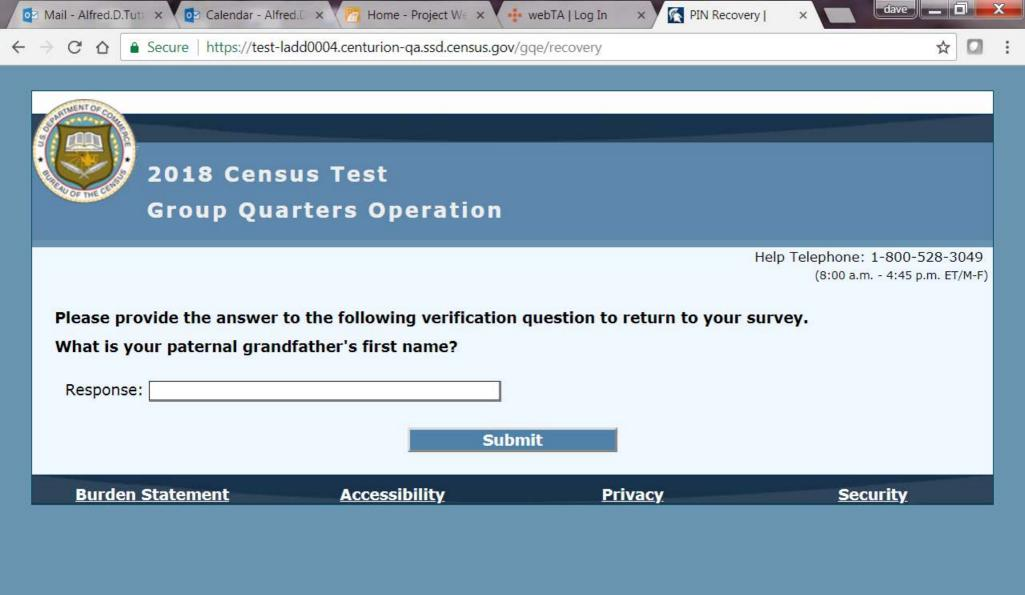
Use of this system indicates your consent to collection, monitoring, recording, and use of the information that you provide for any lawful government purpose. So that our website remains safe and available for its intended use, network traffic is monitored to identify unauthorized attempts to access, upload, change information, or otherwise cause damage to the web service. Use of the government computer network for unauthorized purposes is a violation of Federal law and can be punished with fines or imprisonment (PUBLIC LAW 99-474).

Burden Statement

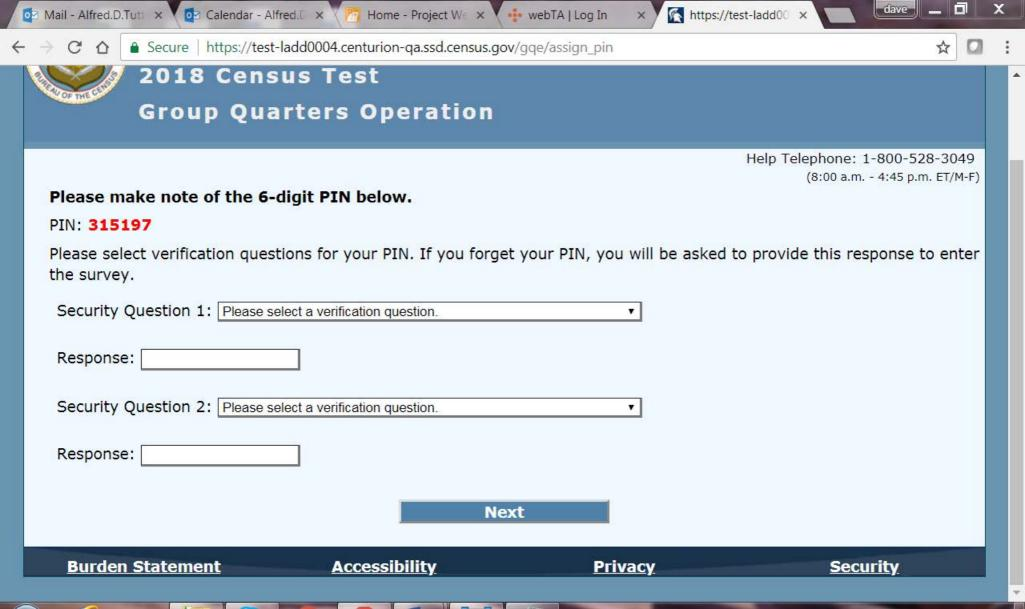
Accessibility

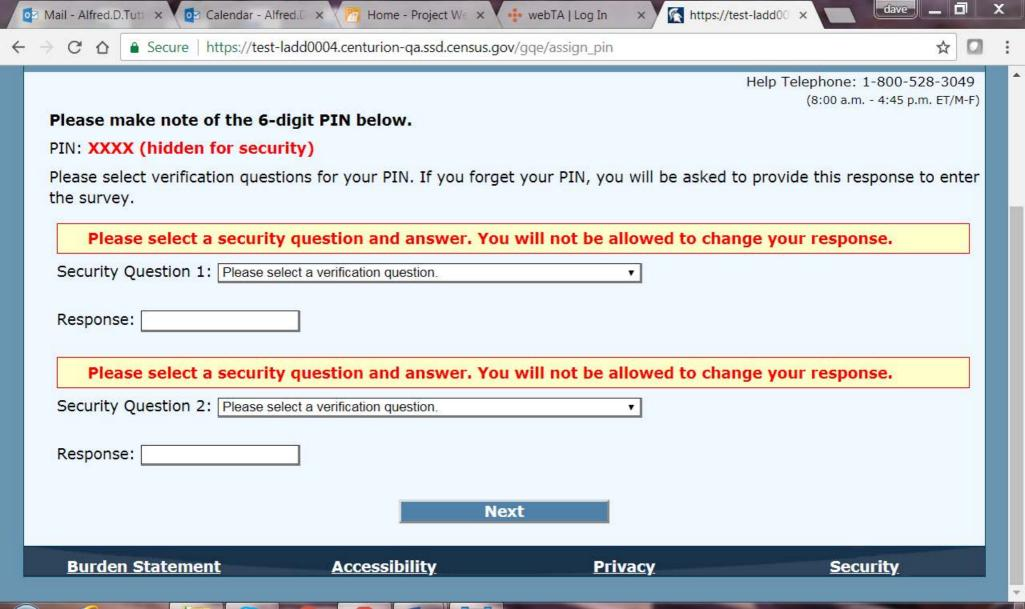
<u>Privacy</u>

<u>Security</u>

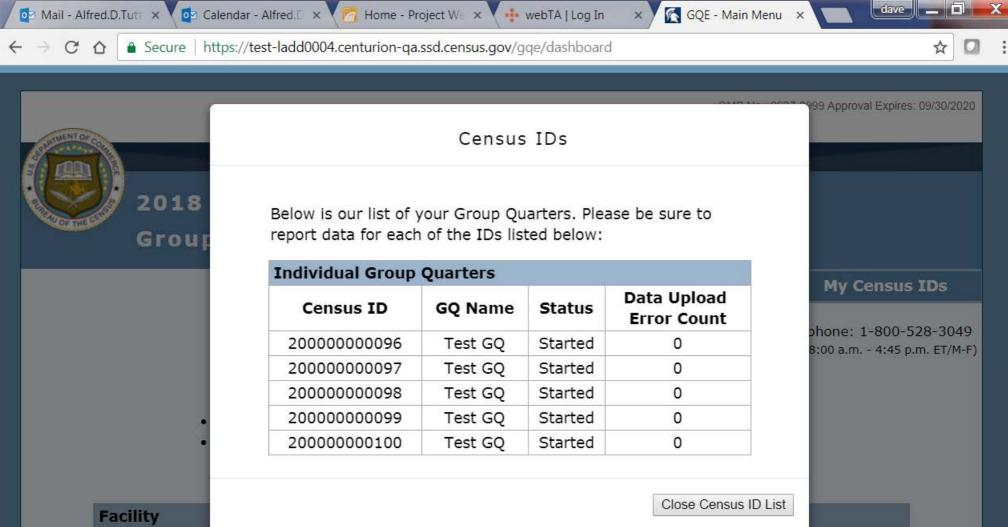








				Logout	My Census I I Help Telephone: 1-800-
 Start reporting data by clicking the 'Start' button below. To See a list of your Group Quarters, click the 'My Census IDs' link in the upper right hand corner on any screen. Please download Instruction Manual before continuing. Facility Action Overall Status Point of Contact Instructions Continue Started Instructions Individual Group Quarters Started Data Upload Error Count					(8:00 a.m 4:45 p
 To See a list of your Group Quarters, click the 'My Census IDs' link in the upper right hand corner on any screen. Please download Instruction Manual before continuing. Facility Action Overall Status Point of Contact Instructions Continue Started Y Individual Group Quarters Started Y Census ID GQ Name Status Data Upload Error Count 20000000096 Test GQ Started 0 20000000098 Test GQ Started 0 20000000099 Test GQ Started 0			Main Menu	1	
ActionOverall StatusPoint of ContactInstructionsContinueStarted Individual Group QuartersIndividual Group QuartersCensus IDGQ NameStatusData Uploat Error Count20000000096Test GQStarted020000000097Test GQStarted020000000098Test GQStarted020000000099Test GQStarted020000000099Test GQStarted020000000099Test GQStarted0	 To See a list of y screen. Please download 	our Group Quarters, click th	ne 'My Census IDs	' link in the upper right har	nd corner on any
ContinueStartedTIndividual Group QuartersCensus IDGQ NameStatusData Upload Error Count20000000096Test GQStarted020000000097Test GQStarted020000000098Test GQStarted020000000099Test GQStarted020000000099Test GQStarted0					· · ·
Individual Group QuartersCensus IDGQ NameStatusData Upload Error Count20000000096Test GQStarted020000000097Test GQStarted020000000098Test GQStarted020000000099Test GQStarted0			P	oint of Contact	Instructions
Census IDGQ NameStatusData Upload Error Count20000000096Test GQStarted020000000097Test GQStarted020000000098Test GQStarted020000000099Test GQStarted0	Continue	Started			7
2000000096 Test GQ Started 0 20000000097 Test GQ Started 0 20000000098 Test GQ Started 0 20000000099 Test GQ Started 0	Individual Group Quarters				
20000000097 Test GQ Started 0 20000000098 Test GQ Started 0 20000000099 Test GQ Started 0	Census ID	GQ Name	Status	Data Uploa	ad Error Count
2000000098 Test GQ Started 0 20000000099 Test GQ Started 0	2000000096	Test GQ	Started		0
20000000099 Test GQ Started 0	2000000097	Test GQ	Started		0
	2000000098	Test GQ	Started		0
20000000100 Test GQ Started 0	2000000099		Started		0
	20000000100	Test GQ	Started		0
Burden Statement Accessibility Privacy Security		web site.	le Document Format		need the <u>Adobe® Reader</u> , which is <u>Security</u>



 Action
 Overall Status
 Point of Contact
 Instructions

 Continue
 Started
 Image: St

2018 Census Test Group Quarters Ope	ration		
	L	ogout	My Census IDs
			Help Telephone: 1-800-52 (8:00 a.m 4:45 p.n
Control Co			
lease review the contact information for the grou	up quarters and supply any necessary co	rrections:	
Name:			
Title:			
Phone:			
Email:			

Burden Statement Accessibility Privacy Security

2018 Cen Group Qu	sus Test arters Operation		
		Logout	My Census IDs
			Help Telephone: 1-800-528-3049 (8:00 a.m 4:45 p.m. ET/M-F)
Export Wizard			
	Census Template' pr directly into the ten		enter the
DO NOT SUBMIT T	HE FOLLOWING:		
 Personal Social Security Information not requeste Domestic violence shelte 	ed by the Census Bureau		
Please Note:			
 Please verify your compl 	pted using the provided Census eted Census Template before subm quired on both tabs of the uploade I be validated.	itting.	
	Sample Template Down	lload Census Template	
	Previous Return to	Main Menu Next	
Burden Statement	<u>Accessibility</u>	Privacy	<u>Security</u>

2018 Cens	sus Test			
Group Qua	arters Operation			
			Logout	My Census IDs
				Help Telephone: 1-800-528-3049 (8:00 a.m 4:45 p.m. ET/M-F
Import Wizard				
Select the file you want to upClick the "Upload File" button			elow.	
	nat you have included data f s and on the 'My Census IDs		Group Quarters lis	ted in your
Select File to	Upload			
	no file selected			
No files have been uploaded.	Previous Return to Main Menu	1		
Burden Statement	<u>Accessibility</u>		Privacy	<u>Security</u>

Group Qua	arters Operation		
		Logout	My Census IDs
			Help Telephone: 1-800-528-3049 (8:00 a.m 4:45 p.m. ET/M-f
No file was entered to upload	l.		
mport Wizard			
Select the file you want to upClick the "Upload File" buttor	search for the file you want to upload bload. h to start the uploading process. aded successfully the file name will ap		
	nat you have included dat s and on the 'My Census I	a for each Group Quarters Ds' list.	is listed in your
Select File to) Upload		
	no file selected		
No files have been uploaded.			
	Previous Return to Main M	enu	

		Logo	out	My Census IDs
			Help	o Telephone: 1-800-528 (8:00 a.m 4:45 p.m.
ile Uploaded.				
				Print error
	SUBMIS	SION PENDING		
Your Census Bureau template	appears to be missing some rec	uired information. Please:		
1. Print/save the required cha				
	Jes to your Census Bureau temp			
	red this message in error, please			-
Population Count on GQ_N	lame sheet for Census ID 20000		les in the spread	sneet.
mport Wizard				
 Click the "Upload File" button Once your file has been uploa 	ded successfully the file name will a	appear in the box below.		
	at you have included da and on the 'My Census		ters listed ir	ו your
Select File to	Upload			
	no file selected			
	Filename	Date	Status	Action
1A-GQ-Template	Filename e-2018upload_test_1.xlsx	Date 05-29-2018 10:28:23 AM	Status UPLOADED	Action delete
1A-GQ-Template				
1A-GQ-Template	e-2018upload_test_1.xlsx	05-29-2018 10:28:23 AM		
1A-GQ-Template	e-2018upload_test_1.xlsx	05-29-2018 10:28:23 AM		

0010 0					
2018 Cen					
Group Qu	arters Operation				
		Logou	ıt	My Census II	Ds
			Help	Telephone: 1-800- (8:00 a.m 4:45 p	
ile Uploaded.					
				Print err	rors
Vour Consus Burgau templat	SUBMIS: te appears to be missing some req	SION PENDING			
1. Print/save the required c	hanges below.				
	nges to your Census Bureau templ ived this message in error, please		roup.guarters@	census.gov	
Population Count on GQ_	Name sheet for Census ID 20000	0000097 is 22, however 1 entrie	s in the spread	sheet.	
	Name sheet for Census ID 20000 Name sheet for Census ID 20000				
Population Count on GQ	Name sheet for Census ID 20000 Name sheet for Census ID 200000	0000100 is 22, however 1 entrie	s in the spreads	sheet.	
nport Wizard					
Select the file you want to uClick the "Upload File" butto	b search for the file you want to upload upload. In to start the uploading process. Daded successfully the file name will a				
Please he sure t	hat you have included da	ta for each Group Quart	ers listed in	VOUR	
	Is and on the 'My Census			your	
Select File t	o Upload				
	no file selected				
	Filename	Date	Status	Action	
1A-GQ-Templa	ate-2018upload_test_1.xlsx	05-29-2018 10:41:50 AM	UPLOADED	<u>delete</u>	
	Previous Return to Main I	Menu			

There are errors in this file:

• Population Count on GQ_Name sheet for Census ID 20000000096 is 22, however 1 entries in the spreadsheet.

			Logou	t	My Census ID
				Help	Telephone: 1-800-5 (8:00 a.m 4:45 p.
	su	BMISSION COMPLETED			
Your data h	has been transferred to the Census Bureau				
Upload a ne	ew file for any further data				
I mport Wi	zard				
 Select Click the once y 	he "Browse" button to search for the file you want the file you want to upload. he "Upload File" button to start the uploading proce your file has been uploaded successfully the file nar ease be sure that you have includ	ss. he will appear in the box be ed data for each G		ers listed in	your
m	ailing materials and on the 'My Ce	nsus IDs' list.			
	Select File to Upload				
	no file selected				
Γ	Filename	Da	ite	Status	Action
	1A-GQ-Template-2018upload_test_1.xls	05-29-2018	10:28:23 AM	SUBMITTED	

	2018 Cen Group Qu	sus Test arters Operation			
				Logout	My Census IDs
					Help Telephone: 1-800-528-3049 (8:00 a.m 4:45 p.m. ET/M-F)
S	ubmission Confirmation				
	Please	for completing your Group Quarters eResp e print this listing for your records by clicki need to make any changes to your submise Data Submitted: Tue May	ng the ['] Print sions, please	Confirmation' button below. contact us at 301-763-9333	
		Return to Main Menu	Print Confir	mation	
	Burden Statement	Accessibility		Privacy	Security
		<u>Accessionty</u>			<u></u>