MATHEMATICA Policy Research



American Indian and Alaska Native


family and child experiences survey

American Indian and Alaska Native Head Start Family and Child Experiences Survey (AI/AN FACES)

Center Director Survey, Spring 2016 FINAL DRAFT October 5, 2015

Paperwork Reduction Act Statement: The referenced collection of information is voluntary. An agency may not conduct or sponsor, and a person is not required to respond to, a collection of information unless it displays a currently valid OMB control number. The valid OMB control number for this information collection is 0970-0151 which expires XX/XX/20XX. The time required to complete this collection of information is estimated to average 20 minutes, including the time to review instructions, search existing data resources, gather the data needed, and complete and review the collection of information. If you have comments concerning the accuracy of the time estimate(s) or suggestions for improving this form, please write to: Mathematica Policy Research, 1100 1st Street, NE, 12th Floor, Washington, DC 20002, Attention: Lizabeth Malone.

AFFIX LABEL HERE



Introduction

Mathematica Policy Research is conducting the American Indian and Alaska Native Head Start Family and Child Experiences Survey (Al/AN FACES) under contract with the Administration for Children and Families (ACF) of the U.S. Department of Health and Human Services (DHHS).

We need for you to complete this brief survey which asks you about your center and staff as well as your thoughts about program management and your background.

Thank you for taking the time to complete this survey. Questions are not always numbered sequentially, so please answer questions in the order they appear, regardless of the question number. Additionally, you may be told to skip some questions because they do not apply to you.

Your participation in the study is voluntary and you may refuse to answer any questions you are not comfortable answering. Your answers will not be shared with other staff at your center, or anybody else not working on this study. Please be assured that all information you provide will be kept private to the extent permitted by law. The information you provide to the study will be protected and will only be seen by selected members of the study team. The survey will take about 20 minutes of your time to complete.

A. Staffing and Recruitment First, we have some questions about your center, staffing and recruitment. What are the start and end dates of the program year for children? **MONTH** YEAR A0-1a. Start date..... A0-1b. End date..... How many days a week is this program available to children? NUMBER OF DAYS How many hours a day is this program available to children? Please consider the working hours for this center, rather than the individual child or classroom. NUMBER OF HOURS Is this program considered a full-day program or half-day program? MARK ONE ONLY O₁ Full-day O₂ Half-day O₃ A combination of both How many lead teachers are currently employed in this center? LEAD TEACHERS How many of these lead teachers were new to the center this year? Would you say it was... MARK ONE ONLY O₁ None. O₂ One, O₃ Two. or O₄ Three or more?


In the past 12 months, how many lead teachers left and had to be replaced?
MARK ONE ONLY
O ₁ None,
O₂ One,
O _s Two, or
O₄ Three or more?
Does your center serve any children or families who speak a language other than English at home?
O ₁ Yes O ₂ No GO TO SECTION AB, PAGE 7
Other than English, what languages are spoken by the children and families who a part of your center?
MARK ONE OR MORE BOXES
\square_{35} Tribal language(s) – <i>Specify</i>
□ Spanish
□ 12 Spanish □ 90 Other – <i>Specify</i>
Liss Other – Specify
Do you have any lead teachers or assistant teachers who are bilingual? O No GO TO A_C3j
Other than English, which of the languages that are spoken by the children and families in your center are also spoken by any lead teachers or assistant teachers your center? MARK ONE OR MORE BOXES
□ ₁₂ Spanish □ ₉₉ Other – <i>Specify</i>


Are you unable to provide interpreters or translate written materials in ar languages spoken by children and families that are part of your center be do not have staff members that speak those languages? O Yes	ny of the
O, No	

AB. NATIVE CULTURE/LANGUAGE AT CENTER


			e a cultural/l		-		aanault with in
Ci	ılture or lar	nguage. Thoug	or specialist we r th culture and land other, and not b	nguage are inte			
C), Yes						
)。No	GO TO A	B3				
Wh	o is your	r cultural/lar	nguage elder	or speciali	st?		
MAF	K ONE O	R MORE BOXE	ES				
1	A spiritu	ual leader					
2	An influ	ential memb	er of the tribe				
	A memb	ber of the trik	oal community	1			
99	Other –	Specify					
D		n at your ce	enter receive	heritage la	nguage le	essons?	
	Yes No	GO TO AE	011				
	, INO	GO TO AL	9 11				
		uages are th uages taugh	ney taught thr nt:	ough herita	age langu	age lesso	ns? Please l
1							
2							
2							
3							

)
Who teaches the heritage language lessons?	
MARK ONE OR MORE BOXES	
\square . Lead classroom teacher	
☐ ₂ Assistant classroom teacher	
$\square_{ ext{ iny }}$ Paid aides	
☐₄ Cultural/language elder or specialist	
□ _∞ Other – <i>Specify</i>	
What percentage of center administrative staff and teachers are tribal members?	
Include both staff who come from the same or different tribes as the children and familie served.	S
PERCENT OF TEACHERS OR ASSISTANT TEACHERS	
PERCENT OF ADMINISTRATIVE STAFF	







We now want to learn about opportunities for mentoring or coaching in your center.	
	H ROV
	0
	D _o
How many classrooms does one mentor or coach usually work with at any give	n
time?	
NUMBER OF CLASSROOMS	
How many mentors or coaches support teachers at your center?	
NUMBER OF MENTORS OR COACHES	
TAGNIBER OF MENTORS OF CONCINES	
)



The next questions are about curriculum and assessment.	
	s it oth
	MORE OFTEN
	O ₄



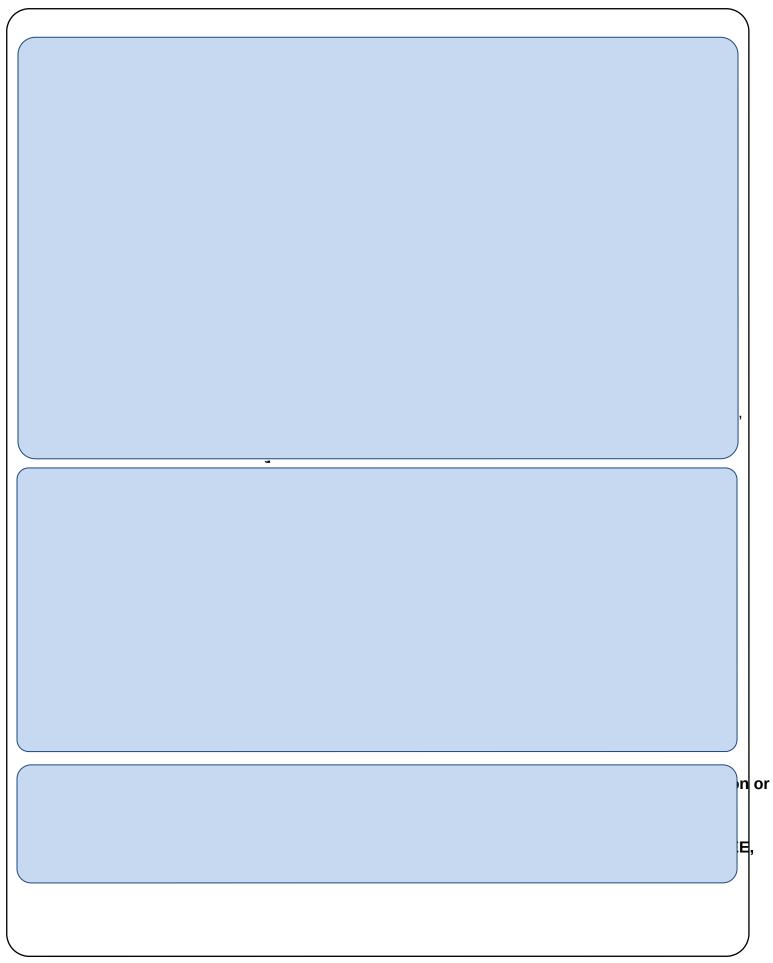
T	H. Overview of Program Managemen The next questions are about program management.		
		al RC	w




I. Employment and Educational Background


Now, we'd like to ask you some questions about your professional background and your job with Head Start.

with Head S	tart.
	In total, how many years have you been a director Please round your response to the nearest whole year.
	NUMBER OF YEARS
	I0. In <u>any</u> early childhood program
	I2a. In <u>any</u> Head Start program
	I2b. Of this Head Start center
	In total, how many years have you worked Please round your response to the nearest whole year.
	NUMBER OF YEARS
	I2. With any Head Start program
	I2c. As part of <u>any</u> Head Start program's management team
	I2d. As a teacher or home visitor in any Head Start program
	In what month and year did you start working for this Head Start program?
	MONTH YEAR
	How many hours per week are you paid to work for Head Start? HOURS
	What is your total annual salary (before taxes) as a center director for the current program year?
	\$, 0 0 DOLLARS PER YEAR





In what year were you horn?
In what year were you born? YEAR



IJ. YOUR FEELINGS ABOUT YOUR JOB AND CENT	
The next questions are about how you feel about your job and the services provided by you center.	ır
	or
	or not
	ALL ER
	ER

