#### TRENDS IN INTERNATIONAL MATHEMATICS AND SCIENCE STUDY (TIMSS 2019)

OMB# 1850-0695 v.10

#### APPENDIX C TIMSS 2015 Questionnaires

Submitted by:

National Center for Education Statistics U.S. Department of Education Institute of Education Sciences Washington, DC

**June 2017** 

#### **APPENDIX C: TIMSS 2019 FIELD TEST QUESTIONNAIRES**

The final international versions of the TIMSS 2019 field test questionnaires, along with their draft U.S. adaptations, will become available in December 2017, after the National Research Coordinators (NRC) meeting in November 2017. The TIMSS 2019 questionnaires will in large part be the same as the TIMSS 2015 main study questionnaires, which are included here for review. Some questionnaire items may be revised, deleted, or added for trying out in the field test in 2018.

In December 2017, NCES will submit a request with a 30-day public comment period notice published in the Federal Register, which will provide the final international versions of the field test instruments for data collection in March-April 2018, along with draft U.S. adaptations for these instruments. The final versions of the TIMSS 2019 field test instruments, including finalized U.S. adaptations, will be submitted to OMB as a change request in January 2018.

Please note that the study authorization citation, confidentiality pledge, and PRA statement that were cited in the TIMSS 2015 questionnaires (as reflected in the included here instruments), will be replaced as follows:

The following statement will appear on the login page for eTIMSS, MyTIMSS, and the front cover of the printed questionnaires (the phrase "search existing data resources, gather the data needed" will not be included on the student questionnaire):

The National Center for Education Statistics (NCES), within the U.S. Department of Education, conducts TIMSS in the United States as authorized by the Education Sciences Reform Act of 2002 (ESRA 2002, 20 U.S.C. §9543). All of the information you provide may be used only for statistical purposes and may not be disclosed, or used, in identifiable form for any other purpose except as required by law (20 U.S.C. §9573 and 6 U.S.C. §151).


According to the Paperwork Reduction Act of 1995, no persons are required to respond to a collection of information unless such collection displays a valid OMB control number. The valid OMB control number for this voluntary information collection is 1850-0695. The time required to complete this information collection is estimated to average [XX] minutes per [respondent type], including the time to review instructions [, search existing data resources, gather the data needed,] and complete and review the information collection. If you have any comments or concerns regarding the accuracy of the time estimate(s), suggestions for improving the form, or questions about the status of your individual submission of this form, write directly to: Trends in Mathematics and Science Study (TIMSS), National Center for Education Statistics, Potomac Center Plaza, 550 12th Street, SW, 4th floor, Washington, DC 20202.

OMB No. 1850-0695, Approval Expires xx/xx/2020.

#### TIMSS 2015 Grades 4 and 8

TIMSS 2015 Grade 4 Student Questionnaire.	3
TIMSS 2015 Grade 8 Student Questionnaire	
TIMSS 2015 Grade 4 Teacher Questionnaire	61
TIMSS 2015 Grade 8 Mathematics Teacher Questionnaire.	
TIMSS 2015 Grade 8 Science Teacher Questionnaire	
TIMSS 2015 Grade 4 School Questionnaire	
TIMSS 2015 Grade 8 School Questionnaire	

## Do Not Turn Page Until Instructed To Do So.



TRENDS IN INTERNATIONAL MATHEMATICS AND SCIENCE STUDY

# Student Questionnaire

## Grade 4

National Center for Education Statistics U.S. Department of Education 1990 K St. NW Washington, DC 20006-5650



TIMSS & PIRLS International Study Center Lynch School of Education, Boston College

3

© IEA, 2014

### Directions

In this booklet, you will find questions about you and what you think. For each question, you should choose the answer you think is best.

Let us take a few minutes to practice the kinds of questions you will answer in this booklet.

Example 1 is one kind of question you will find in this booklet.

### Example 1

Do you go to school?

Fill in one oval only.

Yes -- ① No -- ②

Example 2 is another kind of question you will find in this booklet.

## Example 2

#### How often do you do these things?

Fill in only **one** oval for each row.

		Every day or almost every day	Once or twice a week	Once or twice a month	Never or almost never
		$\checkmark$	$\downarrow$	$\downarrow$	$\downarrow$
a)	I talk with my friends	0	2	3	4
b)	I play sports	0	0	3	4
c)	I ride a skateboard	1	2	3	4

4

Example 3 is another kind of question you will find in this booklet.

### Example 3

What do you think? Tell how much you agree with these statements.

Fill in only **one** oval for each row.

		Agree a lot	Agree a little	Disagree a little	Disagree a lot
a)	Watching movies is fun	0	2	3	4
b)	I like eating ice cream	0	2	3	4
c)	I do not like waking up early	0	0	3	4
d)	I enjoy doing chores	0	2	3	4

- Read each question carefully, and pick the answer you think is best.
- Fill in the oval next to or under your answer.
- If you decide to change your answer, completely erase your first choice. Then, fill in the oval next to or under your new answer.
- Ask for help if you do not understand something or are not sure how to answer.

### **About You**

1.

A. Are you a girl or a boy?

Fill in one oval only.

Girl -- ① Boy -- ②

#### B. Are you Hispanic or Latino?

Fill in one oval only.

Yes, I am Hispanic or Latino -- 🗇

No, I am not Hispanic or Latino --  $\bigcirc$ 

#### C. Which of the following best describes you?

Fill in ovals for **all** that apply.

White -- 🛈

Black or African American --  $\bigcirc$ 

Asian -- 🛈

American Indian or Alaska Native -- ① Native Hawaiian or other

Pacific Islander -- 🛈

2

#### When were you born?

Fill in the ovals next to the month and year you were born.

a) Month	b) Year
January 👁	2002 O
February ®	2003 O
March ©	2004 ③
April ©	2005 ④
May ©	2006 S
June ©	2007 ©
July ©	2008 Ø
August	Other ®
September $\bigcirc$	
October $\bigcirc$	
November ©	
December O	

## **3** A. How often do you speak English at home?

Fill in **one** oval only. I always speak English at home -- ① If **Always**, please go to question 4

I almost always speak English at home -- ②

I sometimes speak English and sometimes speak another language at home -- ③

> I never speak English at home -- ④

> > If Almost always, Sometimes, Never, please go to question 3B

#### B. What language do you speak at home (other than English)?

Fill in **one** oval only. Spanish -- D

Other -- ② Please specify\_\_\_\_\_

Grade 4 Student Questionnaire

4

About how many books are there in your home? (Do not count magazines, newspapers, or your school books.)

Fill in **one** oval only.

None or very few (0–10 books)	1	This shows 10 books
Enough to fill one shelf (11–25 books)	2	This shows 25 books
Enough to fill one bookcase		Lia Illia Illia Illia Illia I
(26–100 books)	3	This shows 100 books
		landan dan dan dan landan dan dan landan dan dan dan landan dan dan dan landan dan dan dan
Enough to fill two bookcases (101–200 books)	4	This shows 200 books
		kalankakaka kalentahakaka kalankaka kalankakaka kalankakaka kalankakaka kalankakaka kalankakaka kalankakaka kalankaka
Enough to fill three or more bookcases (more than 200)	(5)	This shows more than 2

Grade 4 Student Questionnaire

200 books

5 \_\_\_\_

#### Do you have any of these things at your home?

Fill in only **one** oval for each row.

		Yes	No
a)	A computer or tablet of your own	- ①	2
b)	A computer or tablet that is shared with other people at home	- ①	2
c)	Study desk/table for your use	- ①	2
d)	Your own room	- ①	2
e)	Internet connection	- ①	2
f)	Your own cell phone	- ①	2
g)	A gaming system (e.g., PlayStation, Wii, Xbox)	- ①	2
h)	VCR, DVD, or Blu-ray player	- ①	2

**6**.

A. Was your mother (or stepmother or female legal guardian) born in the United States? ("United States" includes the 50 states, its territories, the District of Columbia, and U.S. military bases abroad.)

> Fill in **one** oval only. Yes -- ① No -- ② I don't know -- ③

B. Was your father (or stepfather or male legal guardian) born in the United States?

Fill in one oval only.

Yes -- © No -- © I don't know -- ③

7

Were you born in the United States?

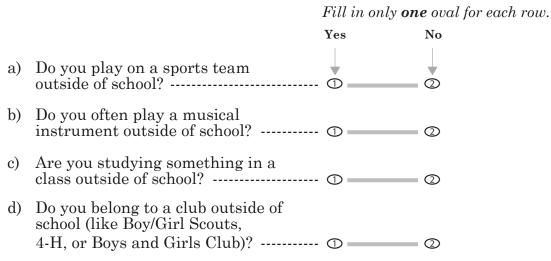
Fill in **one** oval only.

Yes -- O

No -- @

8

## The following questions ask about activities you do <u>outside of school</u>.



9\_

## Are you preparing for or have you participated in a science club, a science fair, or a science competition?

Fill in **one** oval only. Yes -- ① No -- ②

10.

10

Have you ever repeated a grade in elementary school?

Fill in **one** oval only.

Yes -- O

No -- ②

11.

#### A. About how often are you absent from school?

Fill in **one** oval only.

Once a week or more --  $\bigcirc$ 

Once every two weeks  $- \bigcirc$ 

Once a month -- ③

Never or almost never --

## B. How many days were you absent from school in the last month?

Fill in one oval only.

None -- ① 1 or 2 days -- ② 3 or 4 days -- ③ 5 to 10 days -- ④ More than 10 days -- ⑤

#### 12.

#### How often do you eat breakfast on school days?

Fill in **one** oval only.

Every day -- ①

- Most days -- @
- Sometimes -- ③

Never or almost never -- 4



13\_

How often do you use a computer or tablet in each of these places for schoolwork (including classroom tasks, homework, studying outside of class)?

Fill in only **one** oval for each row.

		Every day or almost every day	Once or twice a week	Once or twice a month	Never or almost never
		$\downarrow$			$\downarrow$
a)	At home	0	2	3	4
b)	At school	0	0	3	4
c)	Some other place	0	2	3	4

-----

## **Your School**

### 14-

## What do you think about your school? Tell how much you agree with these statements.

Fill in only **one** oval for each row.

		Agree a lot	Agree a little	Disagree a little	Disagree a lot
a)	I like being in school	0	2	3	4
b)	I feel safe when I am at school	0	2	3	4
c)	I feel like I belong at this school	0	2	3	4
d)	I like to see my classmates at school	0	2	3	4
e)	Teachers at my school are fair to me	0	2	3	4
f)	I am proud to go to this school	0	2	3	4
g)	I learn a lot in school	0	0	3	4

15\_\_\_\_\_

#### During this school year, how often have other students from your school done any of the following things to you (including through texting or the Internet)?

Fill in only **one** oval for each row.

		At least once a week	Once or twice a month	A few times a year	Never
a)	Made fun of me or called me names	- (1)	2	3	4
b)	Left me out of their games or activities	- (1)	2	3	4
c)	Spread lies about me	- ①	2	3	4
d)	Stole something from me	- ①	2	3	4
e)	Hit or hurt me (e.g., shoving, hitting, kicking)	- (1)	2	3	4
f)	Made me do things I didn't want to do	- ①	2	3	4
g)	Shared embarrassing information about me	- ①	2	3	4
h)	Threatened me	- ①	2	3	4

### **Mathematics in School**

### 16\_\_\_\_\_

## How much do you agree with these statements about learning mathematics?

#### Fill in only **one** oval for each row.

		Agree a lot	Agree a little	Disagree a little	Disagree a lot
a)	I enjoy learning mathematics	- ①	2	3	4
b)	I wish I did not have to study mathematics	- ①	0	3	4
c)	Mathematics is boring	- ①	2	3	4
d)	I learn many interesting things in mathematics	- ①	2	3	4
e)	I like mathematics	- ①	2	3	4
f)	I like any schoolwork that involves numbers	- ①	2	3	4
g)	I like to solve mathematics problems	- ①	2	3	4
h)	I look forward to mathematics lessons	- ①	2	3	4
i)	Mathematics is one of my favorite subjects	- ①	0	3	4

17\_\_\_\_\_

## How much do you agree with these statements about your <u>mathematics lessons</u>?

Fill in only **one** oval for each row.

		Agree a lot	0	0	Disagree a lot
a)	I know what my teacher expects me to do			3	4
b)	My teacher is easy to understand -	- ①	2	3	4
c)	I am interested in what my teacher says	- ①	2	3	4
d)	My teacher gives me interesting things to do	- ①	2	3	4
e)	My teacher has clear answers to my questions	- ①	2	3	- 4
f)	My teacher is good at explaining mathematics	- ①	2	3	4
g)	My teacher lets me show what I have learned	- ①	2	3	4
h)	My teacher does a variety of things to help us learn	- ①	0	3	4
i)	My teacher tells me how to do better when I make a mistake	- ①	0	3	4
j)	My teacher listens to what I have to say	- ①	0	3	4

18.

## How much do you agree with these statements about mathematics?

#### Fill in only **one** oval for each row.

		Agree a lot	Agree a little	Disagree a little	Disagree a lot
a)	I usually do well in mathematics	- ①	2	3	4
b)	Mathematics is harder for me than for many of my classmates	- ①	2	3	4
c)	I am just not good at mathematics	- ①	2	3	4
d)	I learn things quickly in mathematics	- ①	2	3	4
e)	Mathematics makes me nervous	- ①	2	3	4
f)	I am good at working out difficult mathematics problems	- ①	2	3	4
g)	My teacher tells me I am good at mathematics	- ①	0	3	4
h)	Mathematics is harder for me than any other subject	- ①	2	3	4
i)	Mathematics makes me confused -	- ①	2	3	4

### 19\_

## How much do you agree with these statements about learning science?

Fill in only **one** oval for each row.

		Agree a lot	Agree a little	Disagree a little	Disagree a lot
a)	I enjoy learning science		2	3	4
b)	I wish I did not have to study science	- (1)	2	3	4
c)	Science is boring	0	2	3	4
d)	I learn many interesting things in science	0	0	3	4
e)	I like science	- (1)	2	3	4
f)	I look forward to learning science in school	0	0	3	4
g)	Science teaches me how things in the world work	0	0	3	4
h)	I like to do science experiments	0	2	3	4
i)	Science is one of my favorite subjects	. (1)	2	3	4

18 Grade 4 Student Questionnaire

20-

## How much do you agree with these statements about your <u>science lessons</u>?

#### Fill in only **one** oval for each row.

		Agree a lot	Agree a little	0	0
a)	I know what my teacher expects me to do	- ①	2	3	4
b)	My teacher is easy to understand -	- ①	0	3	4
c)	I am interested in what my teacher says	- ①	2	3	4
d)	My teacher gives me interesting things to do	- ①	0	3	4
e)	My teacher has clear answers to my questions	- ①	2	3	4
f)	My teacher is good at explaining science	- ①	2	3	4
g)	My teacher lets me show what I have learned	- ①	2	3	4
h)	My teacher does a variety of things to help us learn		2	3	4
i)	My teacher tells me how to do better when I make a mistake	- (1)	2	3	4
j)	My teacher listens to what I have to say	- ①	2	3	4

21\_\_\_\_\_

## How much do you agree with these statements about science?

Fill in only **one** oval for each row.

		Agree a lot	Agree a little	Disagree a little	Disagree a lot
a)	I usually do well in science	0	2	3	4
b)	Science is harder for me than for many of my classmates	0	2	3	4
c)	I am just not good at science	0	0	3	4
d)	I learn things quickly in science	0	2	3	4
e)	My teacher tells me I am good at science	0	0	3	4
f)	Science is harder for me than any other subject	0	2	3	4
g)	Science makes me confused	0	0	3	4

22.

How hard was this test compared to most other tests you have taken this year in school?

Fill in **one** oval only.

Easier than other tests --  $\bigcirc$ 

About as hard as other tests --  $\bigcirc$ 

Harder than other tests --  $\Im$ 

Much harder than other tests -- ④

#### $\mathbf{23}$

How hard did you try on this test compared to how hard you tried on most other tests you have taken this year in school?

Fill in **one** oval only.

Not as hard as on other tests -- ① About as hard as on other tests -- ② Harder than on other tests -- ③ Much harder than on other tests -- ④

#### **24**.

How important was it to you to do well on this test?

Fill in **one** oval only.

Not very important --  $\bigcirc$ 

Somewhat important --  $\bigcirc$ 

Important -- ③

Very important -- ④


### THIS PAGE LEFT BLANK ON PURPOSE



### THIS PAGE LEFT BLANK ON PURPOSE

### THIS PAGE LEFT BLANK ON PURPOSE





#### TRENDS IN INTERNATIONAL MATHEMATICS AND SCIENCE STUDY

# Booklet


## Grade 4



© IEA, 2014 International Association for the Evaluation of Educational Achievement

timssandpirls.bc.edu

## Do Not Turn Page Until Instructed To Do So.



TRENDS IN INTERNATIONAL MATHEMATICS AND SCIENCE STUDY

# Student Questionnaire

## Grade 8

#### National Center for Education Statistics U.S. Department of Education 1990 K St. NW Washington, DC 20006-5650



TIMSS & PIRLS International Study Center Lynch School of Education, Boston College

© IEA, 2014

### Directions

In this booklet, you will find questions about yourself. Some questions ask for facts while other questions ask for your opinion.

Each question is followed by a number of answers. Fill in the oval next to or under the answer of your choice as shown in Examples 1, 2, and 3.

## Example 1

Do you go to school?

Fill in **one** oval only.

Yes --

No -- 🛛

### **Example 2**

#### How often do you do these things?

Fill in only **one** oval for each row.

		Every day or almost every day	Once or twice a week	Once or twice a month	Never or almost never
		$\downarrow$		$\checkmark$	$\checkmark$
a)	I talk with my friends	•	2	3	4
b)	I play sports	0	•	3	4
c)	I ride a skateboard	1	2	•	4

### Example 3

What do you think? Tell how much you agree with these statements.

Fill in only **one** oval for each row.

		Agree a lot	Agree a little	Disagree a little	Disagree a lot
a)	Watching movies is fun		•	3	4
b)	I like eating ice cream	•	2	3	4
c)	I do not like waking up early	0	2	•	4
d)	I enjoy doing chores		2	3	

- Read each question carefully, and pick the answer you think is best.
- Fill in the oval next to or under your answer.
- If you decide to change your answer, completely erase your first choice. Then, fill in the oval next to or under your new answer.
- Ask for help if you do not understand something or are not sure how to answer.

### **About You**

1.

A. Are you a girl or a boy?

Fill in one oval only.

Girl -- ① Boy -- ②

#### B. Are you Hispanic or Latino?

Fill in one oval only.

Yes, I am Hispanic or Latino -- 🗇

No, I am not Hispanic or Latino --  $\bigcirc$ 

#### C. Which of the following best describes you?

Fill in ovals for **all** that apply.

White -- 🛈

Black or African American --  $\bigcirc$ 

Asian -- 🛈

American Indian or Alaska Native -- ① Native Hawaiian or other

Pacific Islander -- 🛈

2.

#### When were you born?

Fill in the ovals next to the month and year you were born.

a) Month	b) Year
January 👁	1997 O
February ®	1998 O
March ©	1999 3
April ©	2000 ④
May ©	2001 5
June ©	2002 6
July ©	2003 Ø
August ®	2004 ®
September $\bigcirc$	2005
October $\bigcirc$	Other @
November ©	
December O	

#### A. How often do you speak English at home?

3

Fill in one oval only.

Always -- ① If Always, please go to question 4

Almost always -- ②

Sometimes -- ③

Never -- ④

If Almost always, Sometimes, Never, please go to question 3B \_\_\_\_\_

#### B. What language do you speak at home (other than English)?

Fill in **one** oval only. Spanish -- D

Other -- ② Please specify\_\_\_\_\_

6

4

The following questions ask about activities you do <u>outside of school</u>.

Fill in only **one** oval for each row.

		Yes	No
a)	Do you play on a sports team outside of school?	①	2
b)	Do you often play a musical instrument outside of school?	①	2
c)	Are you studying something in a class outside of school?	①	0
d)	Do you belong to a club outside of school (like Boy/Girl Scouts, 4-H, or Boys and Girls Club)?	①	0

5

In this school year, are you preparing for or have you participated in any of the following activities?

Fill in only **one** oval for each row.

		Yes	No
a)	Science fair	- ①	0
b)	Science club	- ①	0
c)	Science competition	- ①	2

6

## About how many books are there in your home? (Do not count magazines, newspapers, or your school books.)

Fill in one oval only.

None or very few (0–10 books) -- 🕤

Enough to fill one shelf  $(11-25 \text{ books}) - \bigcirc$ 

Enough to fill one bookcase (26–100 books) -- ③

Enough to fill two bookcases (101–200 books) -- ④

Enough to fill three or more bookcases (more than 200) -- (5)

7

How many digital information devices are there in your home? Count computers, tablets, smartphones, smart TVs, and e-readers. (Do not count other devices.)

> Fill in **one** oval only. None -- ① 1-3 devices -- ② 4-6 devices -- ③ 7-10 devices -- ④ More than 10 devices -- ⑤

### Do you have any of these things at your home?

Fill in only **one** oval for each row.

		Yes	No
a)	A computer or tablet of your own	①	2
b)	A computer or tablet that is shared with other people at home	①	2
c)	Study desk/table for your use		0
d)	Your own room	①	2
e)	Internet connection	①	2
f)	Your own cell phone	①	2
g)	A gaming system (e.g., PlayStation, Wii, Xbox)	①	0
h)	VCR, DVD, or Blu-ray player	①	0

## A. What is the highest level of education completed by your mother (or stepmother or female legal guardian)?

Fill in **one** oval only.

Less than high school --  $\bigcirc$ 

Some high school -- ②

High school graduate -- ③

Associate's degree (2-year college program) -- ④

Bachelor's degree (4-year college program) -- ⑤

Master's degree or professional degree (MD, DDS, lawyer, minister) -- ©

Doctorate (Ph.D., or Ed.D.) -- Ø

I don't know -- ®

## B. What is the highest level of education completed by your father (or stepfather or male legal guardian)?

Fill in **one** oval only.

Less than high school --  $\bigcirc$ 

Some high school -- ②

High school graduate -- ③

Associate's degree (2-year college program) -- ④

Bachelor's degree (4-year college program) -- 👁

Master's degree or professional degree (MD, DDS, lawyer, minister) -- ©

Doctorate (Ph.D., or Ed.D.) -- 👁

I don't know -- ®

### 10-

### How far in your education do you expect to go?

Fill in one oval only.

Finish middle school -- ①
Finish high school -- ②
Finish Associate's degree (2-year college program) -- ③
Finish Bachelor's degree (4-year college program) -- ④
Finish Master's degree or professional degree (MD, DDS, lawyer, minister) -- ⑤
Finish Doctorate (Ph.D., Ed.D.) -- ⑥

11\_\_\_\_

A. Was your mother (or stepmother or female legal guardian) born in the United States? ("United States" includes the 50 states, its territories, the District of Columbia, and U.S. military bases abroad.)

```
Fill in one oval only.
Yes -- ①
No -- ②
I don't know -- ③
```

B. Was your father (or stepfather or male legal guardian) born in the United States?

```
Fill in one oval only.
Yes -- <sup>①</sup>
No -- <sup>②</sup>
I don't know -- <sup>③</sup>
```

Grade 8 Student Questionnaire [1]

### 12\_

### A. Were you born in the United States?

Fill in one oval only. Yes -- ① (If Yes, go to question 13)

No -- 🛛

If No,

## B. If you were not born in the United States, how old were you when you came to the United States?

Fill in one oval only.

Older than 10 years old --  $\bigcirc$ 

5 to 10 years old --  $\bigcirc$ 

Younger than 5 years old --  $\Im$ 

### A. About how often are you absent from school?

Fill in one oval only.

- Once a week or more --  $\bigcirc$
- Once every two weeks --  $\bigcirc$ 
  - Once a month -- ③
- Never or almost never -- 4

## B. How many days were you absent from school in the last month?

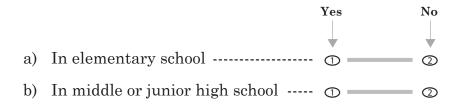
Fill in one oval only.

None -- ① 1 or 2 days -- ② 3 or 4 days -- ③ 5 to 10 days -- ④ More than 10 days -- ⑤

### 14

### Have you ever repeated a grade?

#### Fill in only **one** oval for each row.



### 15\_

### How often do you eat breakfast on school days?

Fill in one oval only.

Every day -- ① Most days -- ② Sometimes -- ③

Never or almost never -- 4

### 16\_

How often do you use a computer or tablet in each of these places for schoolwork (including classroom tasks, homework, studying outside of class)?

Fill in only **one** oval for each row.

		Every day or almost every day	Once or twice a week	Once or twice a month	Never or almost never
a)	At home	0	0	3	4
b)	At school	0	0	3	4
c)	Some other place	0	2	3	4

## 17-

Do you use the Internet to do any of the following tasks for schoolwork (including classroom tasks, homework, studying outside of class)?

Fill in only **one** oval for each row.

		Yes	No
a)	Access the textbook or other course materials	0	2
b)	Access assignments posted online by my teacher	0	2
c)	Collaborate with classmates on assignments or projects	0	2
d)	Communicate with the teacher	0	0
e)	Find information, articles, or tutorials to aid in understanding mathematics	0	0
f)	Find information, articles, or tutorials to aid in understanding science	0	2

## 18\_\_\_\_\_

What do you think about your school? Tell how much you agree with these statements.

Fill in only **one** oval for each row.

		Agree a lot	Agree a little	Disagree a little	Disagree a lot
a)	I like being in school	0	2	3	4
b)	I feel safe when I am at school	0	2	3	4
c)	I feel like I belong at this school	0	2	3	4
d)	I like to see my classmates at school	0	2	3	4
e)	Teachers at my school are fair to me	0	2	3	4
f)	I am proud to go to this school		2	3	4
g)	I learn a lot in school	0	2	3	4

During this school year, how often have other students from your school done any of the following things to you (including through texting or the Internet)?

Fill in only **one** oval for each row.

		At least once a week	Once or twice a month	A few times a year	Never
		$\bot$	$\bot$	$\bot$	$\bot$
a)	Made fun of me or called me names	- ①	2	3	4
b)	Left me out of their games or activities	- ①	0	3	4
c)	Spread lies about me	- ①	0	3	4
d)	Stole something from me	- ①	0	3	4
e)	Hit or hurt me (e.g., shoving, hitting, kicking)	- ①	0	3	4
f)	Made me do things I didn't want to do	- ①	0	3	4
g)	Shared embarrassing information about me	- ①	0	3	4
h)	Posted embarrassing things about me online	- ①	0	3	4
i)	Threatened me	0	2	3	4

17

## 20\_

## How much do you agree with these statements about learning mathematics?

Fill in only **one** oval for each row.

		Agree a lot	Agree a little	Disagree a little	Disagree a lot
a)	I enjoy learning mathematics		2	3	4
b)	I wish I did not have to study mathematics		2	3	4
c)	Mathematics is boring	0	0	3	4
d)	I learn many interesting things in mathematics	0	0	3	4
e)	I like mathematics	0	2	3	4
f)	I like any schoolwork that involves numbers		0	3	4
g)	I like to solve mathematics problems		2	3	4
h)	I look forward to mathematics class		2	3	4
i)	Mathematics is one of my favorite subjects	0	0	3	4

## How much do you agree with these statements about your <u>mathematics lessons</u>?

Fill in only **one** oval for each row.

		Agree a lot	0	0	-
a)	I know what my teacher expects me to do		2	3	4
b)	My teacher is easy to understand -	①	0	3	4
c)	I am interested in what my teacher says		0	3	4
d)	My teacher gives me interesting things to do	(1)	0	3	4
e)	My teacher has clear answers to my questions	(1)	2	3	4
f)	My teacher is good at explaining mathematics		2	3	4
g)	My teacher lets me show what I have learned		2	3	4
h)	My teacher does a variety of things to help us learn		2	3	4
i)	My teacher tells me how to do better when I make a mistake	①	0	3	4
j)	My teacher listens to what I have to say	①	0	3	4

22\_

## How much do you agree with these statements about mathematics?

### Fill in only **one** oval for each row.

		Agree a lot	Agree a little	Disagree a little	Disagree a lot
a)	I usually do well in mathematics	0	2	3	4
b)	Mathematics is more difficult for me than for many of my classmates	· ①	2	3	4
c)	Mathematics is not one of my strengths	- ①	0	3	4
d)	I learn things quickly in mathematics	0	2	3	4
e)	Mathematics makes me nervous	0	2	3	4
f)	I am good at working out difficult mathematics problems	0	0	3	4
g)	My teacher tells me I am good at mathematics	0	0	3	4
h)	Mathematics is harder for me than any other subject	. (1)	0	3	4
i)	Mathematics makes me confused	. (1)	0	3	4

23\_

## How much do you agree with these statements about mathematics?

Fill in only **one** oval for each row.

		Agree a lot	Agree a little	Disagree a little	Disagree a lot
a)	I think learning mathematics will help me in my daily life		2	3	4
b)	I need mathematics to learn other school subjects		2	3	4
c)	I need to do well in mathematics to get into the college or university of my choice		2	3	4
d)	I need to do well in mathematics to get the job I want	- ①	2	3	4
e)	I would like a job that involves using mathematics	- (1)	2	3	4
f)	It is important to learn about mathematics to get ahead in the world	- ①	0	3	4
g)	Learning mathematics will give me more job opportunities when I am an adult	- ①	2	3	4
h)	My parents think that it is important that I do well in mathematics	- ①	2	3	4
i)	It is important to do well in mathematics	- ①	2	3	4

## How much do you agree with these statements about learning science?

### Fill in only **one** oval for each row.

		Agree a lot	Agree a little	Disagree a little	Disagree a lot
a)	I enjoy learning science	- ①	2	3	4
b)	I wish I did not have to study science	- ①	2	3	4
c)	Science is boring	- ①	0	3	4
d)	I learn many interesting things in science	- ①	0	3	4
e)	I like science	- ①	2	3	4
f)	I look forward to learning science in school	- ①	2	3	4
g)	Science teaches me how things in the world work	- ①	0	3	4
h)	I like to conduct science experiments	- ①	2	3	4
i)	Science is one of my favorite subjects	- ①	2	3	4

25\_

How much do you agree with these statements about your <u>science lessons</u>?

Fill in only **one** oval for each row.

		Agree a lot	Agree a little	Disagree a little	Disagree a lot
a)	I know what my teacher expects me to do	①	0	3	4
b)	My teacher is easy to understand	- ①	2	3	4
c)	I am interested in what my teacher says		0	3	4
d)	My teacher gives me interesting things to do		0	3	4
e)	My teacher has clear answers to my questions		0	3	4
f)	My teacher is good at explaining science		0	3	4
g)	My teacher lets me show what I have learned		0	3	4
h)	My teacher does a variety of things to help us learn		0	3	4
i)	My teacher tells me how to do better when I make a mistake		0	3	4
j)	My teacher listens to what I have to say		0	3	4

26\_\_\_\_

## How much do you agree with these statements about science?

### Fill in only **one** oval for each row.

		Agree a lot	Agree a little	Disagree a little	Disagree a lot
a)	I usually do well in science	0	0	3	4
b)	Science is more difficult for me than for many of my classmates	0	2	3	4
c)	Science is not one of my strengths	0	2	3	4
d)	I learn things quickly in science	0	2	3	4
e)	I am good at working out difficult science problems	0	2	3	4
f)	My teacher tells me I am good at science	0	2	3	4
g)	Science is harder for me than any other subject	0	2	3	4
h)	Science makes me confused	0	2	3	4

27\_

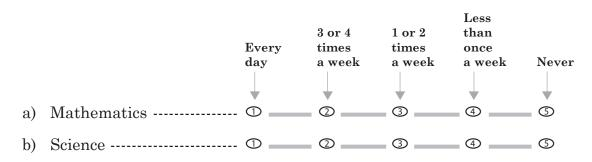
## How much do you agree with these statements about science?

### Fill in only **one** oval for each row.

		Agree a lot	Agree a little		Disagree a lot
a)	I think learning science will help me in my daily life	①	2	3	4
b)	I need science to learn other school subjects	①	2	3	4
c)	I need to do well in science to get into the college or university of my choice	①	0	3	4
d)	I need to do well in science to get the job I want	①	0	3	4
e)	I would like a job that involves using science	①	2	3	4
f)	It is important to learn about science to get ahead in the world	①	2	3	4
g)	Learning science will give me more job opportunities when I am an adult	①	0	3	- 4
h)	My parents think that it is important that I do well in science	①	0	3	4
i)	It is important to do well in science	①	2	3	4

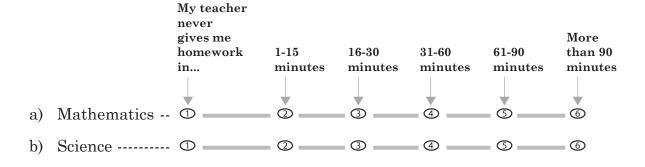
## A. How often does your teacher give you homework in the following subjects?

Fill in only one oval for each row.



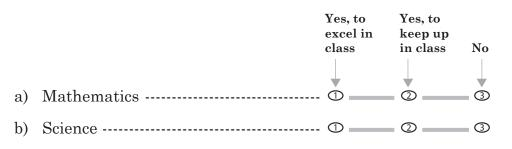
B. When your teacher gives you homework in the following subjects, about how many minutes do you usually spend on your homework?

Fill in only **one** oval for each row.



A. During the last 12 months, have you attended extra lessons or tutoring not provided by the school in the following subjects?

Fill in only **one** oval for each row.



## B. For how many of the last 12 months have you attended extra lessons or tutoring?

Fill in only **one** oval for each row.

		Did not attend	Less than 4 months		More than 8 months
a)	Mathematics	0	2	3	4
b)	Science	0	0	3	4

### 30

## How hard was this test compared to most other tests you have taken this year in school?

Fill in one oval only.

Easier than other tests --  $\bigcirc$ 

About as hard as other tests --  $\bigcirc$ 

Harder than other tests -- ③

Much harder than other tests -- 4

### $\mathbf{31}$

How hard did you try on this test compared to how hard you tried on most other tests you have taken this year in school?

Fill in one oval only.

Not as hard as on other tests --  $\bigcirc$ 

About as hard as on other tests --  $\bigcirc$ 

Harder than on other tests --  $\Im$ 

Much harder than on other tests -- ④

### 32.

 $\mathbf{28}$ 

### How important was it to you to do well on this test?

Fill in **one** oval only.

Not very important --  $\bigcirc$ 

Somewhat important -- @

Important -- ③

Very important -- ④



## THIS PAGE LEFT BLANK ON PURPOSE

## THIS PAGE LEFT BLANK ON PURPOSE





### TRENDS IN INTERNATIONAL MATHEMATICS AND SCIENCE STUDY

## Grade 8





© IEA, 2014 International Association for the Evaluation of Educational Achievement

timssandpirls.bc.edu



Flace Label Here	
School ID:	
Class ID:	
Teacher ID:	
Link #: Subject:	
Checksum:	

TRENDS IN INTERNATIONAL MATHEMATICS AND SCIENCE STUDY

# Teacher Questionnaire

## Grade 4

National Center for Education Statistics U.S. Department of Education 1990 K St. NW Washington, DC 20006-5650



TIMSS & PIRLS International Study Center Lynch School of Education, Boston College

© IEA, 2014

U.S. participation in this study is sponsored by the National Center for Education Statistics (NCES), U.S. Department of Education, and authorized by the Education Sciences Reform Act of 2002 (20 U.S.C., § 9543). Your responses are protected by federal statute (20 U.S.C., § 9573) and may be used only for statistical purposes and may not be disclosed, or used, in identifiable form for any other purpose except as required by law.

According to the Paperwork Reduction Act of 1995, no persons are required to respond to a collection of information unless such collection displays a valid OMB control number. The valid OMB control number for this voluntary information collection is 1850-0695. The time required to complete this information collection is estimated to average 30 minutes per respondent, including the time to review instructions, search existing data resources, gather the data needed, and complete and review the information collection. If you have any comments concerning the accuracy of the time estimate(s), suggestions for improving the form, or comments or concerns regarding the status of your individual submission of this form, write directly to: Trends in International Mathematics and Science Study (TIMSS), National Center for Education Statistics, U.S. Department of Education, 1990 K Street, N.W., Washington, D.C. 20006. OMB No. 1850-0695, Approval Expires 9/30/2017.

### **Teacher** Questionnaire

Your school has agreed to participate in TIMSS 2015 (Trends in International Mathematics and Science Study), an educational research project sponsored by the International Association for the Evaluation of Educational Achievement (IEA). TIMSS measures trends in student achievement in mathematics and science and studies differences in national education systems in almost 60 countries in order to help improve teaching and learning worldwide.

This questionnaire is addressed to teachers of fourthgrade students and seeks information about teachers' academic and professional backgrounds, classroom resources, instructional practices, and attitudes toward teaching. Since your class has been selected as part of a nationwide sample, your responses are very important in helping to describe fourth-grade education in the United States.

Some of the questions in the questionnaire refer to the "TIMSS class" or "this class." This is the class that is identified on the front of this booklet and that will be tested as part of TIMSS in your school. If you teach some but not all of the students in the TIMSS class, please think only of the students that you teach when answering these class-specific questions. It is important that you answer each question carefully so that the information that you provide reflects your situation as accurately as possible.

Since TIMSS is an international study and all countries are using the same questionnaire, you may find that some of the questions seem unusual or are not entirely relevant to you or schools in the United States. Nevertheless, it is important that you do your best to answer all of the questions so comparisons can be made across countries in the studies. It is estimated that you will need approximately 30 minutes to complete this questionnaire. We appreciate the time and effort that this takes and thank you for your cooperation and contribution.

When you have completed the questionnaire, please place it in the accompanying envelope and return it to the TIMSS school coordinator.

NCES is authorized to collect information from the questionnaire under the Education Science Reform Act of 2002 (ESRA 2002), 20 U.S. Code, § 9543. You do not have to provide the information requested. However, the information you provide will help the U.S. Department of Education's ongoing efforts to understand better how the educational system in the United States compares to that in other countries. There are no penalties should you choose not to participate in this study. Your answers may be used only for statistical purposes and may not be disclosed, or used, in identifiable form for any other purpose except as required by law (20 U.S. Code, § 9573). Your response will be combined with those from other participants to produce summary statistics and reports.

This survey is estimated to take an average of 30 minutes, including time for reviewing instructions, and completing and reviewing the collection of information. An agency may not conduct or sponsor, and a person is not required to respond to, a collection of information unless it displays a currently valid OMB control number. Send comments regarding this burden estimate or any other aspect of this collection of information, including suggestions for reducing burden, to: Stephen Provasnik, National Center for Education Statistics, U.S. Department of Education, 1990 K Street NW, Room 8123, Washington, DC 20006-5650. Do not return the completed form to this address.

Thank you.

62

# **TIMSS 2015**

#### **About You**

1

#### What year did you start teaching?

Please write in a year.

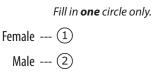
2

## At the end of this school year, how many years will you have taught altogether?

\_\_\_\_\_years Please **round** to the nearest whole number.

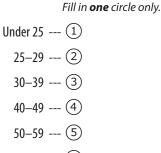
3

#### Are you female or male?



4

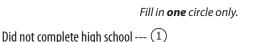
#### How old are you?



#### 60 or more --- 6

#### 5.

## What is the <u>highest</u> level of formal education you have completed?



High school graduate --- (2)

## (If you have not completed more than high school, go to question 7)

Associate's degree (2-year college program) --- ③

Bachelor's degree (4-year college program) --- ④


Master's degree or professional degree (MD, DDS, lawyer, minister) --- (5)

Doctorate (Ph.D., or Ed.D.) --- 6

#### 6

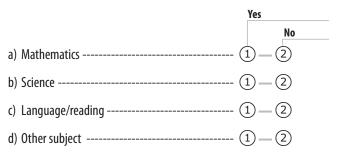
## A. During your college or university education, what was your <u>major or main</u> area(s) of study?

Fill in only **one** circle for each row.



#### B. If your major or main area of study was education, did you have a specialization in any of the following?

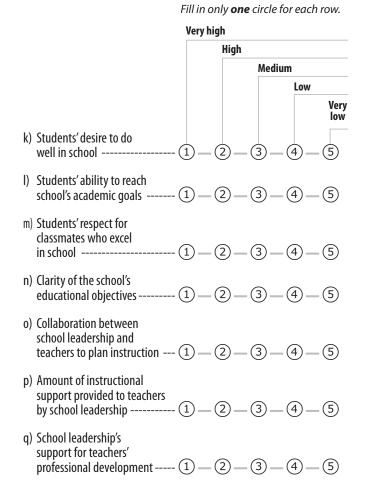
Fill in only **one** circle for each row.



#### 7

#### How would you characterize each of the following within your school?

	Fill in only <b>o</b>	<b>ne</b> circle for each row.	
	Very high		
	Hig	h	
		Medium	
		Low	
		Very Iow	
a) Teachers' understanding of the school's curricular goals	- (1) - (2)	-3-4-5	
<ul> <li>b) Teachers' degree of success in implementing the school's curriculum</li> </ul>	-(1)-(2)	-3-4-5	
c) Teachers' expectations for student achievement	- (1) - (2)	-3-4-5	
d) Teachers working together to improve student achievement	-1-2	-3-4-5	
e) Teachers' ability to inspire students	-1-2	-3-4-5	
f) Parental involvement in school activities	-1-2	-3-4-5	
g) Parental commitment to ensure that students are ready to learn	-1-2-	-3-4-5	
h) Parental expectations for student achievement	-1-2	-3-4-5	
i) Parental support for student achievement	-1-2	-3-4-5	
<li>j) Parental pressure for the school to maintain high academic standards</li>	-1-2	_3_4_5	





Thinking about your current school, indicate the extent to which you agree or disagree with each of the following statements.

	Agree a lot
	Agree a little
	Disagree a little
	Disagree a lot
a) This school is located in a safe neighborhood	1-2-3-4
b) I feel safe at this school	1-2-3-4
c) This school's security policies and practices are sufficient	1-2-3-4
d) The students behave in an orderly manner	1-2-3-4
e ) The students are respectful of the teachers	1-2-3-4
f) The students respect school property	1-2-3-4
g) This school has clear rules about student conduct	1-2-3-4

h) This school's rules are enforced in a fair and consistent manner ------ 1 2 3 4 9

#### In your current school, how severe is each problem?

	Fill in	only <b>or</b>	<b>e</b> circle	for each row.
	Not a	problen	n	
		Mino	r probler	n
			Mode	erate problem
				Serious problem
a) The school building needs significant repair	-1-	2=	3-	- (4)
b) Teachers do not have adequate workspace (e.g., for preparation, collaboration, or meeting with students)	-1-	2	- 3 -	_ (4)
<ul> <li>c) Teachers do not have adequate instructional materials and supplies</li> </ul>	-1-	2	3	- (4)
d) The school classrooms are not cleaned often enough	-1-	2-	_3_	- 4
e) The school classrooms need maintenance work	-1-	2		- 4
f) Teachers do not have adequate technological resources	-1-	2	- 3 -	- (4)
g) Teachers do not have adequate support for using technology	-1-	2	- 3 -	- (4)



How often do you have the following types of interactions with other teachers?

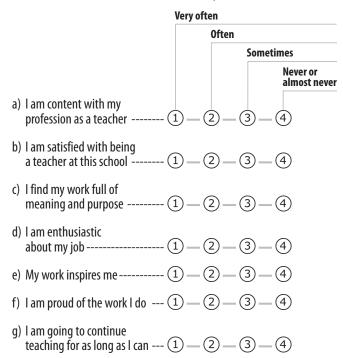
	Fill in only <b>one</b> circle for each row.
	Very often
	Often
	Sometimes
	Never or almost never
a) Discuss how to teach a particular topic	1) 2) 3) 4)
b) Collaborate in planning and preparing instructional materials	1-2-3-4
c) Share what I have learned about my teaching experiences	
d) Visit another classroom to learn more about teaching	-1-2-3-4

- e) Work together to try out new ideas ------ 1 2 3 4
- f) Work as a group on implementing the curriculum ------ 1 2 3 4
- g) Work with teachers from other grades to ensure continuity in learning ------ (1) - (2) - (3) - (4)

11

## How often do you feel the following way about being a teacher?

Fill in only **one** circle for each row.



12

## Indicate the extent to which you agree or disagree with each of the following statements.

#### Fill in only **one** circle for each row.

	Agree a lot	
	Agree a little	
	Disag	ree a little Disagree
		alot
a) There are too many students in the classes	-1-2-3-	4
b) I have too much material to cover in class	-1-2-3-	4
c) I have too many teaching hours	-1-2-3-	4
d) I need more time to prepare for class	-1-2-3-	4
e) I need more time to assist individual students	-1-2-3-	4
f) I feel too much pressure from parents	-1-2-3-	4
g) I have difficulty keeping up with all of the changes to the curriculum	-1-2-3-	(4)
h) I have too many administrativ		

### 13

### A. How many students are in this class?

\_\_\_\_\_ students *Write in the number*.

## B. How many of the students in question 13A are in fourth grade?

\_\_\_\_\_ fourth-grade students *Write in the number.* 

14

## How many fourth-grade students experience difficulties understanding <u>spoken</u> English?

\_\_\_\_\_ students in this class *Write in the number.* 

15

## How often do you do the following in teaching this class?

	Fill in only <b>one</b> circle for each row. <b>Every or almost every lesson</b>
	About half the lessons
	Some lessons
	Never
a) Relate the lesson to students' daily lives	(1)-(2)-(3)-(4)
b) Ask students to explain their answers	
c) Bring interesting materials to class	(1)-(2)-(3)-(4)
<ul> <li>d) Ask students to complete challenging exercises that require them to go beyond the instruction</li> </ul>	
e) Encourage classroom discussions among students	
f) Link new content to students' prior knowledge	1-2-3-4
g) Ask students to decide their own problem solving procedures	1-2-3-4
h) Encourage students to	

h) Encourage students to express their ideas in class ---- 1 - 2 - 3 - 4

16

## In your view, to what extent do the following limit how you teach this class?

	Fill in only <b>one</b> circle for each row.
	Not at all
	Some
	A lot
a) Students lacking prerequisite knowledge or skills	<u>-</u> 1 - 2 - 3
b) Students suffering from lack of basic nutrition	
c) Students suffering from not enough sleep	
d) Disruptive students	1) 2) 3)
e) Uninterested students	1) 2) 3)
f) Students with physical disabilities	
g) Students with mental, emotional, or psychological disabilities	

Questions 17 - 19 ask about mathematics instruction for the <u>fourth-grade</u> students in the TIMSS class.

17


In a typical week, how much time do you spend teaching mathematics to the students in this class?

\_\_\_\_\_ minutes per week Write in the number of minutes per week. Please convert the number of hours into minutes.

18

#### In teaching mathematics to this class, how would you characterize your confidence in doing the following?

Fill in only **one** circle for each row.



### 19 🗖

In teaching mathematics to this class, how often do you ask students to do the following?

Fill in only **one** circle for each row.

	Every o	or almost	every le	sson
		About	About half the lessons	
			Some	essons
				Never
Listen to me explain new mathematics content	1-	2—	3—	4
Listen to me explain how to solve problems	1-	2—	3—	4
Memorize rules, procedures, and facts	1-	2—	3—	4
) Work problems (individually or with peers) with my guidance-	1-	2—	3—	4
Work problems together in the				
whole class with direct guidance from me	1-	2—	3—	4
Work problems (individually or				
with peers) while I am occupied by other tasks	1-	2—	3—	4
) Take a written test or quiz	1-	2—	3—	4
) Work in mixed ability groups	1-	2—	3—	4
Work in same ability groups	1-	2—	3—	4

Questions 20 - 21 ask about resources for teaching mathematics to the <u>fourth-grade</u> students in the TIMSS class.

### 20

## Are the students in this class permitted to use calculators during mathematics lessons?

Fill in **one** circle only.

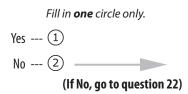
Yes, with unrestricted use --- (1)

Yes, with restricted use -- (2)

No, calculators are not permitted --- (3)

### 21

A. Do the students in this class have computers (including tablets) available to use during their mathematics lessons?



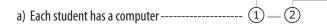
### lf Yes,

#### B. What access do the students have to computers?

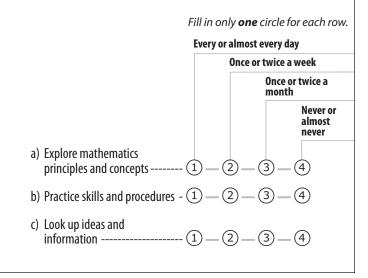
Fill in only **one** circle for each row.

Yes

No



- b) The class has computers that students can share ----- 1 2
- c) The school has computers that the class can use sometimes ------ 1 2
- C. How often do you have the students do the following activities on computers during mathematics lessons?



### **Mathematics Topics Taught to the TIMSS Class**

Question 22 asks about the topics taught and the content covered in teaching mathematics to the <u>fourth-grade</u> students in the TIMSS class.

22

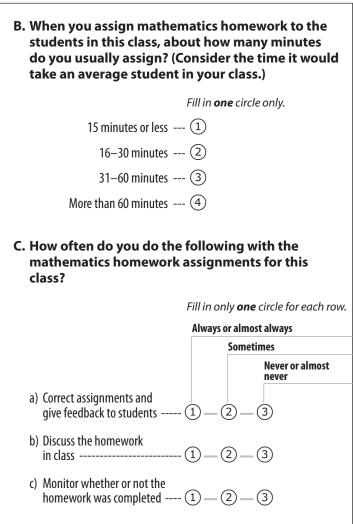
The following list includes the main topics addressed by the TIMSS mathematics test. Choose the response that best describes when the students in this class have been taught each topic. If a topic was in the curriculum before the <u>fourth grade</u>, please choose "Mostly taught before this year." If a topic was taught half this year but not yet completed, please choose "Mostly taught this year." If a topic is not in the curriculum, please choose "Not yet taught or just introduced."

	Fill in only <b>one</b> circle for each row.
	Mostly taught before this year
	Mostly taught this year
	Not yet taught or just introduced
A. Number	
a) Concepts of whole numbers, including place value and ordering	
b) Adding, subtracting, multiplying, and/or dividing with whole numbers	
c) Concepts of multiples and factors; odd and even numbers	
d) Concepts of fractions (fractions as parts of a whole or of a collection, or as a location on a number line)	
e) Adding and subtracting with fractions, comparing and ordering fractions	
f) Concepts of decimals, including place value and ordering, adding and subtracting with decimals	
g) Number sentences (finding the missing number, modeling simple situations with number sentences)	
h) Number patterns (extending number patterns and finding missing terms)	
B. Geometric Shapes and Measures	
a) Lines: measuring, estimating length of; parallel and perpendicular lines	
b) Comparing and drawing angles	
c) Using informal coordinate systems to locate points in a plane (e.g., in square B4)	
d) Elementary properties of common geometric shapes	
e) Reflections and rotations	
f) Relationships between two-dimensional and three-dimensional shapes	
g) Finding and estimating areas, perimeters, and volumes	
C. Data Display	
a) Reading and representing data from tables, pictographs, bar graphs, or pie charts	
b) Drawing conclusions from data displays	

Question 23 asks about mathematics homework for the <u>fourth-grade</u> students in the TIMSS class.

- 23 🗖
  - A. How often do you usually assign mathematics homework to the students in this class?

Fill in one circle only. I do not assign mathematics homework --- 1 (Go to question 24) Less than once a week --- 2 1 or 2 times a week --- 3 3 or 4 times a week --- 4 Every day --- 5

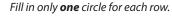


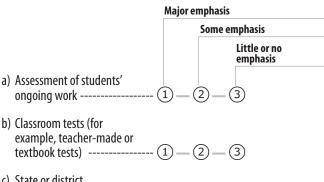
Mathematics Assessment of the TIMSS Class

Question 24 asks about mathematics assessment for the <u>fourth-grade</u> students in the TIMSS class.

24

How much emphasis do you place on the following sources to monitor students' progress in mathematics?





c) State or district achievement tests ------ (1) --- (2) --- (3)



In the past two years, have you participated in professional development in any of the following?

	Fill in only <b>one</b> circle for each row.
	Yes
	No
a) Mathematics content	
b) Mathematics pedagogy/instruc	tion $(1) - (2)$
c) Mathematics curriculum	
d) Integrating information technology into mathematics -	
e) Improving students' critical thir problem solving skills	nking or ① — ②
f) Mathematics assessment	
g) Addressing individual students	′needs (1) — (2)

### 26

In the past two years, how many hours in total have you spent in formal in-service/professional development (e.g., workshops, seminars) for mathematics?

Fill in **one** circle only.



27 📩

### How well prepared do you feel you are to teach the following mathematics topics? If a topic is not in the <u>fourth-grade</u> curriculum or you are not responsible for teaching this topic, please choose "Not applicable."

	Fill in only <b>one</b> circle for each row.		
	Not applicable		
	Very well prepared		
	Somewhat prepared		
	Not well prepared		
A. Number			
a) Concepts of whole numbers, including place value and ordering			
b) Adding, subtracting, multiplying, and/or dividing with whole numbers			
c) Concepts of multiples and factors; odd and even numbers			
d) Concepts of fractions (fractions as parts of a whole or of a collection, or as a location on a number line)			
e) Adding and subtracting with fractions, comparing and ordering fractions			
f) Concepts of decimals, including place value and ordering, adding and subtracting with decimals			
g) Number sentences (finding the missing number, modeling simple situations with number sentences)			
h) Number patterns (extending number patterns and finding missing terms)			
B. Geometric Shapes and Measures			
a) Lines: measuring, estimating length of; parallel and perpendicular lines			
b) Comparing and drawing angles			
c) Using informal coordinate systems to locate points in a plane (e.g., in square B4)			
d) Elementary properties of common geometric shapes			
e) Reflections and rotations			
f) Relationships between two-dimensional and three-dimensional shapes			
g) Finding and estimating areas, perimeters, and volumes			
C. Data Display			
a) Reading and representing data from tables, pictographs, bar graphs, or pie charts			
b) Drawing conclusions from data displays			

Questions 28 - 30 ask about science instruction for the <u>fourth-grade</u> students in the TIMSS class.

28

A. Is science taught mainly as a separate subject (i.e., not integrated with other subjects) to the students in this class?

Fill in **one** circle only.

Yes --- 1 No --- 2

B. Please estimate the time that you spend on science topics with students in this class.

\_\_\_\_\_ minutes per week Write in the number of minutes per week. Please convert the number of hours into minutes.

### 29

### In teaching science to this class, how would you characterize your confidence in doing the following?

Fill in only **one** circle for each row.

	1 111 111		ie circie	ioi euciriow.
	Very	high		
		High		
			Medi	um
				Low
a) Inspiring students to learn science	- (1) -	_ 2 _	_3_	- (4)
b) Explaining science concepts or principles by doing science experiments	- (1) -	_2_	3	- (4)
<ul> <li>c) Providing challenging tasks for the highest achieving students</li> </ul>	- (1) -	_ 2 _	_ (3) _	- (4)
d) Adapting my teaching to engage students' interest	- (1) -	_2_	_3_	- (4)
e) Helping students appreciate the value of learning science	- (1) -	_ 2 _	- 3 -	- 4
f) Assessing student comprehension of science	- (1) -	_2_	_3_	- (4)
g) Improving the understanding of struggling students	- (1) -	_ 2 _	_3_	- (4)
h) Making science relevant to students	- (1) -	_ 2 _	_3_	- (4)
i) Developing students' higher-order thinking skills	- (1) -	_ (2) _	_ (3) _	- (4)
i) Teaching science using inguiry	,			

30

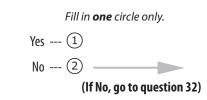
In teaching science to the students in this class, how often do you ask them to do the following?

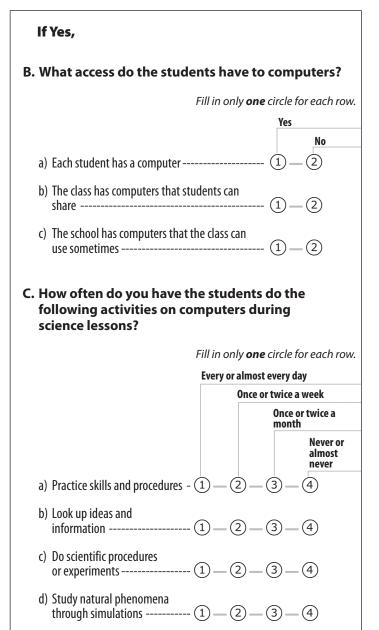
	Fill in	only <b>or</b>	<b>ne</b> circle	for each row.
	Every	/ or almo	st every	lesson
		About half the lessons		
			Som	e lessons
				Never
a) Listen to me explain new science content	- (1) -	_2_	_ (3) _	- (4)
<ul> <li>b) Observe natural phenomena such as the weather or a plant growing and describe what they see</li> </ul>	- (1) -	- 2 -	- 3 -	- 4
c) Watch me demonstrate an experiment or investigation	- (1) -	_ (2) _	_ (3) _	- (4)
d) Design or plan experiments or investigations	- (1) -	- 2 -	_ (3) _	- (4)
e) Conduct experiments or investigations	- (1) -	- 2 -	- 3 -	- (4)
f) Present data from experiments or investigations	- (1) -	_ (2) _	_ (3) _	-(4)
g) Interpret data from experiments or investigations	- (1) -	- 2 -	_ (3) _	- (4)
h) Use evidence from experiment or investigations to support conclusions	- 1) —	_ 2 _	_ (3) _	- 4
i) Read their textbooks or other resource materials	- (1) -	_2_	_3_	- (4)
<ul> <li>j) Have students memorize facts and principles</li> </ul>	- (1) -	_ (2) _	_ (3) _	- (4)
k) Do field work outside the class	1-	- (2) -	- (3) -	- (4)
I) Take a written test or quiz	-1-	- 2 -	- 3 -	- (4)
m) Work in mixed ability groups -	-1-	- (2) -	- 3 -	- 4
n) Work in same ability groups $-$	-1-	- 2 -	- 3 -	- (4)

Question 31 asks about resources for teaching science to the <u>fourth-grade</u> students in the TIMSS class.

31

A. Do the students in this class have computers (including tablets) available to use during their science lessons?





### **Science Topics Taught to the TIMSS Class**

Question 32 asks about the topics taught and the content covered in teaching science to the <u>fourth-grade</u> students in the TIMSS class.

#### 32

The following list includes the main topics addressed by the TIMSS science test. Choose the response that best describes when the students in this class have been taught each topic. If a topic was in the curriculum before the <u>fourth grade</u>, please choose "Mostly taught before this year." If a topic was taught half this year but not yet completed, please choose "Mostly taught this year." If a topic is not in the curriculum, please choose "Not yet taught or just introduced."

Fill in only one circle for each row. Mostly taught before this year Mostly taught this year Not yet taught or iust introduced **A. Life Science** a) Characteristics of living things and the major groups of living things (e.g., mammals, birds, insects, ------(1) (2) (3) flowering plants) ----b) Major body structures and their functions in humans, other animals, and plants ------(1) (2) (3) c) Life cycles of common plants and animals (e.g., humans, butterflies, frogs, flowering plants) ------ (1) (2) (3)d) Understanding that some characteristics are inherited and some are the result of the environment ------(1) - (2) - (2)e) How physical features and behaviors help living things survive in their environments ------(1) - (2) - (2)f) Relationships in communities and ecosystems (e.g., simple food chains, predator-prey relationships, (1) = (2) = (3)human impacts on the environment) -----g) Human health (transmission and prevention of diseases, symptoms of health and illness, importance of a healthy diet and exercise) ------ (1 - 2 - 3)**B. Physical Science** c) Mixtures and how to separate a mixture into its components (e.g., sifting, filtering, evaporation, using a magnet) ----- (1) (2) (3)d) Chemical changes in everyday life (e.g., decaying, burning, rusting, cooking) ------(1) (1) (2) (3) e) Common sources of energy (e.g., the Sun, electricity, wind) and uses of energy (heating and cooling homes, a cooling nonies, ------(1) \_ (2) \_ (3) providing light) -----f) Light and sound in everyday life (e.g., understanding shadows and reflection, understanding that vibrating objects make sound) ------h) Properties of magnets (e.g., knowing that like poles repel and opposite poles attract, recognizing that magnets nizing tildt illdyliets -----(1) --- (2) --- (3) can attract some objects) -----i) Forces that cause objects to move (e.g., gravity, pushing/pulling) ------(1) - (2) - (3)

32 (continued)

Choose the response that best describes when the students in this class have been taught each topic. If a topic was in the curriculum before the <u>fourth grade</u>, please choose "Mostly taught before this year." If a topic was taught half this year but not yet completed, please choose "Mostly taught this year." If a topic is not in the curriculum, please choose "Not yet taught or just introduced."

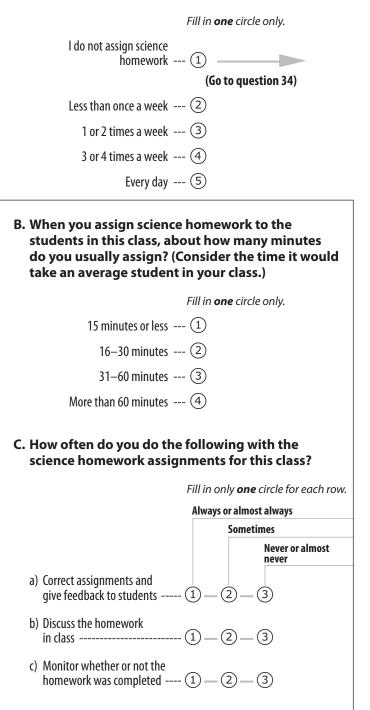
Fill in only **one** circle for each row.

		Most	tly taught befor	re this year
			Mostly tau	ght this year
			No ju:	ot yet taught or st introduced
C	. Earth Science			
a)	Common features of the Earth's landscape (e.g., mountains, plains, deserts, rivers, oceans) and their relationship to human use (farming, irrigation, land development)	1-	2-3	
b)	Where water is found on the Earth and how it moves in and out of the air (e.g., evaporation, rainfall, cloud formation, dew formation)	1-	-2-3	
c)	Understanding that weather can change from day to day, from season to season, and by geographic location	1-	-2-3	
d)	Understanding what fossils are and what they can tell us about past conditions on Earth	1-	-2-3	
e)	Objects in the solar system (the Sun, the Earth, the Moon, and other planets) and their movements (the Earth and other planets revolve around the Sun, the Moon revolves around the Earth)	1-	2-3	
f)	Understanding how day and night result from the Earth's rotation on its axis and how the Earth's rotation results in changing shadows throughout the day	1-	2-3	
g)	Understanding how seasons are related to the Earth's annual movement around the Sun	1-	2-3	

Question 33 asks about science homework for the <u>fourth-grade</u> students in the TIMSS class.

### 33 -

A. How often do you usually assign science homework to the students in this class?

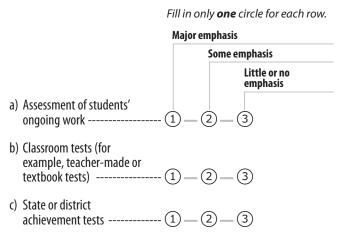


Science Assessment of the TIMSS Class

Question 34 asks about science assessment for the <u>fourth-grade</u> students in the TIMSS class.

34 -

### How much emphasis do you place on the following sources to monitor students' progress in science?





In the past two years, have you participated in professional development in any of the following?

	Fill in only <b>one</b> circle for each row.
	Yes
	No
a) Science content	
b) Science pedagogy/instruction -	
c) Science curriculum	
d) Integrating information technology into science	
e) Improving students' critical thin inquiry skills	king or (1) — (2)
f) Science assessment	
g) Addressing individual students'	needs (1) — (2)
h) Integrating science with other s (e.g., mathematics, technology)	ubjects ① — ②

### 36

In the past two years, how many hours in total have you spent in formal in-service/professional development (e.g., workshops, seminars) for science?

Fill in **one** circle only.

None --- ① Less than 6 hours --- ②

16-35 hours --- (4)

More than 35 hours --- (5)

### 37 📩

How well prepared do you feel you are to teach the following science topics?

If a topic is not in the <u>fourth-grade</u> curriculum or you are not responsible for teaching this topic, please choose "Not applicable."

Fill in on	Fill in only <b>one</b> circle for each row.		
	Not applicable		
	Very well prepared		
	Somewhat prepared		
	Not well prepared		
A. Life Science			
a) Characteristics of living things and the major groups of living things (e.g., mammals, birds, insects, flowering plants)	-1-2-3-4		
b) Major body structures and their functions in humans, other animals, and plants	-1-2-3-4		
c) Life cycles of common plants and animals (e.g., humans, butterflies, frogs, flowering plants)	-1-2-3-4		
d) Understanding that some characteristics are inherited and some are the result of the environment	-1-2-3-4		
e) How physical features and behaviors help living things survive in their environments	-1-2-3-4		
f) Relationships in communities and ecosystems (e.g., simple food chains, predator-prey relationships, human impacts on the environment)	-1-2-3-4		
g) Human health (transmission and prevention of diseases, symptoms of health and illness, importance of a healthy diet and exercise)	-1-2-3-4		
B. Physical Science			
a) States of matter (solid, liquid, gas) and properties of the states of matter (volume, shape); how the state of matter changes by heating or cooling	-1-2-3-4		
<ul> <li>b) Classifying materials based on physical properties (e.g., weight/mass, volume, conducting heat, conducting electricity, magnetic attraction)</li></ul>	-1-2-3-4		
c) Mixtures and how to separate a mixture into its components (e.g., sifting, filtering, evaporation, using a magnet)	-1-2-3-4		
d) Chemical changes in everyday life (e.g., decaying, burning, rusting, cooking)	-1-2-3-4		
<ul> <li>e) Common sources of energy (e.g., the Sun, electricity, wind) and uses of energy (heating and cooling homes, providing light)</li> </ul>	-1-2-3-4		
<ul> <li>f) Light and sound in everyday life (e.g., understanding shadows and reflection, understanding that vibrating objects make sound)</li> </ul>	-1-2-3-4		
g) Electricity and simple circuits (e.g., identifying materials that are conductors, recognizing that electricity can be changed to light or sound, knowing that a circuit must be complete to work correctly)			
h) Properties of magnets (e.g., knowing that like poles repel and opposite poles attract, recognizing that magnets can attract some objects)	-1-2-3-4		
i) Forces that cause objects to move (e.g., gravity, pushing/pulling)	-1-2-3-4		

How well prepared do you feel you are to teach the following science topics? If a topic is not in the <u>fourth-grade</u> curriculum or you are not responsible for teaching t "Not applicable."	his topic, please choose
Fill in or	nly <b>one</b> circle for each row.
	Not applicable
	Very well prepared
	Somewhat prepared
	Not well prepared
C. Earth Science	
a) Common features of the Earth's landscape (e.g., mountains, plains, deserts, rivers, oceans) and their relationship to human use (farming, irrigation, land development)	(1)-(2)-(3)-(4)
b) Where water is found on the Earth and how it moves in and out of the air (e.g., evaporation, rainfall, cloud formation dew formation)	
c) Understanding that weather can change from day to day, from season to season, and by geographic location	1-2-3-4
d) Understanding what fossils are and what they can tell us about past conditions on Earth	1-2-3-4
e) Objects in the solar system (the Sun, the Earth, the Moon, and other planets) and their movements (the Earth and other planets revolve around the Sun, the Moon revolves around the Earth)	
f) Understanding how day and night result from the Earth's rotation on its axis and how the Earth's rotation results in changing shadows throughout the day	(1)-(2)-(3)-(4)
g) Understanding how seasons are related to the Earth's annual movement around the Sun	1-2-3-4

# Thank You

Thank you for the thought, time, and effort you have put into completing this questionnaire.





TRENDS IN INTERNATIONAL MATHEMATICS AND SCIENCE STUDY

## Teacher Questionnaire

Grade 4



© IEA, 2014 International Association for the Evaluation of Educational Achievement

timss.bc.edu

# TIMSS 2015

Place Label Here	
School ID:	
Class ID:	
Teacher ID:	
Link #: Subject:	
Checksum:	

TRENDS IN INTERNATIONAL MATHEMATICS AND SCIENCE STUDY

## Teacher Questionnaire Mathematics

### Grade 8

National Center for Education Statistics U.S. Department of Education 1990 K St. NW Washington, DC 20006-5650



TIMSS & PIRLS International Study Center Lynch School of Education, Boston College

© IEA, 2014

U.S. participation in this study is sponsored by the National Center for Education Statistics (NCES), U.S. Department of Education, and authorized by the Education Sciences Reform Act of 2002 (20 U.S.C., § 9543). Your responses are protected by federal statute (20 U.S.C., § 9573) and may be used only for statistical purposes and may not be disclosed, or used, in identifiable form for any other purpose except as required by law.

According to the Paperwork Reduction Act of 1995, no persons are required to respond to a collection of information unless such collection displays a valid OMB control number. The valid OMB control number for this voluntary information collection is 1850-0695. The time required to complete this information collection is estimated to average 30 minutes per respondent, including the time to review instructions, search existing data resources, gather the data needed, and complete and review the information collection. If you have any comments concerning the accuracy of the time estimate(s), suggestions for improving the form, or comments or concerns regarding the status of your individual submission of this form, write directly to: Trends in International Mathematics and Science Study (TIMSS), National Center for Education Statistics, U.S. Department of Education, 1990 K Street, N.W., Washington, D.C. 20006. OMB No. 1850-0695, Approval Expires 9/30/2017.

### **Teacher** Questionnaire

Your school has agreed to participate in TIMSS 2015 (Trends in International Mathematics and Science Study), an educational research project sponsored by the International Association for the Evaluation of Educational Achievement (IEA). TIMSS measures trends in student achievement in mathematics and science and studies differences in national education systems in almost 60 countries in order to help improve teaching and learning worldwide.

This questionnaire is addressed to teachers of eighth-grade students and seeks information about teachers' academic and professional backgrounds, classroom resources, instructional practices, and attitudes toward teaching. Since your class has been selected as part of a nationwide sample, your responses are very important in helping to describe eighth-grade education in the United States.

Some of the questions in the questionnaire refer to the "TIMSS class" or "this class." This is the class that is identified on the front of this booklet and that will be tested as part of TIMSS in your school. If you teach some but not all of the students in the TIMSS class, please think only of the students that you teach when answering these class-specific questions. It is important that you answer each question carefully so that the information that you provide reflects your situation as accurately as possible.

Since TIMSS is an international study and all countries are using the same questionnaire, you may find that some of the questions seem unusual or are not entirely relevant to you or schools in the United States. Nevertheless, it is important that you do your best to answer all of the questions so comparisons can be made across countries in the studies.

It is estimated that you will need approximately 30 minutes to complete this questionnaire. We appreciate the time and effort that this takes and thank you for your cooperation and contribution.

When you have completed the questionnaire, please return it to the TIMSS school coordinator.

NCES is authorized to collect information from the questionnaire under the Education Science Reform Act of 2002 (ESRA 2002), 20 U.S. Code, § 9543. You do not have to provide the information requested. However, the information you provide will help the U.S. Department of Education's ongoing efforts to understand better how the educational system in the United States compares to that in other countries. There are no penalties should you choose not to participate in this study. Your answers may be used only for statistical purposes and may not be disclosed, or used, in identifiable form for any other purpose except as required by law (20 U.S. Code, § 9573). Your response will be combined with those from other participants to produce summary statistics and reports.

This survey is estimated to take an average of 30 minutes, including time for reviewing instructions, and completing and reviewing the collection of information. An agency may not conduct or sponsor, and a person is not required to respond to, a collection of information unless it displays a currently valid OMB control number. Send comments regarding this burden estimate or any other aspect of this collection of information, including suggestions for reducing burden, to: Stephen Provasnik, National Center for Education Statistics, U.S. Department of Education, 1990 K Street NW, Room 8123, Washington, DC 20006-5650. Do not return the completed form to this address.

Thank you.

**TIMSS 2015** Grade 8 Teacher Questionnaire — Mathematics

### **About You**

1

### What year did you start teaching?

Please write in a year.

2

At the end of this school year, how many years will you have taught altogether?

\_\_\_\_\_years Please **round** to the nearest whole number.

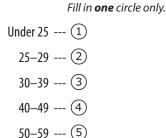
3

#### Are you female or male?



4

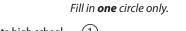
#### How old are you?



### 60 or more --- 6

#### **5** I

### What is the <u>highest</u> level of formal education you have completed?



Did not complete high school --- (1)

High school graduate --- 2

#### (If you have not completed more than high school, go to question 7)

Associate's degree (2-year college program) --- ③

Bachelor's degree (4-year college program) --- ④

Master's degree or professional degree (MD, DDS, lawyer, minister) --- (5)

Doctorate (Ph.D., or Ed.D.) --- 6

6

### During your college or university education, what was your <u>major or main</u> area(s) of study?

#### Fill in only **one** circle for each row.

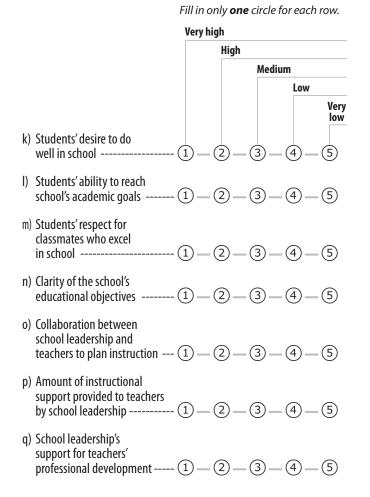
	Yes
	No
a) Mathematics	1-2
b) Biology	1-2
c) Physics	1-2
d) Chemistry	1-2
e) Earth Science	1-2
f) Education-Mathematics	1-2
g) Education—Science	1-2
h) Education—General	1-2
i) Other	1-2

7

#### How would you characterize each of the following within your school?

	Fill in	only <b>on</b>	<b>e</b> circle	for eac	h row.
	Very l	nigh			
		High			
			Med	ium	
				Low	
					Very Iow
a) Teachers' understanding of the school's curricular goals	(1)	2	3		- (5)
b) Teachers' degree of success in implementing the school's curriculum	(1)	2-	- 3 -		- (5)
c) Teachers' expectations for student achievement	(1)	2	3	- (4) -	- (5)
d) Teachers working together to improve student achievement	(1)	2	3		- (5)
e) Teachers' ability to inspire students	(1)	2	- (3) -	- (4) -	- (5)
f) Parental involvement in school activities	(1)	2	- (3) -	- (4) -	- (5)
g) Parental commitment to ensure that students are ready to learn	(1)	2	3		- (5)
h) Parental expectations for student achievement	(1)	2	- (3) -	- (4) -	- (5)
i) Parental support for student achievement	(1)	2	- (3) -	- (4) -	- (5)
j) Parental pressure for the school to maintain high					Ē

academic standards ------ (1) - (2) - (3) - (4) - (5)





Thinking about your current school, indicate the extent to which you agree or disagree with each of the following statements.

	Agree a lot
	Agree a little
	Disagree a little
	Disagree a lot
a) This school is located in a safe neighborhood	1-2-3-4
b) I feel safe at this school (	1-2-3-4
c) This school's security policies and practices are sufficient (	1-2-3-4
d) The students behave in an orderly manner	1-2-3-4
e ) The students are respectful of the teachers (	1-2-3-4
f) The students respect school property (	1-2-3-4
g) This school has clear rules about student conduct (	1-2-3-4

h) This school's rules are enforced in a fair and consistent manner ------ 1 2 3 4 9

### In your current school, how severe is each problem?

Fill in only **one** circle for each row.

			,		
		Not a pi	roblem		
			Minor pro	oblem	
			I	Moderate	problem
					erious roblem
a) The school b significant r	ouilding needs epair	(1) (	2-3	3)-4	)
preparation	not have orkspace (e.g., fo , collaboration, with students) -		2-3	3)-4	)
c) Teachers do adequate in materials ar		(1) (	2-3	9-4	)
d) The school c not cleaned	lassrooms are often enough	(1) (	2-3	9-4	)
e) The school c maintenanc	lassrooms need e work	(1) (	2-3	3)-(4)	)
f) Teachers do adequate te resources		(1) (	2-3	8)-4	)
g) Teachers do adequate su using techne		(1) (	2-3	3)-4	)

Grade 89 Teacher Questionnaire — Mathematics



How often do you have the following types of interactions with other teachers?

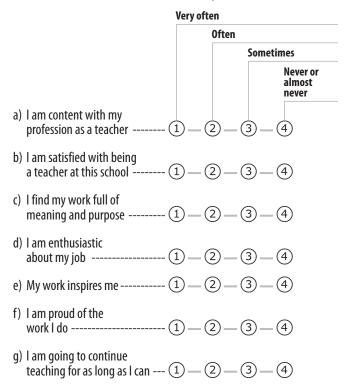
Fill in only <b>one</b> circle for each row.				
Very often				
		Often		
		S	ometimes	
			Never or almost never	
a) Discuss how to teach a particular topic	(1) (2	2)-3	)(4)	
b) Collaborate in planning and preparing instructional materials	(1) (2	2)—(3)	)_(4)	
c) Share what I have learned about my teaching experiences	(1)-(2	2)—(3	)_4	
d) Visit another classroom to learn more about teaching	-1-2	2)—(3	)(4)	
e) Work together to try out new ideas	(1)-(2	2)—3	)(4)	
f) Work as a group on implementing the curriculum	(1) (2	2)—(3)	)_(4)	

- g) Work with teachers from other grades to ensure

11

### How often do you feel the following way about being a teacher?

Fill in only **one** circle for each row.



12

### Indicate the extent to which you agree or disagree with each of the following statements.

	Agre	e a lot		
		Agree	a little	
			Disagre	ee a little
				Disagree a lot
a) There are too many students in the classes	- (1) -	2	3—	(4)
b) I have too much material to cover in class	- (1) -	2	3—	4
c) I have too many teaching hours	- (1) -	2	3—	4
d) I need more time to prepare for class	- (1) -	2	3—	4
e) I need more time to assist individual students	- (1) -	2	3—	4
f) I feel too much pressure from parents	- (1) -	2	3—	4
g) I have difficulty keeping up with all of the changes to the curriculum	- (1) -	2	3-	4
h) I have too many			0	

administrative tasks ------ (1) - (2) - (3) - (4)

Questions 13 -16 ask about instruction for the eighth-grade students in the TIMSS class.

### 13

How many students are in this class?

\_\_\_\_\_ students Write in the number.

14

How many eighth-grade students experience difficulties understanding <u>spoken</u> English?

\_\_\_\_\_ students in this class *Write in the number.* 

15 ı

How often do you do the following in teaching this class?

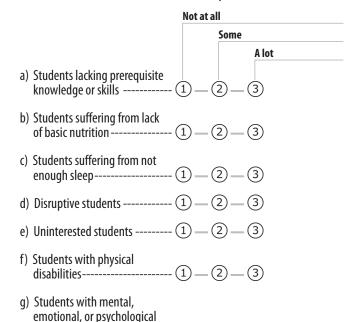
Fill in only **one** circle for each row.

Every or almost every lesson About half the lessons Some lessons Never a) Relate the lesson to students' daily lives ----- (1) - (2) - (3) - (4)b) Ask students to explain their answers ------ (1) - (2) - (3) - (4)c) Ask students to complete challenging exercises that require them to go beyond the instruction ------ (1) - (2) - (3) - (4)d) Encourage classroom discussions among students ------ (1) - (2) - (3) - (4) e) Link new content to students' prior knowledge --- (1) - (2) - (3) - (4) f) Ask students to decide their own problem solving procedures ------ (1) - (2) - (3) - (4) g) Encourage students to express their ideas in class ---(1)-(2)-(3)-(4)

16

In your view, to what extent do the following limit how you teach this class?

Fill in only one circle for each row.



disabilities-----(1) = (2) = (3)

Questions 17 - 20 ask about mathematics instruction for the <u>eighth-grade</u> students in the TIMSS class.

17

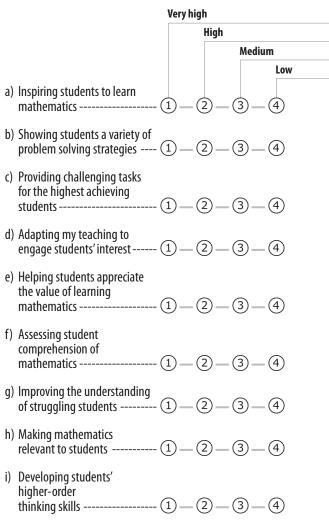
In a typical week, how much time do you spend teaching mathematics to the students in this class?

\_\_\_\_\_ minutes per week Write in the number of minutes per week. Please convert the number of hours into minutes.

18 🛛

### In teaching mathematics to this class, how would you characterize your confidence in doing the following?

Fill in only **one** circle for each row.



### 19

In teaching mathematics to this class, how often do you ask students to do the following?

Fill in only **one** circle for each row.

	Every	or almos	t every	lesson
				e lessons
			Som	e lessons
				Never
) Listen to me explain new mathematics content	- (1) -	2-	3 -	- (4)
) Listen to me explain how to solve problems	-1)-	2	3	-(4)
Memorize rules, procedures, and facts	- (1) -	2	3	-(4)
) Work problems (individually or with peers) with my guidance	-1-	2	3	- (4)
) Work problems together in the whole class with direct guidance from me	-1-	- 2	- 3 -	- 4
Work problems (individually or with peers) while I am occupied by other tasks	-1-	2	3	- 4
<ul> <li>Work on problems for which there is no immediately obvious method of solution</li> </ul>	- (1) -	2	3	- (4)
ı) Take a written test or quiz	-1-	2-	3	-4
) Work in mixed ability groups -	1-	2	3	-(4)
) Work in same ability groups	(1) =	_(2)	(3)	_(4)

20

### Which best describes the mathematics course you are teaching to the class with the TIMSS students?

Fill in **one** circle only.

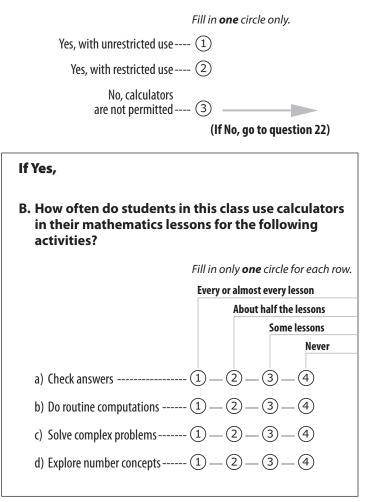
a) Basic or general eighth-grade math (not algebra or pre-algebra) ①
b) Pre-algebra or introduction to algebra (2)
c) Two-year pre-algebra ③
d) Algebra I (one-year course) ④
e) Algebra I (first year of a two-year Algebra I course) (5)
f) Algebra I (second year of two-year Algebra I course) 6
g) Geometry (7)
h) Algebra II (8)
i) Integrated or sequential math (9)
j) Other math class (0)

### Using Calculators and Computers for Teaching Mathematics to the TIMSS Class

Questions 21 - 22 ask about resources for teaching mathematics to the <u>eighth-grade</u> students in the TIMSS class.

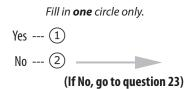
### 21 ı

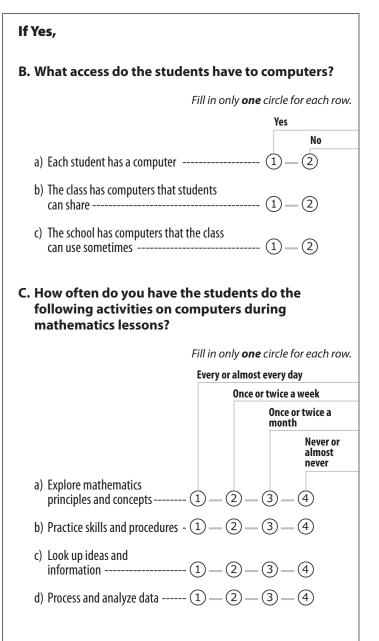
### A. Are the students in this class permitted to use calculators during mathematics lessons?



### 22

A. Do the students in this class have computers (including tablets) available to use during their mathematics lessons?





### **Mathematics Topics Taught to the TIMSS Class**

Question 23 asks about the topics taught and the content covered in teaching mathematics to the <u>eighth-grade</u> students in the TIMSS class.

### 23

The following list includes the main topics addressed by the TIMSS mathematics test. Choose the response that best describes when the students in this class have been taught each topic. If a topic was in the curriculum before the <u>eighth grade</u>, please choose "Mostly taught before this year." If a topic was taught half this year but not yet completed, please choose "Mostly taught this year." If a topic is not in the curriculum, please choose "Not yet taught or just introduced."

Fill in only **one** circle for each row.

	Mostly taught before this year	
	Mostly taught this year	
	Not yet taught or just introduced	
A. Number		
a) Computing with whole numbers	-1-2-3	
b) Comparing and ordering rational numbers	-1-2-3	
c) Computing with rational numbers (fractions, decimals, and integers)	-1-2-3	
d) Concepts of irrational numbers	-1-2-3	
e) Problem solving involving percents or proportions	-1-2-3	
B. Algebra		
a) Simplifying and evaluating algebraic expressions	-1-2-3	
b) Simple linear equations and inequalities	-1-2-3	
c) Simultaneous (two variables) equations	-1-2-3	
d) Numeric, algebraic, and geometric patterns or sequences (extension, missing terms, generalization of patterns)	-1-2-3	
e) Representation of functions as ordered pairs, tables, graphs, words, or equations	-1-2-3	
f) Properties of functions (slopes, intercepts, etc.)	-1-2-3	
C. Geometry		
a) Geometric properties of angles and geometric shapes (triangles, quadrilaterals, and other common polygons)	-1-2-3	
b) Congruent figures and similar triangles	-1-2-3	
c) Relationship between three-dimensional shapes and their two-dimensional representations	-1-2-3	
d) Using appropriate measurement formulas for perimeters, circumferences, areas, surface areas, and volumes	-1-2-3	
e) Points on the Cartesian plane	-1-2-3	
f) Translation, reflection, and rotation	-1-2-3	
D. Data and Chance		
a) Characteristics of data sets (mean, median, mode, and shape of distributions)	-1-2-3	
b) Interpreting data sets (e.g., draw conclusions, make predictions, and estimate values between and beyond given data points)	-1-2-3	
c) Judging, predicting, and determining the chances of possible outcomes		

Question 24 asks about mathematics homework for the <u>eighth-grade</u> students in the TIMSS class.

24

A. How often do you usually assign mathematics homework to the students in this class?

Fill in <b>one</b> circle only.
l do not assign mathematics homework ①
(Go to question 25)
Less than once a week 2
1 or 2 times a week $(3)$
3 or 4 times a week $(4)$
Every day (5)

B. When you assign mathematics homework to the students in this class, about how many minutes do you usually assign? (Consider the time it would take an average student in your class.)

Fill in **one** circle only.

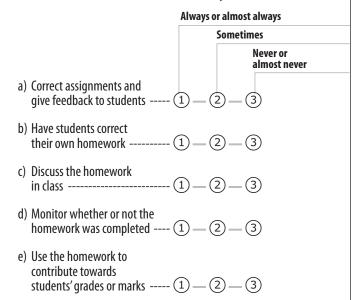
15 minutes or less	1
16–30 minutes	2

- 31–60 minutes ---- (3)
- 61–90 minutes ---- ④

More than 90 minutes ---- (5)

### C. How often do you do the following with the mathematics homework assignments for this class?

Fill in only **one** circle for each row.



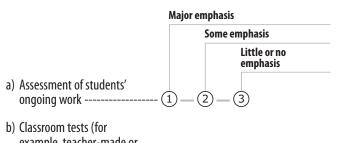
### Mathematics Assessment of the TIMSS Class

Question 25 asks about mathematics assessment for the <u>eighth-grade</u> students in the TIMSS class.

25 ı

How much emphasis do you place on the following sources to monitor students' progress in mathematics?

Fill in only **one** circle for each row.



example, teacher-made or textbook tests) ------ (1) (2) (3) c) State or district

achievement tests------ (1) - (2) - (3)



In the past two years, have you participated in professional development in any of the following?

	Yes
	No
a) Mathematics content (1	-2
b) Mathematics pedagogy/instruction (1	)-2
c) Mathematics curriculum (1	) - 2
d) Integrating information technology into mathematics (1	)-2
e) Improving students' critical thinking or problem solving skills (1	)-2
f) Mathematics assessment (1	)-2
g) Addressing individual students' needs (1	) - 2

27 🗖

In the past two years, how many hours in total have you spent in formal in-service/professional development (e.g., workshops, seminars) for mathematics?

Fill in **one** circle only.

None ---- ① Less than 6 hours ---- ② 6–15 hours ---- ③ 16–35 hours ---- ④

More than 35 hours ---- 5

#### 28

#### How well prepared do you feel you are to teach the following mathematics topics? If a topic is not in the <u>eighth-grade</u> curriculum or you are not responsible for teaching this topic, please choose "Not applicable."

Fill in only **one** circle for each row. Not applicable Very well prepared Somewhat prepared Not well prepared A. Number a) Computing with whole numbers ------(1) (2) (3) (4)b) Comparing and ordering rational numbers ------(1) (2) (3) (4)c) Computing with rational numbers (fractions, decimals, and integers) ------(1) (2) (3) (4) d) Concepts of irrational numbers ------(1) (2) (3) (4)e) Problem solving involving percents or proportions ------(1) (2) (3) (4) B. Algebra a) Simplifying and evaluating algebraic expressions ------(1) (2) (3) (4)b) Simple linear equations and inequalities ------(1) - (2) - (3) - (4)c) Simultaneous (two variables) equations ------(1) (2) (3) (4)d) Numeric, algebraic, and geometric patterns or sequences (extension, missing terms, generalization of patterns) ------ (1) - (2) - (3) - (4)e) Representation of functions as ordered pairs, tables, graphs, words, or equations ------(1) (1) (2) (3) (4) **C. Geometry** a) Geometric properties of angles and geometric shapes (triangles, quadrilaterals, and other common polygons) ------ (1) - (2) - (3) - (4)b) Congruent figures and similar triangles ------(1) (2) (3) (4)c) Relationship between three-dimensional shapes and their two-dimensional representations------(1) (2) (3) (4) d) Using appropriate measurement formulas for perimeters, circumferences, areas, surface areas, and volumes (1) - (2) - (3) - (4)e) Points on the Cartesian plane------(1) (2) (3) (4)f) Translation, reflection, and rotation ------(1) (2) (3) (4)D. Data and Chance a) Characteristics of data sets (mean, median, mode, and shape of distributions) ------(1) (2) (3) (4) b) Interpreting data sets (e.g., draw conclusions, make predictions, and estimate values between and (1) (2) (3) (4) beyond given data points) -----

### THIS PAGE LEFT BLANK ON PURPOSE

# Thank You

### Thank you for the thought, time, and effort you have put into completing this questionnaire.

### THIS PAGE LEFT BLANK ON PURPOSE

### THIS PAGE LEFT BLANK ON PURPOSE





TRENDS IN INTERNATIONAL MATHEMATICS AND SCIENCE STUDY

## Teacher Questionnaire Mathematics

Grade 8



© IEA, 2014 International Association for the Evaluation of Educational Achievement

timss.bc.edu

# TIMSS 2015

Place Label Here	
School ID:	
Class ID:	
Teacher ID:	
Link #: Subject:	
Checksum:	

TRENDS IN INTERNATIONAL MATHEMATICS AND SCIENCE STUDY

## Teacher Questionnaire Science

### Grade 8

### National Center for Education Statistics U.S. Department of Education 1990 K St. NW Washington, DC 20006-5650



TIMSS & PIRLS International Study Center Lynch School of Education, Boston College

© IEA, 2014

U.S. participation in this study is sponsored by the National Center for Education Statistics (NCES), U.S. Department of Education, and authorized by the Education Sciences Reform Act of 2002 (20 U.S.C., § 9543). Your responses are protected by federal statute (20 U.S.C., § 9573) and may be used only for statistical purposes and may not be disclosed, or used, in identifiable form for any other purpose except as required by law.

According to the Paperwork Reduction Act of 1995, no persons are required to respond to a collection of information unless such collection displays a valid OMB control number. The valid OMB control number for this voluntary information collection is 1850-0695. The time required to complete this information collection is estimated to average 30 minutes per respondent, including the time to review instructions, search existing data resources, gather the data needed, and complete and review the information collection. If you have any comments concerning the accuracy of the time estimate(s), suggestions for improving the form, or comments or concerns regarding the status of your individual submission of this form, write directly to: Trends in International Mathematics and Science Study (TIMSS), National Center for Education Statistics, U.S. Department of Education, 1990 K Street, N.W., Washington, D.C. 20006. OMB No. 1850-0695, Approval Expires 9/30/2017.

### **Teacher** Questionnaire

Your school has agreed to participate in TIMSS 2015 (Trends in International Mathematics and Science Study), an educational research project sponsored by the International Association for the Evaluation of Educational Achievement (IEA). TIMSS measures trends in student achievement in mathematics and science and studies differences in national education systems in almost 60 countries in order to help improve teaching and learning worldwide.

This questionnaire is addressed to teachers of eighth-grade students and seeks information about teachers' academic and professional backgrounds, classroom resources, instructional practices, and attitudes toward teaching. Since your class has been selected as part of a nationwide sample, your responses are very important in helping to describe eighth-grade education in the United States.

Some of the questions in the questionnaire refer to the **"TIMSS class"** or **"this class."** This is the class that is identified on the front of this booklet and that will be tested as part of TIMSS in your school. If you teach some but not all of the students in the TIMSS class, please think only of the students that you teach when answering these class-specific questions. It is important that you answer each question carefully so that the information that you provide reflects your situation as accurately as possible.

Since TIMSS is an international study and all countries are using the same questionnaire, you may find that some of the questions seem unusual or are not entirely relevant to you or schools in the United States. Nevertheless, it is important that you do your best to answer all of the questions so comparisons can be made across countries in the studies.

**TIMSS 2015** 

It is estimated that you will need approximately 30 minutes to complete this questionnaire. We appreciate the time and effort that this takes and thank you for your cooperation and contribution.

When you have completed the questionnaire, please return it to the TIMSS school coordinator.

NCES is authorized to collect information from the questionnaire under the Education Science Reform Act of 2002 (ESRA 2002), 20 U.S. Code, § 9543. You do not have to provide the information requested. However, the information you provide will help the U.S. Department of Education's ongoing efforts to understand better how the educational system in the United States compares to that in other countries. There are no penalties should you choose not to participate in this study. Your answers may be used only for statistical purposes and may not be disclosed, or used, in identifiable form for any other purpose except as required by law (20 U.S. Code, § 9573). Your response will be combined with those from other participants to produce summary statistics and reports.

This survey is estimated to take an average of 30 minutes, including time for reviewing instructions, and completing and reviewing the collection of information. An agency may not conduct or sponsor, and a person is not required to respond to, a collection of information unless it displays a currently valid OMB control number. Send comments regarding this burden estimate or any other aspect of this collection of information, including suggestions for reducing burden, to: Stephen Provasnik, National Center for Education Statistics, U.S. Department of Education, 1990 K Street NW, Room 8123, Washington, DC 20006-5650. Do not return the completed form to this address.

Thank you.

Grade 8 Teacher Questionnaire – Science

### **About You**

1

### What year did you start teaching?

Please write in a year.

2

At the end of this school year, how many years will you have taught altogether?

\_\_\_\_\_years Please **round** to the nearest whole number.

3

#### Are you female or male?



4

#### How old are you?

	Fill in <b>one</b> circle only.
Under 25	1
25–29	2
30-39	3
40-49	4
50-59	5
60 or more	6

#### **5** I

### What is the <u>highest</u> level of formal education you have completed?

Fill in **one** circle only.

Did not complete high school --- (1)

High school graduate --- 2

(If you have not completed more than high school, go to question 7)

Associate's degree (2-year college program) --- ③

Bachelor's degree (4-year college program) --- ④

Master's degree or professional degree (MD, DDS, lawyer, minister) ---- (5) Doctorate (Ph.D., or Ed.D.) ---- (6)

**6** 

### During your college or university education, what was your <u>major or main</u> area(s) of study?

#### Fill in only **one** circle for each row.

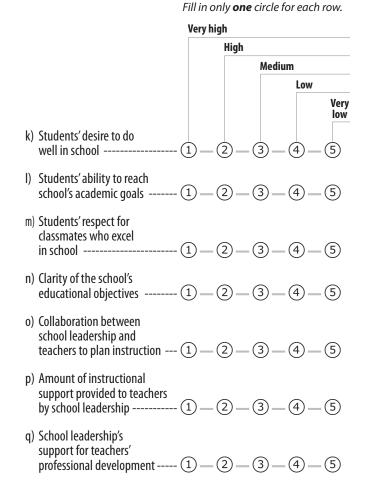
	Yes
	No
a) Mathematics (	1)-2
b) Biology (	1)-(2)
c) Physics (	1)-2
d) Chemistry (	1)-2
e) Earth Science (	1)-2
f) Education–Mathematics (	1)-2
g) Education—Science (	1)-2
h) Education—General (	1)-2
i) Other (	1)-2

7

#### How would you characterize each of the following within your school?

	Fill in only <b>one</b> circle for each row.					
	Very high					
	High					
		Medium				
				Low		
					Very Iow	
a) Teachers' understanding of the school's curricular goals	(1)	_ 2 _	_ 3 _		- (5)	
b) Teachers' degree of success in implementing the school's curriculum	(1)	_ 2 -	_ 3 -	- (4) -	_ (5)	
c) Teachers' expectations for student achievement	(1) =	_2_	_ 3 _		- (5)	
d) Teachers working together to improve student achievement	(1) =	_ 2 -	_ 3 -		- (5)	
e) Teachers' ability to inspire students	(1)	_ 2 _	_ (3) _		- (5)	
f) Parental involvement in school activities	(1) =	_ 2 _	_ 3 _		- 5	
g) Parental commitment to ensure that students are ready to learn	(1) =	_ 2 _	_ 3 _		- 5	
h) Parental expectations for student achievement	(1) =	_2_	_ (3) _		- (5)	
i) Parental support for student achievement	(1) =	_ 2 _	_ (3) -	_4_	- (5)	
j) Parental pressure for the school to maintain high					Ē	

academic standards ------ (1) - (2) - (3) - (4) - (5)



Grade 8 Teacher Questionnaire – Sciense



Thinking about your current school, indicate the extent to which you agree or disagree with each of the following statements.

Fill in only <b>one</b> circle for each row
---

	Agree a lot		
	Agree a little		
		Disagree a little	
		Disagree a lot	
a) This school is located in a safe neighborhood	-1-2-	-3-4	
b) I feel safe at this school	1-2-	-3-4	
<ul> <li>c) This school's security policies and practices are sufficient</li> </ul>	1-2-	-3-4	
d) The students behave in an orderly manner	1-2-	-3-4	
e ) The students are respectful of the teachers	1-2-	-3-4	
f) The students respect school property	1-2-	-3-4	
g) This school has clear rules about student conduct	1-2-	-3-4	

h) This school's rules are enforced in a fair and consistent manner ------ (1) --- (2) --- (3) --- (4) **9** 

#### In your current school, how severe is each problem?

Fill in only one circle for each row.

Not a problem **Minor problem** Moderate problem Serious problem a) The school building needs significant repair (1) (2) (3) (4)b) Teachers do not have adequate workspace (e.g., for preparation, collaboration, or meeting with students) ---- (1) - (2) - (3) - (4)c) Teachers do not have adequate instructional materials and supplies ------(1) - (2) - (3) - (4)d) The school classrooms are not cleaned often enough ----- (1) - (2) - (3) - (4)e) The school classrooms need maintenance work ------ (1) - (2) - (3) - (4)f) Teachers do not have adequate technological resources ------ (1) \_ (2) \_ (3) \_ (4) q) Teachers do not have adequate support for using technology ------ (1) - (2) - (3) - (4)



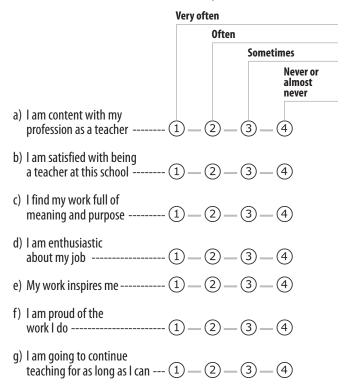
How often do you have the following types of interactions with other teachers?

	Fill in only <b>one</b> circle for each row.
	Very often
	Often
	Sometimes
	Never or almost never
a) Discuss how to teach a particular topic	
b) Collaborate in planning and preparing instructional materials	
c) Share what I have learned about my teaching experiences	
d) Visit another classroom to learn more about teachir	ng - 1) - 2 - 3 - 4
e) Work together to try out new ideas	
f) Work as a group on implementing the	

- implementing the curriculum ------ (1 2 3 4)
- g) Work with teachers from other grades to ensure continuity in learning ------ 1 2 3 4

11

## How often do you feel the following way about being a teacher?



## Indicate the extent to which you agree or disagree with each of the following statements.

#### Fill in only **one** circle for each row. Agree a lot Agree a little **Disagree a little** Disagree a lot a) There are too many (1) - (2) - (3) - (4)students in the classes -----b) I have too much material to (1) - (2) - (3) - (4)cover in class ----c) I have too many teaching hours -----(1) - (2) - (3) - (4)d) I need more time to prepare for class ------ (1) - (2) - (3) - (4)e) I need more time to assist individual students ----- (1) (2) (3) (4)f) I feel too much pressure from parents - (1) - (2) - (3) - (4) g) I have difficulty keeping up with all of the changes to the curriculum ------ (1) - (2) - (3) - (4)

h) I have too many administrative tasks ------ 1 - 2 - 3 - 4 Questions 13 - 16 ask about instruction for the <u>eighth-grade</u> students in the TIMSS class.

13

#### How many students are in this class?

\_\_\_\_\_ students Write in the number.

14

## How many eighth-grade students experience difficulties understanding <u>spoken</u> English?

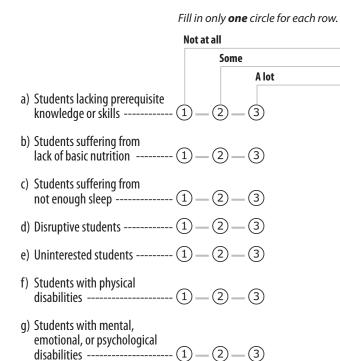
\_\_\_\_\_ students in this class *Write in the number*.

**15** 

## How often do you do the following in teaching this class?

Every o	Every or almost every lesson		
	About half the lessons		
	Some lessons		
	Never		
a) Relate the lesson to students' daily lives (1) —	2-3-4		
b) Ask students to explain their answers ①—	2-3-4		
c) Ask students to complete challenging exercises that require them to go beyond the instruction 1 —	2-3-4		
d) Encourage classroom discussions among students11 —	2-3-4		
e) Link new content to students' prior knowledge ①—	2-3-4		
f) Ask students to decide their own problem solving procedures ①—	2-3-4		
g) Encourage students to express their ideas in class $-\!$	2-3-4		

## In your view, to what extent do the following limit how you teach this class?



Questions 17 - 20 ask about science instruction for the <u>eighth-grade</u> students in the TIMSS class.

17

## In a typical week, how much time do you spend teaching science to the students in this class?

\_\_\_\_\_ minutes per week Write in the number of minutes per week. Please convert the number of hours into minutes.

18 🗖

## In teaching science to this class, how would you characterize your confidence in doing the following?

	Fill in only <b>one</b> circle for each row.			
Very high				
	High			
			Mediu	m
				Low
a) Inspiring students to learn science	-1-0	2-(	3—	4
b) Explaining science concepts or principles by doing science experiments		2_(	3—	4
<ul> <li>c) Providing challenging tasks for the highest achieving students</li> </ul>	-1-(	2_(	3—	4
d) Adapting my teaching to engage students' interest	-1-0	2_(	3)—	(4)
e) Helping students appreciate the value of learning science -	-1-(	2-(	3—	4
<li>f) Assessing student comprehension of science</li>	- (1) - (	2-(	3—	4
g) Improving the understanding of struggling students	-1-(	2_(	3—	4
h) Making science relevant to students	-1-(	2-(	3—	4
i) Developing students' higher-order thinking skills	- 1) - (	2-(	3—	4
j) Teaching science using inquiry methods	/ (1) (1)	2—(	3—	(4)

	Fill in o	only <b>o</b> i	<b>ne</b> circle	for each row
	Every	or almo	ost every	lesson
		Abou	ut half th	e lessons
			Som	e lessons
				Never
a) Listen to me explain new science content	(1)	2 =	_ (3) _	- 4
b) Observe natural phenomena and describe what they see	(1)	2 -	_ (3) _	- (4)
<li>c) Watch me demonstrate an experiment or investigation</li>	(1)	2	_ 3 -	- (4)
d) Design or plan experiments or investigations	(1)	2	_ (3) _	- (4)
e) Conduct experiments or investigations	(1)	2=	_ (3) _	- (4)
f) Present data from experiments or investigations	-1)-	2 -	_ (3) _	- (4)
g) Interpret data from experiments or investigations	-1-	2 -	_ (3) _	- 4
h) Use evidence from experiments or investigations to support conclusions	(1)	2	_ (3) _	- (4)
<ul> <li>Read their textbooks or other resource materials</li> </ul>	-1-	2=	_ (3) _	-(4)
j) Have students memorize facts and principles	(1)	2=	_ (3) _	-(4)
<ul> <li>k) Use scientific formulas and laws to solve routine problems</li> </ul>	(1)	2	_ (3) _	_(4)
I) Do field work outside of class-	-1-	2 =	_ (3) _	- (4)
m) Take a written test or quiz				
n) Work in mixed ability groups -	-U-	2	-0-	- (4)

## In teaching science to the students in this class, how

#### 20

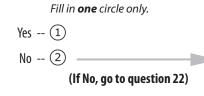
#### Which best describes the science course you are teaching to the class with the TIMSS students?

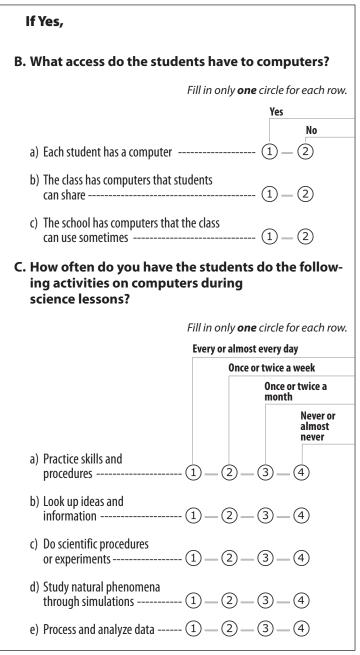
#### Fill in **one** circle only.

- a) General science (several content areas of science taught separately)------(1)
- b) Integrated science (several content areas of science combined and taught together throughout the year) ------ (2)
- c) Life science (e.g., biology, ecosystems, human health) ------ (3)
- d) Physical science (e.g., physics or chemistry)----- ④
- e) Earth science (e.g., geology, Earth and the solar system, fossils) ----- (5)

Question 21 asks about resources for teaching science to the <u>eighth-grade</u> students in the TIMSS class.

- 21
  - A. Do the students in this class have computers (including tablets) available to use during their science lessons?





#### **Science Topics Taught to the TIMSS Class**

Question 22 asks about the topics taught and the content covered in teaching science to the <u>eighth-grade</u> students in the TIMSS class.

22

The following list includes the main topics addressed by the TIMSS science test. Choose the response that best describes when the students in this class have been taught each topic. If a topic was in the curriculum before the <u>eighth grade</u>, please choose "Mostly taught before this year." If a topic was taught half this year but not yet completed, please choose "Mostly taught this year." If a topic is not in the curriculum, please choose "Not yet taught or just introduced."

	Mostly taught before this year
	Mostly taught this year
	Not yet taught or just introduced
A. Biology	
a) Differences among major taxonomic groups of organisms (plants, animals, fungi, mammals, birds, reptiles, fish, amphibians)	
b) Major organs and organ systems in humans and other organisms (structure/function, life processes the maintain stable bodily conditions)	at 
c) Cells, their structure and functions, including respiration and photosynthesis as cellular processes	
d) Life cycles, sexual reproduction, and heredity (passing on of traits, inherited versus acquired/learned characteristics)	
e) Role of variation and adaptation in survival/extinction of species in a changing environment (including evidence for changes in life on Earth over time)	g fossil 
f) Interdependence of populations of organisms in an ecosystem (e.g., energy flow, food webs, competitive predation) and factors affecting population size in an ecosystem	1 - 2 - 3
g) Human health (causes of infectious diseases, methods of infection, prevention, immunity) and the import diet and exercise in maintaining health	portance 
B. Chemistry	
a) Classification, composition, and particulate structure of matter (elements, compounds, mixtures, mole atoms, protons, neutrons, electrons)	ecules, 
b) Physical and chemical properties of matter	
c) Mixtures and solutions (solvent, solute, concentration/dilution, effect of temperature on solubility)	
d) Properties and uses of common acids and bases	
e) Chemical change (transformation of reactants, evidence of chemical change, conservation of matter, common oxidation reactions – combustion, rusting, tarnishing)	
f) The role of electrons in chemical bonds	

#### 22 (continued)

Choose the response that best describes when the students in this class have been taught each topic. If a topic was in the curriculum before the <u>eighth grade</u>, please choose "Mostly taught before this year." If a topic was taught half this year but not yet completed, please choose "Mostly taught this year." If a topic is not in the curriculum, please choose "Not yet taught or just introduced."

	Fill in only <b>one</b> circle for each row.
	Mostly taught before this year
	Mostly taught this year
	Not yet taught or just introduced
C. Physics	
a) Physical states and changes in matter (explanations of properties in terms of movement and distance between particles; phase change, thermal expansion, and changes in volume and/or pressure)	e 
b) Energy forms, transformations, heat, and temperature	
c) Basic properties/behaviors of light (reflection, refraction, light and color, simple ray diagrams) and sound (transmission through media, loudness, pitch, amplitude, frequency)	
d) Electric circuits (flow of current; types of circuits – parallel/series) and properties and uses of permanent magnets and electromagnets	
e) Forces and motion (types of forces, basic description of motion, effects of density and pressure)	
D. Earth Science	
<ul> <li>a) Earth's structure and physical features (Earth's crust, mantle, and core; composition and relative distri of water, and composition of air)</li> </ul>	(1) - (2) - (3)
b) Earth's processes, cycles, and history (rock cycle; water cycle; weather versus climate; major geologica formation of fossils and fossil fuels)	al events; (1) (2) (3)
c) Earth's resources, their use and conservation (e.g., renewable/nonrenewable resources, human use of land/soil, water resources)	f 1-2-3
d) Earth in the solar system and the universe (phenomena on Earth – day/night, tides, phases of moon, seasons; physical features of Earth compared to other bodies)	, eclipses, 

Question 23 asks about science homework for the <u>eighth-grade</u> students in the TIMSS class.

- 23 I
  - A. How often do you usually assign science homework to the students in this class?

	Fill in <b>one</b> circle only.
l do not assign science homework	1
	(Go to question 24)
Less than once a week	2
1 or 2 times a week	3
3 or 4 times a week	4
Every day	5

B. When you assign science homework to the students in this class, about how many minutes do you usually assign? (Consider the time it would take an average student in your class.) Fill in **one** circle only. 15 minutes or less --- (1)16–30 minutes --- (2) 31–60 minutes --- (3) 61–90 minutes --- (4) More than 90 minutes --- (5) C. How often do you do the following with the science homework assignments for this class? Fill in only **one** circle for each row. Always or almost always **Sometimes** Never or almost never a) Correct assignments and give feedback to students ----- (1) — (2) — (3)b) Have students correct their own homework ------ (1) - (2) - (3)c) Discuss the homework in class ------ (1) = (2) = (3)d) Monitor whether or not the homework was completed ---- (1) - (2) - (3)e) Use the homework to contribute towards students' grades or marks ----- (1) - (2) - (3)

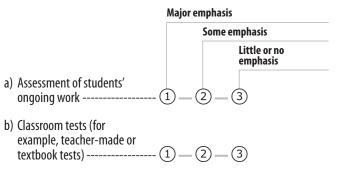
#### Science Assessment of the TIMSS Class

Question 24 asks about science assessment for the <u>eighth-grade</u> students in the TIMSS class.

24

## How much emphasis do you place on the following sources to monitor students' progress in science?

Fill in only **one** circle for each row.



c) State or district achievement tests ------ 1 2 3



In the past two years, have you participated in professional development in any of the following?

F	ill in only <b>one</b> circle for each row.
	Yes

	No
a) Science content (1	D-2
b) Science pedagogy/instruction (1	1 - 2
c) Science curriculum (1	1 - 2
d) Integrating information technology into science (1	) - 2
e) Improving students' critical thinking or inquiry skills (1	)-2
f) Science assessment (1	1 - 2
g) Addressing individual students' needs (1	D - 2

26

In the past two years, how many hours in total have you spent in formal in-service/professional development (e.g., workshops, seminars) for science?

None --- (1)

Fill in **one** circle only.

Less than 6 hours --- 2

6–15 hours --- ③

16–35 hours--- ④

More than 35 hours --- (5)

#### 27 💼

How well prepared do you feel you are to teach the following science topics? If a topic is not in the <u>eighth-grade</u> curriculum or you are not responsible for teaching this topic, please choose "Not applicable."

	Not applicable
	Very well prepared
	Somewhat prepared
	Not well prepared
A. Biology	
a) Differences among major taxonomic groups of organisms (plants, animals, fungi, mammals, birds, reptiles, fish, amphibians)	
b) Major organs and organ systems in humans and other organisms (structure/function, life processes that maintain stable bodily conditions)	
c) Cells, their structure and functions, including respiration and photosynthesis as cellular processes	1-2-3-4
d) Life cycles, sexual reproduction, and heredity (passing on of traits, inherited versus acquired/learned characteristics)	
e) Role of variation and adaptation in survival/extinction of species in a changing environment (including fossil evidence for changes in life on Earth over time)	
f) Interdependence of populations of organisms in an ecosystem (e.g., energy flow, food webs, competition, predation) and factors affecting population size in an ecosystem	
g) Human health (causes of infectious diseases, methods of infection, prevention, immunity) and the importance of diet and exercise in maintaining health	
B. Chemistry	
a) Classification, composition, and particulate structure of matter (elements, compounds, mixtures, molecules, atoms, protons, neutrons, electrons)	
b) Physical and chemical properties of matter	
c) Mixtures and solutions (solvent, solute, concentration/dilution, effect of temperature on solubility)	1-2-3-4
d) Properties and uses of common acids and bases	1-2-3-4
e) Chemical change (transformation of reactants, evidence of chemical change, conservation of matter, common oxidation reactions – combustion, rusting, tarnishing)	
f) The role of electrons in chemical bonds	

#### 27 (continued)

#### How well prepared do you feel you are to teach the following science topics? If a topic is not in the <u>eighth grade</u> curriculum or you are not responsible for teaching this topic, please choose "Not applicable."

	Fill in	only <b>one</b> circle for each row.
	Not	applicable
		Very well prepared
		Somewhat prepared
		Not well prepared
C. Physics		
a) Physical states and changes in matter (explanations of properties in terms of movement and distance between particles; phase change, thermal expansion, and changes in volume and/or pressure)	(1)	-2-3-4
b) Energy forms, transformations, heat, and temperature	(1)	-2-3-4
c) Basic properties/behaviors of light (reflection, refraction, light and color, simple ray diagrams) and sound (transmission through media, loudness, pitch, amplitude, frequency)	(1)	-2-3-4
<ul> <li>d) Electric circuits (flow of current; types of circuits – parallel/series) and properties and uses of permanent magnets and electromagnets</li> </ul>	(1)	-2-3-4
e) Forces and motion (types of forces, basic description of motion, effects of density and pressure)	(1)	-2-3-4
D. Earth Science		
a) Earth's structure and physical features (Earth's crust, mantle, and core; composition and relative distribution of water, and composition of air)	(1) =	-2-3-4
<ul> <li>b) Earth's processes, cycles, and history (rock cycle; water cycle; weather versus climate; major geological events; formation of fossils and fossil fuels)</li> </ul>	(1) =	-2-3-4
c) Earth's resources, their use and conservation (e.g., renewable/nonrenewable resources, human use of land/soil, water resources)	(1) =	-2-3-4
d) Earth in the solar system and the universe (phenomena on Earth – day/night, tides, phases of moon, eclipses, seasons; physical features of Earth compared to other bodies)	(1) =	-2-3-4

# Thank You

Thank you for the thought, time, and effort you have put into completing this questionnaire.

### THIS PAGE LEFT BLANK ON PURPOSE

Grade 8 Teacher Questionnaire – Sciepze

### THIS PAGE LEFT BLANK ON PURPOSE





TRENDS IN INTERNATIONAL MATHEMATICS AND SCIENCE STUDY

## Teacher Questionnaire Science

Grade 8



© IEA, 2014 International Association for the Evaluation of Educational Achievement

timss.bc.edu

# TIMSS 2015

|--|

School ID \_\_\_\_\_

Checksum \_\_\_\_

TRENDS IN INTERNATIONAL MATHEMATICS AND SCIENCE STUDY

## School Questionnaire

## Grade 4

#### National Center for Education Statistics U.S. Department of Education 1990 K St. NW Washington, DC 20006-5650



TIMSS & PIRLS International Study Center Lynch School of Education, Boston College

© IEA, 2014

U.S. participation in this study is sponsored by the National Center for Education Statistics (NCES), U.S. Department of Education, and authorized by the Education Sciences Reform Act of 2002 (20 U.S.C., § 9543). Your responses are protected by federal statute (20 U.S.C., § 9573) and may be used only for statistical purposes and may not be disclosed, or used, in identifiable form for any other purpose except as required by law.

According to the Paperwork Reduction Act of 1995, no persons are required to respond to a collection of information unless such collection displays a valid OMB control number. The valid OMB control number for this voluntary information collection is 1850-0695. The time required to complete this information collection is estimated to average 30 minutes per respondent, including the time to review instructions, search existing data resources, gather the data needed, and complete and review the information collection. If you have any comments concerning the accuracy of the time estimate(s), suggestions for improving the form, or comments or concerns regarding the status of your individual submission of this form, write directly to: Trends in International Mathematics and Science Study (TIMSS), National Center for Education Statistics, U.S. Department of Education, 1990 K Street, N.W., Washington, D.C. 20006. OMB No. 1850-0695, Approval Expires 9/30/2017.

869861 Printed in the USA by Pearson ISD10747

#### **School** Questionnaire

Your school has agreed to participate in TIMSS 2015 (Trends in International Mathematics and Science Study), an educational research project sponsored by the International Association for the Evaluation of Educational Achievement (IEA). TIMSS measures trends in student achievement in mathematics and science and studies differences in national education systems in almost 60 countries in order to help improve teaching and learning worldwide.

This questionnaire is addressed to school principals and department heads who are asked to supply information about their schools. Since your school has been selected as part of a nationwide sample, your responses are very important in helping to describe fourth-grade education in the United States.

It is important that you answer each question carefully so that the information provided reflects the situation in your school as accurately as possible. Some of the questions will require that you look up school records, so you may wish to arrange for the assistance of another staff member to help provide this information.

Since TIMSS is an international study and all countries are using the same questionnaire, you may find that some of the questions seem unusual or are not entirely relevant to you or schools in the United States. Nevertheless, it is important that you do your best to answer all of the questions so comparisons can be made across countries in the study.

It is estimated that you will need approximately 30 minutes to complete this questionnaire. We appreciate the time and effort that this takes and thank you for your cooperation and contribution. When you have completed the questionnaire, please place it in the accompanying envelope and return it to the TIMSS school coordinator.

NCES is authorized to collect information from the guestionnaire under the Education Science Reform Act of 2002 (ESRA 2002), 20 U.S. Code, § 9543. You do not have to provide the information requested. However, the information you provide will help the U.S. Department of Education's ongoing efforts to understand better how the educational system in the United States compares to that in other countries. There are no penalties should you choose not to participate in this study. Your answers may be used only for statistical purposes and may not be disclosed, or used, in identifiable form for any other purpose except as required by law (20 U.S. Code, § 9573). Your response will be combined with those from other participants to produce summary statistics and reports.

This survey is estimated to take an average of 30 minutes, including time for reviewing instructions, and completing and reviewing the collection of information. An agency may not conduct or sponsor, and a person is not required to respond to, a collection of information unless it displays a currently valid OMB control number. Send comments regarding this burden estimate or any other aspect of this collection of information, including suggestions for reducing burden, to: Stephen Provasnik, National Center for Education Statistics, U.S. Department of Education, 1990 K Street NW, Room 8123, Washington, DC 20006-5650. Do not return the completed form to this address.

Thank you.

# **TIMSS 2015**

Grade 4 School Questionnaire 126

What is the total enrollment of students in your school as of March 1, 2015?

\_\_\_\_\_ students *Write in the number*.

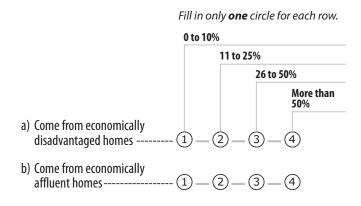
2

What is the total enrollment of <u>fourth-grade</u> students in your school as of March 1, 2015?

\_\_\_\_\_ students *Write in the number.* 

3

## Approximately what percentage of students in your school have the following backgrounds?



4

Around the 1st of October 2014, what percentage of students at this school were eligible to receive free or reduced-price lunches through the National School Lunch Program?

\_\_\_\_\_ percentage of students *Write in the number.* 


#### 5

Approximately what percentage of students in your school have English as their native language?

- Fill in **one** circle only. More than 90% -- (1)
  - 76 to 90% -- 2 51 to 75% -- 3 26 to 50% -- 4 25% or less -- 5

6

Of the students currently enrolled in your school, what percentage has been identified as limited-English proficient (LEP)/English language learners (ELL)?



#### What type of school is this?

Fill in one circle only.

- Regular public school -(1)
- A regular public school with a magnet program - 2

A magnet school or school with a special program emphasis (e.g., Montessori, science/math school, performing arts school, talented/gifted school, foreign language immersion school) - (3)

> Special education: a school that primarily serves students with disabilities - 4

Alternative: a school designed to address the needs of students, typically at risk of educational failure, which cannot be met in regular schools - (5)

- Vocational (6)
- Charter School 🔿
- Private (independent) (8)

Private (religiously affiliated) - (9)

0ther - (0)

#### 8

## A. How many people live in the city, town, or area where your school is located?

Fill in **one** circle only.

- More than 500,000 people -- (1) 100,001 to 500,000 people -- (2)
- 50,001 to 100,000 people -- ③
- 30,001 to 50,000 people -- ④
- 15,001 to 30,000 people -- (5)
- 3,001 to 15,000 people -- 6
- 3,000 people or fewer -- (7)

### B. Which best describes the immediate area in which your school is located?

Fill in **one** circle only.


Urban–Densely populated -- (1)

Suburban–On fringe or outskirts of urban area -- (2)

- Medium size city or large town -- (3)
  - Small town or village -- (4)
    - Remote rural -- (5)

#### 9

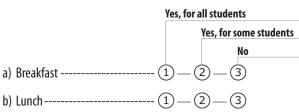
## Which best characterizes the average income level of the school's immediate area?



10

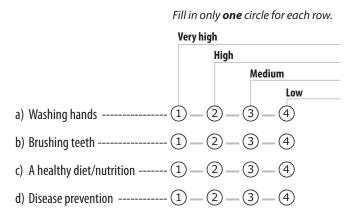
#### Does your school provide free meals for students?

Fill in only **one** circle for each row.



11

## To what degree are the following health topics emphasized in your school?



For the fourth-grade students in your school:

A. How many <u>days per year</u> is your school open for instruction?

\_\_\_\_\_ days Write in the number.

B. What is the <u>total instructional time</u>, excluding breaks, in a <u>typical day</u>?

write in the number of hours and minutes per day.

## C. In one <u>calendar week</u>, how many days is the school open for instruction?

Fill in **one** circle only. 6 days -- 1

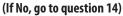
5 1/2 days -- 2 5 days -- 3 4 1/2 days -- 4 4 days -- 5 0ther -- 6

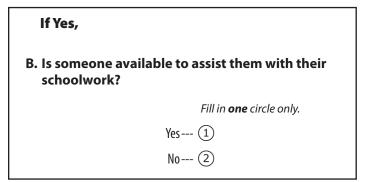
13

A. Does your school provide a place where students can work on their schoolwork before or after school?

Fill in **one** circle only.








#### 14

As a general school policy, is student achievement used to assign fourth-grade students to classes (e.g., streaming, tracking, setting)?



How many computers (including tablets) does your school have for use by fourth-grade students?

\_\_\_\_\_ computers *Write in the number.* 

16

A. Does your school have a science laboratory that can be used by fourth-grade students?

Fill in **one** circle only. Yes -- ① No -- ②

B. Do teachers usually have assistance available when students are conducting science experiments?

Fill in **one** circle only.

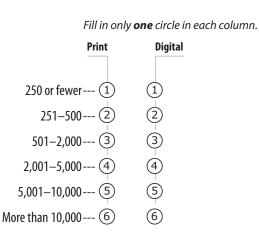


#### 17 🗖




#### lf Yes,

A. <u>Approximately</u> how many books (print and digital) with different titles does your school library have (exclude magazines and periodicals)?



B. <u>Approximately</u> how many titles of magazines and other periodicals (print and digital) does your school library have?



## How much is your school's capacity to provide instruction affected by a shortage or inadequacy of the following?

	Fill in only <b>one</b> circle for each row.
	Not at all
	A little
	Some
	A lot
A. General School Resources	
a) Instructional materials (e.g., textbooks)	
b) Supplies (e.g., papers, pencils, materials)	-1-2-3-4
c) School buildings and grounds	-1-2-3-4
d) Heating/cooling and lighting systems	-1-2-3-4
e) Instructional space (e.g., classrooms)	-1-2-3-4
f) Technologically competent staff	-1-2-3-4
g) Audio-visual resources for delivery of instruction (e.g., interactive white boards, digital projectors)	-1-2-3-4
h) Computer technology for teaching and learning (e.g., computers or tablets for student use)	-1-2-3-4
i) Resources for students with disabilities	-1-2-3-4

	Not at all
	A little
	Some
	A lot
B. Resources for Mathematics Instruction	
a) Teachers with a specialization in mathematics	1)-2-3-4
b) Computer software/ applications for mathematics instruction (	1)-2-3-4
c) Library resources relevant to mathematics instruction (	1) - 2 - 3 - 4
d) Calculators for mathematics instruction	1)-2-3-4
e) Concrete objects or materials to help students understand quantities or procedures (:	)-2-3-4
C. Resources for Science Instruction	
a) Teachers with a specialization in science (	
b) Computer software/ applications for science instruction (:	0-2-3-4
c) Library resources relevant to science instruction	1) - 2 - 3 - 4
d) Science equipment and materials for experiments (	1) - 2 - 3 - 4

How would you characterize each of the following within your school?

	Fill in	only <b>on</b>	<b>e</b> circle	for each rov	v.
	Very	high			
		High			
			Med		
				Low	
					ery ow
a) Teachers' understanding of the school's curricular goals	- (1) -	_ 2 _	3	- 4) (5	$\mathbf{O}$
<ul> <li>b) Teachers' degree of success in implementing the school's curriculum</li> </ul>	- (1) -	- (2) -	- 3 -	- (4) (5	$\mathbf{D}$
c) Teachers' expectations for student achievement	- (1) -	_ (2) _	_ (3) _	-(4)-(5	
d) Teachers working together to improve student achievement	- (1) -	- 2 -	- 3 -	-4-5	$\mathbf{D}$
e) Teachers' ability to inspire students	- (1) -	_ (2) _	_ (3) _	-4-5	
f) Parental involvement in school activities	- (1) -	_ 2 _	_ (3) _	-(4)-(5	
g) Parental commitment to ensure that students are ready to learn	- (1) -	2	3	-4-5	$\mathbf{D}$
h) Parental expectations for student achievement	- (1) -	_ 2 _	_ (3) _	-(4)-(5	
i) Parental support for student achievement	- (1) -	_ (2) _	_ (3) _	-4-5	
<li>j) Parental pressure for the school to maintain high academic standards</li>	- (1) -	_2_	- 3 -	-4-5	$\mathbf{D}$
k) Students' desire to do well in school	- (1) -	_ (2) _	_ (3) _	-(4)-(5	)
<ol> <li>Students' ability to reach school's academic goals</li> </ol>	- (1) -	_ (2) _	_ (3) _	-(4)-(5	)
m) Students' respect for classmates who excel in school	- (1) -	- 2 -	- 3 -	-4-5	$\mathbf{O}$

#### School Discipline and Safety

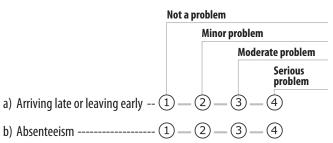
20

## To what degree is each of the following a problem among fourth-grade students in your school?

Fill in only **one** circle for each row. Not a problem **Minor problem** Moderate problem Serious problem a) Arriving late at school ------ (1 - (2 - (3) - (4) b) Absenteeism (i.e., unjustified absences) ------ (1) (2) (3) (4)c) Classroom disturbance (1) (2) (3) (4)d) Cheating ------(1) (-2) (-3) (-4)e) Profanity ------ (1) - (2) - (3) - (4) f) Vandalism ------ (1) (2) (3) (4)q) Theft ------(1) \_ (2) \_ (3) \_ (4) h) Intimidation or verbal abuse among students (including texting, emailing, etc.) ------ (1) - (2) - (3) - (4)i) Physical fights among students ------ (1) \_ (2) \_ (3) \_ (4) i) Intimidation or verbal abuse of teachers or staff (including texting, emailing, etc.) ------ (1) - (2) - (3) - (4)

21


## To what degree is each of the following a problem among teachers in your school?





## In your school, are any of the following used to evaluate the practice of fourth-grade teachers?

Fill in only **one** circle for each row.



#### 23 🗖

About how many of the students in your school can do the following when they begin the first grade of primary/elementary school?

	Less than 25%	
	25-50%	
		51–75%
		More than 75%
a) Recognize most of the letters of the alphabet	1-2-3	3)-4)
b) Read some words	1-2-6	3-4
c) Read sentences	1-2-6	9-4
d) Write letters of the alphabet	1-2-3	3)-(4)
e) Write some words	1-2-3	3)-(4)
f) Count up to 100 or higher	1-2-3	3-4
g) Recognize written numbers from 1-10	1-2-3	3)-(4)
h) Recognize written numbers higher than 10	1-2-3	3)-(4)
i) Write numbers from 1-10	1-2-6	3-4
j) Do simple addition	1-2-3	3-4
k) Do simple subtraction	1-2-3	3)-4)

24 I

By the end of this school year, how many years altogether will you have been a principal?

\_\_\_\_\_years Please **round** to the nearest whole number.

#### 26

What is the highest level of formal education you have completed?



Bachelor's degree (4-year college program) --- ②


Master's degree or professional degree (MD, DDS, lawyer, minister) --- ③

Doctorate (Ph.D., or Ed.D.) --- ④

27

## Do you hold the following degrees in educational leadership?

#### Fill in only **one** circle for each row.



#### 25

By the end of this school year, how many years will you have been a principal at this school?

\_\_\_\_\_years Please **round** to the nearest whole number.

# Thank You

Thank you for the thought, time, and effort you have put into completing this questionnaire.





TRENDS IN INTERNATIONAL MATHEMATICS AND SCIENCE STUDY

## School Questionnaire

Grade 4



© IEA, 2014 International Association for the Evaluation of Educational Achievement

timss.bc.edu

# TIMSS 2015

School ID \_\_\_\_\_

Checksum \_\_\_\_

TRENDS IN INTERNATIONAL MATHEMATICS AND SCIENCE STUDY

## School Questionnaire

## Grade 8

#### National Center for Education Statistics U.S. Department of Education 1990 K St. NW Washington, DC 20006-5650

TIMSS & PIRLS International Study Center Lynch School of Education, Boston College

© IEA, 2014

U.S. participation in this study is sponsored by the National Center for Education Statistics (NCES), U.S. Department of Education, and authorized by the Education Sciences Reform Act of 2002 (20 U.S.C., § 9543). Your responses are protected by federal statute (20 U.S.C., § 9573) and may be used only for statistical purposes and may not be disclosed, or used, in identifiable form for any other purpose except as required by law.

According to the Paperwork Reduction Act of 1995, no persons are required to respond to a collection of information unless such collection displays a valid OMB control number. The valid OMB control number for this voluntary information collection is 1850-0695. The time required to complete this information collection is estimated to average 30 minutes per respondent, including the time to review instructions, search existing data resources, gather the data needed, and complete and review the information collection. If you have any comments concerning the accuracy of the time estimate(s), suggestions for improving the form, or comments or concerns regarding the status of your individual submission of this form, write directly to: Trends in International Mathematics and Science Study (TIMSS), National Center for Education Statistics, U.S. Department of Education, 1990 K Street, N.W., Washington, D.C. 20006. OMB No. 1850-0695, Approval Expires 9/30/2017.

#### School Questionnaire

Your school has agreed to participate in TIMSS 2015 (Trends in International Mathematics and Science Study), an educational research project sponsored by the International Association for the Evaluation of Educational Achievement (IEA). TIMSS measures trends in student achievement in mathematics and science and studies differences in national education systems in almost 60 countries in order to help improve teaching and learning worldwide.

This questionnaire is addressed to school principals and department heads who are asked to supply information about their schools. Since your school has been selected as part of a nationwide sample, your responses are very important in helping to describe eighth-grade education in the United States.

It is important that you answer each question carefully so that the information provided reflects the situation in your school as accurately as possible. Some of the questions will require that you look up school records, so you may wish to arrange for the assistance of another staff member to help provide this information.

Since TIMSS is an international study and all countries are using the same questionnaire, you may find that some of the questions seem unusual or are not entirely relevant to you or schools in the United States. Nevertheless, it is important that you do your best to answer all of the questions so comparisons can be made across countries in the study.

It is estimated that you will need approximately 30 minutes to complete this questionnaire. We appreciate the time and effort that this takes and thank you for your cooperation and contribution.

When you have completed the questionnaire, please place it in the accompanying envelope and return it to the TIMSS school coordinator.

NCES is authorized to collect information from the guestionnaire under the Education Science Reform Act of 2002 (ESRA 2002), 20 U.S. Code, § 9543. You do not have to provide the information requested. However, the information you provide will help the U.S. Department of Education's ongoing efforts to understand better how the educational system in the United States compares to that in other countries. There are no penalties should you choose not to participate in this study. Your answers may be used only for statistical purposes and may not be disclosed, or used, in identifiable form for any other purpose except as required by law (20 U.S. Code, § 9573). Your response will be combined with those from other participants to produce summary statistics and reports.

This survey is estimated to take an average of 30 minutes, including time for reviewing instructions, and completing and reviewing the collection of information. An agency may not conduct or sponsor, and a person is not required to respond to, a collection of information unless it displays a currently valid OMB control number. Send comments regarding this burden estimate or any other aspect of this collection of information, including suggestions for reducing burden, to: Stephen Provasnik, National Center for Education Statistics, U.S. Department of Education, 1990 K Street NW, Room 8123, Washington, DC 20006-5650. Do not return the completed form to this address.

Thank you.

## TIMSS 2015 Grade 8 School Questionnaire 138

What is the total enrollment of students in your school as of March 1, 2015?

\_\_\_\_\_ students *Write in the number.* 

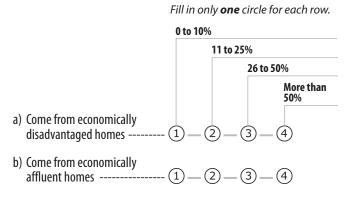
2

What is the total enrollment of <u>eighth-grade</u> students in your school as of March 1, 2015?

\_\_\_\_\_ students *Write in the number.* 

3

## Approximately what percentage of students in your school have the following backgrounds?




4

Around the 1st of October 2014, what percentage of students at this school were eligible to receive free or reduced-price lunches through the National School Lunch Program?

\_\_\_\_\_ percentage of students *Write in the number.* 

#### 5

Approximately what percentage of students in your school have English as their native language?



6

Of the students currently enrolled in your school, what percentage has been identified as limited-English proficient (LEP)/English language learners (ELL)?

	Fill in <b>one</b> circle only.
0%	1
1-5%	2
6 - 10%	3
11 - 25%	4
26 - 50%	5
51 - 75%	6
76 - 90%	7
Over 90%	8

#### What type of school is this?

Fill in **one** circle only.

- Regular public school (1)
- A regular public school with a magnet program - 2

A magnet school or school with a special program emphasis (e.g., Montessori, science/math school, performing arts school, talented/gifted school,

- foreign language immersion school) (3)
- Special education: a school that primarily serves students with disabilities - (4)

Alternative: a school designed to address the needs of students, typically at risk of educational failure, which cannot be met in regular schools - (5)

- Vocational (6)
- Charter School (7)
- Private (independent) (8)
- Private (religiously affiliated) (9)
  - 0ther 🔞

8

7

## A. How many people live in the city, town, or area where your school is located?

Fill in **one** circle only.

- More than 500,000 people --- (1)
- 100,001 to 500,000 people --- 2
- 50,001 to 100,000 people --- ③
- 30,001 to 50,000 people --- ④
- 15,001 to 30,000 people --- (5)
- 3,001 to 15,000 people --- 6
- 3,000 people or fewer --- (7)

### B. Which best describes the immediate area in which your school is located?


#### Fill in **one** circle only.

Urban–Densely populated --- (1)

Suburban–On fringe or outskirts of urban area --- (2)

- Medium size city or large town --- ③
  - Small town or village --- (4)
    - Remote rural --- (5)

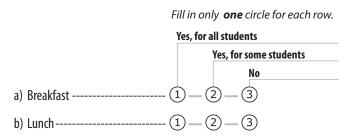
## Which best characterizes the average income level of the school's immediate area?



10

9

#### Does your school provide free meals for students?



For the eighth-grade students in your school:

A. How many <u>days per year</u> is your school open for instruction?

\_\_\_\_\_ days Write in the number.

B. What is the <u>total instructional time</u>, excluding breaks, in a <u>typical day</u>?

write in the number of hours and minutes per day.

C. In one <u>calendar week</u>, how many days is the school open for instruction?

Fill in **one** circle only.

6 days--- 1 5 1/2 days--- 2 5 days--- 3 4 1/2 days--- 4 4 days--- 5 Other--- 6


12

A. Does your school provide a place where students can work on their schoolwork before or after school?

Fill in **one** circle only.

Yes--- (1) No---- 2

(If No, go to question 13)



#### 13

As a general school policy, is student achievement used to assign eighth-grade students to classes (e.g., streaming, tracking, setting)?



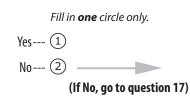
15

How many computers (including tablets) does your school have for use by eighth-grade students?

\_\_\_\_\_ computers *Write in the number*.

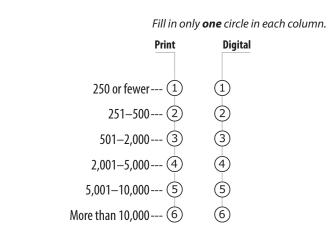
16



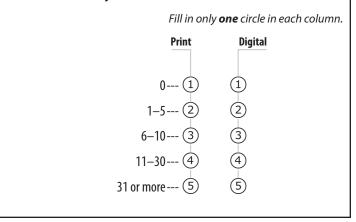


#### lf Yes,


A. <u>Approximately</u> how many books (print and digital) with different titles does your school library have (exclude magazines and periodicals)?



B. <u>Approximately</u> how many titles of magazines and other periodicals (print and digital) does your school library have?



A. Does your school have a science laboratory that
can be used by eighth-grade students?



B. Do teachers usually have assistance available when students are conducting science experiments?

Fill in **one** circle only. Yes--- ①

No--- (2)

## How much is your school's capacity to provide instruction affected by a shortage or inadequacy of the following?

	Fill in only <b>one</b> circle for each row.				
	Not at all				
	A little				
			Some		
				A lot	
A. General School Resources					
a) Instructional materials (e.g., textbooks)	- (1) -	_ 2 _	_3_	4	
b) Supplies (e.g., papers, pencils, materials)	- (1) -	_ 2 _	_3_	4	
c) School buildings and grounds	- (1) -	_ 2 _	_3_	4	
d) Heating/cooling and lighting systems	- (1) -	_ 2 _	_3_	4	
e) Instructional space (e.g., classrooms)	- (1) -	_ 2 _		4	
f) Technologically competent staff	- (1) -	_ 2 _	_3_	4	
g) Audio-visual resources for delivery of instruction (e.g., interactive white boards, digital projectors)	- (1) -	_ 2 _	-3-	(4)	
h) Computer technology for teaching and learning (e.g., computers or tablets for student use)	- (1) =	_ 2 _	_3_	- (4)	
i) Resources for students with disabilities	- (1) -	- 2 -	_3_	4	

	Not a	ıt all		
		A litt	le	
			Some	1
				A lot
B. Resources for Mathematics Instruction				
a) Teachers with a specialization in mathematics	-1-	- 2 -	_3_	= (4)
b) Computer software/ applications for mathematics instruction	-1-	_2_	_3_	- (4)
c) Library resources relevant to mathematics instruction	-1-	- 2 -	_3_	= (4)
d) Calculators for mathematics instruction	-1-	_2_	_3_	- (4)
e) Concrete objects or materials to help students understand quantities or procedures	- (1) -	- 2 -		(4)
C. Resources for Science Instruction				
a) Teachers with a specialization in science	- 1) -	- 2 -	-3-	= (4)
b) Computer software/ applications for science instruction	- (1) -	2	3	(4)
c) Library resources relevant to science instruction	- (1) -	_ 2 _	_3_	- (4)
d) Calculators for science instruction	-1-	- 2 -	_3_	= (4)
e) Science equipment and materials for experiments	1-	- 2 -	_3_	4

How would you characterize each of the following within your school?

	Fill in	only <b>or</b>	<b>ne</b> circle	for each row	/.	
	Very high					
		High				
			Med	ium		
				Low		
					ery w	
a) Teachers' understanding of the school's curricular goals	(1)	_ 2 _	_ 3 _	-4-5	)	
b) Teachers' degree of success in implementing the school's curriculum	(1)	_ 2 _	_ (3) _	-4-5	)	
c) Teachers' expectations for student achievement	(1)	_2_	_ (3) _	- (4) - (5)	)	
d) Teachers working together to improve student achievement	(1)	_ 2 _	_ (3) _	-4-5	)	
e) Teachers' ability to inspire students	(1)	_2_	_ (3) _	-4-5	)	
f) Parental involvement in school activities	(1)	_ 2 _	_ (3) _	-4-5	)	
g) Parental commitment to ensure that students are ready to learn	(1)	_ 2 _	_ 3 _	-4-5	)	
h) Parental expectations for student achievement	(1)	_ 2 _	_ (3) _	-4-5	)	
i) Parental support for student achievement	(1)	_ 2 _	_ (3) _	-4-5	)	
<ul> <li>j) Parental pressure for the school to maintain high academic standards</li> </ul>	(1)	_ 2 _	- 3 -	-4-5	)	
k) Students' desire to do well in school	(1)	_ 2 _	_ (3) _	-4-5	)	
<ol> <li>Students' ability to reach school's academic goals</li> </ol>	(1)	_ 2 _	_ (3) _	-4-5	)	
m) Students' respect for						

classmates who excel	
in school $(1) - (2) - (3) - (4) - (2)$	-2-3-4-5

**19** 

## To what degree is each of the following a problem among eighth-grade students in your school?

Fill in only **one** circle for each row. Not a problem **Minor problem** Moderate problem Serious problem a) Arriving late at school ------ (1) - (2) - (3) - (4)b) Absenteeism (i.e., unjustified absences) ------ (1) (2) (3) (4)c) Classroom disturbance -----(1) - (2) - (3) - (3)(4)d) Cheating ------(1) - (2) - (3) -(4)e) Profanity ------ (1) (2) (3) (3) (4)f) Vandalism ------ (1) \_ (2) \_ (3) \_ (4)q) Theft ------(1) - (2) - (3) - (4) h) Intimidation or verbal abuse among students (including texting, emailing, etc.) ------ (1 - (2) - (3) - (4)i) Physical injury to other students ------ (1) \_ (2) \_ (3) \_ (4) i) Intimidation or verbal abuse of teachers or staff (including texting, emailing, etc.) ------ (1) - (2) - (3) - (4)k) Physical injury to teachers or staff ------ (1) - (2) - (3) - (4)

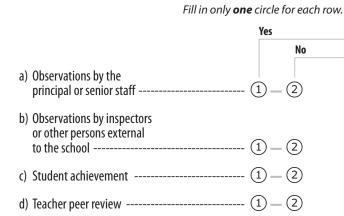


In your school, are any of the following used to evaluate the practice of eighth-grade mathematics teachers?

	Fill in only <b>one</b> circle for each row.		
	Yes		
	No		
a) Observations by the principal or senior staff			
b) Observations by inspectors or other persons external to the school			
c) Student achievement			
d) Teacher peer review			

#### 21 ı

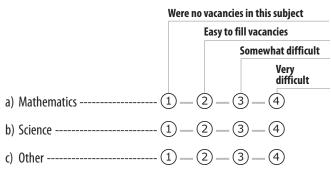
In your school, are any of the following used to evaluate the practice of eighth-grade science teachers?



#### 22 🛛

How difficult was it to fill eighth-grade teaching vacancies for this school year for the following subjects?






23

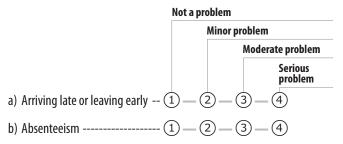
Does your school currently use any incentives (e.g., pay, housing, signing bonus, smaller classes) to recruit or retain eighth-grade teachers in the following fields?

Fill in only **one** circle for each row.



24

To what degree is each of the following a problem among teachers in your school?



By the end of this school year, how many years altogether will you have been a principal?

\_\_\_\_\_years Please **round** to the nearest whole number.

#### 26

By the end of this school year, how many years will you have been a principal at this school?

\_\_\_ years

Please **round** to the nearest whole number.

#### **27**

## What is the highest level of formal education you have completed?


Fill in **one** circle only.

- Did not complete Bachelor's degree (4-year college program) --- (1)
  - Bachelor's degree (4-year college program) --- ②
- Master's degree or professional degree (MD, DDS, lawyer, minister) --- ③

Doctorate (Ph.D., or Ed.D.) --- (4)

28

## Do you hold the following degrees in educational leadership?



# Thank You

Thank you for the thought, time, and effort you have put into completing this questionnaire.





TRENDS IN INTERNATIONAL MATHEMATICS AND SCIENCE STUDY

## School Questionnaire

Grade 8



© IEA, 2014 International Association for the Evaluation of Educational Achievement

timss.bc.edu