

Centers for Medicare & Medicaid Services CMS eXpedited Life Cycle (XLC)

Medicaid and CHIP Program (MACPro)

CQM 2018 - Well-Child Visits in the Third, Fourth, Fifth, and Sixth Years of Life (W34-CH) Core Measure PRA Document

Version 1.0 06/29/2018

Document Number: 421-CQM 2018-W34-CH-PRA-D

Contract Number: HHSM-500-2007-000241: HHSM-500-T0014

CMS XLC Table of Contents

Table of Contents

	·Child Visits in the Third, Fourth, Fifth, and Sixth Years of Life (W34-CH) enshots		
1.1 1.2 1.3 1.4 1.5 1.6 1.7 1.8 1.9 1.10	Measurement Specifications – Path 1 Measurement Specifications – Path 2 Data Source Date Range Definition of Population Included in the Measure Performance Measure Deviations from Measure Specifications Combined Rate(s) from Multiple Reporting Units Additional Notes/Comments (Optional) Optional Measure Stratification – Screenshot 1 Optional Measure Stratification – Screenshot 2	1122344555	
Appendi	ix A: Acronyms	7	
	List of Figures		
Figure 1:	Measurement Specifications – Path 1	1	
Figure 2:	Measurement Specifications – Path 2	1	
Figure 3:	Data Source2	2	
Figure 4:	Date Range	2	
Figure 5:	Definition of Population Included in the Measure	3	
Figure 6:	Performance Measure4	4	
Figure 7:	Deviations from Measure Specifications	4	
Figure 8:	Combined Rate(s) from Multiple Reporting Units	5	
Figure 9:	Additional Notes/Comments on Measure (Optional)	5	
Figure 10	0: Optional Measure Stratification – Screenshot 1	5	
Figure 1	1: Optional Measure Stratification – Screenshot 2	6	

CMS XLC List of Tables

List of Tables

No table of figures entries found.

Well-Child Visits in the Third, Fourth, Fifth, and Sixth Years of Life (W34-CH) Screenshots

1.1 Measurement Specifications – Path 1



Figure 1: Measurement Specifications – Path 1

1.2 Measurement Specifications – Path 2

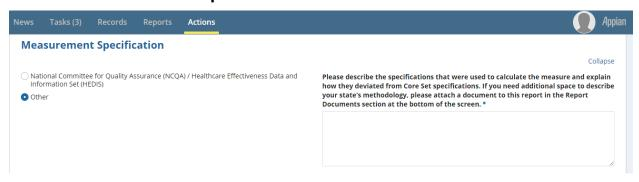


Figure 2: Measurement Specifications - Path 2

1.0 1 06/29/2018

CMS XLC Data Source

1.3 Data Source

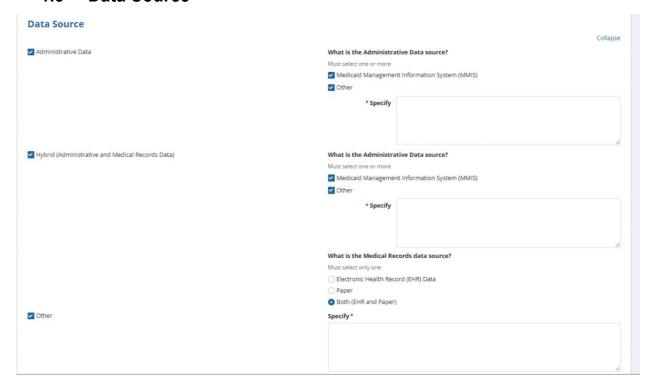


Figure 3: Data Source

1.4 Date Range

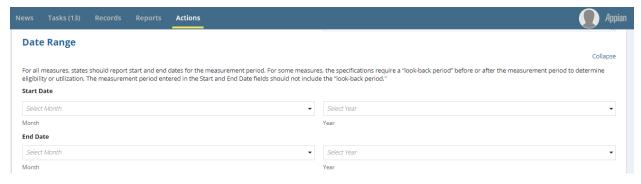


Figure 4: Date Range

1.5 Definition of Population Included in the Measure

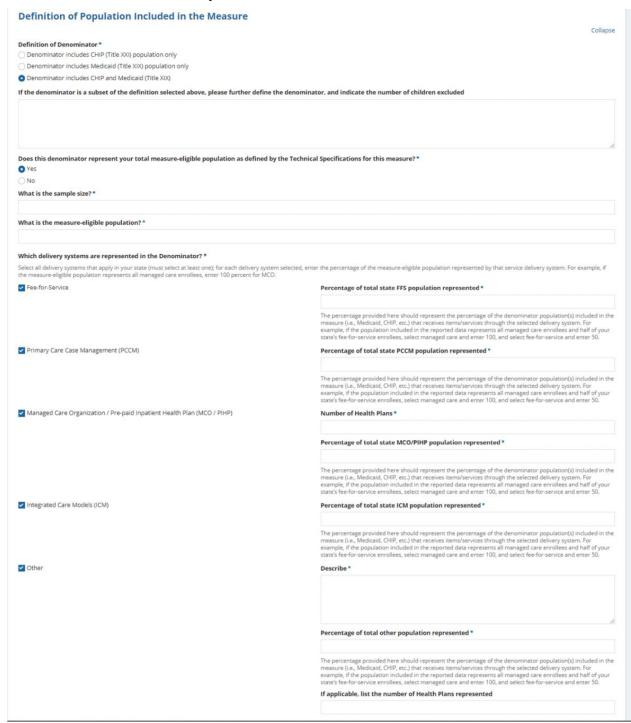


Figure 5: Definition of Population Included in the Measure

CMS XLC Performance Measure

Performance Measure 1.6



Figure 6: Performance Measure

Deviations from Measure Specifications

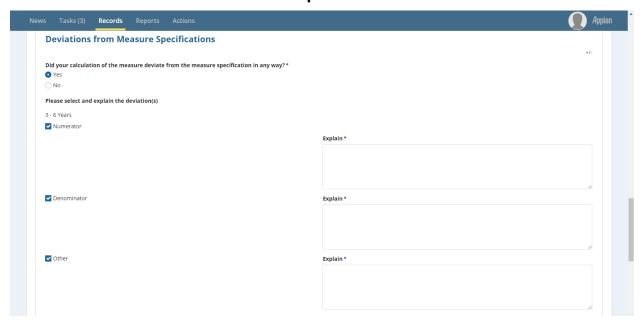


Figure 7: Deviations from Measure Specifications

06/29/2018

1.8 Combined Rate(s) from Multiple Reporting Units

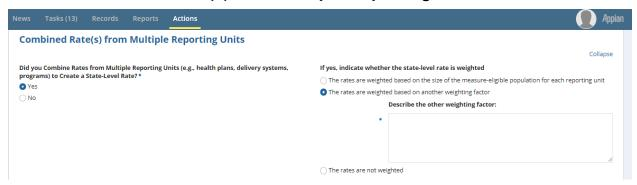


Figure 8: Combined Rate(s) from Multiple Reporting Units

1.9 Additional Notes/Comments (Optional)



Figure 9: Additional Notes/Comments on Measure (Optional)

1.10 Optional Measure Stratification – Screenshot 1

Note: Same N/D/R sets are displayed under each of the stratification categories

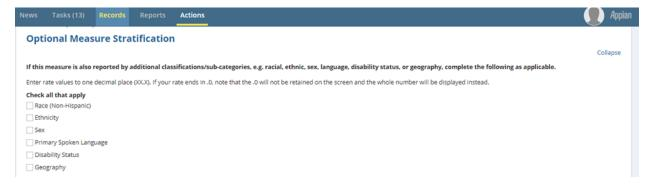


Figure 10: Optional Measure Stratification – Screenshot 1

1.11 Optional Measure Stratification - Screenshot 2

Note: Same N/D/R sets are displayed under each of the stratification categories

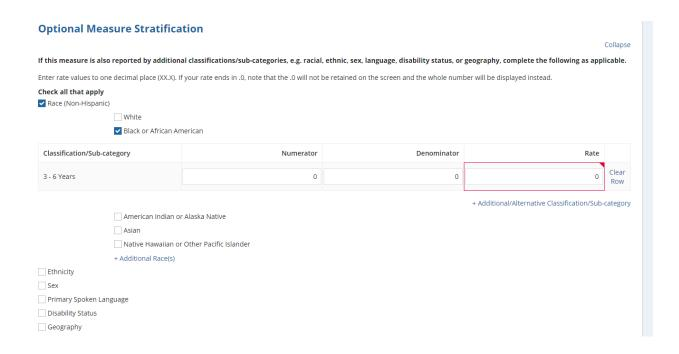


Figure 11: Optional Measure Stratification - Screenshot 2

Appendix A: Acronyms

Table 1: Acronyms

Acronym	Definition
CQM	Child Quality Measures
PRA	Paperwork Reduction Act of 1995