

Centers for Medicare & Medicaid Services CMS eXpedited Life Cycle (XLC)

Medicaid and CHIP Program (MACPro)

AQM 2018 - Annual Monitoring for Patients on Persistent Medications (MPM-AD) Core Measure PRA document

Version 1.0 07/18/2018

Document Number: 465-AQM 2018-MPM-AD-PRA-D

Contract Number: HHSM-500-2007-00024I: HHSM-500-T0014

Table of Contents

 Annual Monitoring for Patients on Persistent Medications (MPM-AD) C Measure – Screenshots 	
1.1 Are you reporting on this measure? 1.2 Measurement Specification – Path 1. 1.3 Measurement Specification – Path 2. 1.4 Data Source 1.5 Date Range 1.6 Definition of Population Included in the Measure 1.7 Performance Measure – Path 1. 1.8 Deviations from Measurement Specifications 1.9 Combined Rate(s) from Multiple Reporting Units 1.10 Additional Notes/Comment on Measure 1.11 Optional Measure Stratification – Screenshot 1. 1.12 Optional Measure Stratification – Screenshot 2. 1.13 Optional Measure Stratification – Screenshot 4. 1.14 Optional Measure Stratification – Screenshot 5.	11233588
Appendix A: Acronyms	11
List of Figures	
Figure 1: Are you reporting on this measure?	1
Figure 2: Measurement Specification – 1	1
Figure 3: Measurement Specification – 2	1
Figure 4: Data Source	2
Figure 5: Date Range	2
Figure 6: Definition of Population Included in the Measure	3
Figure 7: Performance Measure – 1	3
Figure 8: Performance Measure – 2	4
Figure 9: Performance Measure – 3	4
Figure 10: Deviations from Measurement Specifications – 1	
Figure 11: Deviations from Measurement Specifications – 2	6
Figure 12: Deviations from Measurement Specifications – 3	7

Figure 13: Combined Rate(s) from Multiple Reporting Units	7
Figure 14: Additional Notes/Comments on Measure	8
Figure 15: Optional Measure Stratification – 1 of 5	8
Figure 16: Optional Measure Stratification – 2 of 5	8
Figure 17: Optional Measure Stratification - 3 of 5	9
Figure 18: Optional Measure Stratification – 4 of 5	9
Figure 19: Optional Measure Stratification – 5 of 5	. 10
List of Tables	

Table 1: Acronyms11

Annual Monitoring for Patients on Persistent Medications (MPM-AD) Core Measure – Screenshots

1.1 Are you reporting on this measure?

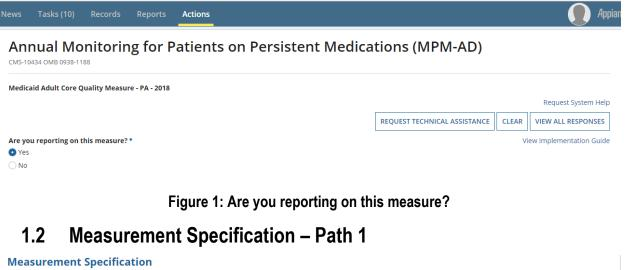




Figure 2: Measurement Specification - 1

1.3 Measurement Specification – Path 2

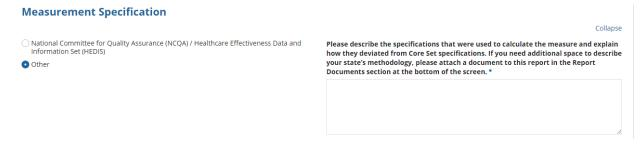


Figure 3: Measurement Specification – 2

1.4 Data Source

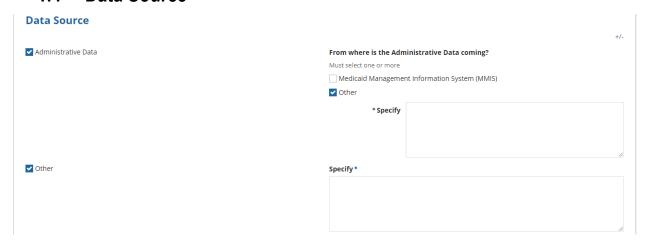


Figure 4: Data Source

1.5 Date Range

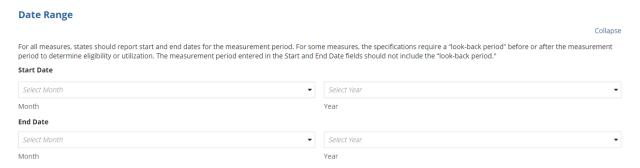


Figure 5: Date Range

1.6 Definition of Population Included in the Measure

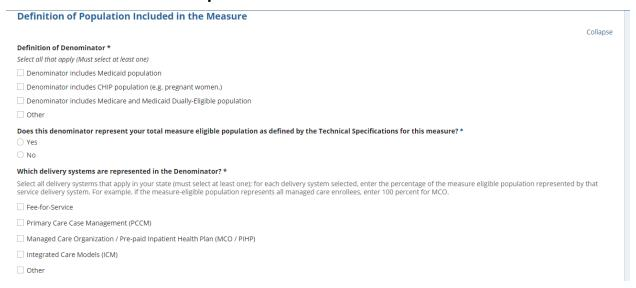


Figure 6: Definition of Population Included in the Measure

1.7 Performance Measure – Path 1

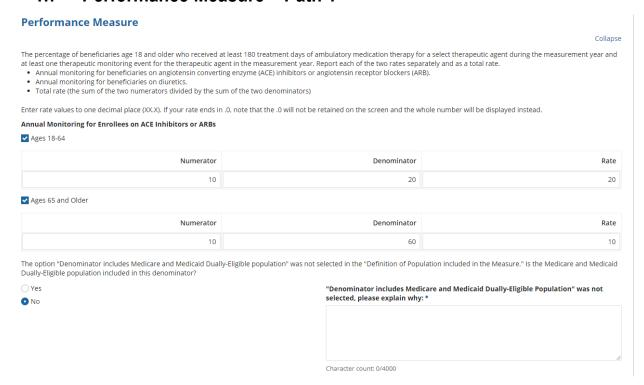


Figure 7: Performance Measure - 1

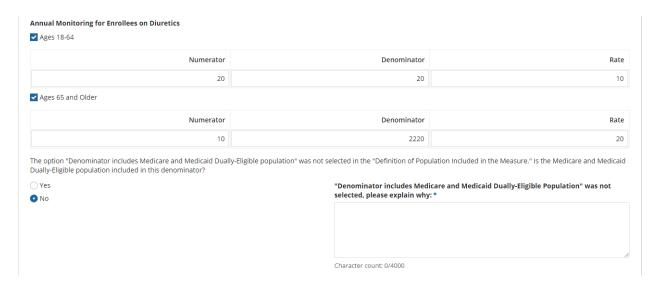


Figure 8: Performance Measure - 2

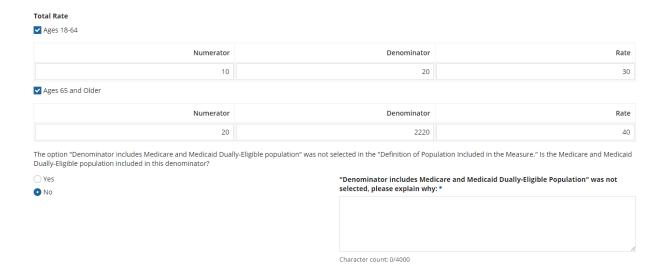


Figure 9: Performance Measure - 3

1.8 Deviations from Measurement Specifications

Deviations from Measurement Specifications	Collapse
Did your calculation of the measure deviate from the measure specification in any way? •	
• Yes	
○No	
Please select and explain the deviation(s)	
Annual Monitoring for Enrollees on ACE Inhibitors or ARB's	
Ages 18-64 ✓ Numerator	
Numerator	Explain *
✓ Denominator	Explain *
	<i>h</i>
✓ Other	Explain *
Ages 65 and Older	
✓ Numerator	Explain *
✓ Denominator	Explain *
✓ Other	Explain *

Figure 10: Deviations from Measurement Specifications – 1

Annual monitoring for Enrollees on Diuretic	
Ages 18-64	
✓ Numerator	Explain *
✓ Denominator	Explain *
Bellommator	LAPIGIII
✓ Other	Explain *
Ages 65 and Older	
✓ Numerator	Explain
✓ Denominator	Explain *
✓ Other	Explain *

Figure 11: Deviations from Measurement Specifications – 2

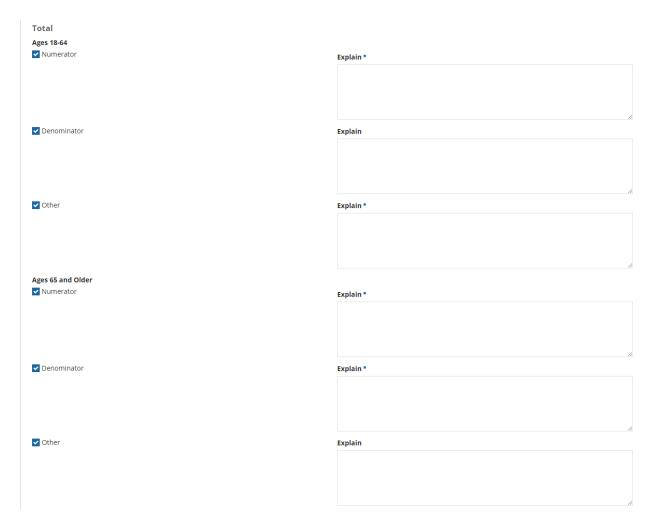


Figure 12: Deviations from Measurement Specifications - 3

1.9 Combined Rate(s) from Multiple Reporting Units

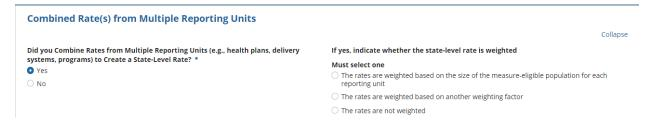


Figure 13: Combined Rate(s) from Multiple Reporting Units

1.10 Additional Notes/Comment on Measure



Figure 14: Additional Notes/Comments on Measure

1.11 Optional Measure Stratification - Screenshot 1




Figure 15: Optional Measure Stratification – 1 of 5

1.12 Optional Measure Stratification - Screenshot 2

Note: Same N/D/R sets are displayed under each of the stratification categories.

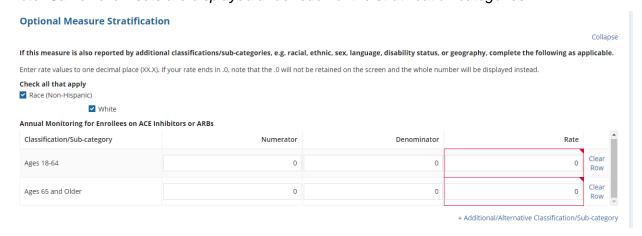


Figure 16: Optional Measure Stratification - 2 of 5

1.13 Optional Measure Stratification – Screenshot 3

Note: Same N/D/R sets are displayed under each of the stratification categories

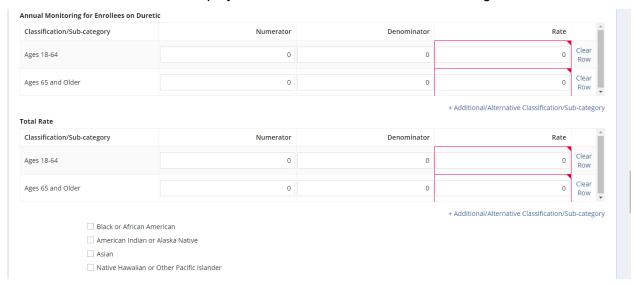


Figure 17: Optional Measure Stratification - 3 of 5

1.14 Optional Measure Stratification – Screenshot 4

Note: Same N/D/R sets are displayed under each of the stratification categories

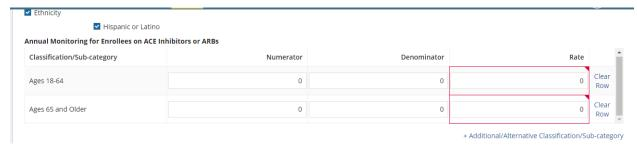


Figure 18: Optional Measure Stratification - 4 of 5

1.15 Optional Measure Stratification – Screenshot 5

Note: Same N/D/R sets are displayed under each of the stratification categories

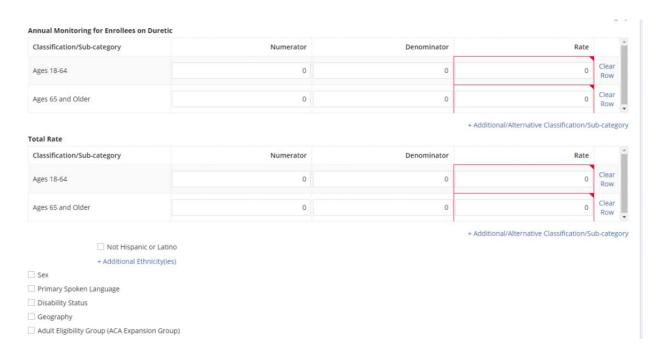


Figure 19: Optional Measure Stratification – 5 of 5

Appendix A: Acronyms

Table 1: Acronyms

Acronym	Literal Translation
AQM	Adult Quality Measure
PRA	Paper Reduction Act of 1995