

Centers for Medicare & Medicaid Services CMS eXpedited Life Cycle (XLC)

Medicaid and CHIP Program (MACPro)

CQM 2017 - Medication Management for People with Asthma (MMA) Core Measure PRA Document

Version 1.0 08/29/2017

Document Number: 273-QSSI-MACPro-PRA-CQM2017-MMA-D **Contract Number:** HHSM-500-2007-00024I: HHSM-500-T0014

CMS XLC Table of Contents

Table of Contents

1.	Medic	cation Management for People with Asthma (MMA) Screenshots	. 1					
	1.1 1.2 1.3 1.4 1.5 1.6 1.7 1.8 1.9 1.10 1.11 1.12 1.13 1.14 1.15	Measurement Specifications – Path 1	1 1 2 2 3 3 4 4 5 5 6 6 7					
Αŗ	Appendix A: Acronyms9							
		List of Figures						
Figure 1: Measurement Specifications – Path 11								
Fi	gure 2:	Measurement Specifications – Path 2	1					
Fi	gure 3 :	Data Source	1					
Fi	gure 4:	Performance Measure - Path 1 – Screenshot 1	2					
Fi	gure 5:	Performance Measure - Path 1 – Screenshot 2	2					
Fię	gure 6:	Performance Measure - Path 1 – Screenshot 3	3					
Fiç	gure 7:	Performance Measure - Path 2 – Screenshot 1	3					
Fiç	gure 8:	Performance Measure - Path 2 – Screenshot 2	4					
Fiç	Figure 9: Deviations from Measure Specifications – Screenshot 1							
Fi	gure 10): Deviations from Measure Specifications – Screenshot 2	5					
Fi	Figure 11: Deviations from Measure Specifications – Screenshot 35							
Fiç	gure 12	2: Deviations from Measure Specifications – Screenshot 4	6					

CMS XLC List of Tables

Figure 13: Deviations from Measure Specifications – Screenshot 5	. 6
Figure 14 : Deviations from Measure Specifications – Screenshot 6	. 7
Figure 15 : Optional Measure Stratification – Screenshot 1	. 7
Figure 16: Optional Measure Stratification – Screenshot 2	. 8

List of Tables

No table of figures entries found.

Medication Management for People with Asthma (MMA) Screenshots

1.1 Measurement Specifications – Path 1

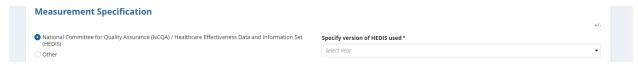


Figure 1: Measurement Specifications - Path 1

1.2 Measurement Specifications – Path 2



Figure 2: Measurement Specifications – Path 2

1.3 Data Source

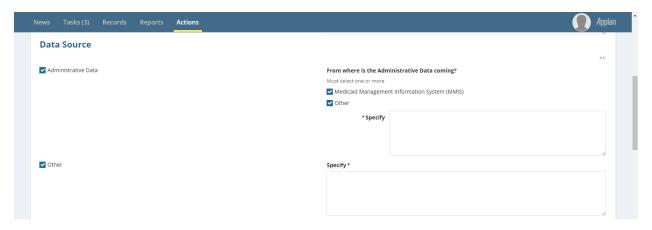


Figure 3 : Data Source

1.4 Performance Measure - Path 1 – Screenshot 1

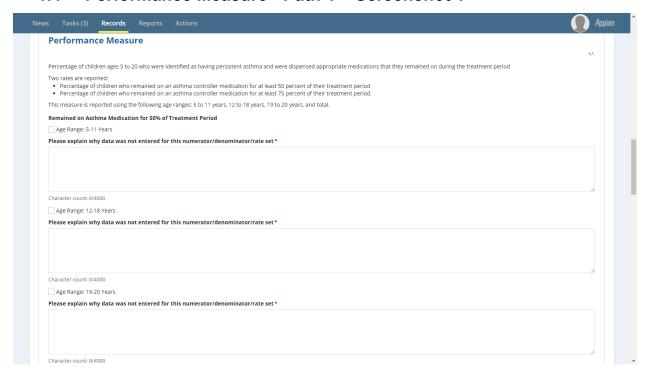


Figure 4: Performance Measure - Path 1 – Screenshot 1

1.5 Performance Measure - Path 1 – Screenshot 2

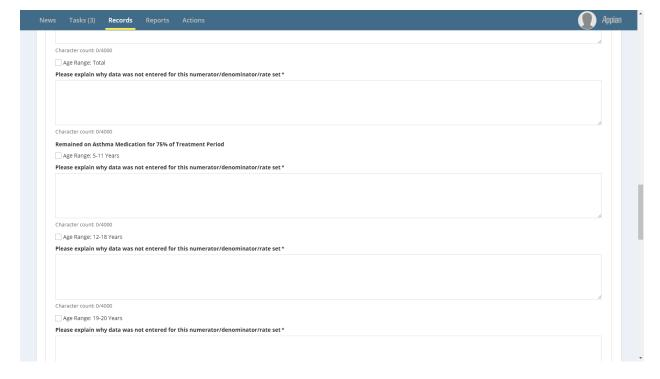


Figure 5: Performance Measure - Path 1 - Screenshot 2

1.6 Performance Measure - Path 1 - Screenshot 3

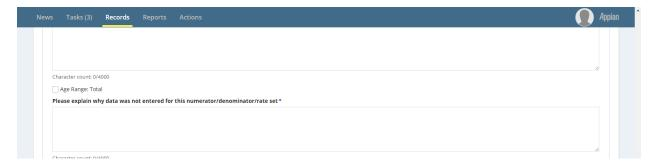


Figure 6: Performance Measure - Path 1 – Screenshot 3

1.7 Performance Measure - Path 2 – Screenshot 1

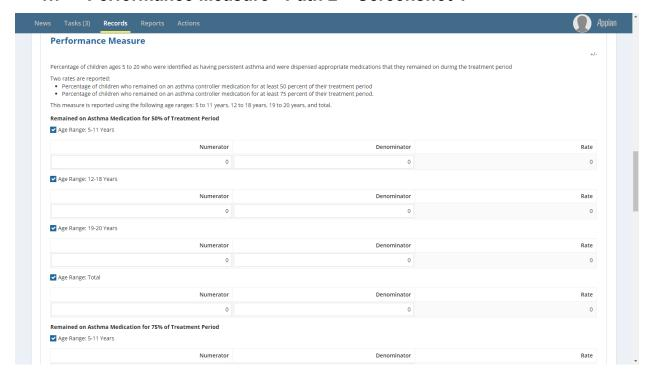


Figure 7: Performance Measure - Path 2 - Screenshot 1

1.8 Performance Measure - Path 2 - Screenshot 2

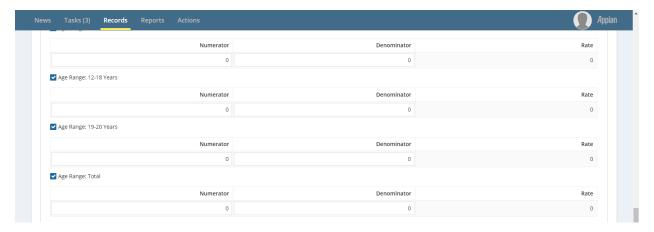


Figure 8: Performance Measure - Path 2 - Screenshot 2

1.9 Deviations from Measure Specifications – Screenshot 1

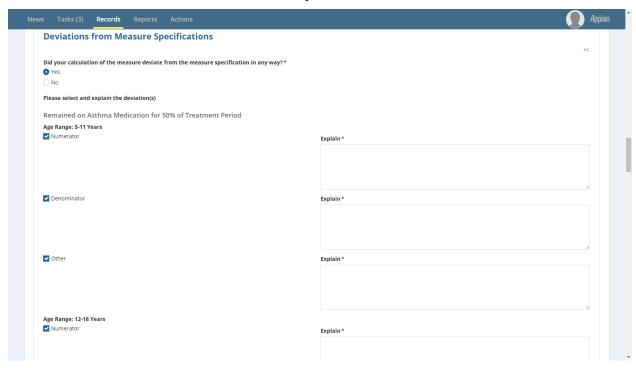


Figure 9: Deviations from Measure Specifications - Screenshot 1

1.10 Deviations from Measure Specifications – Screenshot 2

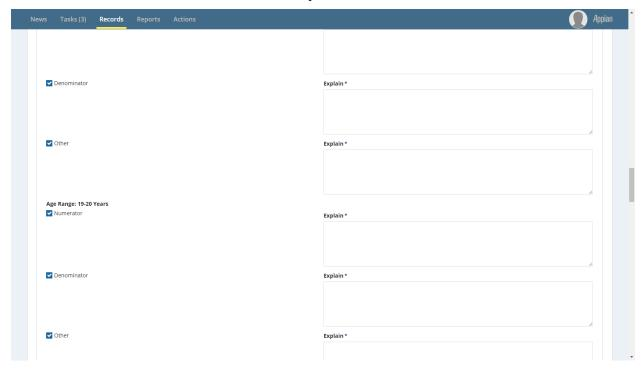


Figure 10: Deviations from Measure Specifications - Screenshot 2

1.11 Deviations from Measure Specifications – Screenshot 3

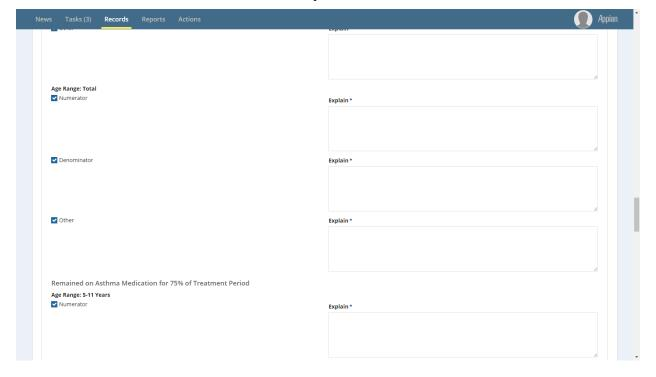


Figure 11: Deviations from Measure Specifications – Screenshot 3

1.12 Deviations from Measure Specifications – Screenshot 4

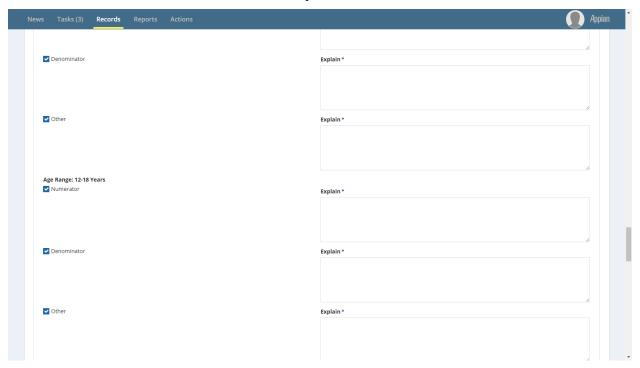


Figure 12: Deviations from Measure Specifications - Screenshot 4

1.13 Deviations from Measure Specifications – Screenshot 5

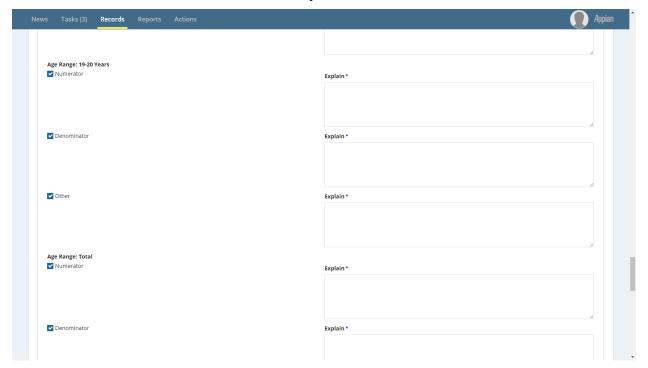


Figure 13: Deviations from Measure Specifications – Screenshot 5

1.14 Deviations from Measure Specifications – Screenshot 6



Figure 14: Deviations from Measure Specifications - Screenshot 6

1.15 Optional Measure Stratification - Screenshot 1

Note: Same N/D/R sets are displayed under each of the stratification categories

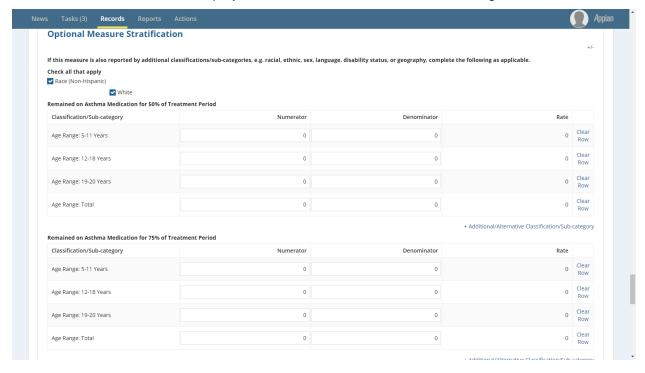


Figure 15: Optional Measure Stratification - Screenshot 1

1.16 Optional Measure Stratification – Screenshot 2

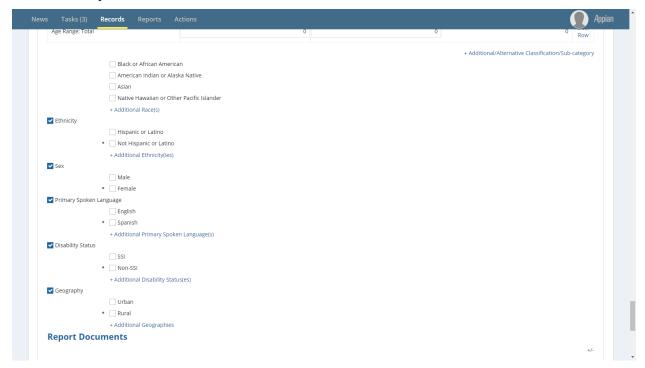


Figure 16: Optional Measure Stratification - Screenshot 2

Appendix A: Acronyms

Table 1: Acronyms

Acronym	Definition
CQM	Child Quality Measures
PRA	Paperwork Reduction Act of 1995