

# Centers for Medicare & Medicaid Services CMS eXpedited Life Cycle (XLC)

# **Medicaid and CHIP Program (MACPro)**

# CQM 2017 - Well-Child Visits in the First 15 Months of Life (W15) Core Measure PRA Document

Version 1.0 08/26/2017

**Document Number:** 270-QSSI-MACPro-PRA-CQM2017-W15-D **Contract Number:** HHSM-500-2007-00024I: HHSM-500-T0014

CMS XLC Table of Contents

# **Table of Contents**

| 1. Well-  | Child Visits in the First 15 Months of Life (W15) Screenshots    | 1             |  |  |
|---|--|---------------|--|--|
| 1.1<br>1.2<br>1.3<br>1.4<br>1.5<br>1.6<br>1.7<br>1.8<br>1.9<br>1.10<br>1.11<br>1.12<br>1.13 | Measurement Specifications – Path 1                              | 1122334455667 |  |  |
| Appendi   | x A: Acronyms  | 8             |  |  |
|   | List of Figures  |               |  |  |
| Figure 1:   | Measurement Specifications – Path 1                              | 1             |  |  |
|   | Measurement Specifications – Path 2                              |               |  |  |
| Figure 3  | : Data Source  | 1             |  |  |
|   | Performance Measure - Path 1 – Screenshot 1                      |               |  |  |
|   | Performance Measure - Path 1 – Screenshot 2                      |               |  |  |
| Figure 6:   | Performance Measure - Path 2 – Screenshot 1                      | 3             |  |  |
| Figure 7:   | Performance Measure - Path 2 – Screenshot 2                      | 3             |  |  |
| Figure 8:   | Deviations from Measure Specifications – Screenshot 1            | 4             |  |  |
| Figure 9:   | Deviations from Measure Specifications – Screenshot 2            | 4             |  |  |
| Figure 10   | Figure 10: Deviations from Measure Specifications – Screenshot 3 |               |  |  |
| Figure 1  | Figure 11: Deviations from Measure Specifications – Screenshot 4 |               |  |  |
| Figure 12   | Figure 12: Deviations from Measure Specifications – Screenshot 5 |               |  |  |
| Figure 13   | 3 : Optional Measure Stratification – Screenshot 1               | 6             |  |  |

CMS XLC List of Tables

# **List of Tables**

No table of figures entries found.

# Well-Child Visits in the First 15 Months of Life (W15) Screenshots

## 1.1 Measurement Specifications – Path 1



Figure 1: Measurement Specifications - Path 1

## 1.2 Measurement Specifications – Path 2



Figure 2: Measurement Specifications – Path 2

#### 1.3 Data Source

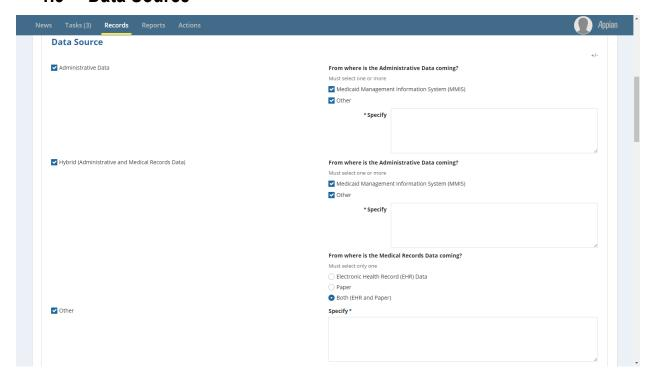


Figure 3 : Data Source

#### 1.4 Performance Measure - Path 1 – Screenshot 1

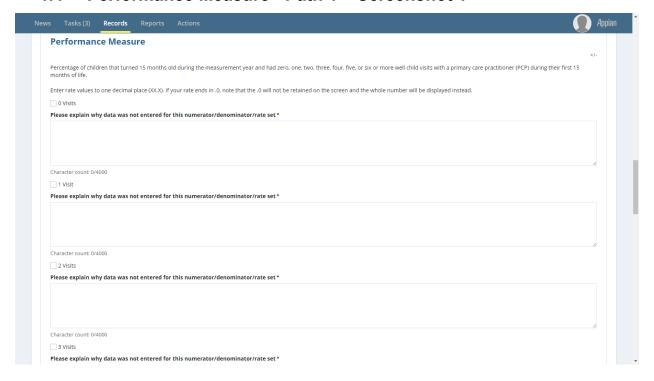


Figure 4: Performance Measure - Path 1 – Screenshot 1

#### 1.5 Performance Measure - Path 1 – Screenshot 2

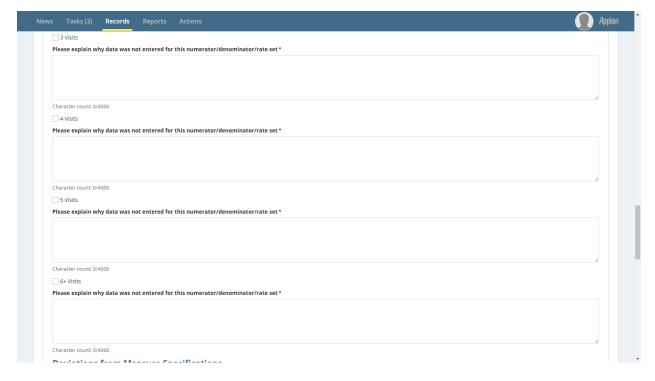


Figure 5: Performance Measure - Path 1 - Screenshot 2

# 1.6 Performance Measure - Path 2 - Screenshot 1

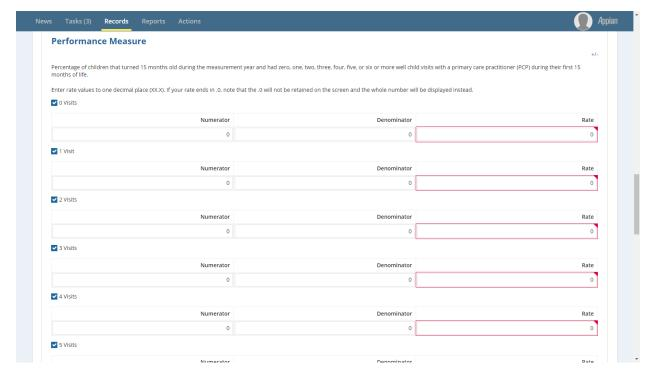


Figure 6: Performance Measure - Path 2 - Screenshot 1

## 1.7 Performance Measure - Path 2 – Screenshot 2



Figure 7: Performance Measure - Path 2 - Screenshot 2

## 1.8 Deviations from Measure Specifications – Screenshot 1

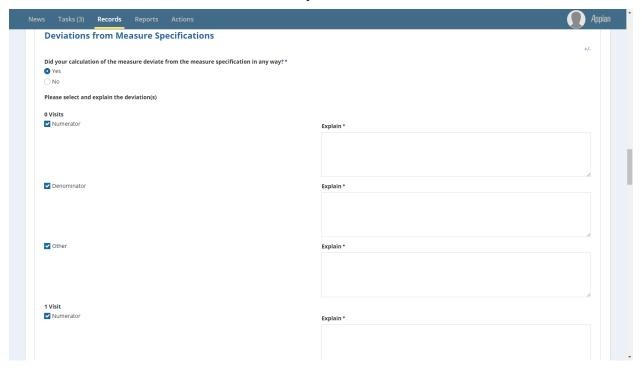


Figure 8: Deviations from Measure Specifications – Screenshot 1

## 1.9 Deviations from Measure Specifications – Screenshot 2

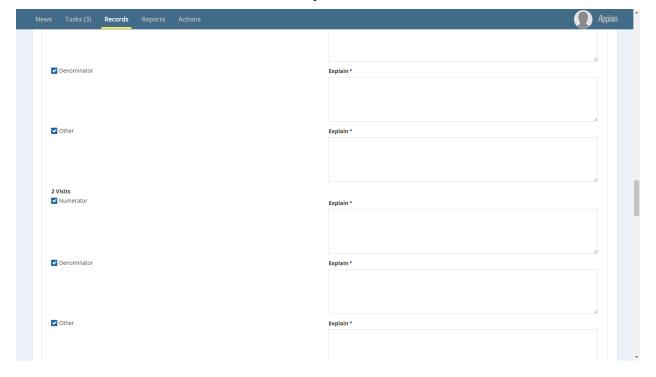


Figure 9: Deviations from Measure Specifications - Screenshot 2

# 1.10 Deviations from Measure Specifications – Screenshot 3

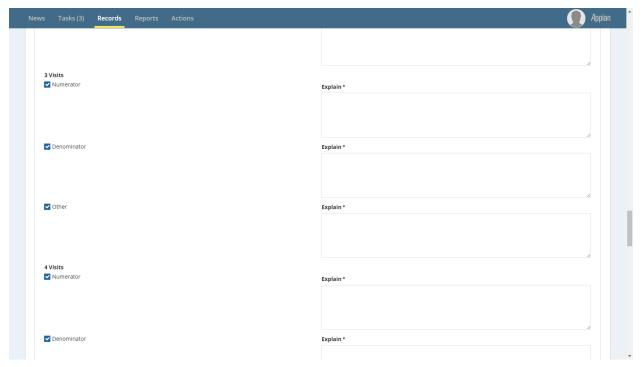


Figure 10: Deviations from Measure Specifications – Screenshot 3

## 1.11 Deviations from Measure Specifications – Screenshot 4

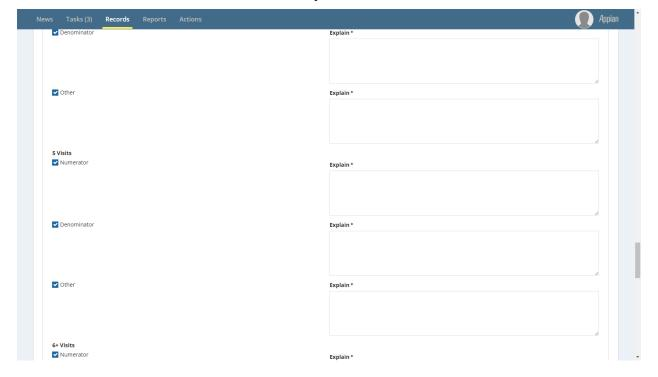


Figure 11: Deviations from Measure Specifications - Screenshot 4

## 1.12 Deviations from Measure Specifications – Screenshot 5

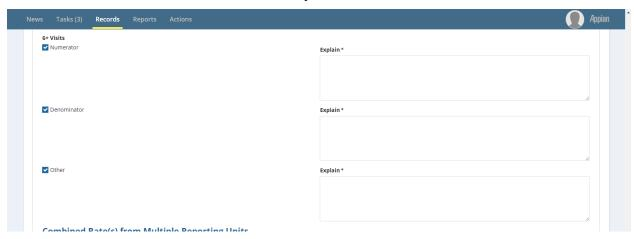


Figure 12: Deviations from Measure Specifications – Screenshot 5

# 1.13 Optional Measure Stratification - Screenshot 1

Note: Same N/D/R sets are displayed under each of the stratification categories

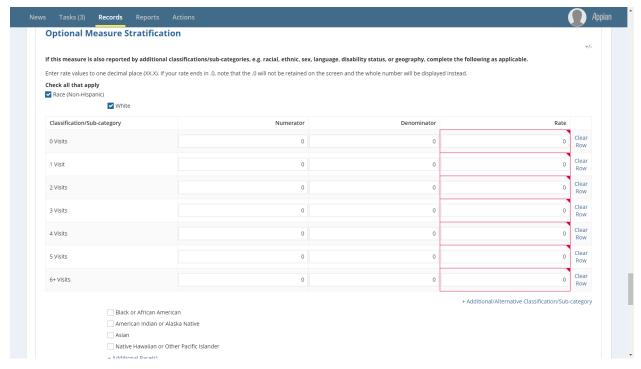


Figure 13 : Optional Measure Stratification – Screenshot 1

# 1.14 Optional Measure Stratification - Screenshot 2

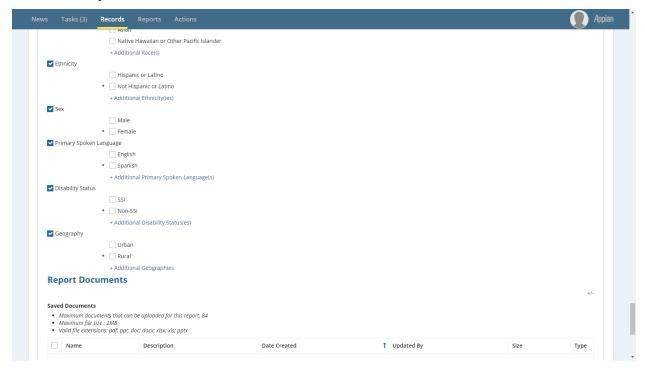


Figure 14: Optional Measure Stratification - Screenshot 2

# **Appendix A: Acronyms**

Table 1: Acronyms

| Acronym | Definition                      |
|---------|---------------------------------|
| CQM     | Child Quality Measures          |
| PRA     | Paperwork Reduction Act of 1995 |