

Centers for Medicare & Medicaid Services CMS expedited Life Cycle (XLC)

Medicaid and CHIP Program (MACPro)

CQM 2018 - Audiological Evaluation No Later than Three Months of Age (AUD-CH) Core Measure PRA Document

Version 1.0 06/27/2018

Document Number: 384-CQM 2018-AUD-CH-PRA-D

Contract Number: HHSM-500-2007-00024I: HHSM-500-T0014

CMS XLC Table of Contents

Table of Contents

		shots 1			
	1.1 1.2 1.3 1.4 1.5 1.6 1.7 1.8 1.9 1.10	Measurement Specifications – Path 1 Measurement Specifications – Path 2 Data Source Date Range Definition of Population Included in the Measure Performance Measure Deviations from Measure Specifications Combined Rate(s) from Multiple Reporting Units Additional Notes/Comments on Measure Optional Measure Stratification – Screenshot 1 Optional Measure Stratification – Screenshot 2	11123445556		
Apı	Appendix A: Acronyms7				
		List of Figures			
Fig	ure 1:	Measurement Specifications – Path 1	1		
Fig	ure 2:	Measurement Specifications – Path 2	1		
Fig	ure 3:	Data Source	1		
Fig	ure 4:	Date Range	2		
Fig	ure 5:	Definition of Population Included in the Measure	3		
Fig	ure 6:	Performance Measure	4		
Fig	ure 7:	Deviations from Measure Specifications	4		
Fig	ure 8:	Combined Rate(s) from Multiple Reporting Units	5		
Fig	ure 9:	Additional Notes/Comments on Measure	5		
Fig	ure 10	: Optional Measure Stratification – Screenshot 1	5		
Fig	ure 11	: Optional Measure Stratification – Screenshot 2	6		

List of Tables

No table of figures entries found.

Audiological Evaluation No Later than Three Months of Age (AUD-CH) Screenshots

1.1 Measurement Specifications – Path 1



Figure 1: Measurement Specifications - Path 1

1.2 Measurement Specifications – Path 2

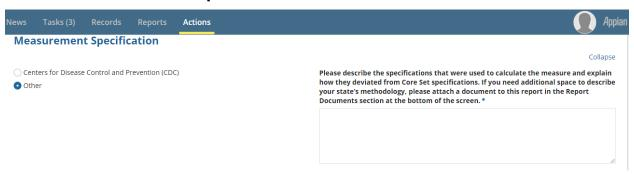


Figure 2: Measurement Specifications – Path 2

1.3 Data Source



Figure 3: Data Source

CMS XLC Date Range

1.4 Date Range

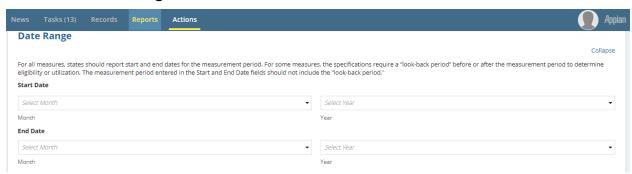


Figure 4: Date Range

1.5 Definition of Population Included in the Measure

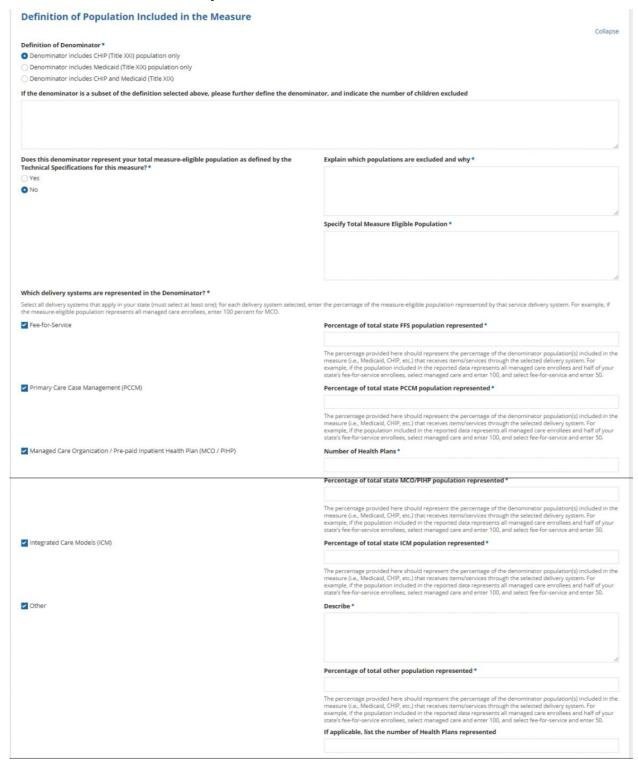


Figure 5: Definition of Population Included in the Measure

CMS XLC Performance Measure

1.6 Performance Measure

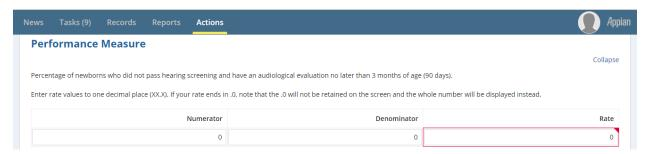


Figure 6: Performance Measure

1.7 Deviations from Measure Specifications

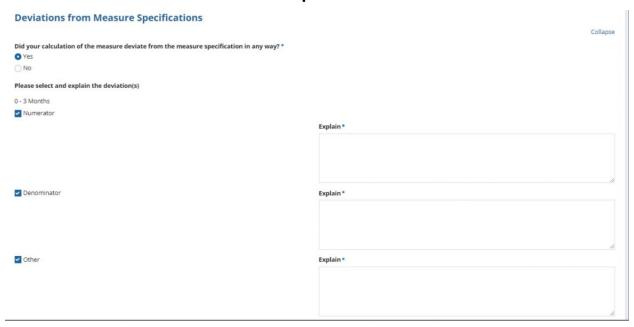


Figure 7: Deviations from Measure Specifications

1.8 Combined Rate(s) from Multiple Reporting Units

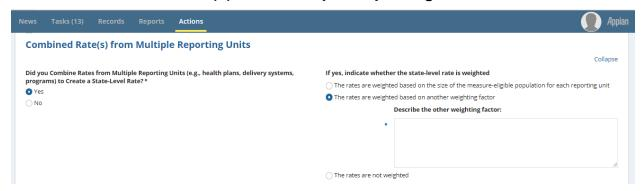


Figure 8: Combined Rate(s) from Multiple Reporting Units

1.9 Additional Notes/Comments on Measure



Figure 9: Additional Notes/Comments on Measure

1.10 Optional Measure Stratification – Screenshot 1

Note: Same N/D/R sets are displayed under each of the stratification categories

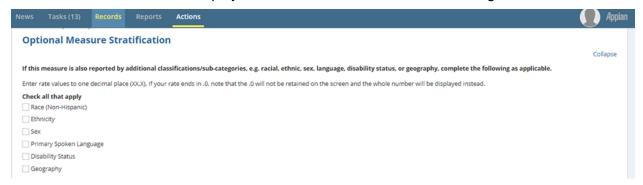


Figure 10: Optional Measure Stratification – Screenshot 1

1.11 Optional Measure Stratification – Screenshot 2

Note: Same N/D/R sets are displayed under each of the stratification categories

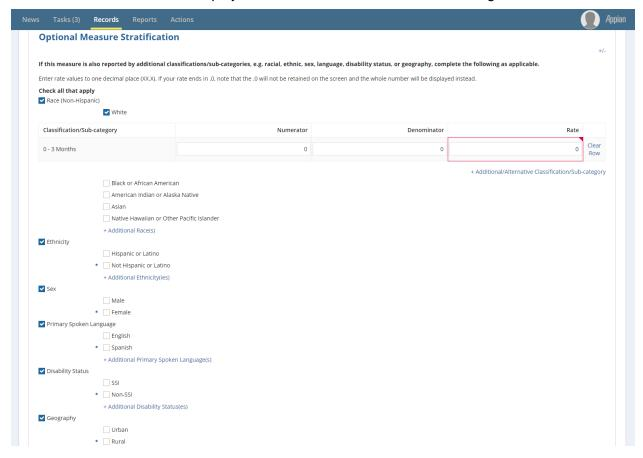


Figure 11: Optional Measure Stratification – Screenshot 2

Appendix A: Acronyms

Table 1: Acronyms

Acronym	Definition
CQM	Child Quality Measures
PRA	Paperwork Reduction Act of 1995