# Product Type: Residential Central Air Conditioners and Heat Pumps

Version 4.3

	Status of This Certification Sheet	No Data
	Overall Status of Template	No Data
Submitter Information		
I am a(n) (check one only):  Omestic Manufacturer		
○ Importer		Please enter required data
Third-Party Representative The third-party representative inclu	des industry organizations submitting on behalf of their members, foreign manufacturers who do shalf of their importers, private labelers submitting on behalf of an importer or domestic	
	rganizations submitting on behalf of a manufacturer, etc.	
Submitter Information (Required fo	or all submissions):	
Company Name:		Please enter required data
Company Address:		Please enter required data
. ,		
Contact Name:		Please enter required data
Contact Telephone Number: Contact Fax Number:		Please enter required data Please enter required data
		· ·
Contact email address:		Please enter required data
For importers, the U.S. Customs and Border Protection importer identification number (OPTIONAL):		
Third Darty-Denresentativ	es (If Submitter is not a Third-Party Representative, skip t	o Certification
	resentative, provide the following information on <u>each</u> company on whose b nal template if you are certifying on behalf of more than five companies.	ehalf you are certifying.
If you are a Third-Party Representative, for how many companies on whose behalf are you certifying? (Maximum of 5)		
1. Company Name:		
Company Address:		
Responsible Person at Company:		
Telephone Number:		
Fax Number:		
Email Address:		
	☐ Domestic Manufacturer	
Calant all that anythi	☐ Importer - OPTIONAL: Provide U.S. Customs and Border	
Select all that apply (at least one):	Protection importer identification number below	
	☐ Private Labeler - Provide all of the brand name(s) below	
l		
For Importer - U.S. Customs and Border		
Protection importer identification number (OPTIONAL):		
(OI HOWAL).		
For Private Labeler - Provide all of the		1
brand name(s):		
,		•
2. Company Name:		

Company Address:	
Responsible Person at Company:	
Telephone Number:	
Fax Number: Email Address:	
Elliali Address.	
	☐ Domestic Manufacturer
Select all that apply	Importer - OPTIONAL: Provide U.S. Customs and Border
(at least one):	
	Private Labeler - Provide all of the brand name(s) below
For Importer - U.S. Customs and Border	
Protection importer identification number (OPTIONAL):	
For Private Labeler - Provide all of the	
brand name(s):	
a	
3. Company Name:	
Company Address:	
Responsible Person at Company: Telephone Number:	
Fax Number:	
Email Address:	
	Domestic Manufacturer
Select all that apply (at least one):	Importer - OPTIONAL: Provide U.S. Customs and Border Protection importer identification number below
	Private Labeler - Provide all of the brand name(s) below
For Importer - U.S. Customs and Border Protection importer identification number	
(OPTIONAL):	
For Private Labeler - Provide all of the	
brand name(s):	
4. Company Name:	
Company Address:	
Responsible Person at Company:	
Telephone Number:	
Fax Number: Email Address:	
Email Address:	
	☐ Domestic Manufacturer
Select all that apply	Importer - OPTIONAL: Provide U.S. Customs and Border
(at least one):	Trocedion importer facilities and in manual below
	Private Labeler - Provide all of the brand name(s) below
For Importer - U.S. Customs and Border Protection importer identification number	
(OPTIONAL):	
For Private Labeler - Provide all of the brand name(s):	
2. a. a amo (5).	
5. Company Name:	7
Company Name.	

Company Address: Responsible Person at Company: Telephone Number: Fax Number: Email Address:		
Select all that apply (at least one):	☐ Domestic Manufacturer ☐ Importer - OPTIONAL: Provide U.S. Customs and Border Protection importer identification number below ☐ Private Labeler - Provide all of the brand name(s) below	
For Importer - U.S. Customs and Border Protection importer identification number (OPTIONAL):		
For Private Labeler - Provide all of the brand name(s):		
Certification Compliance Statement		
SELECT SUBMITTER TYPE AT THE TO	P OF THIS WORKSHEET	
Type your full name to signify compliance (required): Enter your email address (required):		Please enter required data Please enter required data
Date (MM/DD/YYYY) (required):		Please enter required data

OMB Control Number: 1910-1400

## Paperwork Reduction Act Statement OMB Burden Disclosure Statement

This data is being collected for manufacturers to certify compliance to DOE's energy conservation, water conservation, or design standards. The data you supply will be used by the Department to monitor compliance with the energy conservation, water conservation, and design standards and testing requirements for the consumer products and commercial and industrial equipment mandated by the Energy Policy and Conservation Act, as amended.

Public reporting burden for this collection of information is estimated to average 20 hours per response, including the time for reviewing instructions, searching existing data sources, gathering and maintaining the data needed, and completing and reviewing the collection of information. Send comments regarding this burden estimate or any other aspect of this collection of information, including suggestions for reducing this burden, to Office of the Chief Information Officer, Records Management Division, IM-23, Paperwork Reduction Project (1910-1400), U.S. Department of Energy, 1000 Independence Ave SW, Washington, DC, 20585-1290; and to the Office of Management and Budget (OMB), OIRA, Paperwork Reduction Project (1910-1400), Washington, DC 20503.

Notwithstanding any other provision of the law, no person is required to respond to, nor shall any person be subject to a penalty for failure to comply with a collection of information subject to the requirements of the Paperwork Reduction Act unless that collection of information displays a currently valid OMB control number.

Submission of this data is mandatory.

Product Type: Residential Central Air Conditioners and Heat Pumps Version 4.3

Status of This input Sheet No Data Overall Status of Template No Data

## Certification Report

Please enter your data in the columns shaded in gray below, <u>using a secretar line for each model</u>.

Click on the column heading for instructions on how to complete cells in that column.

Click highlighted myslow molectes at Prove. "Error" means that information is missing or there is an issue with the entry.

Click highlighted myslow molectes at Prove." "Error" means that information is missing or there is an issue with the entry.

All plants authorities that errors cannot be provided to the provided by the provided of the provided for residenties size.

Placeparts authorities do the errors cannot be provided and the returned for residenties size.

Line No.	Status	Manu- facturer (Outdoor Unit)	Manu-facturer (Indoor Unit) (If Applicable)	Manu-facturer (Ducted Air Mover) (If Applicable)	For Third-Party Representatives, Company Number From Certification Sheet	Brand Name(s)	Basic Model Number (Outdoor Unit)	Individual Model Number Covered by Basic Model (Outdoor Unit)	Model Number (Indoor Unit) (If Applicable)	Model Number (Ducted Air Mover) (If Applicable)	Action	Product Class	Sample Size (Number of Units Tested)	Is the Certification for this Basic Model Based on a Waiver of DOE's Test Procedure Requirements?	Date of Test Procedure Waiver, if Applicable	Is the Certification based upon any Exception Relief from an Applicable Standard by DOE's Office of Hearing and Appeals?	Date of Exception Relief, if Applicable	Is Certification based on an Alternate Way of Determining Measures of Energy Conservation?	Date of Alternative Rating Method Approval, if Applicable	Seasonal Energy Efficiency Ratio	Heating Seasonal Performance Factor (If Applicable)	Cooling Capacity (Btu/h)
2																						
3																						
5																						
7																						
8																						
10																						
11																						
13																						
15																						
16 17																						
18 19																						
20																						
21																						
23																						
25																						
26 27																						
28																						
29 30																						
31 32																						
33																						
34 35																						
36																						
37																						
39 40																						
41																						
42																						
44																						
46																						
47																						
49 50																						
51																						
52 53																						
54 55																						
56																						
57 58																						
59																						
60 61 62																						
62 63																						
63 64 65																						
65																						
66 67 68																						
69																						
71																						
72 73																						
74																						
75 76																						
77																						
78 79 80																						
80																						
82 83 84 85 86																						
85																						
86																						

Line No.	Status	Manu- facturer (Outdoor Unit)	Manu-facturer (Indoor Unit) (If Applicable)	Manu-facturer (Ducted Air Mover) (If Applicable)	For Third-Party Representatives, Company Number From Certification Sheet	Brand Name(s)	Basic Model Number (Outdoor Unit)	Individual Model Number Covered by Basic Model (Outdoor Unit)	Model Number (Indoor Unit) (If Applicable)	Model Number (Ducted Air Mover) (If Applicable)	Action	Product Class	Sample Size (Number of Units Tested)	Is the Certification for this Basic Model Based on a Waiver of DOE's Test Procedure Requirements?	Date of Test Procedure Waiver, if Applicable	Is the Certification based upon any Exception Relief from an Applicable Standard by DOE's Office of Hearing and Appeals?	Date of Exception Relief, if Applicable	Is Certification based on an Alternate Way of Determining Measures of Energy Conservation?	Date of Alternative Rating Method Approval, if Applicable	Seasonal Energy Efficiency Ratio	Heating Seasonal Performance Factor (If Applicable)	Cooling Capacity (Btu/h)
87														Requirements?				Conservation?				
88																						
90																						
92 93																						
94 95																						
96																						
98																						
99 100																						
101																						
103																						
105																						
107																						
109																						
110																						
112																						
114																						
116																						
118																						
119																						
121																						
123 124																						
125 126																						
127																						
128 129																						
130																						
132																						
134																						
136																						
137																						
139																						
141																						
143																						
145																						
146																						
148																						
150 151																						
152 153																						
154																						
156																						
157 158																						
159 160																						
161																						
163 164																						
165																						
166 167																						
168																						
170																						
172																						
174																						
175 176																						
177																						
179 180																						
L-100	1																					

Line No.	Status	Manu- facturer (Outdoor Unit)	Manu-facturer (Indoor Unit) (If Applicable)	Manu-facturer (Ducted Air Mover) (If Applicable)	For Third-Party Representatives, Company Number From Certification Sheet	Brand Name(s)	Basic Model Number (Outdoor Unit)	Individual Model Number Covered by Basic Model (Outdoor Unit)	Model Number (Indoor Unit) (If Applicable)	Model Number (Ducted Air Mover) (If Applicable)	Action	Product Class	Sample Size (Number of Units Tested)	Is the Certification for this Basic Model Based on a Waiver of DOE's Test Procedure Requirements?	Date of Test Procedure Waiver, if Applicable	Is the Certification based upon any Exception Relief from an Applicable Standard by DOE's Office of Hearing and Appeals?	Date of Exception Relief, if Applicable	Is Certification based on an Alternate Way of Determining Measures of Energy Conservation?	Date of Alternative Rating Method Approval, if Applicable	Seasonal Energy Efficiency Ratio	Heating Seasonal Performance Factor (If Applicable)	Cooling Capacity (Btu/h)
181 182																						
183																						
184 185																						
186 187																						
188																						
189 190																						
191 192																						
193																						
194 195																						
196 197																						
198																						
199 200																						
201																						
203																						
204																						
206																						
208																						
209																						
211 212																						
213 214																						
215																						
216 217																						
218																						
219 220																						
221																						
223																						
224 225																						
226 227																						
228																						
229																						
231																						
233 234																						
235																						
236 237																						
238 239																						
240																						
241 242																						
243 244																						
245																						
246 247																						
248 249																						
250																						
251 252																						
253 254																						
255																						
256 257																						
258 259																						
260																						
261 262																						
263 264																						
265																						
266 267																						
268 269																						
270																						
271 272																						
273 274																						

Line No.	Status	Manu- facturer (Outdoor Unit)	Manu-facturer (Indoor Unit) (If Applicable)	Manu-facturer (Ducted Air Mover) (If Applicable)	For Third-Party Representatives, Company Number From Certification Sheet	Brand Name(s)	Basic Model Number (Outdoor Unit)	Individual Model Number Covered by Basic Model (Outdoor Unit)	Model Number (Indoor Unit) (If Applicable)	Model Number (Ducted Air Mover) (If Applicable)	Action	Product Class	Sample Size (Number of Units Tested)	Is the Certification for this Basic Model Based on a Waiver of DOE's Test Procedure Requirements?	Date of Test Procedure Waiver, if Applicable	Is the Certification based upon any Exception Relief from an Applicable Standard by DOE's Office of Hearing and Appeals?	Date of Exception Relief, if Applicable	Is Certification based on an Alternate Way of Determining Measures of Energy Conservation?	Date of Alternative Rating Method Approval, if Applicable	Seasonal Energy Efficiency Ratio	Heating Seasonal Performance Factor (If Applicable)	Cooling Capacity (Btu/h)
275					SHEEL									Requirements?		or ricuing and Appears.		Conservation?	Аррисами		<b>Аррисция</b>	
276																						
278																						
280																						
282																						
284																						
286																						
288																						
289																						
291 292																						
293 294																						
295 296																						
297																						
299																						
301																						
303																						
304																						
306																						
308																						
310																						
312																						
314																						
316																						
317																						
319 320																						
321																						
323 324																						
325 326																						
327																						
329																						
331																						
333																						
334																						
336																						
338																						
340 341																						
342																						
344																						
346																						
348																						
349 350																						
351 352																						
353 354																						
355 356																						
357																						
359																						
361																						
362 363																						
364 365																						
366																						
368																						

Line No.	Status	Manu- facturer (Outdoor Unit)	Manu-facturer (Indoor Unit) (If Applicable)	Manu-facturer (Ducted Air Mover) (If Applicable)	For Third-Party Representatives, Company Number From Certification Sheet	Brand Name(s)	Basic Model Number (Outdoor Unit)	Individual Model Number Covered by Basic Model (Outdoor Unit)	Model Number (Indoor Unit) (If Applicable)	Model Number (Ducted Air Mover) (If Applicable)	Action	Product Class	Sample Size (Number of Units Tested)	Is the Certification for this Basic Model Based on a Waiver of DOE's Test Procedure Requirements?	Date of Test Procedure Waiver, if Applicable	Is the Certification based upon any Exception Relief from an Applicable Standard by DOE's Office of Hearing and Appeals?	Date of Exception Relief, if Applicable	Is Certification based on an Alternate Way of Determining Measures of Energy Conservation?	Date of Alternative Rating Method Approval, if Applicable	Seasonal Energy Efficiency Ratio	Heating Seasonal Performance Factor (If Applicable)	Cooling Capacity (Btu/h)
369 370																						
371																						
372 373																						
374 375																						
376																						
377 378																						
379 380																						
381 382																						
383																						
384 385																						
386																						
388																						
389 390																						
391 392																						
393																						
394 395																						
396 397																						
398 399																						
400																						
401																						
403 404																						
405																						
406																						
408 409																						
410																						
412																						
413																						
415 416																						
417																						
418 419																						
420 421																						
422 423																						
424																						
425 426																						
427 428																						
429																						
430 431																						
432 433																						
434 435																						
435 436 437																						
438																						
439																						
440																						
442																						
444																						
446																						
448																						
449 450																						
451 452																						
453																						
454 455																						
456 457																						
458 459																						
460																						
461 462																						
_																						

Line No.	Status	Manu- facturer (Outdoor Unit)	Manu-facturer (Indoor Unit) (If Applicable)	Manu-facturer (Ducted Air Mover) (If Applicable)	For Third-Party Representatives, Company Number From Certification Sheet	Brand Name(s)	Basic Model Number (Outdoor Unit)	Individual Model Number Covered by Basic Model (Outdoor Unit)	Model Number (Indoor Unit) (If Applicable)	Model Number (Ducted Air Mover) (If Applicable)	Action	Product Class	Sample Size (Number of Units Tested)	Is the Certification for this Basic Model Based on a Waiver of DOE's Test Procedure Requirements?	Date of Test Procedure Waiver, if Applicable	Is the Certification based upon any Exception Relief from an Applicable Standard by DOE's Office of Hearing and Appeals?	Date of Exception Relief, if Applicable	Is Certification based on an Alternate Way of Determining Measures of Energy Conservation?	Date of Alternative Rating Method Approval, if Applicable	Seasonal Energy Efficiency Ratio	Heating Seasonal Performance Factor (If Applicable)	Cooling Capacity (Btu/h)
463 464																						
465																						
466 467																						
468 469																						
470																						
471 472																						
473 474																						
475 476																						
477																						
478 479																						
480 481																						
482																						
483 484																						
485 486																						
487																						
488 489																						
490 491																						
492 493																						
494																						
495 496																						
497 498																						
499																						
500 501																						
502 503																						
504 505																						
506																						
507																						
509 510																						
511																						
512 513																						
514 515																						
516 517																						
518																						
519 520																						
521 522																						
523																						
524 525																						
526 527																						
528 529																						
530																						
531 532																						
533 534																						
535 536																						
537																						
538 539																						
540 541																						
542																						
543 544																						
545 546																						
547																						
548 549																						
550 551																						
552 553																						
554																						
555 556																						
_																						

Line No.	Status	Manu- facturer (Outdoor Unit)	Manu-facturer (Indoor Unit) (If Applicable)	Manu-facturer (Ducted Air Mover) (If Applicable)	For Third-Party Representatives, Company Number From Certification Sheet	Brand Name(s)	Basic Model Number (Outdoor Unit)	Individual Model Number Covered by Basic Model (Outdoor Unit)	Model Number (Indoor Unit) (If Applicable)	Model Number (Ducted Air Mover) (If Applicable)	Action	Product Class	Sample Size (Number of Units Tested)	Is the Certification for this Basic Model Based on a Waiver of DOE's Test Procedure Requirements?	Date of Test Procedure Waiver, if Applicable	Is the Certification based upon any Exception Relief from an Applicable Standard by DOE's Office of Hearing and Appeals?	Date of Exception Relief, if Applicable	Is Certification based on an Alternate Way of Determining Measures of Energy Conservation?	Date of Alternative Rating Method Approval, if Applicable	Seasonal Energy Efficiency Ratio	Heating Seasonal Performance Factor (If Applicable)	Cooling Capacity (Btu/h)
557 558																						
559																						
560 561																						
562 563																						
564																						
565 566																						
567																						
568 569																						
570 571																						
572																						
573 574																						
575 576																						
577																						
578 579																						
580 581																						
582																						
583 584																						
585 586																						
587																						
588 589																						
590 591																						
592																						
593 594																						
595																						
596 597																						
598 599																						
600																						
601																						
603 604																						
605 606																						
607																						
608																						
610 611																						
612																						
613 614																						
615 616																						
617																						
618 619																						
620 621																						
622																						
623 624																						
625 626																						
627																						
628 629																						
630 631																						
632																						
633 634																						
635 636																						
637																						
638 639																						
640 641																						
642																						
643 644																						
645 646																						
647																						
648 649																						
650																						

Line No.	Status	Manu- facturer (Outdoor Unit)	Manu-facturer (Indoor Unit) (If Applicable)	Manu-facturer (Ducted Air Mover) (If Applicable)	For Third-Party Representatives, Company Number From Certification Sheet	Brand Name(s)	Basic Model Number (Outdoor Unit)	Individual Model Number Covered by Basic Model (Outdoor Unit)	Model Number (Indoor Unit) (If Applicable)	Model Number (Ducted Air Mover) (If Applicable)	Action	Product Class	Sample Size (Number of Units Tested)	Is the Certification for this Basic Model Based on a Waiver of DOE's Test Procedure Requirements?	Date of Test Procedure Waiver, if Applicable	Is the Certification based upon any Exception Relief from an Applicable Standard by DOE's Office of Hearing and Appeals?	Date of Exception Relief, if Applicable	ls Certification based on an Alternate Way of Determining Measures of Energy Conservation?	Date of Alternative Rating Method Approval, if Applicable	Seasonal Energy Efficiency Ratio	Heating Seasonal Performance Factor (If Applicable)	Cooling Capacity (Btu/h)
651 652																						
653																						
654 655																						
656																						
657 658																						
659 660																						
661																						
662 663																						
664 665																						
666																						
667 668																						
669																						
670 671																						
672 673																						
674																						
675 676																						
677																						
678 679																						
680 681																						
682																						
683 684																						
685 686																						
687																						
688 689																						
690																						
691 692																						
693 694																						
695																						
696 697																						
698																						
699 700																						
701 702																						
703																						
704 705																						
706 707																						
708																						
709 710																						
711 712																						
713																						
714 715																						
716																						
717																						
719 720																						
721																						
722 723																						
724 725																						
726																						
727 728																						
729 730																						
731																						
732 733																						
734																						
735 736																						
737 738																						
739																						
740 741																						
742 743																						
743																						

Line No.	Status	Manu- facturer (Outdoor Unit)	Manu-facturer (Indoor Unit) (If Applicable)	Manu-facturer (Ducted Air Mover) (If Applicable)	For Third-Party Representatives, Company Number From Certification Sheet	Brand Name(s)	Basic Model Number (Outdoor Unit)	Individual Model Number Covered by Basic Model (Outdoor Unit)	Model Number (Indoor Unit) (If Applicable)	Model Number (Ducted Air Mover) (If Applicable)	Action	Product Class	Sample Size (Number of Units Tested)	Is the Certification for this Basic Model Based on a Waiver of DOE's Test Procedure Requirements?	Date of Test Procedure Waiver, if Applicable	Is the Certification based upon any Exception Relief from an Applicable Standard by DOE's Office of Hearing and Appeals?	Date of Exception Relief, if Applicable	Is Certification based on an Alternate Way of Determining Measures of Energy Conservation?	Date of Alternative Rating Method Approval, if Applicable	Seasonal Energy Efficiency Ratio	Heating Seasonal Performance Factor (If Applicable)	Cooling Capacity (Btu/h)
745 746																						
747																						
748 749																						
750 751																						
752																						
753 754																						
755 756																						
757 758																						
759																						
760 761																						
762 763																						
764																						
765 766																						
767 768																						
769																						
770 771																						
772 773																						
774 775																						
776																						
777																						
779 780																						
781																						
782 783																						
784 785																						
786 787																						
788																						
789 790																						
791 792																						
793 794																						
795																						
796 797																						
798 799																						
800																						
801 802																						
803 804																						
805 806																						
807																						
808 809																						
810 811																						
812 813																						
814																						
815 816																						
817 818																						
819																						
820 821																						
822 823																						
824																						
825 826																						
827 828																						
829 830																						
831																						
832 833																						
834 835																						
836																						
837 838																						
_																						

Line No.	Status	Manu- facturer (Outdoor Unit)	Manu-facturer (Indoor Unit) (If Applicable)	Manu-facturer (Ducted Air Mover) (If Applicable)	For Third-Party Representatives, Company Number From Certification Sheet	Brand Name(s)	Basic Model Number (Outdoor Unit)	Individual Model Number Covered by Basic Model (Outdoor Unit)	Model Number (Indoor Unit) (If Applicable)	Model Number (Ducted Air Mover) (If Applicable)	Action	Product Class	Sample Size (Number of Units Tested)	Is the Certification for this Basic Model Based on a Waiver of DOE's Test Procedure Requirements?	Date of Test Procedure Waiver, if Applicable	Is the Certification based upon any Exception Relief from an Applicable Standard by DOE's Office of Hearing and Appeals?	Date of Exception Relief, if Applicable	Is Certification based on an Alternate Way of Determining Measures of Energy Conservation?	Date of Alternative Rating Method Approval, if Applicable	Seasonal Energy Efficiency Ratio	Heating Seasonal Performance Factor (If Applicable)	Cooling Capacity (Btu/h)
839 840																						
841																						
842 843																						
844 845																						
846																						
847 848																						
849 850																						
851																						
852 853																						
854 855																						
856																						
857 858																						
859 860																						
861																						
862 863																						
864 865																						
866																						
867 868																						
869 870																						
871 872																						
873																						
874 875																						
876 877																						
878																						
879 880																						
881 882																						
883																						
884 885																						
886 887																						
888																						
889 890																						
891 892																						
893																						
894 895																						
896 897																						
898 899																						
900																						
901 902																						
902 903 904																						
905																						
906 907																						
908																						
910																						
911 912																						
913 914																						
915																						
916 917																						
918 919																						
920 921																						
922																						
923 924	$\vdash$																					
925 926																						
927																						
928 929																						
930																						
931 932																						
932																						

														Is the Certification				Is Certification				
Line No.	Status	Manu- facturer (Outdoor Unit)	Manu-facturer (Indoor Unit) (If Applicable)	Manu-facturer (Ducted Air Mover) (If Applicable)	For Third-Party Representatives, Company Number From Certification Sheet	Brand Name(s)	Basic Model Number (Outdoor Unit)	Individual Model Number Covered by Basic Model (Outdoor Unit)	Model Number (Indoor Unit) (If Applicable)	Model Number (Ducted Air Mover) (If Applicable)	Action	Product Class	Sample Size (Number of Units Tested)	Is the Certification for this Basic Model Based on a Waiver of DOE's Test Procedure Requirements?	Date of Test Procedure Waiver, if Applicable	Is the Certification based upon any Exception Relief from an Applicable Standard by DOE's Office of Hearing and Appeals?	Date of Exception Relief, if Applicable	Is Certification based on an Alternate Way of Determining Measures of Energy Conservation?	Date of Alternative Rating Method Approval, if Applicable	Seasonal Energy Efficiency Ratio	Heating Seasonal Performance Factor (If Applicable)	Cooling Capacity (Btu/h)
		Unity		Applicable)	Sheet			(Outdoor Unit)		Applicable)			l'ested)	Requirements?	Applicable	of Hearing and Appeals?	Applicable	Conservation?	Applicable		Applicable)	
933 934																						
935																						
936 937																						
938																						
939 940																						
941																						
942 943																						
943																						
945																						
946 947																						
948																						
949 950																						
951																						
952 953																						
953 954																						
955																						
956 957																						
958																						
959 960																						
961																						
962 963																						
964																						
965																						
966 967																						
968																						
969 970																						
971																						
972 973																						
974																						
975 976																						
977																						
978 979																						
979																						
981																						
982 983																						
984																						
985 986																						
987																						
988																						
990																						
991																						
992 993																						
994																						
995 996																						
997																						
998 999																						
1000																						

# The following is a description of each product class:

Product Class	Product Class Description							
1	Split system air conditioners							
2	Split system heat pumps							
3	Single package air conditioners							
4	Single package heat pumps							

### Instructions for CCMS Reporting Certification & Templates

You are currently on the Instructions sheet. Please refer to these instructions when completing the Certification and Input sheets



Use your mouse, the "Tab" key and/or arrows on your keyboard to navigate through the fillable fields in both the Certification and Input sheets. If all fields have been completed correctly, the "Status" indicators on the top of the Certification sheet and the top of the Input sheet will show "OK" in green.

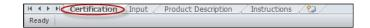
- If these indicators read "Error" in red on the Certification sheet, look for an explanation in the column to the right of the entry field.

- If these indicators read "Error" in red on the Input sheet, look for explanations about incomplete/incorrect field entries by looking in the mirrored cells to

- the far right of the sheet.

Please go to https://www.regulations.doe.gov/contact-us if you have any questions about the regulations or need help with the template.


Please click on the tab for the Certification Sheet at the bottom of the page:



#### **CERTIFICATION INSTRUCTIONS**

## Step 1 Enter the Submitter Information - required for all submissions. **Submitter Information** I am a(n) (check one only): O Domestic Manufacturer Olmporter O Third-Party Representative

Submitter Information (Required for all submissions):



If you are not a Third-Party Representative, skip to the Compliance Statement (Step 3)

#### Step 2 **Enter the Third Party Representative Information**

- Third Party Representatives should enter data on the companies for which they are reporting.
   Enter the number of companies for which you are reporting on this copy of the template in the box on the Certification sheet similar to the
- On each copy of the template, you may report for no more than five companies.

   If you need to report for more than five companies, complete as many separate copies of the template as are necessary.

If you are a Third-Party Representative, for how many companies on whose behalf are you certifying? (Maximum of 5)

- For each of the Companies that you are reporting on in this template, you will need to fill out a full section as shown below.

1.	Company Name:	
	Company Address:	
	Responsible Person at Company:	
	Telephone Number:	
	Fax Number:	
	Email Address:	
	Select all that apply (at least one):	
	For Importer - U.S. Customer and Border Protection importer identification number (OPTIONAL):	
	For Private Labeler - Provide all of the brand name(s):	

- The Compliance Statement will be different depending on whether you are a Domestic Manufacturer, Importer, or a Third-Party Representative
- Review the statement carefully and then, in order to signify compliance, complete the information in the spaces provided below the statement.

Type your full name to signify compliance (required):	
Enter your email address (required):	
Date (MM/DD/YYYY) required:	

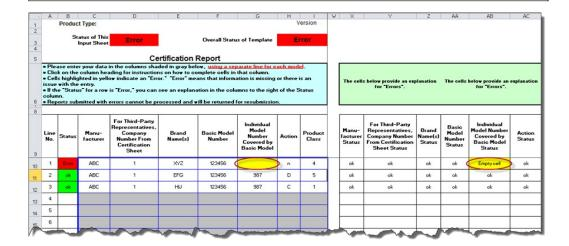
### Please click on the tab for the Input Sheet at the bottom of the page:



### TEMPLATE INSTRUCTIONS

### Filling out the Template

- Starting on line No. 1, begin entering applicable data in each field.
- Enter a separate line of data for each individual model.
   If you need more than the number of lines available in the template, complete as many additional copies of the template as are necessary.
- At any time you may click on a column heading for a complete explanation of what to enter in each cell.
   If the status at the beginning of the line reads "Error," review your data to verify entries and check the explanation table to the right of the data entry table for a description of the error.
- Click on the Product Description tab to see a description of the product classes and to determine what number should be entered in the Product Class field for each line.



### Completed template

- Lines with an "ok" status have been completed correctly. Be sure your "Overall Status of Template" and "Status of This Input Sheet" reflects "OK" status as expected.

- Save the template to a local drive for safekeeping. You will upload this template later to DOE via the CCMS application.

