FFIEC 051

Draft Reporting Form for Call Report Revisions Effective March 31, 2019

This draft reporting form reflects revisions, which are subject to change, addressing the revised accounting for credit losses under the Financial Accounting Standards Board's Accounting Standards Update No. 2016-13, "Financial Instruments – Credit Losses (Topic 326): Measurement of Credit Losses on Financial Instruments" to the FFIEC 051 Call Report, proposed to take effect March 31, 2019, as described in the federal banking agencies' final Paperwork Reduction Act Federal Register notice published on February 14, 2019. These proposed Call Report revisions are annotated in *red font in the draft reporting form*.

Draft as of February 15, 2019



Consolidated Reports of Condition and Income for a Bank with Domestic Offices Only and Total Assets Less than \$1 Billion—FFIEC 051

Report at the close of business March 31, 2019

This report is required by law: 12 U.S.C. § 324 (State member banks); 12 U.S.C. §1817 (State nonmember banks); 12 U.S.C. §161 (National banks); and 12 U.S.C. §1464 (Savings associations).

(<u>20190331</u>)

(RCON 9999)

Unless the context indicates otherwise, the term "bank" in this report form refers to both banks and savings associations.

This report form is to be filed by banks with domestic offices only and total assets less than \$1 billion, except such banks that are advanced approaches institutions for regulatory capital purposes or have elected, or have been required by their primary federal regulator, to file the FFIEC 041.

NOTE: Each bank's board of directors and senior management are responsible for establishing and maintaining an effective system of internal control, including controls over the Reports of Condition and Income. The Reports of Condition and Income are to be prepared in accordance with federal regulatory authority instructions. The Reports of Condition and Income must be signed by the Chief Financial Officer (CFO) of the reporting bank (or by the individual performing an equivalent function) and attested to by not less than two directors (trustees) for state nonmember banks and three directors for state member banks, national banks, and savings associations.

I, the undersigned CFO (or equivalent) of the named bank, attest that the Reports of Condition and Income (including the supporting

schedules) for this report date have been prepared in conformance with the instructions issued by the appropriate Federal regulatory authority and are true and correct to the best of my knowledge and belief.

We, the undersigned directors (trustees), attest to the correctness of the Reports of Condition and Income (including the supporting schedules) for this report date and declare that the Reports of Condition and Income have been examined by us and to the best of our knowledge and belief have been prepared in conformance with the instructions issued by the appropriate Federal regulatory authority and are true and correct.

Signature of Chief Financial Officer (or Equivalent)	Director (Trustee)
Date of Signature	Director (Trustee)
Submission of Reports	

Director (Trustee)

Each bank must file its Reports of Condition and Income (Call Report) data by either:

- (a) Using computer software to prepare its Call Report and then submitting the report data directly to the FFIEC's Central Data Repository (CDR), an Internet-based system for data collection (https://cdr.ffiec.gov/cdr/), or
- (b) Completing its Call Report in paper form and arranging with a software vendor or another party to convert the data into the electronic format that can be processed by the CDR. The software vendor or other party then must electronically submit the bank's data file to the CDR.

For technical assistance with submissions to the CDR, please contact the CDR Help Desk by telephone at (888) CDR-3111, by fax at (703) 774-3946, or by e-mail at CDR.Help@ffiec.gov.

FDIC Certificate Number				Ī
	(F	2.5.5	0.50)

To fulfill the signature and attestation requirement for the Reports of Condition and Income for this report date, attach your bank's completed signature page (or a photocopy or a computer generated version of this page) to the hard-copy record of the data file submitted to the CDR that your bank must place in its files.

The appearance of your bank's hard-copy record of the submitted data file need not match exactly the appearance of the FFIEC's sample report forms, but should show at least the caption of each Call Report item and the reported amount.

Legal Title of Bank (RSSD 9017)

City (RSSD 9130)

State Abbreviation (RSSD 9200)

Le	gal	En	tity	Ide	entr	fier	(LI	EI)										
(Re	port	onl	y if y	our	inst	ituti	on a	Irea	dy ł	nas a	an L	EI.)	(RC	CON	922	24)		

Zip Code (RSSD 9220)

The estimated average burden associated with this information collection is 37.94 hours per respondent and is expected to vary by institution, depending on individual circumstances. Burden estimates include the time for reviewing instructions, gathering and maintaining data in the required form, and completing the information collection, but exclude the time for compiling and maintaining business records in the normal course of a respondent's activities. A Federal agency may not conduct or sponsor, and an organization (or a person) is not required to respond to a collection of information, unless it displays a currently valid OMB control number. Comments concerning the accuracy of this burden estimate and suggestions for reducing this burden should be directed to the Office of Information and Regulatory Affairs, Office of Management and Budget, Washington, DC 20503, and to one of the following: Secretary, Board of Governors of the Federal Reserve System, 20th and C Streets, NW, Washington, DC 20551; Legislative and Regulatory Analysis Division, Office of the Comptroller of the Currency, Washington, DC 20219; Assistant Executive Secretary, Federal Deposit Insurance Corporation, Washington, DC 20429.

Consolidated Reports of Condition and Income for a Bank with Domestic Offices Only and Total Assets Less than \$1 Billion

Table of Contents

Signature Page	1
Contact Information	3, 4
Report of Income	
Schedule RI-Income Statement	RI-1, 2, 3
Schedule RI-A—Changes in Bank Equity Capital	RI-4
Schedule RI-B—Charge-offs and Recoveries on	
Loans and Leases and Changes in Allowand	ce <mark>s</mark>
for Credit Losses:	
Part I. Charge-offs and Recoveries on Loan	s and
Leases	RI-5, 6
Part II. Changes in Allowances for Credit	
Losses	
Schedule RI-E—Explanations	RI-8, 9
Report of Condition	
Schedule RC—Balance Sheet	RC-1, 2
Schedule RC-B—Securities	RC-3, 4, 5
Schedule RC-C—Loans and Lease Financing Receivables:	
Part I. Loans and LeasesRC-6, 7, Part II. Loans to Small Businesses and	8, 9, 10
Small Farms	.RC-11, 12
Schedule RC-E—Deposit Liabilities	RC-13 14

Schedule RC-F-Other Assets RC-15
Schedule RC-G—Other Liabilities RC-15
Schedule RC-K—Quarterly AveragesRC-16, 17
Schedule RC-L—Off-Balance-Sheet Items RC-18
Schedule RC-M-Memoranda RC-19, 20, 21
Schedule RC-N—Past Due and Nonaccrual Loans, Leases, and Other Assets RC-22, 23, 24, 25
Schedule RC-O—Other Data for Deposit Insurance and FICO AssessmentsRC-26, 27
Schedule RC-R—Regulatory Capital: Part I. Regulatory Capital Components and RatiosRC-28, 29, 30 Part II. Risk-Weighted AssetsRC-31, 32, 33, 34, 35, 36, 37, 38, 39, 40, 41, 42, 43
Schedule RC-T—Fiduciary and Related Services RC-44, 45, 46, 47
Schedule SU—Supplemental Information SU-1, 2
Optional Narrative Statement Concerning the Amounts Reported in the Reports of Condition and Income

For information or assistance, national banks, state nonmember banks, and savings associations should contact the FDIC's Data Collection and Analysis Section, 550 17th Street, NW, Washington, DC 20429, toll free on (800) 688-FDIC(3342), Monday through Friday between 8:00 a.m. and 5:00 p.m., Eastern Time. State member banks should contact their Federal Reserve District Bank.

Contact Information for the Reports of Condition and Income

To facilitate communication between the Agencies and the bank concerning the Reports of Condition and Income, please provide contact information for (1) the Chief Financial Officer (or equivalent) of the bank signing the reports for this quarter, and (2) the person at the bank—other than the Chief Financial Officer (or equivalent)—to whom questions about the reports should be directed. If the Chief Financial Officer (or equivalent) is the primary contact for questions about the reports, please provide contact information for another person at the bank who will serve as a secondary contact for communications between the Agencies and the bank concerning the Reports of Condition and Income. Enter "none" for the contact's e-mail address or fax number if not available. Contact information for the Reports of Condition and Income is for the confidential use of the Agencies and will not be released to the public.

Chief Financial Officer (or Equivalent) Signing the Reports

Other Person to Whom Questions about the Reports Should be Directed

Name (TEXT C490)	Name (TEXT C495)
Title (TEXT C491)	Title (TEXT C496)
E-mail Address (TEXT C492)	E-mail Address (TEXT 4086)
Area Code / Phone Number / Extension (TEXT C493)	Area Code / Phone Number / Extension (TEXT 8902)
Area Code / FAX Number (TEXT C494)	Area Code / FAX Number (TEXT 9116)

Chief Executive Officer Contact Information

This information is being requested so the Agencies can distribute notifications about policy initiatives, deposit insurance assessments, and other matters directly to the Chief Executive Officers of reporting institutions. Notifications about other matters may include emergency notifications that may or may not also be sent to the institution's emergency contacts listed below. Please provide contact information for the Chief Executive Officer of the reporting institution. Enter "none" for the Chief Executive Officer's e-mail address or fax number if not available. Chief Executive Officer contact information is for the confidential use of the Agencies and will not be released to the public.

Chief Executive Officer

Name (TEXT FT42)	

Area Code / Phone Number / Extension (TEXT FT43)

E-mail Address (TEXT FT44)

Area Code / FAX Number (TEXT FT45)

Emergency Contact Information

This information is being requested so the Agencies can distribute critical, time-sensitive information to emergency contacts at banks. Please provide primary contact information for a senior official of the bank who has decision-making authority. Also provide information for a secondary contact if available. Enter "none" for the contact's e-mail address or fax number if not available. Emergency contact information is for the confidential use of the Agencies and will not be released to the public.

Primary Contact	Secondary Contact	
Name (TEXT C366)	Name (TEXT C371)	
Title (TEXT C367)	Title (TEXT C372)	
E-mail Address (TEXT C368)	E-mail Address (TEXT C373)	
Area Code / Phone Number / Extension (TEXT C369)	Area Code / Phone Number / Extension (TEXT C374)	
Area Code / FAX Number (TEXT C370)	Area Code / FAX Number (TEXT C375)	03/2017

USA PATRIOT Act Section 314(a) Anti-Money Laundering Contact Information

This information is being requested to identify points-of-contact who are in charge of your bank's USA PATRIOT Act Section 314(a) information requests. Bank personnel listed could be contacted by law enforcement officers or the Financial Crimes Enforcement Network (FinCEN) for additional information related to specific Section 314(a) search requests or other anti-terrorist financing and anti-money-laundering matters. Communications sent by FinCEN to the bank for purposes other than Section 314(a) notifications will state the intended purpose and should be directed to the appropriate bank personnel for review. Any disclosure of customer records to law enforcement officers or FinCEN must be done in compliance with applicable law, including the Right to Financial Privacy Act (12 U.S.C. 3401 et seq.).

Please provide information for a primary and secondary contact. Information for a third and fourth contact may be provided at the bank's option. Enter "none" for the contact's e-mail address if not available. This contact information is for the confidential use of the Agencies, FinCEN, and law enforcement officers and will not be released to the public.

Primary Contact	Secondary Contact
Name (TEXT C437)	Name (TEXT C442)
Title (TEXT C438)	Title (TEXT C443)
E-mail Address (TEXT C439)	E-mail Address (TEXT C444)
Area Code / Phone Number / Extension (TEXT C440)	Area Code / Phone Number / Extension (TEXT C445)
Third Contact	Fourth Contact
Name (TEXT C870)	Name (TEXT C875)
Title (TEXT C871)	Title (TEXT C876)
E-mail Address (TEXT C872)	E-mail Address (TEXT C877)
Area Code / Phone Number / Extension (TEXT C873)	Area Code / Phone Number / Extension (TEXT C878)

Consolidated Report of Income for the period January 1, 2019–March 31, 2019

Schedule RI—Income Statement

Dollar Amounts in Thousands	RIAD	Amount]
1. Interest income:			
a. Interest and fee income on loans:			
(1) Loans secured by real estate:			
(a) Loans secured by 1–4 family residential properties	4435		1.a.(1)(a
(b) All other loans secured by real estate	4436		1.a.(1)(b
(2) Commercial and industrial loans	4012		1.a.(2)
(3) Loans to individuals for household, family, and other personal expenditures:			
(a) Credit cards	B485		1.a.(3)(a
(b) Other (includes revolving credit plans other than credit cards, automobile loans, and			
other consumer loans)	B486		1.a.(3)(b
(4) Not applicable			
(5) All other loans ¹	4058		1.a.(5)
(6) Total interest and fee income on loans (sum of items 1.a.(1)(a) through 1.a.(5))	4010		1.a.(6)
b. Income from lease financing receivables.	4065		1.b.
c. Interest income on balances due from depository institutions ²	4115		1.c.
d. Interest and dividend income on securities:			
(1) U.S. Treasury securities and U.S. Government agency obligations			
(excluding mortgage-backed securities)	B488		1.d.(1)
(2) Mortgage-backed securities	B489		1.d.(2)
(3) All other securities (includes securities issued by states and political			
subdivisions in the U.S.)	4060		1.d.(3)
e. Not applicable			
f. Interest income on federal funds sold and securities purchased under agreements to resell	4020		1.f.
g. Other interest income	4518		1.g.
h. Total interest income (sum of items 1.a.(6) through 1.g)	4107		1.h.
2. Interest expense:			
a. Interest on deposits:			
(1) Transaction accounts (interest-bearing demand deposits, NOW accounts, ATS accounts,			
and telephone and preauthorized transfer accounts)	4508		2.a.(1)
(2) Nontransaction accounts:			
(a) Savings deposits <i>(includes MMDAs)</i>	0093		2.a.(2)(a
	HK03		2.a.(2)(b
			2.a.(2)(c
			1
			1
 (a) Gavings deposits (<i>includes innubas</i>). (b) Time deposits of \$250,000 or less			2.a.(2

1. Includes interest and fee income on "Loans to depository institutions and acceptances of other banks," "Loans to finance agricultural production and other loans to farmers," "Obligations (other than securities and leases) of states and political subdivisions in the U.S.," and "Loans to nondepository financial institutions and other loans."

2. Includes interest income on time certificates of deposit not held for trading.

		Year-to-date]
Dollar	Amounts in Thousands	RIAD Amount	
2. Interest expense (continued):			
d. Not applicable			
e. Total interest expense (sum of items 2.a through 2.c)		4073	2.e.
3. Net interest income (item 1.h minus 2.e)	. 4074		3.
4. Provision for loan and lease losses ¹			4.
5. Noninterest income:			
a. Income from fiduciary activities ²		4070	5.a.
b. Service charges on deposit accounts		4080	5.b.
c. Not applicable			
d. (1) Fees and commissions from securities brokerage, investme	nt banking, advisory,		
and underwriting activities		HT73	5.d.(1)
(2) Income from insurance activities ³		HT74	5.d.(2)
e. Not applicable			
f. Net servicing fees		B492	5. f.
g. and h. Not applicable			
i. Net gains (losses) on sales of loans and leases		5416	5. i.
j. Net gains (losses) on sales of other real estate owned		5415	5. j.
k. Net gains (losses) on sales of other assets ⁴		B496	5.k.
I. Other noninterest income*		B497	5. I.
m. Total noninterest income (sum of items 5.a through 5.I)	4079		5.m.
6. a. Realized gains (losses) on held-to-maturity securities	3521]	6.a.
b. Realized gains (losses) on available-for-sale securities			6.b.
7. Noninterest expense:		-	
a. Salaries and employee benefits		4135	7.a.
b. Expenses of premises and fixed assets (net of rental income)			
(excluding salaries and employee benefits and mortgage interest)		4217	7.b.
c. (1) Goodwill impairment losses		C216	7.c.(1)
(2) Amortization expense and impairment losses for other intangible	assets	C232	7.c.(2)
d. Other noninterest expense*		4092	7.d.
e. Total noninterest expense (sum of items 7.a through 7.d)	4093		7.e.
8. a. Income (loss) before unrealized holding gains (losses) on equity			
securities not held for trading, applicable income taxes, and discon-			
tinued operations (item 3 plus or minus items 4, 5.m, 6.a, 6.b, and 7.e)	HT69		8.a.
b. Unrealized holding gains (losses) on equity securities not			
held for trading ⁵	HT70]	8.b.
c. Income (loss) before applicable income taxes and discontinued			
operations (sum of items 8.a and 8.b)	4301		8.c.
9. Applicable income taxes (on item 8.c)	4302]	9.
10. Income (loss) before discontinued operations (item 8.c minus item 9).	4300		10.
11. Discontinued operations, net of applicable income taxes*	FT28		11.

* Describe on Schedule RI-E—Explanations.

^{1.} Institutions that have adopted ASU 2016-13 should report in item 4 the provisions for credit losses on all financial assets that fall within the scope of the standard.

^{2.} For banks required to complete Schedule RC-T, items 14 through 22, income from fiduciary activities reported in Schedule RI, item 5.a, must equal the amount reported in Schedule RC-T, item 22.

^{3.} Includes underwriting income from insurance and reinsurance activities.

^{4.} Exclude net gains (losses) on sales of trading assets and held-to-maturity and available-for-sale securities.

^{5.} Item 8.b is to be completed only by institutions that have adopted ASU 2016-01, which includes provisions governing the accounting for investments in equity securities. See the instructions for further detail on ASU 2016-01.

			Year-to-date	
Dollar	Amounts in Thousands	RIAD	Amount	1
12. Net income (loss) attributable to bank and noncontrolling (minority) interests (sum of items 10 and 11)	G104	_		12.
13. LESS: Net income (loss) attributable to noncontrolling (minority) interests (if net income, report as a positive value; if net loss, report as a				
negative value)	G103			13.
14. Net income (loss) attributable to bank (item 12 minus item 13)	4340			14.

Memoranda

		Year-to-date	7
Dollar Amounts in Thousands	RIAD	Amount	
1. and 2. Not applicable			
3. Income on tax-exempt loans and leases to states and political subdivisions in the U.S.			
(included in Schedule RI, items 1.a and 1.b)	4313		M.
4. Income on tax-exempt securities issued by states and political subdivisions in the U.S.			_
(included in Schedule RI, item 1.d.(3))	4507		M.
5. Number of full-time equivalent employees at end of current period		Number	_
(round to nearest whole number)	4150		M.
Memorandum item 6 is to be completed by:1			
 banks with \$300 million or more in total assets, and 			
 banks with less than \$300 million in total assets that have loans to finance agricultural production and other loans to farmers (Schedule RC-C, Part I, item 3) exceeding 5 percent of total loans 			
6. Interest and fee income on loans to finance agricultural production and other loans to farmers	RIAD	Amount	
(included in Schedule RI, item 1.a.(5))	4024		_ м.
7. If the reporting institution has applied pushdown accounting this calendar year, report the date	RIAD	Date	
of the institution's acquisition (see instructions) ²	9106		M
8. through 10. Not applicable			
11. Does the reporting bank have a Subchapter S election in effect for federal income tax purposes	RIAD	Yes No	1
for the current tax year?	A530		M.
Memorandum item 12 is to be completed by banks that are required to complete Schedule			
RC-C, Part I, Memorandum items 8.b and 8.c, and is to be completed annually in the December			
report only.			
12. Noncash income from negative amortization on closed-end loans secured by 1–4 family	RIAD	Amount	
residential properties (included in Schedule RI, item 1.a.(1)(a))	F228		M
13. Not applicable			
14. Other-than-temporary impairment losses on held-to-maturity and available-for-sale debt			
securities recognized in earnings (included in Schedule RI, items 6.a and 6.b) ³	J321		M

1. The \$300 million asset-size test and the 5 percent of total loans test are based on the total assets and total loans reported in the *June 30, 2018*, Report of Condition.

2. Report the date in YYYYMMDD format. For example, a bank acquired on March 1, 2019, would report 20190301.

3. Memorandum item 14 is to be completed only by institutions that have not adopted ASU 2016-13.

Schedule RI-A—Changes in Bank Equity Capital

Dollar Amounts in Thousands	RIAD Amount]
1. Total bank equity capital most recently reported for the December 31, 2018, Reports of Condition		
and Income (i.e., after adjustments from amended Reports of Income)	3217	1.
2. Cumulative effect of changes in accounting principles and corrections of material accounting		
errors*	B507	2.
3. Balance end of previous calendar year as restated (sum of items 1 and 2)	B508	3.
4. Net income (loss) attributable to bank (must equal Schedule RI, item 14)	4340	4.
5. Sale, conversion, acquisition, or retirement of capital stock, net		
(excluding treasury stock transactions)	B509	5.
6. Treasury stock transactions, net	B510	6.
7. Changes incident to business combinations, net	4356	7.
8. LESS: Cash dividends declared on preferred stock	4470	8.
9. LESS: Cash dividends declared on common stock	4460	9.
10. Other comprehensive income ¹	B511	10.
11. Other transactions with stockholders (including a parent holding company)*		
(not included in items 5, 6, 8, or 9 above)	4415	11.
12. Total bank equity capital end of current period (sum of items 3 through 11)		
(must equal Schedule RC, item 27.a)	3210	12.
		1

* Describe on Schedule RI-E—Explanations.

1. Includes, but is not limited to, changes in net unrealized holding gains (losses) on available-for-sale securities, changes in accumulated net gains (losses) on cash flow hedges, and pension and other postretirement plan-related changes other than net periodic benefit cost.

Schedule RI-B—Charge-offs and Recoveries on Loans and Leases and Changes in Allowances for Credit Losses

Part I. Charge-offs and Recoveries on Loans and Leases

Part I includes charge-offs and recoveries through the allocated transfer risk reserve.		Column A) narge-offs ¹	F	Column B) Recoveries	
Dollar Amounts in Thousands	RIAD	Amount	r Year-to-da	Amount	-
1. Loans secured by real estate:		Amount		7 thount	_
a. Construction, land development, and other land loans:					
(1) 1–4 family residential construction loans	C891		C892		1.a.(1)
(2) Other construction loans and all land development and other					
land loans	C893		C894		1.a.(2)
b. Secured by farmland	3584		3585		1.b.
c. Secured by 1–4 family residential properties:					
(1) Revolving, open-end loans secured by 1–4 family residential					
properties and extended under lines of credit	5411		5412		1.c.(1)
(2) Closed-end loans secured by 1–4 family residential properties:					
(a) Secured by first liens	C234		C217		1.c.(2)(
(b) Secured by junior liens	C235		C218		1.c.(2)(
d. Secured by multifamily (5 or more) residential properties	3588		3589		1.d.
e. Secured by nonfarm nonresidential properties:					
(1) Loans secured by owner-occupied nonfarm nonresidential properties	C895		C896		1.e.(1)
(2) Loans secured by other nonfarm nonresidential properties	C897		C898		1.e.(2)
2. and 3. Not applicable					
4. Commercial and industrial loans	4638		4608		4.
5. Loans to individuals for household, family, and other personal expenditures:					
a. Credit cards	B514		B515		5.a.
b. Automobile loans	K129		K133		5.b.
c. Other (includes revolving credit plans other than credit cards and					
other consumer loans)	K205		K206		5.c.
6. Not applicable					
7. All other loans ²	4644		4628		7.
8. Lease financing receivables	4266		4267		8.
9. Total (sum of items 1 through 8)	4635		4605		9.

1. Include write-downs arising from transfers of loans to a held-for-sale account.

2. Includes charge-offs and recoveries on "Loans to depository institutions and acceptances of other banks," "Loans to finance agricultural production and other loans to farmers," "Obligations (other than securities and leases) of states and political subdivisions in the U.S.," and "Loans to nondepository financial institutions and other loans."

Memoranda			(Column A) Charge-offs ¹		(Column B) Recoveries	
		Calendar Year-to-date				
	Dollar Amounts in Thousands	RIAD	Amount	RIAD	Amount]
1. Loans to finance commercial r	eal estate, construction, and land					
development activities (not see	cured by real estate) included in					
Schedule RI-B, Part I, items 4	and 7, above	5409		5410		M.1.
2. Not applicable]

1. Include write-downs arising from transfers of loans to a held-for-sale account.

Part I—Continued

Memoranda—Continued		(Column A) Charge-offs ¹			
		Calendar \	Year-to-	date	
Dollar Amounts in Thousands	RIAD	Amount	RIAD	Amount	
 Memorandum item 3 is to be completed by:² banks with \$300 million or more in total assets, and banks with less than \$300 million in total assets that have loans to finance agricultural production and other loans to farmers (Schedule RC-C, Part I, item 3) exceeding 5 percent of total loans: 					
3. Loans to finance agricultural production and other loans to farmers (included in Schedule RI-B, Part I, item 7, above)	4655		4665		

1. Include write-downs arising from transfers of loans to a held-for-sale account.

2. The \$300 million asset-size test and the 5 percent of total loans test are based on the total assets and total loans reported on the *June 30, 2018*, Report of Condition.

Part II. Changes in Allowances for Credit Losses See Insert A.

Dollar Amounts in Thousands	RIAD	Amount	
1. Balance most recently reported for the December 31, 2017, Reports of Condition and Income			
(i.e., after adjustments from amended Reports of Income)	B522		4.
2. Recoveries (must equal Part I, item 9, column B, above)	4 605		2.
3. LESS: Charge offs (must equal Part I, item 9, column A, above less Schedule RI-B, Part II, item 4)	C079		3.
4. LESS: Write downs arising from transfers of loans to a held-for sale account	5523		4.
5. Provision for loan and lease losses (must equal Schedule RI, item 4)	4 230		5.
6. Adjustments* (see instructions for this schedule)	C233		6.
7. Balance end of current period (sum of items 1, 2, 5, and 6, less items 3 and 4)			
(must equal Schedule RC, item 4.c)	3123		7.

* Describe on Schedule RI-E Explanations.

1. to 4. Not applicable.				
5. Provisions for credit losses on oth	er financial assets measured at amortized cost (not included			
in item 5, above) ¹		JJ02		M.5.
6. Allowance for credit losses on oth	er financial assets measured at amortized cost (not included	RCON	Amount	
in item 7, above) ¹		JJ03		M.6.

1. Memorandum items 5 and 6 are to be completed only by institutions that have adopted ASU 2016-13.

Insert A Part II. Changes in Allowances for Credit Losses¹

rait in changes in Anowances for Creat Losses						
		and leases		o-maturity securities ²		ble-for-sale securities ²
	Column A			lumn B	Co	lumn C
Dollar Amounts in Thousands	RIAD	Amount	RIAD	Amount	RIAD	Amount
1. Balance most recently reported for the December 31, 2018, Reports of Condition and						
Income (i.e., after adjustments from amended Reports of Income)	B522		JH88		JH94	
2. Recoveries (column A must equal Part I, item 9, column B, above)	4605		JH89		JH95	
3. LESS: Charge-offs (column A must equal Part I, item 9, column A, above less				•		
Schedule RI-B, Part II, item 4, column A)	C079		JH92		JH98	
4. LESS: Write-downs arising from transfers of financial assets ³	5523		1100		JJ01	
5. Provisions for credit losses ^{4,5}	4230		JH90		JH96	
6. Adjustments* (see instructions for this schedule)	C233		JH91		JH97	
7. Balance end of current period (sum of items 1, 2, 5, and 6, less items 3 and 4)						
(column A must equal Schedule RC, item 4.c)	3123		JH93		JH99	

*Describe on Schedule RI-E—Explanations.

Institutions that have not yet adopted ASU 2016-13 should report changes in the allowance for loan and lease losses in column A.
 Columns B and C are to be completed only by institutions that have adopted ASU 2016-13.
 Institutions that have not yet adopted ASU 2016-13 should report write-downs arising from transfers of loans to a held-for-sale account in item 4, column A.
 Institutions that have not yet adopted ASU 2016-13 should report the provision for loan and lease losses in item 5, column A, and the amount reported must equal Schedule RI, item 4.
 For institutions that have adopted ASU 2016-13, the sum of item 5, columns A through C, plus Schedule RI-B, Part II, Memorandum item 5, below, must equal Schedule RI, item 4.

Schedule RI-E—Explanations

Schedule RI-E is to be completed each quarter on a calendar year-to-date basis, unless otherwise noted.

Detail all adjustments in Schedule RI-A and RI-B, all discontinued operations in Schedule RI, and all significant items of other noninterest income and other noninterest expense in Schedule RI. (See instructions for details.)

	Ye	ear-to-date	
Dollar Amounts in Thousands	RIAD	Amount	
Items 1.a through 1.j and 2.a through 2.p are to be completed annually on a calendar year-to-date			
basis in the December report only.			
1. Other noninterest income (from Schedule RI, item 5.I)			
Itemize and describe amounts greater than \$100,000 that exceed 7 percent of Schedule RI, item 5.I:			
a. Income and fees from the printing and sale of checks	C013	1.8	a.
b. Earnings on/increase in value of cash surrender value of life insurance	C014	1.k	b.
c. Income and fees from automated teller machines (ATMs)	C016	1.0	c.
d. Rent and other income from other real estate owned	4042	1.0	d.
e. Safe deposit box rent	C015	1.6	e.
f. Bank card and credit card interchange fees	F555	1.	f.
g. Income and fees from wire transfers not reportable as service charges on deposit accounts	T047	1.ç	g.
h. [TEXT]	4461	1.ł	
i. TEXT 4462	4462	1.	i.
. TEXT . 4463	4463	1.	i.
2. Other noninterest expense (from Schedule RI, item 7.d)			J .
Itemize and describe amounts greater than \$100,000 that exceed 7 percent of Schedule RI, item 7.d:			
a. Data processing expenses	C017	2.8	а
b. Advertising and marketing expenses	0497	2.1	
c. Directors' fees	4136	2.0	
d. Printing, stationery, and supplies	C018	2.0	
e. Postage	8403	2.6	
f. Legal fees and expenses	4141	2.0	
-	4146		
g. FDIC deposit insurance assessments	F556	2.0	
h. Accounting and auditing expenses	F557	2.ł	
i. Consulting and advisory expenses	F558	2.	
j. Automated teller machine (ATM) and interchange expenses		2.	-
k. Telecommunications expenses	F559 Y923	2.1	
I. Other real estate owned expenses	1923	2.	Ι.
m. Insurance expenses (not included in employee expenses, premises and fixed asset expenses,	V024		
and other real estate owned expenses)	Y924	2.r	
n. 4464	4464	2.r	
0. 4467 TEXT	4467	2.0	
p. 4468	4468	2.p	р.
3. Discontinued operations and applicable income tax effect (from Schedule RI, item 11)			
(itemize and describe each discontinued operation):			
a. (1) [F23]	FT29	3.a	a.(1
(2) Applicable income tax effect FT30		3.a	a.(2
b. (1) TEXT FT31	FT31	3.t	b.(1
(2) Applicable income tax effect FT32		3.t	b.(2
4. Cumulative effect of changes in accounting principles and corrections of material accounting errors			
(from Schedule RI-A, item 2) (itemize and describe all such effects):			
C. TEXT B526	B526	4.0	C.
d. TEXT B527	B527	4.0	d.
5. Other transactions with stockholders (including a parent holding company)			
(from Schedule RI-A, item 11) (itemize and describe all such transactions):			
a. TEXT 4498	4498	5.a	a.
b. 4499	4499	5.k	
4.a. Effect of adoption of Current Expected Credit Losses Methodology - ASU 2016-13 ^{1,2}	JJ26		
4.a. Effect of adoption of lease accounting standard - ASC Topic 842		4.a	
		4.b	J.

1. Only institutions that have adopted ASU 2016-13 should report an amount in item 4.a, if applicable.

2. An institution should complete item 4.a in the quarter that it adopts ASU 2016-13 and in the quarter-end Call Reports for the remainder of that calendar year only.

Dollar Amounts in Thousands		Year-to-date	
	RIAD	Amount	
 Adjustments to allowances for credit losses³ (from Schedule RI-B, Part II, item 6) 			
(itemize and describe all adjustments):			
\rightarrow TEXT C. TEXT 4521	4521		6. <mark>c</mark> .
d. TEXT 4522	4522		6. <mark>d</mark> .
7. Other explanations (the space below is provided for the bank to briefly describe, at its option, any			
other significant items affecting the Report of Income):	RIAD	Yes No	
Comments?	4769		7.
			1
6.a. Initial allowances for credit losses recognized upon the acquisition of purchased credit-deteriorated assets on or after the effective date of ASU 2016-13 ¹	JJ27	,	6.a.
6.b. Effect of adoption of current expected credit losses methodology on allowances for credit losses on loans and leases held for investment and held-to-maturity debt securities ^{1,2}	JJ28	3	6.b.
			•

 Only institutions that have adopted ASU 2016-13 should report amounts in items 6.a and 6.b, if applicable.
 An institution should complete item 6.b in the quarter that it adopts ASU 2016-13 and in the quarter-end Call Reports for the remainder of that calendar year only.

3. Institutions that have not adopted ASU 2016-13 should report adjustments to the allowance for loan and lease losses in item 6, if applicable.

Consolidated Report of Condition for Insured Banks and Savings Associations for March 31, 2019

All schedules are to be reported in thousands of dollars. Unless otherwise indicated, report the amount outstanding as of the last business day of the quarter.

Schedule RC—Balance Sheet

	Dollar Amounts in Thousa	ands RCON Amount	
Assets	20100710000		
1. Cash and balances due from depository institutions:			
a. Noninterest-bearing balances and currency and coin	1	0081	1.a
b. Interest-bearing balances ²			1.b
2. Securities:			
a. Held-to-maturity securities (from Schedule RC-B, col	umn A) ³	JJ34	2.a
b. Available-for-sale securities (from Schedule RC-B, co			2.b
c. Equity securities with readily determinable fair va			2.c
3. Federal funds sold and securities purchased under agree			2.0
a. Federal funds sold		B987	3.a
b. Securities purchased under agreements to resell ^{5,6}			3.b
4. Loans and lease financing receivables (from Schedule			5.0
a. Loans and leases held for sale		5369	4.a
b. Loans and leases held for investment			
c. LESS: Allowance for loan and lease losses ⁷			4.b
		B529	4.c
d. Loans and leases held for investment, net of allowan			4.d
5. Trading assets			5.
6. Premises and fixed assets (including capitalized leases	•		6.
7. Other real estate owned (from Schedule RC-M)			7.
8. Investments in unconsolidated subsidiaries and associa	-		8.
9. Direct and indirect investments in real estate ventures			9.
10. Intangible assets (from Schedule RC-M)			10.
11. Other assets (from Schedule RC-F) ⁶			11.
12. Total assets (sum of items 1 through 11)		2170	12.
Liabilities			
13. Deposits:			
a. In domestic offices (sum of totals of columns A and C	c from Schedule RC-E)	2200	13.a
(1) Noninterest-bearing ⁸			13.a
(2) Interest-bearing			13.a
b. Not applicable		—	10.4
14. Federal funds purchased and securities sold under agree	eements to renurchase:		
a. Federal funds purchased and securities sold under agree	-	B993	14.a
b. Securities sold under agreements to repurchase ¹⁰			14.b
15. Trading liabilities			14.0
16. Other borrowed money (includes mortgage indebtednes			15.
		3190	16
capitalized leases) (from Schedule RC-M) 17. and 18. Not applicable			16.
17. and 16. Not applicable 19. Subordinated notes and debentures ¹¹		3200	10
		5200	19.

1. Includes cash items in process of collection and unposted debits.

2. Includes time certificates of deposit not held for trading.

3. Institutions that have adopted ASU 2016-13 should report in item 2.a amounts net of any applicable allowance for credit losses, and item 2.a should equal Schedule RC-B, item 8, column A less Schedule RI-B, Part II, item 7, column B.

4. Item 2.c is to be completed only by institutions that have adopted ASU 2016-01, which includes provisions governing the accounting for investments in equity securities. See the instructions for further detail on ASU 2016-01.

5. Includes all securities resale agreements, regardless of maturity.

6. Institutions that have adopted ASU 2016-13 should report in items 3.b and 11 amounts net of any applicable allowance for credit losses.

7. Institutions that have adopted ASU 2016-13 should report in item 4.c the allowance for credit losses on loans and leases.

8. Includes noninterest-bearing demand, time, and savings deposits.

9. Report overnight Federal Home Loan Bank advances in Schedule RC, item 16, "Other borrowed money."

10. Includes all securities repurchase agreements, regardless of maturity.

11. Includes limited-life preferred stock and related surplus.

Dollar Amounts in Thousands	RCON	Amount]
Liabilities—continued			
20. Other liabilities (from Schedule RC-G)	2930		20.
21. Total liabilities (sum of items 13 through 20)	2948		21.
22. Not applicable			
Equity Capital			
Bank Equity Capital			
23. Perpetual preferred stock and related surplus	3838		23.
24. Common stock	3230		24.
25. Surplus (exclude all surplus related to preferred stock)	3839		25.
26. a. Retained earnings	3632		26.a.
b. Accumulated other comprehensive income ¹	B530		26.b
c. Other equity capital components ²	A130		26 c
27. a. Total bank equity capital (sum of items 23 through 26.c)	3210		27.a
b. Noncontrolling (minority) interests in consolidated subsidiaries	3000		27.b
28. Total equity capital (sum of items 27.a and 27.b)	G105		28.
29. Total liabilities and equity capital (sum of items 21 and 28)	3300		29.

Memoranda

To be reported with the March Report of Condition.

 Indicate in the box at the right the number of the statement below that best describes the most comprehensive level of auditing work performed for the bank by independent external auditors as of any date during 2018

RCON	Number
6724	

M.1.

- 1a = An integrated audit of the reporting institution's financial statements and its internal control over financial reporting conducted in accordance with the standards of the American Institute of Certified Public Accountants (AICPA) or the Public Company Accounting Oversight Board (PCAOB) by an independent public accountant that submits a report on the institution
- 1b = An audit of the reporting institution's financial statements only conducted in accordance with the auditing standards of the AICPA or the PCAOB by an independent public accountant that submits a report on the institution
- 2a = An integrated audit of the reporting institution's parent holding company's consolidated financial statements and its internal control over financial reporting conducted in accordance with the standards of the AICPA or the PCAOB by an independent public accountant that submits a report on the consolidated holding company (but not on the institution separately)
- 2b = An audit of the reporting institution's parent holding company's consolidated financial statements only conducted in accordance with the auditing standards of the AICPA or the PCAOB by an independent public accountant that submits a report on the consolidated holding company (but not on the institution separately)

- 3 = This number is not to be used
- 4 = Directors' examination of the bank conducted in accordance with generally accepted auditing standards by a certified public accounting firm (may be required by state-chartering authority)
- 5 = Directors' examination of the bank performed by other external auditors (may be required by state-chartering authority)
- 6 = Review of the bank's financial statements by external auditors
- 7 = Compilation of the bank's financial statements by external auditors
- 8 = Other audit procedures (excluding tax preparation work)
- 9 = No external audit work

To be reported with the March Report of Condition.	RCON	Date	
2. Bank's fiscal year-end date (report the date in MMDD format)	8678		M.2.

^{1.} Includes, but is not limited to, net unrealized holding gains (losses) on available-for-sale securities, accumulated net gains (losses) on cash flow hedges, and accumulated defined benefit pension and other postretirement plan adjustments.

^{2.} Includes treasury stock and unearned Employee Stock Ownership Plan shares.

Schedule RC-B—Securities

Exclude assets held for trading.

		Held-to-	maturit	y		Availab	le-for-sale	9]
		(Column A)				(Column C) (Column D)			
Dollar Amounts in Thousands		mortized Cost		Fair Value		mortized Cost		Fair Value	_
1. U.S. Treasury	RCON	Amount	RCON	Amount	RCON	Amount	RCON	Amount	_
securities	0211		0213		1286		1287		1.
2. U.S. Government									
agency and									
sponsored agency									
obligations (exclude									
mortgage-backed									
securities) ¹	HT50		HT51		HT52		HT53		2.
3. Securities issued									
by states and									
political subdivisions									
in the U.S.	8496		8497		8498		8499		3.
4. Mortgage-backed									
securities (MBS):									
a. Residential mortgage									
pass-through									
securities:									
(1) Issued or									
guaranteed by									
FNMA, FHLMC,									
or GNMA	HT54		HT55		HT56		HT57		4.a.(1
(2) Other pass-									
through securities	G308		G309		G310		G311		4.a.(2
b. Other residential									
mortgage-backed									
securities (include									
CMOs, REMICs, and	1								
stripped MBS):									
(1) Issued or guar-									
anteed by U.S.									
Government									
agencies or									
sponsored									
agencies ²	G312		G313		G314		G315		4.b.(*
(2) Collateralized by									1.5.(
MBS issued or									
guaranteed by									
U.S. Government									
agencies or									
sponsored									
agencies ²	G316		G317		G318		G319		160
	0010		0017		0010		0010		4.b.(2
(3) All other	G320		G321		G322		G323		16"
residential MBS	0020		0021		0322		0020		4.b.(3

^{1.} Includes Small Business Administration "Guaranteed Loan Pool Certificates"; U.S. Maritime Administration obligations; Export-Import Bank participation certificates; and obligations (other than mortgage-backed securities) issued by the Farm Credit System, the Federal Home Loan Bank System, the Federal Home Loan Mortgage Corporation, the Federal National Mortgage Association, the Financing Corporation, Resolution Funding Corporation, the Student Loan Marketing Association, and the Tennessee Valley Authority.

^{2.} U.S. Government agencies include, but are not limited to, such agencies as the Government National Mortgage Association (GNMA), the Federal Deposit Insurance Corporation (FDIC), and the National Credit Union Administration (NCUA). U.S. Government-sponsored agencies include, but are not limited to, such agencies as the Federal Home Loan Mortgage Corporation (FHLMC) and the Federal National Mortgage Association (FNMA).

	Held-t	o-maturity	Availat	ble-for-sale]
	(Column A)	(Column B)	(Column C)	(Column D)	-
	Amortized Cost	Fair Value	Amortized Cost	Fair Value	
Dollar Amounts in Thousands	RCON Amount	RCON Amount	RCON Amount	RCON Amount	_
4. c. Commercial MBS					
(1) Commercial					
mortgage					
pass-through					
securities:					
(a) Issued or					
guaranteed					
by FNMA,					
FHLMC, or					
GNMA	K142	K143	K144	K145	4.c.(1)(a)
(b) Other					
pass-through					
securities	K146	K147	K148	K149	4.c.(1)(b)
(2) Other commercial					
MBS:					
(a) Issued or					
guaranteed					
by U.S.					
Government					
agencies or					
sponsored					
agencies ¹	K150	K151	K152	K153	4.c.(2)(a)
(b) All other					
commercial					_
MBS	K154	K155	K156	K157	4.c.(2)(b)
5. Asset-backed securities					
and structured financial					
products:					
a. Asset-backed					
securities (ABS)	C026	C988	C989	C027	5.a.
b. Structured financial					
products	HT58	HT59	HT60	HT61	5.b.
6. Other debt securities:					
a. Other domestic debt					
securities	1737	1738	1739	1741	6.a.
b. Other foreign debt					
securities	1742	1743	1744	1746	6.b.
7. Investments in mutual					
funds and other equity					
securities with readily					_
determinable fair values ^{2, 3}			A510	A511	7.
8. Total (sum of items 1					
through 7) (total of					
column A must equal					
Schedule RC, item 2.a)	-				
(total of column D-					
must equal Schedule					
RC, item 2.b)⁴	1754	1771	1772	1773	8.

1. U.S. Government agencies include, but are not limited to, such agencies as the Government National Mortgage Association (GNMA), the Federal Deposit Insurance Corporation (FDIC), and the National Credit Union Administration (NCUA). U.S. Government-sponsored agencies include, but are not limited to, such agencies as the Federal Home Loan Mortgage Corporation (FHLMC) and the Federal National Mortgage Association (FNMA).

2. Report Federal Reserve stock, Federal Home Loan Bank stock, and bankers' bank stock in Schedule RC-F, item 4.

3. Item 7 is to be completed only by institutions that have not adopted ASU 2016-01, which includes provisions governing the accounting for investments in equity securities. See the instructions for further detail on ASU 2016-01.

4. For institutions that have adopted ASU 2016-13, the total reported in column A must equal Schedule RC, item 2.a, plus Schedule RI-B, Part II, item 7, column B. For institutions that have not adopted ASU 2016-13, the total reported in column A must equal Schedule RC, item 2.a. For all institutions, the total reported in column D must equal Schedule RC, item 2.b. 03/2019

Memoranda

Dollar Amounts in Thousands	RCON Amount	
1. Pledged securities ¹	0416	M.1.
2. Maturity and repricing data for debt securities ^{1, 2} (excluding those in nonaccrual status):		
a. Securities issued by the U.S. Treasury, U.S. Government agencies, and states and political		
subdivisions in the U.S.; other non-mortgage debt securities; and mortgage pass-through		
securities other than those backed by closed-end first lien 1–4 family residential mortgages		
with a remaining maturity or next repricing date of: ^{3,4}		
(1) Three months or less	A549	M.2.a.(1)
(2) Over three months through 12 months	A550	M.2.a.(2)
(3) Over one year through three years	A551	M.2.a.(3)
(4) Over three years through five years	A552	M.2.a.(4)
(5) Over five years through 15 years	A553	M.2.a.(5)
(6) Over 15 years	A554	M.2.a.(6)
b. Mortgage pass-through securities backed by closed-end first lien 1–4 family residential		
mortgages with a remaining maturity or next repricing date of: ^{3,5}		
(1) Three months or less	A555	M.2.b.(1)
(2) Over three months through 12 months	A556	M.2.b.(2)
(3) Over one year through three years	A557	M.2.b.(3)
(4) Over three years through five years	A558	M.2.b.(4)
(5) Over five years through 15 years	A559	M.2.b.(5)
(6) Over 15 years	A560	M.2.b.(6)
c. Other mortgage-backed securities (include CMOs, REMICs, and stripped MBS; exclude		
mortgage pass-through securities) with an expected average life of:6		
(1) Three years or less	A561	M.2.c.(1)
(2) Over three years	A562	M.2.c.(2)
d. Debt securities with a REMAINING MATURITY of one year or less		
(included in Memorandum items 2.a through 2.c above)	A248	M.2.d.
Memorandum item 3 is to be completed semiannually in the June and December reports only.		
3. Amortized cost of held-to-maturity securities sold or transferred to available-for-sale or trading		
securities during the calendar year-to-date (report the amortized cost at date of sale or transfer)	1778	M.3.
4. Structured notes (included in the held-to-maturity and available-for-sale accounts in Schedule		
RC-B, items 2, 3, 5, and 6):		
a. Amortized cost	8782	M.4.a.
b. Fair value	8783	M.4.b.

^{1.} Includes held-to-maturity securities at amortized cost and available-for-sale securities at fair value.

6. Sum of Memorandum items 2.c.(1) and 2.c.(2) plus any nonaccrual "Other mortgage-backed securities" included in Schedule RC-N, item 10, column C, must equal Schedule RC-B, sum of items 4.b and 4.c.(2), columns A and D.

^{2.} Exclude investments in mutual funds and other equity securities with readily determinable fair values.

^{3.} Report fixed-rate debt securities by remaining maturity and floating-rate debt securities by next repricing date.

^{4.} Sum of Memorandum items 2.a.(1) through 2.a.(6) plus any nonaccrual debt securities in the categories of debt securities reported in Memorandum item 2.a that are included in Schedule RC-N, item 10, column C, must equal Schedule RC-B, sum of items 1, 2, 3, 4.c.(1), 5, and 6, columns A and D, plus residential mortgage pass-through securities other than those backed by closed-end first lien 1–4 family residential mortgages included in Schedule RC-B, item 4.a, columns A and D.

^{5.} Sum of Memorandum items 2.b.(1) through 2.b.(6) plus any nonaccrual mortgage pass-through securities backed by closed-end first lien 1–4 family residential mortgages included in Schedule RC-N, item 10, column C, must equal Schedule RC-B, item 4.a, sum of columns A and D, less the amount of residential mortgage pass-through securities other than those backed by closed-end first lien 1–4 family residential mortgages included in Schedule RC-B, item 4.a, columns A and D.

Schedule RC-C—Loans and Lease Financing Receivables

Part I. Loans and Leases

Do not deduct the allowance for loan and lease losses or the allocated transfer risk reserve from amounts reported in this schedule.¹ Report (1) loans and leases held for sale at the lower of cost or fair value, (2) loans and leases held for investment, net of unearned income, and (3) loans and leases accounted for at fair value under a fair value option. Exclude assets held for trading and commercial paper.

Dollar Amounts in Thousands	RCON Amount	
1. Loans secured by real estate:		
a. Construction, land development, and other land loans:		
(1) 1–4 family residential construction loans	F158	1.a.(1
(2) Other construction loans and all land development and other land loans	F159	1.a.(2
b. Secured by farmland		
(including farm residential and other improvements)	1420	1.b.
c. Secured by 1–4 family residential properties:		
(1) Revolving, open-end loans secured by 1–4 family residential properties and extended		
under lines of credit	1797	1.c.(1
(2) Closed-end loans secured by 1–4 family residential properties:		
(a) Secured by first liens	5367	1.c.(2
(b) Secured by junior liens	5368	1.c.(2
d. Secured by multifamily (5 or more) residential properties	1460	1.d.
e. Secured by nonfarm nonresidential properties:	· · · · · · · · · · · · · · · · · · ·	
(1) Loans secured by owner-occupied nonfarm nonresidential properties	F160	1.e.(1
(2) Loans secured by other nonfarm nonresidential properties	F161	1.e.(2
2. Loans to depository institutions and acceptances of other banks	1288	2.
3. Loans to finance agricultural production and other loans to farmers	1590	3.
4. Commercial and industrial loans	1766	4.
5. Not applicable		
6. Loans to individuals for household, family, and other personal expenditures		
(i.e., consumer loans) (includes purchased paper):		
a. Credit cards	B538	6.a.
b. Other revolving credit plans	B539	6.b.
c. Automobile loans	K137	6.c.
d. Other consumer loans (includes single payment and installment, loans other than automobile		
loans, and all student loans)	K207	6.d.
7. Not applicable		
B. Obligations (other than securities and leases) of states and political subdivisions in the U.S	2107	8.
9. Loans to nondepository financial institutions and other loans:		
a. Loans to nondepository financial institutions	J454	9.a.
b. Other loans.	J464	9.b.
Lease financing receivables (not of uncorned income)	2165	10.
D. Lease financing receivables (net of unearned income)		11.
1. LESS: Any unearned income on loans reflected in items 1-9 above	2123	1 1 1 .
	2123	

1. Institutions that have adopted ASU 2016-13 should not deduct the allowance for credit losses on loans and leases or the allocated transfer risk reserve from amounts reported on this schedule.

Part I—Continued

Memoranda

Dollar Amounts in Thousands	RCON Amount	7
1. Loans restructured in troubled debt restructurings that are in compliance with their modified		
terms (included in Schedule RC-C, Part I, and not reported as past due or nonaccrual in		
Schedule RC-N, Memorandum item 1):		
a. Construction, land development, and other land loans:		
(1) 1–4 family residential construction loans	K158	M.1.a.(1)
(2) Other construction loans and all land development and other land loans	K159	M.1.a.(2)
b. Loans secured by 1–4 family residential properties	F576	M.1.b.
c. Secured by multifamily (5 or more) residential properties	K160	M.1.c.
d. Secured by nonfarm nonresidential properties:		
(1) Loans secured by owner-occupied nonfarm nonresidential properties	K161	M.1.d.(1)
(2) Loans secured by other nonfarm nonresidential properties	K162	M.1.d.(2)
e. Commercial and industrial loans	K256	M.1.e.
f. All other loans (include loans to individuals for household, family, and other personal		
expenditures)	K165	M.1. f.
total loans restructured in troubled debt restructurings that are in compliance with their modi- fied terms (sum of Memorandum items 1.a through 1.f):		
(1) Loans secured by farmland	-	M.1. f.(1)
(2) and (3) Not applicable		
(4) Loans to individuals for household, family, and other personal		
expenditures:	-	
(a) Credit cards	-	M.1. f.(4)(a)
(*) • • • • • • • • • • • • • • • • • • •	-	M.1. f.(4)(b)
(c) Other (includes revolving credit plans other than credit cards and other consumer loans)		M.1. f.(4)(c)
Memorandum item 1.f.(5) is to be completed by:1		
Banks with \$300 million or more in total assets		
 Banks with less than \$300 million in total assets that have loans 		
to finance agricultural production and other loans to farmers (Schedule RC-C, Part I, item 3) exceeding 5 percent of total loans		
(5) Loans to finance agricultural production and other loans to farmers K168		M.1. f.(5)
g. Total loans restructured in troubled debt restructurings that are in compliance with their		
modified terms (sum of Memorandum items 1.a.(1) through 1.f)	HK25	M.1.g.

1. The \$300 million asset-size test and the 5 percent of total loans test are based on the total assets and total loans reported on the *June 30, 2018*, Report of Condition.

Part I—Continued

Memoranda—Continued

Dollar Amounts in Thousands	RCON	Amount	7
2. Maturity and repricing data for loans and leases (excluding those in nonaccrual status):			
a. Closed-end loans secured by first liens on 1–4 family residential properties (reported in			
Schedule RC-C, Part I, item 1.c.(2)(a)) with a remaining maturity or next			
repricing date of: ^{1,2}			
(1) Three months or less	A564		M.2.a.(1)
(2) Over three months through 12 months	A565		M.2.a.(2)
(3) Over one year through three years	A566		M.2.a.(3)
(4) Over three years through five years	A567		M.2.a.(4)
(5) Over five years through 15 years	A568		M.2.a.(5)
(6) Over 15 years	A569		M.2.a.(6)
b. All loans and leases (reported in Schedule RC-C, Part I, items 1 through 10, above)			
EXCLUDING closed-end loans secured by first liens on 1–4 family residential properties			
(reported in Schedule RC-C, Part I, item 1.c.(2)(a), above) with a remaining maturity			
or next repricing date of: ^{1, 3}			
(1) Three months or less	A570		M.2.b.(1)
(2) Over three months through 12 months	A571		M.2.b.(2)
(3) Over one year through three years	A572		M.2.b.(3)
(4) Over three years through five years	A573		M.2.b.(4)
(5) Over five years through 15 years	A574		M.2.b.(5)
(6) Over 15 years	A575		M.2.b.(6)
c. Loans and leases (reported in Schedule RC-C, Part I, items 1 through 10, above)			
with a REMAINING MATURITY of one year or less (excluding those in nonaccrual status)	A247		M.2.c.
3. Loans to finance commercial real estate, construction, and land development activities			
(not secured by real estate) included in Schedule RC-C, Part I, items 4 and 9 ⁴	2746		M.3.
Management and the factor is a second of a second second by the factor and Decomplement second s			
Memorandum item 4 is to be completed semiannually in the June and December reports only.			
4. Adjustable-rate closed-end loans secured by first liens on 1–4 family residential properties			
(included in Schedule RC-C, Part I, item 1.c.(2)(a))	5370		M.4.
5. and 6. Not applicable			

^{1.} Report fixed-rate loans and leases by remaining maturity and floating rate loans by next repricing date.

4. Exclude loans secured by real estate that are included in Schedule RC-C, Part I, items 1.a through 1.e.

Sum of Memorandum items 2.a.(1) through 2.a.(6) plus total nonaccrual closed-end loans secured by first liens on 1–4 family residential properties included in Schedule RC-N, item 1.c.(2)(a), column C, must equal total closed-end loans secured by first liens on 1–4 family residential properties from Schedule RC-C, Part I, item 1.c.(2)(a).

^{3.} Sum of Memorandum items 2.b.(1) through 2.b.(6), plus total nonaccrual loans and leases from Schedule RC-N, item 9, column C, minus nonaccrual closed-end loans secured by first liens on 1–4 family residential properties included in Schedule RC-N, item 1.c.(2)(a), column C, must equal total loans and leases from Schedule RC-C, Part I, sum of items 1 through 10, minus total closed-end loans secured by first liens on 1–4 family residential properties from Schedule RC-C, Part I, sum of items 1 through 10, minus total closed-end loans secured by first liens on 1–4 family residential properties from Schedule RC-C, Part I, item 1.c.(2)(a).

Part I—Continued

Memoranda—Continued

Dollar Amounts in Thousands	RCON	Amount]
Memorandum items 7.a, 7.b, and 8.a are to be completed by all banks semiannually in the June and December reports only.			
 7. Purchased credit-impaired loans held for investment accounted for in accordance with FASB ASC 310-30 (former AICPA Statement of Position 03-3) (exclude loans held for sale):¹ a. Outstanding balance b. Amount included in Schedule RC-C, Part I, items 1 through 9 8. Closed-end loans with negative amortization features secured by 1–4 family residential properties: a. Total amount of closed-end loans with negative amortization features secured by 1–4 family residential properties (included in Schedule RC-C, Part I, items 1.c.(2)(a) and (b)) 			M.7.a. M.7.b. M.8.a.
Memorandum items 8.b and 8.c are to be completed annually in the December report only by banks that had closed-end loans with negative amortization features secured by 1–4 family residential properties (as reported in Schedule RC-C, Part I, Memorandum item 8.a) as of December 31, 2018, that exceeded the lesser of \$100 million or 5 percent of total loans and leases held for investment and held for sale (as reported in Schedule RC-C, Part I, Schedule RC-C, Part I, item 12).			, mo.a.
 b. Total maximum remaining amount of negative amortization contractually permitted on closed-end loans secured by 1–4 family residential properties c. Total amount of negative amortization on closed-end loans secured by 1–4 family residential 	F231		M.8.b.
properties included in the amount reported in Memorandum item 8.a above	F232		M.8.c.
 9. Loans secured by 1–4 family residential properties in process of foreclosure (included in Schedule RC-C, Part I, items 1.c.(1), 1.c.(2)(a), and 1.c.(2)(b)) 10. and 11. Not applicable 	F577		M.9.

(Column A) Fair Value of Acquired Loans and Leases at Acquisition Date		(Column B) Gross Contractual Amounts Receivable at Acquisition Date		(Column C) Best Estimate at Acquisition Date of Contractual Cash Flows Not Expected to be Collected	
RCON	Amount	RCON	Amount	RCON	Amount
GW45		GW46		GW47	
	Loa A RCON	Fair Value of Acquired Loans and Leases at Acquisition Date RCON Amount	Fair Value of Acquired Loans and Leases at Acquisition Date G RCON Amount RCON	Fair Value of Acquired Loans and Leases at Acquisition Date Gross Contractual Amounts Receivable at Acquisition Date RCON Amount RCON Amount RCON Amount	Fair Value of Acquired Loans and Leases at Acquisition Date Gross Contractual Amounts Receivable at Acquisition Date B Ac Contr No RCON Amount RCON Amount RCON

Memorandum item 13 is to be completed by banks that had construction, land development, and other land loans (as reported in Schedule RC-C, Part I, item 1.a) that exceeded 100 percent of total capital (as reported in Schedule RC-R, Part I, item 35) as of December 31, 2018.

13. Construction, land development, and other land loans with interest reserves:

a. Amount of loans that provide for the use of interest reserves

M.12.

M.13.a.

M.13.b.

2. Institutions that have adopted ASU 2016-13 should report only loans held for investment not considered purchased credit-deteriorated in Memorandum item 12.

^{1.} Memorandum item 7 is to be completed only by institutions that have not yet adopted ASU 2016-13.

Part I—Continued

Memoranda—Continued

Dollar Amounts in Thousands	RCON	Amount	
Memorandum item 14 is to be completed by all banks.			
14. Pledged loans and leases	G378		M.14.
Memorandum item 15 is to be completed for the December report only.			
15. Reverse mortgages:			
a. Reverse mortgages outstanding that are held for investment			
(included in Schedule RC-C, item 1.c, above):			
(1) Home Equity Conversion Mortgage (HECM) reverse mortgages	J466		M.15.a.(1)
(2) Proprietary reverse mortgages	J467		M.15.a.(2)
b. Estimated number of reverse mortgage loan referrals to other lenders during the year			
from whom compensation has been received for services performed in connection with			
the origination of the reverse mortgages:		Number	
(1) Home Equity Conversion Mortgage (HECM) reverse mortgages	J468		M.15.b.(1)
(2) Proprietary reverse mortgages	J469		M.15.b.(2)
c. Principal amount of reverse mortgage originations that have been sold during the year:		Amount	
(1) Home Equity Conversion Mortgage (HECM) reverse mortgages	J470		M.15.c.(1)
(2) Proprietary reverse mortgages	J471		M.15.c.(2)

Part II. Loans to Small Businesses and Small Farms

Schedule RC-C, Part II, Loans to Small Businesses and Small Farms, is to be completed semiannually in the June and December reports only.

Report the number and amount currently outstanding as of the report date of business loans with "original amounts" of \$1,000,000 or less and farm loans with "original amounts" of \$500,000 or less. The following guidelines should be used to determine the "original amount" of a loan:

(1) For loans drawn down under lines of credit or loan commitments, the "original amount" of the loan is the size of the line of credit or loan commitment when the line of credit or loan commitment was most recently approved, extended, or renewed prior to the report date. However, if the amount currently outstanding as of the report date exceeds this size, the "original amount" is the amount currently outstanding on the report date.

- (2) For loan participations and syndications, the "original amount" of the loan participation or syndication is the entire amount of the credit originated by the lead lender.
- (3) For all other loans, the "original amount" is the total amount of the loan at origination or the amount currently outstanding as of the report date, whichever is larger.

Loans to Small Businesses

1. Indicate in the appropriate box at the right whether all or substantially all of the dollar volume of your	r
bank's "Loans secured by nonfarm nonresidential properties" reported in Schedule RC-C, Part I,	
items 1.e.(1) and 1.e.(2), and all or substantially all of the dollar volume of your bank's "Commercial	
and industrial loans" reported in Schedule RC-C, Part I, item 4, have original amounts of \$100,000 or	ſ
less (If your bank has no loans outstanding in both of these two loan categories, place an "X" in the	
box marked "NO.")	

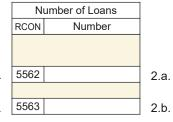
If YES, complete items 2.a and 2.b below, skip items 3 and 4, and go to item 5.


If NO and your bank has loans outstanding in either loan category, skip items 2.a and 2.b, complete items 3 and 4 below, and go to item 5.

If NO and your bank has no loans outstanding in both loan categories, skip items 2 through 4, and go to item 5.

2. Report the total number of loans currently outstanding for each of the following Schedule RC-C,	N	umber of Loans	
Part I, Ioan categories:	RCON	Number	
a. "Loans secured by nonfarm nonresidential properties" reported in Schedule RC-C, Part I,			
items 1.e.(1) and 1.e.(2) (Note: Sum of items 1.e.(1) and 1.e.(2) divided by the number of loans			
should NOT exceed \$100,000.)	5562		2.a.
b. "Commercial and industrial loans" reported in Schedule RC-C, Part I, item 4			
(Note: Item 4 divided by the number of loans should NOT exceed \$100,000.)	5563		2.b.

	N	(Column A) umber of Loans		(Column B) Amount Currently Outstanding	
Dollar Amounts in Thousands	RCON	Number	RCON	Amount	
3. Number and amount <i>currently outstanding</i> of "Loans secured by nonfarm nonresidential properties" reported in Schedule RC-C, Part I, items 1.e.(1) and 1.e.(2) (sum of items 3.a through 3.c must be less than or equal to Schedule RC-C, Part I, sum of items 1.e.(1) and 1.e.(2)):					
a. With original amounts of \$100,000 or less	5564		5565		3.
b. With original amounts of more than \$100,000 through \$250,000	5566		5567		3.
c. With original amounts of more than \$250,000 through \$1,000,000	5568		5569		3.
 4. Number and amount <i>currently outstanding</i> of "Commercial and industrial loans" reported in Schedule RC-C, Part I, item 4 (sum of items 4.a through 4.c must be less than or equal to Schedule RC-C, Part I, item 4): 					
a. With original amounts of \$100,000 or less	5570		5571		4.
b. With original amounts of more than \$100,000 through \$250,000	5572		5573		4.
c. With original amounts of more than \$250,000 through \$1,000,000	5574		5575		4.





Part II—Continued

Agricultural Loans to Small Farms

5. Indicate in the appropriate box at the right whether all or substantially all of the dollar volume of your bank's "Loans secured by farmland (including farm residential and other improvements)" reported in Schedule RC-C, Part I, item 1.b, and all or substantially all of the dollar volume of your bank's "Loans to finance agricultural production and other loans to farmers" in reported in Schedule RC-C, Part I, item 3, have original amounts of \$100,000 or less (If your bank has no loans outstanding in both of these two loan categories, place an "X" in the box marked "NO.").....

If YES, complete items 6.a and 6.b below, and do not complete items 7 and 8. If NO and your bank has loans outstanding in either loan category, skip items 6.a and 6.b and complete items 7 and 8 below.

If NO and your bank has no loans outstanding in both loan categories, do not complete items 6 through 8.

- 6. Report the total *number* of loans *currently outstanding* for each of the following Schedule RC-C, Part I, Ioan categories:
 - a. "Loans secured by farmland (including farm residential and other improvements)" reported in Schedule RC-C, Part I, item 1.b (Note: Item 1.b, divided by the number of loans should NOT exceed \$100,000.)
 - b. "Loans to finance agricultural production and other loans to farmers" in reported in Schedule RC-C, Part I, item 3 (Note: Item 3 divided by the number of loans should NOT exceed \$100,000.)

N		
RCON	Number	
5576		6.a.
5577		6.b.

(Column B)

(Column A)

03/2017

	N	umber of Loans		Amount Currently Outstanding	
Dollar Amounts in Thousands	RCON	Number	RCON	Amount	
7. Number and amount currently outstanding of "Loans secured by farmland					
(including farm residential and other improvements)" reported in Schedule					
RC-C, Part I, item 1.b (sum of items 7.a through 7.c must be less than or					
equal to Schedule RC-C, Part I, item 1.b):					
a. With original amounts of \$100,000 or less	5578		5579		7.a.
b. With original amounts of more than \$100,000 through \$250,000	5580		5581		7.b.
c. With original amounts of more than \$250,000 through \$500,000	5582		5583		7.c.
8. Number and amount currently outstanding of "Loans to finance agricultural					
production and other loans to farmers" reported in Schedule RC-C, Part I,					
item 3 (sum of items 8.a through 8.c must be less than or equal to Schedule					
RC-C, Part I, item 3):					
a. With original amounts of \$100,000 or less	5584		5585		8.a.
b. With original amounts of more than \$100,000 through \$250,000	5586		5587		8.b.
c. With original amounts of more than \$250,000 through \$500,000	5588		5589		8.c.

,				
	RCON	Yes	No	
	6860			5.

Schedule RC-E—Deposit Liabilities

	Transaction Accounts			Nontransaction Accounts			
		(Column A)		(Column B)	(Column C)		
	To	otal Transaction		Memo: Total		Total	
	1	counts (Including	De	emand Deposits ¹	N	Iontransaction	
	-	Total Demand		(Included in		Accounts	
		Deposits)		Column A)	(In	cluding MMDAs)	
Dollar Amounts in Thousands	RCON	Amount	RCON	Amount	RCON	Amount	
Deposits of:							
1. Individuals, partnerships, and corporations	B549				B550		1.
2. U.S. Government	2202				2520		2.
3. States and political subdivisions in the U.S	2203				2530		3.
4. Commercial banks and other depository							
institutions in the U.S.	B551				B552		4.
5. Banks in foreign countries	2213				2236		5.
6. Foreign governments and official institutions							
(including foreign central banks)	2216				2377		6.
7. Total (sum of items 1 through 6) (sum of							
columns A and C must equal Schedule RC,							
item 13.a)	2215		2210		2385		7.

Memoranda

Dollar Amounts in Thousand	Is RCON	Amount	
1. Selected components of total deposits (i.e., sum of item 7, columns A and C):			
a. Total Individual Retirement Accounts (IRAs) and Keogh Plan accounts	6835		M.1.a.
b. Total brokered deposits	2365		M.1.b.
c. Brokered deposits of \$250,000 or less (fully insured brokered deposits) ²	HK05		M.1.c.
d. Maturity data for brokered deposits:			
(1) Brokered deposits of \$250,000 or less with a remaining maturity of one year or less			
(included in Memorandum item 1.c above)	HK06		M.1.d.(1)
(2) Not applicable			
(3) Brokered deposits of more than \$250,000 with a remaining maturity of one year or			
less (included in Memorandum item 1.b above)	K220		M.1.d.(3)
e. Preferred deposits (uninsured deposits of states and political subdivisions in the U.S.			
reported in item 3 above which are secured or collateralized as required under state law)			
(to be completed for the December report only)	5590		M.1.e.
f. Estimated amount of deposits obtained through the use of deposit listing services			
that are not brokered deposits	K223		M.1. f.
g. Total reciprocal deposits (as of the report date)	JH83		M.1.g.

^{1.} Includes interest-bearing and noninterest-bearing demand deposits.

2. The dollar amount used as the basis for reporting in Memorandum item 1.c reflects the deposit insurance limit in effect on the report date.

Memoranda—Continued

Dollar Amounts in Thousands	RCON	Amount
2. Components of total nontransaction accounts		
(sum of Memorandum items 2.a through 2.d must equal item 7, column C above):		
a. Savings deposits:		
(1) Money market deposit accounts (MMDAs)	6810	M.2.a.(1
(2) Other savings deposits (excludes MMDAs)	0352	M.2.a.(2
b. Total time deposits of less than \$100,000	6648	M.2.b.
c. Total time deposits of \$100,000 through \$250,000	J473	M.2.c.
d. Total time deposits of more than \$250,000	J474	M.2.d.
e. Individual Retirement Accounts (IRAs) and Keogh Plan accounts of \$100,000 or more		
included in Memorandum items 2.c and 2.d above	F233	M.2.e.
3. Maturity and repricing data for time deposits of \$250,000 or less:		
a. Time deposits of \$250,000 or less with a remaining maturity or next repricing date of: ^{1, 2}		
(1) Three months or less	HK07	M.3.a.(1
(2) Over three months through 12 months	HK08	M.3.a.(2
(3) Over one year through three years	HK09	M.3.a.(3
(4) Over three years	HK10	M.3.a.(4
b. Time deposits of \$250,000 or less with a REMAINING MATURITY of one year or less		
(included in Memorandum items 3.a.(1) and 3.a.(2) above) ³	HK11	M.3.b.
4. Maturity and repricing data for time deposits of more than \$250,000:		
a. Time deposits of more than \$250,000 with a remaining maturity or next repricing date of: ^{1, 4}		
(1) Three months or less	HK12	M.4.a.(1
(2) Over three months through 12 months	HK13	M.4.a.(2
(3) Over one year through three years	HK14	M.4.a.(3
(4) Over three years		M.4.a.(4
b. Time deposits of more than \$250,000 with a REMAINING MATURITY of one year or less		
(included in Memorandum items 4.a.(1) and 4.a.(2) above) ³	K222	M.4.b.

5. Does your institution offer one or more consumer deposit account products, i.e., transaction	n
account or nontransaction savings account deposit products intended primarily for	RCON
individuals for personal, household, or family use?	P752

RCON	Yes	No	
P752			M.5.

1. Report fixed-rate time deposits by remaining maturity and floating rate time deposits by next repricing date.

2. Sum of Memorandum items 3.a.(1) through 3.a.(4) must equal Schedule RC-E, sum of Memorandum items 2.b and 2.c.

3. Report both fixed-and floating-rate time deposits by remaining maturity. Exclude floating-rate time deposits with a next repricing date of one year or less that have a remaining maturity of over one year.

4. Sum of Memorandum items 4.a.(1) through 4.a.(4) must equal Schedule RC-E, Memorandum item 2.d.

Schedule RC-F—Other Assets¹

Dolla	r Amounts in Thousands	RCON	Amount	7
1. Accrued interest receivable ²	B556		1.	
2. Net deferred tax assets ³		2148		2.
3. Interest-only strips receivable (not in the form of a security) ⁴		HT80		3.
4. Equity investments without readily determinable fair values ⁵				4.
5. Life insurance assets:				1
a. General account life insurance assets		K201		5.a
b. Separate account life insurance assets		K202		5.b
c. Hybrid account life insurance assets		K270		5.c.
Items 6.a through 6.j are to be completed semiannually in the June and Decem 6. All other assets (itemize and describe amounts greater than \$100,000 that exceed 25 percent a. Prepaid expenses	nt of this item) 2166 1578 C010 J448 FT33 FT34	2168		6. 6.a. 6.b. 6.c. 6.d. 6.e. 6.f. 6.g. 6.h. 6.j.
. TEXT 3551	3551			6. j.
7. Total (sum of items 1 through 6) (must equal Schedule RC, item 11)		2160		7.

Institutions that have adopted ASU 2016-13 should report asset amounts in Schedule RC-F net of any applicable allowance for credit losses.
 Include accrued interest receivable on loans, leases, debt securities, and other interest-bearing assets. Exclude accrued interest receivable on interest-bearing assets that is reported elsewhere on the balance sheet.

3. See discussion of deferred income taxes in Glossary entry on "income taxes."

- 4. Report interest-only strips receivable in the form of a security as available-for-sale securities in Schedule RC, item 2.b, or as trading assets in Schedule RC, item 5, as appropriate.
- 5. Include Federal Reserve stock, Federal Home Loan Bank stock, and bankers' bank stock.

Schedule RC-G—Other Liabilities	ar Amounts in Thousands	RCON	Amount]
1. a. Interest accrued and unpaid on deposits ¹		3645		1.a.
b. Other expenses accrued and unpaid (includes accrued income taxes par		3646		1.b.
2. Net deferred tax liabilities ²	,	3049		2.
3. Allowance for credit losses on off-balance-sheet credit exposures ³		B557		3.
Items 4.a through 4.g are to be completed semiannually in the June and Dece	ember reports only.			
4. All other liabilities				
(itemize and describe amounts greater than \$100,000 that exceed 25 perce	nt <u>of this item)</u>	2938		4.
a. Accounts payable	. 3066			4.a.
b. Deferred compensation liabilities	C011			4.b.
c. Dividends declared but not yet payable	2932			4.c.
d. Derivatives with a negative fair value held for purposes other than trading				4.d.
e. TEXT 3552	3552			4.e.
f. TEXT 3553	3553			4. f.
g. TEXT 3554	3554			4.g.
5. Total (sum of items 1 through 4) (must equal Schedule RC, item 20)		2930		5.

^{1.} For savings banks, include "dividends" accrued and unpaid on deposits.

^{2.} See discussion of deferred income taxes in Glossary entry on "income taxes."

^{3.} Institutions that have adopted ASU 2016-13 should report in item 3 the allowance for credit losses on those off-balance sheet credit exposures that fall within the scope of the standard.

Schedule RC-K—Quarterly Averages¹

Dollar Amounts in Thousands	RCON	Amount	
Assets			
1. Interest-bearing balances due from depository institutions	3381		1.
2. U.S. Treasury securities and U.S. Government agency obligations ²			
(excluding mortgage-backed securities)	B558		2.
3. Mortgage-backed securities ²	B559		3.
4. All other debt securities ² and equity securities with readily determinable fair values not held			
for trading ³	B560		4.
5. Federal funds sold and securities purchased under agreements to resell	3365		5.
6. Loans:			
a. Total loans	3360		6.a.
b. Loans secured by real estate:			
(1) Loans secured by 1–4 family residential properties	3465		6.b.(1)
(2) All other loans secured by real estate	3466		6.b.(2)
c. Commercial and industrial loans	3387		6.c.
d. Loans to individuals for household, family, and other personal expenditures:			
(1) Credit cards	B561		6.d.(1)
(2) Other (includes revolving credit plans other than credit cards, automobile loans,			
and other consumer loans)	B562		6.d.(2)
7. Not applicable			
8. Lease financing receivables (net of unearned income)	3484		8.
9. Total assets ⁴	3368		9.
11190.			
Liabilities			
10. Interest-bearing transaction accounts (interest-bearing demand deposits, NOW accounts,	3485		10
ATS accounts, and telephone and preauthorized transfer accounts)	3485		10.
11. Nontransaction accounts:	D562		44 -
a. Savings deposits (includes MMDAs)			11.a.
b. Time deposits of \$250,000 or less	HK16		11.b.
c. Time deposits of more than \$250,000	HK17		11.c.
12. Federal funds purchased and securities sold under agreements to repurchase	3353		12.
13. To be completed by banks with \$100 million or more in total assets: ⁵			
Other borrowed money	2255		40
(includes mortgage indebtedness and obligations under capitalized leases)	3355		13.

1. For all items, banks have the option of reporting either (1) an average of DAILY figures for the quarter, or (2) an average of WEEKLY figures (i.e., the Wednesday of each week of the quarter).

2. Quarterly averages for all debt securities should be based on amortized cost.

- 3. For institutions that have adopted ASU 2016-01, which includes provisions governing the accounting for investments in equity securities, quarterly averages for equity securities with readily determinable fair values should be based on fair value. For institutions that have not adopted ASU 2016-01, quarterly averages for equity securities with readily determinable fair values should be based on historical cost.
- 4. The quarterly average for total assets should reflect securities not held for trading as follows:

a) Debt securities at amortized cost.

b) For institutions that have adopted ASU 2016-01, equity securities with readily determinable fair values at fair value. For institutions that have *not* adopted ASU 2016-01, equity securities with readily determinable fair values at the lower of cost or fair value.

5. The \$100 million asset-size test is based on the total assets reported on the June 30, 2018, Report of Condition.

c) For institutions that have adopted ASU 2016-01, equity investments without readily determinable fair values, their balance sheet carrying values (i.e., fair value or, if elected, cost minus impairment, if any, plus or minus changes resulting from observable price changes). For institutions that have *not* adopted ASU 2016-01, equity investments without readily determinable fair values at historical cost.

Schedule RC-K—Quarterly Averages¹—Continued

Memorandum

Dollar Amounts in Thousands	RCON	Amount	
Memorandum item 1 is to be completed by: ²			
 banks with \$300 million or more in total assets, and 			
 banks with less than \$300 million in total assets that have loans to finance agricultural production and other loans to farmers (Schedule RC-C, Part 1, item 3) exceeding 5 percent of total loans. 			
1. Loans to finance agricultural production and other loans to farmers	3386		M. [•]

^{1.} For all items, banks have the option of reporting either (1) an average of *DAILY* figures for the quarter, or (2) an average of *WEEKLY* figures (i.e., the Wednesday of each week of the quarter).

^{2.} The \$300 million asset-size test and the 5 percent of total loans test are based on the total assets and total loans reported on the *June 30*, 2018, Report of Condition.

Schedule RC-L—Off-Balance-Sheet Items

Please read carefully the instructions for the preparation of Schedule RC-L. Some of the amounts reported in Schedule RC-L are regarded as volume indicators and not necessarily as measures of risk.

Dolla	r Amounts in Thous	ands RCON Amount	,
1. Unused commitments:			
a. Revolving, open-end lines secured by 1–4 family residential properties, e.g., home equity lines		es 3814	1.a.
b. Credit card lines		1.b.	
c. Commitments to fund commercial real estate, construction, and land	d development loans	s:	
(1) Secured by real estate:			
(a) 1–4 family residential construction loan commitments		F164	1.c.(1
(b) Commercial real estate, other construction loan, and land de			
commitments			1.c.(1
(2) NOT secured by real estate		6550	1.c.(2
d. Not applicable			
e. Other unused commitments:		1457	
(1) Commercial and industrial loans			1.e.(*
(2) All attacks and a constitutions			1.e.(2
(3) All other unused commitments			1.e.(3
2. Financial standby letters of credit			2.
 Performance standby letters of credit			3.
5. Not applicable			4.
6. Securities lent and borrowed:			
 a. Securities lent (including customers' securities lent where the customer 	is indomnified again	et	
loss by the reporting bank)			6.a.
b. Securities borrowed.			6.b.
7. and 8. Not applicable			0.5.
 December reports only. 9. All other off-balance-sheet liabilities (exclude derivatives) (itemize and d component of this item over 25 percent of Schedule RC, item 27.a, "Tota a. and b. Not applicable 		I") <u>3430</u>	9.
c. Standby letters of credit issued by another party			
(e.g., a Federal Home Loan Bank) on the bank's behalf			9.c.
d. TEXT 3555	3555		9.d.
e. TEXT 3556	3556		9.e.
f. TEXT 3557	3557		9.f.
0. All other off-balance-sheet assets (exclude derivatives) (itemize and			
describe each component of this item over 25 percent of Schedule		5504	
RC, item 27.a, "Total bank equity capital"):		5591	10.
a. Not applicable	5500		101
b. TEXT	5592		10.b.
C. 5593	5593 5594		10.c.
U. 5594	5595		10.d.
e. 5595	0090		10.e.
tems 11.a and 11.b are to be completed semiannually in the June and De	ecember reports onl	у.	
1. Year-to-date merchant credit card sales volume:			
a. Sales for which the reporting bank is the acquiring bank			11.a.
b. Sales for which the reporting bank is the agent bank with risk		C224	11.b.

Schedule RC-M—Memoranda

Dollar Amounts in Thousands	RCON Amount	
1. Extensions of credit by the reporting bank to its executive officers, directors, principal		
shareholders, and their related interests as of the report date:		
a. Aggregate amount of all extensions of credit to all executive officers, directors, principal		
shareholders, and their related interests	6164	1.a.
b. Number of executive officers, directors, and principal shareholders to whom the		
amount of all extensions of credit by the reporting bank (including extensions of		
credit to related interests) equals or exceeds the lesser of \$500,000 or 5 Number		
percent of total capital as defined for this purpose in agency regulations 6165		1.b.
2. Intangible assets:		
a. Mortgage servicing assets	3164	2.a.
(1) Estimated fair value of mortgage servicing assets A590		2.a.(1)
b. Goodwill	3163	2.b.
c. All other intangible assets	JF76	2.c.
d. Total (sum of items 2.a, 2.b, and 2.c) (must equal Schedule RC, item 10)	2143	2.d.
3. Other real estate owned:		
a. Construction, land development, and other land	5508	3.a.
b. Farmland	5509	3.b.
c. 1–4 family residential properties	5510	3.c.
d. Multifamily (5 or more) residential properties	5511	3.d.
e. Nonfarm nonresidential properties	5512	3.e.
f. Total (sum of items 3.a through 3.e) (must equal Schedule RC, item 7)	2150	3.f.
4. Cost of equity securities with readily determinable fair values not held for trading		
(the fair value of which is reported in Schedule RC, item 2.c) ¹	JA29	4.
5. Other borrowed money:		
a. Federal Home Loan Bank advances:		
(1) Advances with a remaining maturity or next repricing date of: ²		
(a) One year or less	F055	5.a.(1)(a
(b) Over one year through three years	F056	5.a.(1)(b
(c) Over three years through five years	F057	5.a.(1)(c
(d) Over five years	F058	5.a.(1)(d
(2) Advances with a REMAINING MATURITY of one year or less		
(included in item 5.a.(1)(a) above) ³	2651	5.a.(2)
(3) Structured advances (included in items 5.a.(1)(a)–(d) above)	F059	5.a.(3)
b. Other borrowings:		()
(1) Other borrowings with a remaining maturity or next repricing date of:4		
(a) One year or less	F060	5.b.(1)(a
(b) Over one year through three years	F061	5.b.(1)(b
(c) Over three years through five years	F062	5.b.(1)(c
(d) Over five years	F063	5.b.(1)(d
(2) Other borrowings with a REMAINING MATURITY of one year or less		()(-
(included in item 5.b.(1)(a) above) ⁵	B571	5.b.(2)
c. Total		~ /
(sum of items 5.a.(1)(a)–(d) and items 5.b.(1)(a)–(d)) (must equal Schedule RC, item 16)	3190	5.c.

1. Item 4 is to be completed only by insured state banks that have adopted ASU 2016-01, which includes provisions governing the accounting for investments in equity securities, and have been approved by the FDIC to hold grandfathered equity investments. See instructions for further detail on ASU 2016-01.

2. Report fixed-rate advances by remaining maturity and floating-rate advances by next repricing date.

4. Report fixed-rate other borrowings by remaining maturity and floating-rate other borrowings by next repricing date.

5. Report both fixed- and floating-rate other borrowings by remaining maturity. Exclude floating-rate other borrowings with a next repricing date of one year or less that have a remaining maturity of over one year.

^{3.} Report both fixed- and floating-rate advances by remaining maturity. Exclude floating-rate advances with a next repricing date of one year or less that have a remaining maturity of over one year.

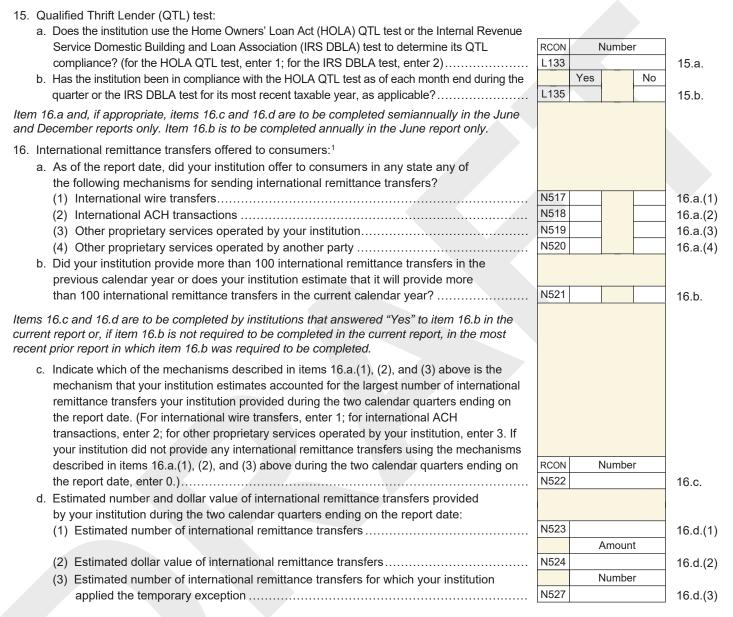
Items 6, 7, 9, 11, 12, 14.a, and 14.b are to be completed annually in the December report only.

Dollar Amounts in Thousand	ds RCON	Yes	No]
6. Does the reporting bank sell private label or third-party mutual funds and annuities?	B569			6.
				-
	RCON	Amou	int	
7. Assets under the reporting bank's management in proprietary mutual funds and annuities	B570			7.
8. Internet website addresses and physical office trade names:				
a. Uniform Resource Locator (URL) of the reporting institution's primary Internet website (h	ome page), if any		
(Example: www.examplebank.com):				
TEXT 4087 http://				8.a.
b. URLs of all other public-facing Internet websites that the reporting institution uses to acce	ept or soli	cit deposit	s from	
the public, if any (Example: www.examplebank.biz):1				
(1) TE01 NS28 http://				8.b.(1)
(2) $\frac{1502}{1000}$ http://				8.b.(2)
(3) 100 Http://				8.b.(3)
(4) http://				8.b.(4)
(5) http://				8.b.(5)
(6) $\frac{1000}{N528}$ http://				8.b.(6)
(7) $\frac{1007}{N528}$ http://				8.b.(7)
(8) TEO8 http://				8.b.(8)
(9) 1808 http://				8.b.(9)
(10) TE10 http://				8.b.(10)
c. Trade names other than the reporting institution's legal title used to identify one or more	of the inst	itution's pł	nysical	,
offices at which deposits are accepted or solicited from the public, if any:				
(1) TE01 N529				8.c.(1)
(2) TE02 N529				8.c.(2)
(3) TE03 N529				8.c.(3)
(4) TE04 N529				8.c.(4)
(5) TE05 N529				8.c.(5)
(6) TE06 N529				8.c.(6)
			_	1
9. Do any of the bank's Internet websites have transactional capability, i.e., allow the	RCON	Yes	No	-
bank's customers to execute transactions on their accounts through the website?	4088			9.
10. Secured liabilities:	T			1
a. Amount of "Federal funds purchased" that are secured	RCON	Amou	Int	
(included in Schedule RC, item 14.a)	F064			10.a.
b. Amount of "Other borrowings" that are secured	5005			
(included in Schedule RC-M, items 5.b.(1)(a)–(d))	F065			10.b.
	Deeu	N	NL.	1
11. Does the bank act as trustee or custodian for Individual Retirement Accounts, Health	RCON	Yes	No	
Savings Accounts, and other similar accounts?	G463			11.
12. Does the bank provide custody, safekeeping, or other services involving the acceptance	CARA			10
of orders for the sale or purchase of securities?	G464			12.
13. Not applicable	FRAN	Δ		-
14. Captive insurance and reinsurance subsidiaries:	RCON	Αποι	INT	
a. Total assets of captive insurance subsidiaries ²				14.a.
b. Total assets of captive reinsurance subsidiaries ²	K194			14.b.

^{1.} Report only highest level URLs (for example, report www.examplebank.biz, but do not also report www.examplebank.biz/checking). Report each top level domain name used (for example, report both www.examplebank.biz and www.examplebank.net).

^{2.} Report total assets before eliminating intercompany transactions between the consolidated insurance or reinsurance subsidiary and other offices or consolidated subsidiaries of the reporting bank.

Item 15 is to be completed by institutions that are required or have elected to be treated as a Qualified Thrift Lender.



1. Report information about international electronic transfers of funds offered to consumers in the United States that:

(a) are "remittance transfers" as defined by subpart B of Regulation E (12 CFR § 1005.30(e)), or

(b) would qualify as "remittance transfers" under subpart B of Regulation E (12 CFR § 1005.30(e)) but are excluded from that definition only because the provider is not providing those transfers in the normal course of its business. See 12 CFR § 1005.30(f).

For purposes of this item 16, such transfers are referred to as international remittance transfers.

Exclude transfers sent by your institution as a correspondent bank for other providers. With the exception of item 16.a.(4), report information only about transfers for which the reporting institution is the provider. For item 16.a.(4), report information about transfers for which another party is the provider, and the reporting institution is an agent or a similar type of business partner interacting with the consumers sending the international remittance transfers.

Schedule RC-N—Past Due and Nonaccrual Loans, Leases, and Other Assets

	(Column A) Past due 30 through 89 days and still accruing	(Column B) Past due 90 days or more and still accruing	(Column C) Nonaccrual	
Dollar Amounts in Thousands	RCON Amount	RCON Amount	RCON Amount	
1. Loans secured by real estate:				
a. Construction, land development, and other				
land loans:				_
(1) 1–4 family residential construction loans	F172	F174	F176	1.a.(1)
(2) Other construction loans and all land				
development and other land loans	F173	F175	F177	1.a.(2)
b. Secured by farmland	3493	3494	3495	1.b.
c. Secured by 1–4 family residential properties:				
Revolving, open-end loans secured by				
1–4 family residential properties and				
extended under lines of credit	5398	5399	5400	1.c.(1)
(2) Closed-end loans secured by 1–4 family				
residential properties:				
(a) Secured by first liens	C236	C237	C229	1.c.(2)(a
(b) Secured by junior liens	C238	C239	C230	1.c.(2)(b
d. Secured by multifamily (5 or more)				
residential properties	3499	3500	3501	1.d.
e. Secured by nonfarm nonresidential				
properties:				
Loans secured by owner-occupied				
nonfarm nonresidential properties	F178	F180	F182	1.e.(1)
(2) Loans secured by other nonfarm				
nonresidential properties	F179	F181	F183	1.e.(2)
2. Loans to depository institutions and				
acceptances of other banks	B834	B835	B836	2.
3. Not applicable				
4. Commercial and industrial loans	1606	1607	1608	4.
5. Loans to individuals for household, family,				
and other personal expenditures:				
a. Credit cards	B575	B576	B577	5.a.
b. Automobile loans	K213	K214	K215	5.b.
c. Other (includes revolving credit plans other than credit cards and other				
consumer loans)	K216	K217	K218	5.c.
6. Not applicable				1
7. All other loans ¹	5459	5460	5461	7.
8. Lease financing receivables	1226	1227	1228	8.
9. Total loans and leases (sum of items 1				
through 8)	1406	1407	1403	9.
10. Debt securities and other assets (exclude				
other real estate owned and other				
repossessed assets)	3505	3506	3507	10.

^{1.} Includes past due and nonaccrual "Loans to finance agricultural production and other loans to farmers," "Obligations (other than securities and leases) of states and political subdivisions in the U.S.," and "Loans to nondepository financial institutions and other loans."

Amounts reported by loan and lease category in Schedule RC-N, items 1 through 8, include guaranteed and unguaranteed portions of past due and nonaccrual loans and leases. Report in item 11 below certain guaranteed loans and leases that have already been included in the amounts reported in items 1 through 8.

		(Column A) Past due 30 through 89 days and still accruing		(Column B) Past due 90 days or more and still accruing		(Column C) Nonaccrual	
Dollar Amounts in Thousands	RCON	Amount	RCON	Amount	RCON	Amount	
11. Loans and leases reported in items 1 through							
8 above that are wholly or partially							
guaranteed by the U.S. Government, excluding							
loans and leases covered by loss-sharing							
agreements with the FDIC	K036		K037		K038		11.
a. Guaranteed portion of loans and							
leases included in item 11 above,							
excluding rebooked "GNMA loans"	K039		K040		K041		11.a.
b. Rebooked "GNMA loans" that have							
been repurchased or are eligible for							
repurchase included in item 11 above	K042		K043		K044		11.b.

Memoranda		(Column A) Past due 0 through 89 days and still accruing		(Column B) Past due 90 days or more and still accruing		(Column C) Nonaccrual	
Dollar Amounts in Thousands	RCON	Amount	RCON	Amount	RCON	Amount	
1. Loans restructured in troubled debt restructurings included in Schedule RC-N, items 1 through 7, above (and not reported in Schedule RC C. Part I							
reported in Schedule RC-C, Part I, Memorandum item 1):							
 a. Construction, land development, and other land loans: (1) 1–4 family residential construction 							
loans	K105		K106		K107		I
(2) Other construction loans and all land							
development and other land loans	K108		K109		K110		I
b. Loans secured by 1–4 family residential							
properties	F661		F662		F663		ľ
c. Secured by multifamily (5 or more)							
residential properties	K111		K112		K113		Ν
 d. Secured by nonfarm nonresidential properties: (1) Loans secured by owner-occupied 							
nonfarm nonresidential properties	K114		K115		K116		Ν
(2) Loans secured by other nonfarm							
nonresidential properties	K117		K118		K119		Ν
e. Commercial and industrial loans	K257		K258		K259		Ν

Memoranda—Continued

	3	(Column A) Past due 0 through 89 days and still accruing	P	Column B) Past due 90 ays or more and still accruing		(Column C) Nonaccrual	
Dollar Amounts in Thousands	RCON	Amount	RCON	Amount	RCON	Amount	
1. f. All other loans (include loans to							
individuals for household, family, and							
other personal expenditures)	K126		K127		K128		M.1. f.
Itemize loan categories included in							
Memorandum item 1.f, above that exceed							
10 percent of total loans restructured in trou-							
bled debt restructurings that are past due 30							
days or more or in nonaccrual status (sum of							
Memorandum items 1.a through 1.f,							
columns A through C):							
(1) Loans secured by farmland	K130		K131		K132		M.1. f.(1)
(2) and (3) Not applicable							
(4) Loans to individuals for household							
family, and other personal expenditures:							
(a) Credit cards	K274		K275		K276		M.1. f.(4)(a)
(b) Automobile loans	K277		K278		K279		M.1. f.(4)(b)
(c) Other (includes revolving credit							
plans other than credit cards							
and other consumer loans)	K280		K281		K282		M.1. f.(4)(c)
Memorandum item 1.f.(5) is to be							
completed by:1							
 Banks with \$300 million or more in 							
total assets							
 Banks with less than \$300 million in 							
total assets that have loans to							
finance agricultural production and							
other loans to farmers (Schedule RC-C, Part I, item 3) exceeding 5							
percent of total loans							
(5) Loans to finance agricultural produc-	K138		K139		K140		
tion and other loans to farmers 1.g. Total loans restructured in troubled	K130		K139		K140		M.1. f.(5)
debt restructurings included in							
Schedule RC-N, items 1 through 7,							
above (sum of Memorandum items							
1.a.(1) through 1.f) ²	HK26		HK27		HK28		M.1.g.
2. Loans to finance commercial real estate,							5
construction, and land development activities							
(not secured by real estate) included in							
Schedule RC-N, items 4 and 7, above	6558		6559		6560		M.2.
3. Not applicable							

^{1.} The \$300 million asset-size test and the 5 percent of total loans test are based on the total assets and total loans reported on the *June 30, 2018*, Report of Condition.

^{2.} Exclude amounts reported in Memorandum items 1.f.(1) through 1.f.(5) when calculating the total in Memorandum item 1.g.

Memoranda—Continued

		(Column A) Past due 30 through 89 days and still accruing		(Column B) Past due 90 days or more and still accruing		(Column C) Nonaccrual	
Dollar Amounts in Thousands	RCON	Amount	RCON	Amount	RCON	Amount	
Memorandum item 4 is to be completed by:1							
 banks with \$300 million or more in total assets banks with less than \$300 million in total assets that have loans to finance agricultural production and other loans to farmers (Schedule RC-C, Part I, item 3) exceeding 5 percent of total loans: 							
 Loans to finance agricultural production and other loans to farmers (included in Schedule RC-N, item 7, above) 	1594		1597		1583		M.4.
Memorandum item 5 is to be completed semi- annually in the June and December reports only.							
5. Loans and leases held for sale (included in Schedule RC-N, items 1 through 8, above)	C240		C241		C226	7	M.5.

6. Not applicable

Memorandum items 7, 8, 9.a, and 9.b are to be completed se	miannually in the June and
December reports only.	

7. Additions to nonaccrual assets during the previous six months	C410	M.7.
8. Nonaccrual assets sold during the previous six months	C411	M.8.

RCON

Amount

	(Column A) Past due 30 through 89 days and still accruing		(Column B) Past due 90 days or more and still accruing			(Column C) Nonaccrual	
Dollar Amounts in Thousands	RCON	Amount	RCON	Amount	RCON	Amount	
 Purchased credit-impaired loans accounted for in accordance with FASB ASC 310-30 (former AICPA Statement of Position 03-3):² 							
a. Outstanding balance	L183		L184		L185		M.9.a.
b. Amount included in Schedule RC-N, items	1.400		1.107	[
1 through 7, above	L186		L187		L188		M.9.b.

^{1.} The \$300 million asset-size test and the 5 percent of total loans test are based on the total assets and total loans reported on the *June 30,* 2018, Report of Condition.

2. Memorandum items 9.a and 9.b should be completed only by institutions that have not yet adopted ASU 2016-13.

Schedule RC-O—Other Data for Deposit Insurance and FICO Assessments

All FDIC-insured depository institutions must complete Schedule RC-O each quarter on an "unconsolidated single FDIC certificate number basis," unless otherwise indicated (see instructions).

1. Total deposit liabilities before exclusions (gross) as defined in Section 3(I) of the Federal Deposit Insurance Act and FDIC regulations. F236 2. Total allowable exclusions, including interest accrued and unpaid on allowable exclusions. F237 3. Not applicable K652 4. Average consolidated total assets for the calendar quarter. K653 5. Average tangible equity for the calendar quarter K653 6. Holdings of long-term unsecured debt issued by other FDIC-insured depository institutions. K654 7. Unsecured "Other borrowings" with a remaining maturity of (sum of items 7. a through 7. d must be less than or equal to Schedule RC-M, items 5.b. (1)(a)–(d) minus item 10.b): G466 a. One year or less G466 b. Over one year through three years G466 c. Over three years through five years G466 d. Over five years G466 b. Over one year through three years G466 c. Over three years through five years G467 d. Over five years G467 a. Fully consolidated for a fully consolidated basis by all institutions that own another insured deposite (included in Schedule RC-E, Memorandum item 1.b) G468 ganker's bank deduction F236 No Merey are submode five years G470 c. Over three years					Т
Deposit Insurance Act and FDIC regulations F236 1 2. Total allowable exclusions, including interest accrued and unpaid on allowable exclusions F237 2 3. Not applicable K652 4 4. Averaging method used (for daily averaging, enter 1, for weekly averaging, enter 2) K653 4 5. Average tangible equity for the calendar quarter K653 4 6. Holdings of long-term unsecured debit issued by other FDIC-insured depository institutions K654 5 7. Unsecured "Other borrowings" with a remaining maturity of (sum of items 7. a through 7.d must be less than or equal to Schedule RC-M, items 5.b. (1)(a)–(d) minus item 10.b): a. One year or less. G465 7 a. Over five years G466 7 G467 7 G468 7 c. Over three years through five years G467 G468 7 G468 7 a. One year or less .d. mout equal Schedule RC, item 19): a. One year or less G470 6 b. Over one year through five years .d. diver equares through five years G471 6 c. Over three years through five years .d. diver equares through five years G470 6 a. One year or less .d. over five years .d. diver equares			RCON	Amount	-
2. Total allowable exclusions, including interest accrued and unpaid on allowable exclusions F237 2 3. Not applicable 4. Average consolidated total assets for the calendar quarter. K652 4 a. Averaging method used (for daily averaging, enter 1, for weekly averaging, enter 2) K653 Amount 5. Average tangible equity for the calendar quarter ¹ K654 4 6. Holdings of long-term unsecured debt issued by other FDIC-insured depository institutions K655 6 7. Unsecured "Other borrowings" with a remaining maturity of (sum of items 7, a through 7, d must be less than or equal to Schedule RC-M, items 5.b.(1)(a)–(d) minus item 10.b): G465 7 a. One year or less G466 7 7 c. Over three years through five years G466 7 c. Over three years through five years G467 7 d. Over five years G467 7 d. Over five years G471 8 b. Over one year through five years G471 8 d. Over five years G470 6 d. Over					4
3. Not applicable 4. Average consolidated total assets for the calendar quarter. K652 4 4. Average consolidated total assets for the calendar quarter. Number K652 4 5. Average tangible equity for the calendar quarter' K653 4 6. Holdings of long-term unsecured debt issued by other FDIC-Insured depository institutions. K655 6 7. Unsecured "Other borrowings" with a remaining maturity of (sum of items 7. a through 7.d must be less than or equal to Schedule RC-M, items 5.b.(1)(a)-(d) minus item 10.b): 6465 7 a. Over one year through five years. 6466 7 7 c. Over three years through five years. 6467 7 c. Over three years through five years. 6469 6477 a. One year or less. 64770 6469 6477 b. Over one year through five years. 6471 6469 6477 c. Over three years through five years. 6477 6477 6477 6477 a. One year or less. 64770 6469 6477 6469 6477 6469 6477 6469 6477 6477 6469 6477 6469 6477 6469 6477 6469 6477 6469 <td></td> <td></td> <td></td> <td></td> <td>1.</td>					1.
4. Average consolidated total assets for the calendar quarter. Number a. Averaging method used Number (for daily averaging, enter 1, for weekly averaging, enter 2) K652 5. Average tangible equity for the calendar quarter ¹ K653 6. Holdings of long-term unsecured debt issued by other FDIC-insured depository institutions. K653 7. Unsecured "Other borrowings" with a remaining maturity of (sum of items 7. a through 7.d must be less than or equal to Schedule RC-M, items 5.b.(1)(a)–(d) minus item 10.b): G465 a. One year or less G466 7 b. Over one year through three years G466 7 c. Over three years through five years G466 7 a. One year or less G466 7 s. Subordinated notes and debentures with a remaining maturity of (sum of items 8.a. through 8.d. must equal Schedule RC, Item 19): G466 G470 a. One year or less G467 G477 G468 G470 b. Over one year through three years G469 G470 G477 c. Over three years through five years G470 G477 G477 b. Over one year through three years G477 G469 G803 G477 d. Over five years Brokered reciprocal dep		n allowable exclusions	F237		2.
a. Averaging method used (for daily averaging, enter 1, for weekly averaging, enter 2)					4
In Notiging institution K653 K653 (for daily averaging, enter 1, for weekly averaging, enter 2) K653 Amount 5. Average tangible equity for the calendar quarter 1. K653 K655 K655 6. Holdings of long-term unsecured debt issued by other FDIC-insured depository institutions K654 K655 K655 7. Unsecured "Other borrowings" with a remaining maturity of (sum of items 7.a through 7.d must be less than or equal to Schedule RC-M, items 5.b. (1)(a)-(d) minus item 10.b): C466 7 a. One year or less C466 C466 7 b. Over one year through five years C466 C466 7 c. Over five years C467 C468 7 3. One year or less Bokered reciprocal deposits C469 C470 C469 6. Over five years through five years C471 C469 C471 C469 6. Over five years through five years C471 C472 C469 C472 C469 9. Reciprocal brokered deposits Institutions that own another insured deposits L190 S S S S S S S S S S S S S S	-		K652		4.
5. Average tangible equity for the calendar quarter1					
5. Average tangible equity for the calendar quarter ¹ K654 6. Holdings of long-term unsecured debt issued by other FDIC-insured depository institutions K654 7. Unsecured "Other borrowings" with a remaining maturity of (sum of items 7.a through 7.d must be less than or equal to Schedule RC-M, items 5.b.(1)(a)-(d) minus item 10.b): G465 a. One year or less G466 b. Over one year through three years G467 c. Over five years G468 a. One year or less G468 b. Over one year through three years G468 c. Over five years G468 a. One year or less G468 b. Over one year through three years G468 c. Over five years G469 a. One year or less G469 b. Over one year through three years G470 c. Over three years through three years G471 d. Over five years G472 g. Reeiprecal brokered deposite G472 g. Reeiprecal brokered deposite G472 g. Reeiprecal brokered deposite G470 g. Banker's bank certification: L190 Does the reporting institution meet both the statutory definition of a banker's bank and the business conduct test set forth in FDIC regulat	(for daily averaging, enter 1, for weekly averaging, enter 2)	K653	_		4.8
6. Holdings of long-term unsecured debt issued by other FDIC-insured depository institutions K655 7. Unsecured "Other borrowings" with a remaining maturity of (sum of items 7. a through 7. d must be less than or equal to Schedule RC-M, items 5.b. (1)(a)-(d) minus item 10.b): G465 7 a. One year or less G466 7 b. Over one year through three years G466 7 c. Over three years through three years G468 7 a. One year or less G468 7 b. Over one year through three years G468 7 c. Over three years through three years G468 7 a. One year or less G470 6 b. Over one year through three years G470 6 c. Over three years through three years G470 6 c. Over one year through three years G470 6 c. Over one year through three years G470 6 d. Over five years Brokered reciprocal deposits G472 6 9. Reciprocal brokered deposite (included in Schedule RC-E, Memorandum item 1.b) G803 9 6 Item 9.a is to be completed on a fully consolidated basis by all institutions that own another insured depository institution L190 6				Amount	
7. Unsecured "Other borrowings" with a remaining maturity of (sum of items 7. a through 7.d must be less than or equal to Schedule RC-M, items 5.b. (1)(a)–(d) minus item 10.b): a. One year or less G465 7 b. Over one year through three years G466 7 c. Over three years through five years G468 7 8. Subordinated notes and debentures with a remaining maturity of (sum of items 8.a. through 8.d. must equal Schedule RC, item 19): G469 G469 a. One year or less G469 G470 G469 b. Over one year through three years G470 G469 G471 c. Over five years Brokered reciprocal deposits G471 G603 G603 G603 9. Reciprocal brokered deposits Include on a fully consolidated basis by all institutions that own another insured depository institution. G603 <	5. Average tangible equity for the calendar quarter ¹	۲	K654		5.
less than or equal to Schedule RC-M, items 5.b.(1)(a)–(d) minus item 10.b): a. One year or less G465 7 b. Over one year through three years G466 7 c. Over three years through five years G466 7 d. Over five years G466 7 e. Over three years through five years G466 7 d. Over five years G466 7 s. Subordinated notes and debentures with a remaining maturity of (sum of items 8.a. through 8.d. must equal Schedule RC, item 19): G469 G469 a. One year or less G470 G469 G471 G469 b. Over one year through five years G471 G469 G471 G469 d. Over five years Brokered reciprocal deposits G471 G603 <	6. Holdings of long-term unsecured debt issued by other FDIC-insure	d depository institutions	K655		6.
less than or equal to Schedule RC-M, items 5.b.(1)(a)–(d) minus item 10.b): a. One year or less G465 7 b. Over one year through three years G466 7 c. Over three years through five years G466 7 d. Over five years G466 7 e. Over three years through five years G466 7 d. Over five years G466 7 s. Subordinated notes and debentures with a remaining maturity of (sum of items 8.a. through 8.d. must equal Schedule RC, item 19): G469 G469 a. One year or less G470 G469 G471 G469 b. Over one year through five years G471 G469 G471 G469 d. Over five years Brokered reciprocal deposits G471 G603 <	7. Unsecured "Other borrowings" with a remaining maturity of (sum of	items 7.a through 7.d must be			
a. One year or less G465 7 b. Over one year through three years G466 7 c. Over five years through five years G467 7 d. Over five years through three years G467 7 a. One year or less G468 7 a. One year or less G469 7 b. Over one year through three years G469 7 c. Over three years through three years G470 6 c. Over three years through five years G470 6 c. Over three years through three years G471 6 d. Over five years Barkerd reciprocal deposits G472 6 9. Reciprocal brokered deposits G472 6 6 9. Reciprocal brokered deposits G472 6 6 10. Banker's bank certification: Ga803 G G 6 Does the reporting institution meet both the statutory definition of a banker's bank and the business conduct test set forth in FDIC regulations? K656 10 If the answer to item 10 is "YES," complete items 10.a and 10.b. Amount K657 10 I1. Custodial bank certification: No K658 <td< td=""><td></td><td>-</td><td></td><td></td><td></td></td<>		-			
b. Over one year through three years G466 7 c. Over three years through five years G467 7 d. Over five years G468 7 8. Subordinated notes and debentures with a remaining maturity of (sum of items 8.a. through 8.d. must equal Schedule RC, item 19): G469 6 a. One year or less G470 6 6 b. Over one year through five years G470 6 c. Over three years through five years G471 6 d. Over five years G471 6 d. Over five years G472 6 g. Reciprocal brokered deposits L190 G803 G 10. Banker's bank certification: Does the reporting institution meet both the statutory definition of a banker's bank and the business conduct test set forth in FDIC regulations? L190 G If the answer to item 10 is "YES," complete items 10.a and 10.b. Amount K657 10 h. Banker's bank deduction M K659 11 11 If the an			G465		7.8
c. Over three years through five years G467 7 d. Over five years G468 7 8. Subordinated notes and debentures with a remaining maturity of (sum of items 8.a. through 8.d. must equal Schedule RC, item 19): G469 6 a. One year or less G469 G470 8 b. Over one year through five years G470 8 8 c. Over three years through five years G471 8 8 d. Over five years G472 8 8 g. Reciprocal brokered deposits G472 8 8 g. Reciprocal brokered deposits G472 8 8 g. Reciprocal brokered deposits G803 6 6 item 9.a is to be completed on a fully consolidated basis by all institutions that own another insured depository institution. G803 6 a. Fully consolidated reciprocal brokered deposits. L190 9 8 for the answer to item 10 is "YES," complete items 10.a and 10.b. K656 10 a. Banker's bank deduction K657 10 b. Banker's bank deduction limit 11 K659 11 11. Custodial bank certification: Yes No	,	H H H H H H H H H H H H H H H H H H H	G466		7.1
d. Over five years G468 7 8. Subordinated notes and debentures with a remaining maturity of (sum of items 8.a. through 8.d. must equal Schedule RC, item 19): G469 6 a. One year or less G469 G470 6 b. Over one year through three years G470 6 c. Over three years through five years G471 6 d. Over five years G471 6 d. Over five years G472 6 9. Reciprocal brokered deposits G472 6 9. Reciprocal brokered deposits G403 6 10. Banker's bank certification: Cost on the statutory definition of a banker's bank and the business L190 9 10. Banker's bank deduction In FDIC regulations? K656 10 11. Custodial bank certification: Amount K658 10 11. Custodial bank certification: Yes No K659 11 11. ft he answer to item 11 is "YES," complete items 11.a and 11.b.² Amount K660 11			G467		7.0
8. Subordinated notes and debentures with a remaining maturity of (sum of items 8.a. through 8.d. must equal Schedule RC, item 19): G469 ga a. One year or less G470 G469 ga b. Over one year through three years G470 ga ga c. Over three years through five years G471 ga ga d. Over five years Brokered reciprocal deposits Ga71 ga 9. Reciprocal brokered deposits (included in Schedule RC-E, Memorandum item 1.b) Ga33 ga 11. Em 9.a is to be completed on a fully consolidated basis by all institutions that own another insured depository institution. ga ga a. Fully consolidated reciprocal brokered deposits L190 ga ga 10. Banker's bank certification: Does the reporting institution meet both the statutory definition of a banker's bank and the business conduct test set forth in FDIC regulations? K656 100 11. Custodial bank deduction limit Mo K657 100 11. Custodial bank certification: Yes No K659 111 11 ft the answer to item 11 is "YES," complete items 11.a and 11.b.² Amount K660 111 11 Amount K660 111 Ga 11			G468		7.0
(sum of items 8.a. through 8.d. must equal Schedule RC, item 19): a. One year or less G469 a. a. One year or less G470 Second Schedule RC- G470 Second Schedule RC- c. Over three years through three years G471 G469 Second Schedule RC- Schedule		F			
a. One year or less G469 G469 b. Over one year through three years G470 G470 c. Over three years through five years G471 G472 d. Over five years G472 G472 g. Reciprocal brokered deposits G472 G803 g. Reciprocal brokered deposits G472 G803 g. Reciprocal brokered deposits G803 G803 g. Reciprocal brokered deposits G803 G803 g. Fully consolidated reciprocal brokered deposits L190 G803 g. Seconduct test set forth in FDIC regulations? K656 100 g. ft the answer to item 10 is "YES," complete items 10.a and 10.b. Amount K657 g. Custodial bank certification: Does the reporting institution meet the definition of a custodial bank set forth in FDIC regulations? Mo If the answer to item 11 is "YES," complete items 11.a and 11.b.2 Amount					
b. Over one year through three years G470 G c. Over three years through five years G471 G d. Over five years G471 G g. Brockpred deposits G472 G 9. Reciprecal brokered deposits G472 G 9. Reciprecal brokered deposits G G 10. Banker's bank certification: Does the reporting institution meet both the statutory definition of a banker's bank and the business conduct test set forth in FDIC regulations? K656 10 11. Custodial bank certification: Moonut K657 10 11. Custodial bank certification: Yes No K658 10 11. Custodial bank certification: Yes No K659 11 11. Custodial bank certification: Yes No K659 11 11 If the answer to item 11 is "YES," complete items 11.a and 11.b.² Amount K660 11 11 Moount K660 11 Moount K660	· · · · · · · · · · · · · · · · · · ·	C	G469		8.8
c. Over three years through five years G471 6 d. Over five years Brokered reciprocal deposits G472 6 9. Reciprocal brokered deposits G472 G803 G803 9. Banker's bank certification: L190 G G G 9. Banker's bank deduction Mo K656 10 G		\vdash			8.1
d. Over five years Brokered reciprocal deposits G472 G803 9. Reciprocal bookered deposits (included in Schedule RC-E, Memorandum item 1.b) G803 G803 1tem 9.a is to be completed on a fully consolidated basis by all institutions that own another insured depository institution. L190 G803 a. Fully consolidated feeiprocal brokered deposits L190 G803 G803 10. Banker's bank certification: Does the reporting institution meet both the statutory definition of a banker's bank and the business conduct test set forth in FDIC regulations? K656 100 If the answer to item 10 is "YES," complete items 10.a and 10.b. Amount K657 100 a. Banker's bank deduction limit Does the reporting institution meet the definition of a custodial bank set forth in FDIC regulations? Yes No K658 100 Mount K659 110 If the answer to item 11 is "YES," complete items 11.a and 11.b.2 Amount K660 111 If the answer to item 11 is "YES," complete items 11.a and 11.b.2 Amount K660 111		ΞΕ			8.0
9. Reciprocal brokered deposits (included in Schedule RC-E, Memorandum item 1.b) G803 9 Item 9.a is to be completed on a fully consolidated basis by all institutions that own another insured depository institution. a. Fully consolidated reciprocal brokered deposits 10 a. Fully consolidated reciprocal brokered deposits 11 190 9 10. Banker's bank certification: 10 bors the reporting institution meet both the statutory definition of a banker's bank and the business conduct test set forth in FDIC regulations? 10 If the answer to item 10 is "YES," complete items 10.a and 10.b. Amount 10 Banker's bank deduction K657 10 Does the reporting institution meet the definition of a custodial bank set forth in FDIC regulations? 11 If the answer to item 11 is "YES," complete items 11.a and 11.b.2 Amount a. Custodial bank deduction 11		——————————————————————————————————————			8.0
Item 9.a is to be completed on a fully consolidated basis by all institutions that own another insured depository institution. Image: Construction insured deposits. a. Fully consolidated reciprocal brokered deposits. Image: Construction insured deposits. Image: Construction insured deposits. 10. Banker's bank certification: Does the reporting institution meet both the statutory definition of a banker's bank and the business conduct test set forth in FDIC regulations? Image: Construction insured deposits. Image: Construction insured deposits. If the answer to item 10 is "YES," complete items 10.a and 10.b. Amount K657 10 I. Custodial bank certification: Image: Yes insured deposits. Image: Yes i					9.
depository institution. a. Fully consolidated reciprocal brokered deposits. L190 Second	9. Recipiocal biokereu deposits (included in Schedule RC-E, Memora		5005		9.
a. Fully consolidated reciprocal brokered deposits. L190 9 10. Banker's bank certification: Does the reporting institution meet both the statutory definition of a banker's bank and the business conduct test set forth in FDIC regulations? Yes No If the answer to item 10 is "YES," complete items 10.a and 10.b. Amount K657 10 a. Banker's bank deduction limit K657 10 11. Custodial bank certification: Yes No Does the reporting institution meet the definition of a custodial bank set forth in FDIC regulations? Yes 10 If the answer to item 11 is "YES," complete items 11.a and 11.b.2 Amount K660 11	Item 9.a is to be completed on a fully consolidated basis by all institut	ions that own another insured			
10. Banker's bank certification: Does the reporting institution meet both the statutory definition of a banker's bank and the business conduct test set forth in FDIC regulations? No If the answer to item 10 is "YES," complete items 10.a and 10.b. Amount K656 10 a. Banker's bank deduction K657 10 b. Banker's bank deduction limit K658 10 11. Custodial bank certification: Yes No Does the reporting institution meet the definition of a custodial bank set forth in FDIC regulations? Yes No If the answer to item 11 is "YES," complete items 11.a and 11.b.2 Amount K660 11	depository institution.				
10. Banker's bank certification: Does the reporting institution meet both the statutory definition of a banker's bank and the business conduct test set forth in FDIC regulations? No If the answer to item 10 is "YES," complete items 10.a and 10.b. Amount K656 10 a. Banker's bank deduction K657 10 b. Banker's bank deduction limit K658 10 11. Custodial bank certification: Yes No Does the reporting institution meet the definition of a custodial bank set forth in FDIC regulations? Yes No If the answer to item 11 is "YES," complete items 11.a and 11.b.2 Amount K660 11	a Fully consolidated reciprocal brokered deposits		190		9.8
Does the reporting institution meet both the statutory definition of a banker's bank and the business conduct test set forth in FDIC regulations? Yes No If the answer to item 10 is "YES," complete items 10.a and 10.b. Amount K657 10 a. Banker's bank deduction Banker's bank deduction limit K657 10 b. Banker's bank deduction limit K658 10 11. Custodial bank certification: Yes No If the answer to item 11 is "YES," complete items 11.a and 11.b.2 K650 11 a. Custodial bank deduction Items 11.a and 11.b.2 Items 11.a 11	•		_ 100		
conduct test set forth in FDIC regulations? K656 10 If the answer to item 10 is "YES," complete items 10.a and 10.b. Amount K657 10 a. Banker's bank deduction K658 10 b. Banker's bank deduction limit K658 10 11. Custodial bank certification: Yes No If the answer to item 11 is "YES," complete items 11.a and 11.b.2 K659 11 a. Custodial bank deduction 11.a and 11.b.2 Amount K660		anker's bank and the business	Г	Ves No	4
If the answer to item 10 is "YES," complete items 10.a and 10.b. Amount a. Banker's bank deduction K657 b. Banker's bank deduction limit K658 11. Custodial bank certification: Yes Does the reporting institution meet the definition of a custodial bank set forth in FDIC regulations? K659 If the answer to item 11 is "YES," complete items 11.a and 11.b.2 Amount a. Custodial bank deduction K660					10
a. Banker's bank deduction b. Banker's bank deduction limit 11. Custodial bank certification: Does the reporting institution meet the definition of a custodial bank set forth in FDIC regulations? If the answer to item 11 is "YES," complete items 11.a and 11.b. ² a. Custodial bank deduction		·····	1050		10.
b. Banker's bank deduction limit 11. Custodial bank certification: Does the reporting institution meet the definition of a custodial bank set forth in FDIC regulations? If the answer to item 11 is "YES," complete items 11.a and 11.b. ² a. Custodial bank deduction	If the answer to item 10 is "YES," complete items 10.a and 10.b.		Г	Amount	1
b. Banker's bank deduction limit K658 10 11. Custodial bank certification: Yes No Does the reporting institution meet the definition of a custodial bank set forth in FDIC regulations? Yes No If the answer to item 11 is "YES," complete items 11.a and 11.b.2 Amount K660 11	a. Banker's bank deduction	۲	K657		10.
11. Custodial bank certification: Yes No Does the reporting institution meet the definition of a custodial bank set forth in FDIC regulations? K659 11 If the answer to item 11 is "YES," complete items 11.a and 11.b.2 Amount K660 11 a. Custodial bank deduction K660 11			K658		10.1
Does the reporting institution meet the definition of a custodial bank set forth in FDIC regulations? Yes No If the answer to item 11 is "YES," complete items 11.a and 11.b.2 Amount K659 11 a. Custodial bank deduction K660 11					1
Does the reporting institution meet the definition of a custodial bank set forth in FDIC regulations? K659 11 If the answer to item 11 is "YES," complete items 11.a and 11.b.2 Amount K660 11 a. Custodial bank deduction K660 11			Γ	Yes No	1
If the answer to item 11 is "YES," complete items 11.a and 11.b.2 Amount A. Custodial bank deduction K660	Does the reporting institution meet the definition of a custodial bank	set forth in EDIC regulations?			11.
a. Custodial bank deduction 11	Does are reporting institution meet the definition of a custodial bally				1
a. Custodial bank deduction 11	If the answer to item 11 is "YES," complete items 11.a and 11.b. ²		Γ	Amount	1
	a. Custodial bank deduction	4	K660		11.
D CUSTODIAL DANK DEQUICTION IIMIT	b. Custodial bank deduction limit		K661		11.

^{1.} See instructions for averaging methods. For deposit insurance assessment purposes, tangible equity is defined as Tier 1 capital as set forth in the banking agencies' regulatory capital standards and reported in Schedule RC-R, Part I, item 26, except as described in the instructions.

^{2.} If the amount reported in item 11.b is zero, item 11.a may be left blank.

Memoranda

Dollar Amo	ounts in Thousands	RCON	Amount]
1. Total deposit liabilities of the bank, including related interest accrued and unp	paid, less			
allowable exclusions, including related interest accrued and unpaid (sum of N				
items 1.a.(1), 1.b.(1), 1.c.(1), and 1.d.(1) must equal Schedule RC-O, item 1	less item 2):			
a. Deposit accounts (excluding retirement accounts) of \$250,000 or less:1				
(1) Amount of deposit accounts (excluding retirement accounts) of \$250,00	00 <u>or less</u>	F049		M.1.a.(1)
(2) Number of deposit accounts (excluding retirement accounts)	Number			
of \$250,000 or less FC	050			M.1.a.(2)
b. Deposit accounts (excluding retirement accounts) of more than \$250,000:	1			
(1) Amount of deposit accounts (excluding retirement accounts) of more the	nan <u>\$250,000</u>	F051		M.1.b.(1)
(2) Number of deposit accounts (excluding retirement accounts)	Number			
of more than \$250,000 FC	052			M.1.b.(2)
c. Retirement deposit accounts of \$250,000 or less:1				
(1) Amount of retirement deposit accounts of \$250,000 or less	<u></u>	F045		M.1.c.(1)
	Number			
(2) <i>Number</i> of retirement deposit accounts of \$250,000 or less	046			M.1.c.(2)
d. Retirement deposit accounts of more than \$250,000:1				
(1) Amount of retirement deposit accounts of more than \$250,000.		F047		M.1.d.(1)
	Number	1047		WI. I.U.(I)
(2) Number of retirement deposit accounts of more than \$250,000	048	-		M 1 d (2)
	540			M.1.d.(2)
2. Not applicable	acconintion			
3. Has the reporting institution been consolidated with a parent bank or savings	association			
in that parent bank's or parent savings association's Call Report?	narant aquinga			
If so, report the legal title and FDIC Certificate Number of the parent bank or	parent savings	RCON	FDIC Cert, No.	
association:		A545		MO
A545		7,040		M.3.

1. The dollar amounts used as the basis for reporting in Memorandum items 1.a through 1.d reflect the deposit insurance limits in effect on the report date.

a. To be completed only by institutions that have adopted ASU 2016-13: Does your institution have a CECL transition election in effect as of the quarter-end report date? (enter "1" for Yes; enter "0" for No.)

0=No RCOA FFIEC 051 1=Yes JJ29 2.a. RC-28

Schedule RC-R—Regulatory Capital

Part I. Regulatory Capital Components and Ratios

Part I is to be completed on a consolidated basis.

	Dollar Amounts in Thousands	RCOA	Amount	
Со	mmon Equity Tier 1 Capital			
1.	Common stock plus related surplus, net of treasury stock and unearned employee			
	stock ownership plan (ESOP) shares	P742		1.
		RCON		
2.	Retained earnings ¹	KW00		2.
>	5	RCOA		1
3.	Accumulated other comprehensive income (AOCI)	B530		3.
0.] 0.
			0=No RCOA	
	a. AOCI opt-out election (enter "1" for Yes; enter "0" for No.)		1=Yes P838	3.a
				_
		RCOA	Amount	7
4	Common equity tier 1 minority interest includable in common equity tier 1 capital	P839		4.
	Common equity tier 1 capital before adjustments and deductions (sum of items 1 through 4)	P840		5.
				0.
	mmon Equity Tier 1 Capital: Adjustments and Deductions		1	-
	LESS: Goodwill net of associated deferred tax liabilities (DTLs)	P841		6.
7.	LESS: Intangible assets (other than goodwill and mortgage servicing assets (MSAs)), net of		1	-
	associated DTLs	P842		7.
8.	LESS: Deferred tax assets (DTAs) that arise from net operating loss and tax credit			
	carryforwards, net of any related valuation allowances and net of DTLs	P843		8.
9.	AOCI-related adjustments (if entered "1" for Yes in item 3.a, complete only items 9.a through			
	9.e; if entered "0" for No in item 3.a, complete only item 9.f):			
	a. LESS: Net unrealized gains (losses) on available-for-sale securities (if a gain, report as a			
	positive value; if a loss, report as a negative value) ²	P844		9.a.
	b. LESS: Net unrealized loss on available-for-sale preferred stock classified as an equity			
	security under GAAP and available-for-sale equity exposures (report loss as a positive value) ³	P845		9.b.
	c. LESS: Accumulated net gains (losses) on cash flow hedges (if a gain, report as a positive		-	
	value; if a loss, report as a negative value)	P846		9.c.
	d. LESS: Amounts recorded in AOCI attributed to defined benefit postretirement plans			1
	resulting from the initial and subsequent application of the relevant GAAP standards that			
	pertain to such plans (if a gain, report as a positive value; if a loss, report as a negative value)	P847		9.d.
	e. LESS: Net unrealized gains (losses) on held-to-maturity securities that are included in		1	
	AOCI (if a gain, report as a positive value; if a loss, report as a negative value)	P848		9.e.
	f. To be completed only by institutions that entered "0" for No in item 3.a:		1	
	LESS: Accumulated net gain (loss) on cash flow hedges included in AOCI, net of applicable			
	income taxes, that relates to the hedging of items that are not recognized at fair value on the			
	balance sheet (if a gain, report as a positive value; if a loss, report as a negative value)	P849		9.f.
10.	Other deductions from (additions to) common equity tier 1 capital before threshold-based deductions:		1	
	a. LESS: Unrealized net gain (loss) related to changes in the fair value of liabilities that are			
	due to changes in own credit risk (if a gain, report as a positive value; if a loss, report as			
	a negative value)	Q258		10.a.
	b. LESS: All other deductions from (additions to) common equity tier 1 capital before		1	10.0.
	threshold-based deductions	P850		10.b.
11	LESS: Non-significant investments in the capital of unconsolidated financial institutions in the		1	10.5
	form of common stock that exceed the 10 percent threshold for non-significant investments	P851		11.
12	Subtotal (item 5 minus items 6 through 11)	P852		12.
ι۷.		. 502	1	

1. Institutions that have adopted ASU 2016-13 and have elected to apply the CECL transition provision should include the applicable portion of the CECL transitional amount in this item.

2. Institutions that entered "1" for Yes in item 3.a and have adopted ASU 2016-01, which includes provisions governing the accounting for investments in equity securities, should report net unrealized gains (losses) on available-for-sale debt securities in item 9.a. Institutions that entered "1" for Yes in item 3.a and have not adopted ASU 2016-01 should report net unrealized gains (losses) on available-for-sale debt and equity securities in item 9.a.

3. Item 9.b is to be completed only by institutions that entered "1" for Yes in item 3.a and have not adopted ASU 2016-01. See instructions for further detail on ASU 2016-01.

Part I—Continued

Dollar Amounts in Thousands	RCOA Amount	7
13. LESS: Significant investments in the capital of unconsolidated financial institutions in the form		
of common stock, net of associated DTLs, that exceed the 10 percent common equity tier 1		
capital deduction threshold	P853	13.
14. LESS: MSAs, net of associated DTLs, that exceed the 10 percent common equity tier 1 capital		
deduction threshold	P854	14.
15. LESS: DTAs arising from temporary differences that could not be realized through net operating		
loss carrybacks, net of related valuation allowances and net of DTLs, that exceed the 10 percent		
common equity tier 1 capital deduction threshold	P855	15.
16. LESS: Amount of significant investments in the capital of unconsolidated financial institutions in		
the form of common stock, net of associated DTLs; MSAs, net of associated DTLs; and DTAs		
arising from temporary differences that could not be realized through net operating loss		
carrybacks, net of related valuation allowances and net of DTLs; that exceeds the 15 percent	>	_
common equity tier 1 capital deduction threshold	P856	16.
17. LESS: Deductions applied to common equity tier 1 capital due to insufficient amounts of		_
additional tier 1 capital and tier 2 capital to cover deductions	P857	17.
18. Total adjustments and deductions for common equity tier 1 capital (sum of items 13 through 17)	P858	18.
19. Common equity tier 1 capital (item 12 minus item 18)	P859	19.
Additional Tier 1 Capital		
20. Additional tier 1 capital instruments plus related surplus	P860	20.
21. Non-qualifying capital instruments subject to phase-out from additional tier 1 capital	P861	21.
22. Tier 1 minority interest not included in common equity tier 1 capital	P862	22.
23. Additional tier 1 capital before deductions (sum of items 20, 21, and 22)	P863	23.
24. LESS: Additional tier 1 capital deductions	P864	24.
25. Additional tier 1 capital (greater of item 23 minus item 24, or zero)	P865	25.
Tier 1 Capital		
26. Tier 1 capital (sum of items 19 and 25)	8274	26.
Tier 2 Capital		
27. Tier 2 capital instruments plus related surplus	P866	27.
28. Non-qualifying capital instruments subject to phase-out from tier 2 capital	P867	28.
29. Total capital minority interest that is not included in tier 1 capital	P868	29.
30. Allowance for loan and lease losses includable in tier 2 capital ^{1,2}	5310	30.
31. Unrealized gains on available-for-sale preferred stock classified as an equity security under		
GAAP and available-for-sale equity exposures includable in tier 2 capital ³	Q257	31.
32. Tier 2 capital before deductions (sum of items 27 through 31)	P870	32.
33. LESS: Tier 2 capital deductions	P872	33.
34. Tier 2 capital (greater of item 32 minus item 33, or zero)	5311	34.
Total Capital		
35. Total capital (sum of items 26 and 34)	3792	35.

1. Institutions that have adopted ASU 2016-13 should report the amount of adjusted allowances for credit losses (AACL), as defined in the regulatory capital rule, includable in tier 2 capital in item 30.

Institutions that have adopted ASU 2016-13 and have elected to apply the CECL transition provision should subtract the applicable portion of the AACL transitional amount from the AACL, as defined in the regulatory capital rule, before determining the amount of AACL includable in tier 2 capital. See instructions for further detail on the CECL transition provision.
 Item 31 is to be completed only by institutions that have not adopted ASU 2016-01, which includes provisions governing the accounting for institutions for further detail on the CECL transition provision.

investments in equity securities. See instructions for further detail on ASU 2016-01.

Part I—Continued

Dollar Amounts in Thousands	RCOA	Amount	7
Total Assets for the Leverage Ratio			
36. Average total consolidated assets ¹	KW03		36.
37. LESS: Deductions from common equity tier 1 capital and additional tier 1 capital (sum of	RCOA		
items 6, 7, 8, 10.b, 11, 13 through 17, and certain elements of item 24 - see instructions)	P875		37.
38. LESS: Other deductions from (additions to) assets for leverage ratio purposes	B596		38.
39. Total assets for the leverage ratio (item 36 minus items 37 and 38)	A224		39.
Total Risk-Weighted Assets			
40. Total risk-weighted assets (from Schedule RC-R, Part II, item 31)	A223		40.
Risk-Based Capital Ratios*	RCOA	Percentage	
41. Common equity tier 1 capital ratio (item 19 divided by item 40)	P793		41.
42. Tier 1 capital ratio (item 26 divided by item 40)	7206		42.
43. Total capital ratio (item 35 divided by item 40)	7205		43.
Leverage Capital Ratios*	RCOA	Percentage	7
44. Tier 1 leverage ratio (item 26 divided by item 39)	7204		44.
45. Not applicable			_
Capital Buffer*	RCOA	Percentage	7
46. Institution-specific capital conservation buffer necessary to avoid limitations on distributions and			
discretionary bonus payments	H311		46.
			_
	RCOA	Amount	
Institutions must complete items 47 and 48 if the amount in item 46 is less than or equal to the applicable minimum capital conservation buffer:			
47. Eligible retained income	H313		47.
48. Distributions and discretionary bonus payments during the quarter	++		48.
	L		

* Report each ratio and buffer as a percentage, rounded to four decimal places, e.g., 12.3456.

1. Institutions that have adopted ASU 2016-13 and have elected to apply the CECL transition provision should include the applicable portion of the CECL transitional amount in item 36.

FFIEC 051 Page 43 of 62 RC-31

Schedule RC-R—Continued

Part II. Risk-Weighted Assets

Institutions are required to assign a 100 percent risk weight to all assets not specifically assigned a risk weight under Subpart D of the federal banking agencies' regulatory capital rules¹ and not deducted from tier 1 or tier 2 capital.

	(Column A)	(Column B)	(Column C)	(Column D)	(Column E)	(Column F)	(Column G)	(Column H)	(Column I)	(Column J)]
	Totals From Schedule RC	Adjustments to Totals Reported in		,	А	llocation by Risk	-Weight Catego	ry		,	
		Column A	0%	2%	4%	10%	20%	50%	100%	150%	
Dollar Amounts in Thousands	Amount	Amount	Amount	Amount	Amount	Amount	Amount	Amount	Amount	Amount	1
Balance Sheet Asset											
Categories ² 1. Cash and balances											
	RCON D957	RCON S396	RCON D958	-			RCON D959	RCON S397	RCON D960	RCON S398	4
due from depository	INCON D337	10010 3390		-			INCOM De359			10010 3390	-
institutions 2. Securities:				-							1.
a. Held-to-maturity	RCON D961	RCON S399	RCON D962	RCON HJ74	RCON HJ75	-	RCON D963	RCON D964	RCON D965	RCON S400	4
securities ³	100112001		110011 2002			-		100112004			2.
b. Available-for-sale						-					
debt securities and											
equity securities with											
readily determinable											
fair values not held	RCON JA21	RCON S402	RCON D967	RCON HJ76	RCON HJ77		RCON D968	RCON D969	RCON D970	RCON S403	1
for trading						-					2.
3. Federal funds sold and											1 -
securities purchased under											
agreements to resell:	RCON D971	-	RCON D972				RCON D973	RCON S410	RCON D974	RCON S411	1
a. Federal funds sold		-									3.
b. Securities purchased				1							1
under agreements to	RCON H171	RCON H172									
resell											3.
4. Loans and leases held for											
sale:											
a. Residential mortgage	RCON S413	RCON S414	RCON H173]			RCON S415	RCON S416	RCON S417]	
exposures]]	4.8
b. High volatility											
commercial real estate	RCON S419	RCON S420	RCON H174				RCON H175	RCON H176	RCON H177	RCON S421	
exposures											4.1

^{1.} For national banks and federal savings associations, 12 CFR Part 3; for state member banks, 12 CFR Part 217; and for state nonmember banks and state savings associations 12 CFR Part 324.

^{2.} All securitization exposures held as on-balance sheet assets of the reporting institution are to be excluded from items 1 through 8 and are to be reported instead in item 9.

^{3.} Institutions that have adopted ASU 2016-13 and have reported held-to-maturity securities net of allowances for credit losses in item 2.a, column A, should report as a negative number in item 03/2019

^{2.}a, column B, those allowances for credit losses eligible for inclusion in tier 2 capital, which excludes allowances for credit losses on purchased credit-deteriorated assets.

Part II—Continued

	(Column K)	(Column L)	(Column M)	(Column N)	(Column O)	(Column P)	(Column Q)	(Column R)	(Column S)	l
			Allocation	by Risk-Weight	Category				of Other Risk- Approaches ¹	
	250% ²	300%	400%	600%	625%	937.5%	1250%	Exposure Amount	Risk-Weighted Asset Amount	
Dollar Amounts in Thousands	Amount	Amount	Amount	Amount	Amount	Amount	Amount	Amount	Amount	
Balance Sheet Asset										
Categories (continued)										
1. Cash and balances										
due from depository										
institutions										1.
2. Securities:										l l
a. Held-to-maturity										l l
securities										2.a
b. Available-for-sale										
debt securities and										
equity securities with										
readily determinable										l .
fair values not held	RCON H270	RCON S405		RCON S406				RCON H271	RCON H272	
for trading										2.b
3. Federal funds sold and										
securities purchased under										
agreements to resell:										i i
a. Federal funds sold										3.a
 b. Securities purchased 										i i
under agreements to										i i
resell										3.b
4. Loans and leases held for										
sale:										
a. Residential mortgage								RCON H273	RCON H274	
exposures										4.a
b. High volatility										
commercial real estate								RCON H275	RCON H276	
exposures										4.b.

^{1.} Includes, for example, investments in mutual funds/investment funds, exposures collateralized by securitization exposures or mutual funds, separate account bank-owned life insurance, and default fund contributions to central counterparties.

2. Column K - 250% risk weight currently is not applicable to institutions that file the FFIEC 051.

Part II—Continued

	(Column A)	(Column B)	(Column C)	(Column D)	(Column E)	(Column F)	(Column G)	(Column H)	(Column I)	(Column J)
	Totals From Schedule RC	Adjustments to Totals Reported in			A	llocation by Risk	-Weight Catego	ry		
		Column A	0%	2%	4%	10%	20%	50%	100%	150%
Dollar Amounts in Thousands	Amount	Amount	Amount	Amount	Amount	Amount	Amount	Amount	Amount	Amount
4. Loans and leases held for sale (continued):c. Exposures past due										
90 days or more or	RCON S423	RCON S424	RCON S425	RCON HJ78	RCON HJ79	-	RCON S426	RCON S427	RCON S428	RCON S429
on nonaccrual ¹										
d. All other	RCON S431	RCON S432	RCON S433	RCON HJ80	RCON HJ81		RCON S434	RCON S435	RCON S436	RCON S437
exposures										
. 5. Loans and leases										
held for investment: ²										
a. Residential mortgage	RCON S439	RCON S440	RCON H178				RCON S441	RCON S442	RCON S443	
exposures										-
. b. High volatility										
commercial real estate	RCON S445	RCON S446	RCON H179				RCON H180	RCON H181	RCON H182	RCON S447
exposures										
c. Exposures past due						-				
90 days or more or on	RCON S449	RCON S450	RCON S451	RCON HJ82	RCON HJ83		RCON S452	RCON S453	RCON S454	RCON S455
nonaccrual ³										
	RCON S457	RCON S458	RCON S459	RCON HJ84	RCON HJ85		RCON S460	RCON S461	RCON S462	RCON S463
d. All other exposures										
6. LESS: Allowance for loan	RCON 3123	RCON 3123								
and lease losses⁴										

^{1.} For loans and leases held for sale, exclude residential mortgage exposures, high volatility commercial real estate exposures, or sovereign exposures that are past due 90 days or more or on nonaccrual.

^{2.} Institutions that have adopted ASU 2016-13 should report as a positive number in column B of items 5.a through 5.d, as appropriate, any allowances for credit losses on purchased credit-deteriorated assets reported in column A of items 5.a through 5.d, as appropriate.

^{3.} For loans and leases held for investment, exclude residential mortgage exposures, high volatility commercial real estate exposures, or sovereign exposures that are past due 90 days or more or on nonaccrual.

^{4.} Institutions that have adopted ASU 2016-13 should report the allowance for credit losses on loans and leases in item 6, columns A and B.

Part II—Continued

	(Column K)	(Column L)	(Column M)	(Column N)	(Column O)	(Column P)	(Column Q)	(Column R)	(Column S)	
			Allocatior	by Risk-Weight	Category				of Other Risk- Approaches ¹	
	250%²	300%	400%	600%	625%	937.5%	1250%	Exposure Amount	Risk-Weighted Asset Amount	
Dollar Amounts in Thousands	Amount	Amount	Amount	Amount	Amount	Amount	Amount	Amount	Amount	
4. Loans and leases held for										
sale (continued):										
c. Exposures past due										
90 days or more or								RCON H277	RCON H278	
on nonaccrual ³										4.c.
d. All other								RCON H279	RCON H280	
exposures										4.d.
5. Loans and leases										
held for investment:										1
a. Residential mortgage								RCON H281	RCON H282	l
exposures										5.a
. b. High volatility										
commercial real estate								RCON H283	RCON H284	l
exposures										5.b.
c. Exposures past due										
90 days or more or on								RCON H285	RCON H286	
nonaccrual⁴										5.c.
								RCON H287	RCON H288	
d. All other exposures										5.d.
6. LESS: Allowance for loan										
and lease losses										6.

^{1.} Includes, for example, investments in mutual funds/investment funds, exposures collateralized by securitization exposures or mutual funds, separate account bank-owned life insurance, and default fund contributions to central counterparties.

2. Column K - 250% risk weight currently is not applicable to institutions that file the FFIEC 051.

^{3.} For loans and leases held for sale, exclude residential mortgage exposures, high volatility commercial real estate exposures, or sovereign exposures that are past due 90 days or more or on nonaccrual.

^{4.} For loans and lease held for investment, exclude residential mortgage exposures, high volatility commercial real estate exposures, or sovereign exposures that are past due 90 days or more or on nonaccrual.

Part II—Continued

	(Column A)	(Column B)	(Column C)	(Column D)	(Column E)	(Column F)	(Column G)	(Column H)	(Column I)	(Column J)
	Totals From Schedule RC	Adjustments to Totals Reported in			A	llocation by Risk	-Weight Catego	ry		
	No	Column A	0%	2%	4%	10%	20%	50%	100%	150%
Dollar Amounts in Thousands	Amount	Amount	Amount	Amount	Amount	Amount	Amount	Amount	Amount	Amount
	RCON D976	RCON S466	RCON D977	RCON HJ86	RCON HJ87		RCON D978	RCON D979	RCON D980	RCON S467
7. Trading assets										
J. J	RCON D981	RCON S469	RCON D982	RCON HJ88	RCON HJ89		RCON D983	RCON D984	RCON D985	RCON H185
8. All other assets ^{1,2,3}										
a. Separate account										
bank-owned life										
insurance										
b. Default fund										
contributions to central										
counterparties										

1. Includes premises and fixed assets; other real estate owned; investments in unconsolidated subsidiaries and associated companies; direct and indirect investments in real estate ventures; intangible assets; and other assets.

2. Institutions that have adopted ASU 2016-13 and have elected to apply the CECL transition provision should report as a positive number in item 8, column B, the applicable portion of the DTA transitional amount.

3. Institutions that have adopted ASU 2016-13 and have reported any assets net of allowances for credit losses in item 8, column A, should report as a negative number in item 8, column B, those allowances for credit losses on purchased credit-deteriorated assets.

7.

8.

8.a.

8.b.

Schedule RC-R—Continued

Part II—Continued

	(Column K)	(Column L)	(Column M)	(Column N)	(Column O)	(Column P)	(Column Q)	(Column R)	(Column S)	
			Allocation	n by Risk-Weight	Category			Application of Other Risk Weighting Approaches ¹		
	250%²	300%	400%	600%	625%	937.5%	1250%	Exposure Amount	Risk-Weighted Asset Amount	
Dollar Amounts in Thousands	Amount	Amount	Amount	Amount	Amount	Amount	Amount	Amount	Amount	
	RCON H289	RCON H186	RCON H290	RCON H187				RCON H291	RCON H292	
7. Trading assets										
C C	RCON H293	RCON H188	RCON S470	RCON S471				RCON H294	RCON H295	
8. All other assets ³										
a. Separate account										
bank-owned life								RCON H296	RCON H297	
insurance										
b. Default fund										
contributions to central								RCON H298	RCON H299	
counterparties										

1. Includes, for example, investments in mutual funds/investment funds, exposures collateralized by securitization exposures or mutual funds, separate account bank-owned life insurance, and default fund contributions to central counterparties.

2. Column K - 250% risk weight currently is not applicable to institutions that file the FFIEC 051.

3. Includes premises and fixed assets; other real estate owned; investments in unconsolidated subsidiaries and associated companies; direct and indirect investments in real estate ventures; intangible assets; and other assets.

Part II—Continued

	(Column A)		(Column Q)	(Column T)	(Column U)]
	Totals	Adjustments to Totals Reported in Column A	Allocation by Risk-Weight Category (Exposure Amount)	Amount by	eighted Asset Calculation dology	
			1250%	SSFA ¹	Gross-Up]
Dollar Amounts in Thousands	Amount	Amount	Amount	Amount	Amount]
Securitization Exposures: On- and Off-Balance Sheet						
9. On-balance sheet securitization exposures:	RCON S475	RCON S476	RCON S477	RCON S478	RCON S479	
a. Held-to-maturity securities ²						9.a
	RCON S480	RCON S481	RCON S482	RCON S483	RCON S484	
b. Available-for-sale securities						9.b
	RCON S485	RCON S486	RCON S487	RCON S488	RCON S489]
c. Trading assets						9.c.
	RCON S490	RCON S491	RCON S492	RCON S493	RCON S494]
d. All other on-balance sheet securitization exposures						9.d
	RCON S495	RCON S496	RCON S497	RCON S498	RCON S499]
10. Off-balance sheet securitization exposures						10.

	(Column A)	(Column B)	(Column C)	(Column D)	(Column E)	(Column F)	(Column G)	(Column H)	(Column I)	(Column J)
	Totals From Schedule RC	Adjustments to Totals Reported in			А	llocation by Risk	-Weight Catego	ry		
		Column A	0%	2%	4%	10%	20%	50%	100%	150%
Dollar Amounts in Thousands	Amount	Amount	Amount	Amount	Amount	Amount	Amount	Amount	Amount	Amount
11. Total balance sheet	RCON 2170	RCON S500	RCON D987	RCON HJ90	RCON HJ91		RCON D988	RCON D989	RCON D990	RCON S503
assets³										

11.

		(Column K)	(Column L)	(Column M)	(Column N)	(Column O)	(Column P)	(Column Q)	(Column R)
				Allocation	n by Risk-Weight	Category			Application of Other Risk- Weighting Approaches
		250% ⁴	300%	400%	600%	625%	937.5%	1250%	Exposure Amount
	Dollar Amounts in Thousands	Amount	Amount	Amount	Amount	Amount	Amount	Amount	Amount
11. Total balance sheet		RCON S504	RCON S505	RCON S506	RCON S507			RCON S510	RCON H300
assets ³									

1. Simplified Supervisory Formula Approach.

3. For each of columns A through R of item 11, report the sum of items 1 through 9. For item 11, the sum of columns B through R must equal column A. Item 11, column A, must equal Schedule RC, item 12.

4. Column K - 250% risk weight currently is not applicable to institutions that file the FFIEC 051.

^{2.} Institutions that have adopted ASU 2016-13 and have reported held-to-maturity securities net of allowances for credit losses in item 9.a, column A, should report as a negative number in item 9.a, column B, those allowances for credit losses on purchased credit-deteriorated assets.

Part II—Continued

	(Column A)		(Column B)	(Column C)	(Column D)	(Column E)	(Column F)	(Column G)	(Column H)	(Column I)	(Column J)
	Face, Notional, or Other Amount	CCF'	Credit Equivalent Amount ²			A	llocation by Risk	-Weight Catego	ry		
	, inouni		Amount	0%	2%	4%	10%	20%	50%	100%	150%
Dollar Amounts in Thousands	Amount		Amount	Amount	Amount	Amount	Amount	Amount	Amount	Amount	Amount
Derivatives, Off-Balance Sheet Items, and Other Items Subject to Risk Weighting (Excluding Securitization											
Exposures) ³											
12. Financial standby	RCON D991		RCON D992	RCON D993	RCON HJ92	RCON HJ93		RCON D994	RCON D995	RCON D996	RCON S511
letters of credit		1.0									
13. Performance standby											
letters of credit and		-									
transaction-related	RCON D997	0.5	RCON D998	RCON D999				RCON G603	RCON G604	RCON G605	RCON S512
contingent items		0.5									
14. Commercial and similar letters of credit with an original											
maturity of one year	RCON G606		RCON G607	RCON G608	RCON HJ94	RCON HJ95		RCON G609	RCON G610	RCON G611	RCON S513
or less		0.2									
15. Retained recourse on small business											
obligations sold	RCON G612		RCON G613	RCON G614				RCON G615	RCON G616	RCON G617	RCON S514
with recourse		1.0									

^{1.} Credit conversion factor.

^{2.} Column A multiplied by credit conversion factor. For each of items 12 through 21, the sum of columns C through J plus column R must equal column B.

^{3.} All derivatives and off-balance sheet items that are securitization exposures are to be excluded from items 12 through 21 and are to be reported instead in item 10.

Part II—Continued

	(Column A)	1	(Column B)	(Column C)	(Column D)	(Column E)	(Column F)	(Column G)	(Column H)	(Column I)	(Column J)
	Face, Notional, or Other Amount	CCF'	Credit Equivalent Amount ²			A	llocation by Risk	-Weight Catego	гу		
			, anount	0%	2%	4%	10%	20%	50%	100%	150%
Dollar Amounts in Thousands	Amount		Amount	Amount	Amount	Amount	Amount	Amount	Amount	Amount	Amount
16. Repo-style	RCON S515		RCON S516	RCON S517	RCON S518	RCON S519		RCON S520	RCON S521	RCON S522	RCON S523
transactions ³		1.0									
17. All other off-balance	RCON G618		RCON G619	RCON G620				RCON G621	RCON G622	RCON G623	RCON S524
sheet liabilities		1.0									
18. Unused commitments											
(exclude unused											
commitments to asset-											
backed commercial											
paper conduits):											
a. Original maturity of	RCON S525		RCON S526	RCON S527	RCON HJ96	RCON HJ97		RCON S528	RCON S529	RCON S530	RCON S531
one year or less		0.2									
b. Original maturity											
exceeding one	RCON G624		RCON G625	RCON G626	RCON HJ98	RCON HJ99		RCON G627	RCON G628	RCON G629	RCON S539
year		0.5									
9. Unconditionally											
cancelable	RCON S540		RCON S541								
commitments		0.0									
20. Over-the-counter			RCON S542	RCON S543	RCON HK00	RCON HK01	RCON S544	RCON S545	RCON S546	RCON S547	RCON S548
derivatives											
21. Centrally cleared			RCON S549	RCON S550	RCON S551	RCON S552		RCON S554	RCON S555	RCON S556	RCON S557
derivatives											
22. Unsettled transactions	RCON H191			RCON H193				RCON H194	RCON H195	RCON H196	RCON H197
(failed trades) ⁴											

1. Credit conversion factor.

2. For items 16 through 19, column A multiplied by credit conversion factor.

3. Includes securities purchased under agreements to resell (reverse repos), securities sold under agreements to repurchase (repos), securities borrowed, and securities lent.

4. For item 22, the sum of columns C through Q must equal column A.

Part II—Continued

	(Column O)	(Column P)	(Column Q)	(Column R)	(Column S)	
	Allocation	n by Risk-Weight	Category		of Other Risk- Approaches ¹	
	625%	937.5%	1250%	Credit Equivalent Amount	Risk-Weighted Asset Amount	
Dollar Amounts in Thousands	Amount	Amount	Amount	Amount	Amount	
16. Repo-style				RCON H301	RCON H302	
transactions ²	1					16.
17. All other off-balance	1	-			-	
sheet liabilities					-	17.
18. Unused commitments					-	
(exclude unused	1					
commitments to asset-	1					
backed commercial	1					
paper conduits):						4
a. Original maturity of	1			RCON H303	RCON H304	4
one year or less	1					18.a
b. Original maturity	1	-				4
exceeding one	1	-		RCON H307	RCON H308	
year						18.1
19. Unconditionally	1					
cancelable	1					10
commitments				RCON H309	RCON H310	19.
20. Over-the-counter	1			RCON H309	RCON H310	20
derivatives						20.
21. Centrally cleared						21.
derivatives	RCON H198	RCON H199	RCON H200	-		21.
22. Unsettled transactions		1000111139	1001011200	-		22.
(failed trades) ³	<u> </u>	I	1			ZZ.

^{1.} Includes, for example, exposures collateralized by securitization exposures or mutual funds.

^{2.} Includes securities purchased under agreements to resell (reverse repos), securities sold under agreements to repurchase (repos), securities borrowed, and securities lent.

^{3.} For item 22, the sum of columns C through Q must equal column A.

Part II—Continued

	(Column C)	(Column D)	(Column E)	(Column F)	(Column G)	(Column H)	(Column I)	(Column J)]
			A	llocation by Risk	-Weight Categor	у			
	0%	2%	4%	10%	20%	50%	100%	150%	
Dollar Amounts in Thousands	Amount	Amount	Amount	Amount	Amount	Amount	Amount	Amount	1
 23. Total assets, derivatives, off-balance sheet items, and other items subject to risk weighting by risk- weight category (for each of columns C through P, sum of items 11 through 22; for 									
column Q, sum of items	RCON G630	RCON S558	RCON S559	RCON S560	RCON G631	RCON G632	RCON G633	RCON S561	
10 through 22)									23
24. Risk-weight factor	X 0%	X 2%	X 4%	X 10%	X 20%	X 50%	X 100%	X 150%	24
25. Risk-weighted assets by risk-weight category (for each column, item 23									
multiplied by	RCON G634	RCON S569	RCON S570	RCON S571	RCON G635	RCON G636	RCON G637	RCON S572]
item 24)									25

Part II—Continued

	(Column K)	(Column L)	(Column M)	(Column N)	(Column O)	(Column P)	(Column Q)
			Allocation	by Risk-Weight	Category		
	250% ¹	300%	400%	600%	625%	937.5%	1250%
Dollar Amounts in Tho	usands Amount	Amount	Amount	Amount	Amount	Amount	Amount
 23. Total assets, derivatives, off-balance sheet items, and other items subject to risk weighting by risk- weight category (for each of columns C through P, sum of items 11 through 22; for 							
column Q, sum of items	RCON S562	RCON S563	RCON S564	RCON S565	RCON S566	RCON S567	RCON S568
 10 through 22) 24. Risk-weight factor 25. Risk-weighted assets by risk-weight 		X 300%	X 400%	X 600%	X 625%	X 937.5%	X 1250%
category (for each column, item 23 multiplied by item 24)	RCON S573	RCON S574	RCON S575	RCON S576	RCON S577	RCON S578	RCON S579

		Totals	
Dollar Amounts in Thousands	RCON	Amount	
26. Risk-weighted assets base for purposes of calculating the allowance for loan and lease losses 1.25 percent threshold ²	S580		26.
27. Standardized market-risk weighted assets (applicable only to banks that are covered by the market risk capital rules)	S581		27.
28. Risk-weighted assets before deductions for excess allowance for loan and lease losses and allocated transfer risk reserve ^{3,4}	B704		28.
29. LESS: Excess allowance for loan and lease losses ^{5,6}	A222		29.
30. LESS: Allocated transfer risk reserve	3128		30.
31. Total risk-weighted assets (item 28 minus items 29 and 30)	G641		31.

1. Column K - 250% risk weight currently is not applicable to institutions that file the FFIEC 051.

2. For institutions that have adopted ASU 2016-13, the risk-weighted assets base reported in item 26 is for purposes of calculating the adjusted allowances for credit losses (AACL) 1.25 percent threshold.

^{3.} Sum of items 2.b through 20, column S; items 9.a, 9.b, 9.c, 9.d, and 10, columns T and U; item 25, columns C through Q; and item 27 (if applicable).

^{4.} For institutions that have adopted ASU 2016-13, the risk-weighted assets reported in item 28 represents the amount of risk-weighted assets before deductions for excess AACL and allocated transfer risk reserve.

^{5.} Institutions that have adopted ASU 2016-13 should report the excess AACL.

^{6.} Institutions that have adopted ASU 2016-13 and have elected to apply the CECL transition provision should subtract the applicable portion of the AACL transitional amount from the AACL, as defined in the regulatory capital rule, before determining the amount of excess AACL.

Part II—Continued

Memoranda

					-			_
			D	ollar Amounts in Thou	usands F	RCON	Amount	
. Current credit exposure across all derivative contracts covered by the regulator	y capita	al rules			[0	G642		
			With	a remaining maturity of				
		(Column A) One year or less		(Column B) Over one year			lumn C) five years	
		One year or less		through five years		Over	live years	
Dollar Amounts in Thousands	RCON	Amount	RCON	Amount	RCON		Amount	
. Notional principal amounts of over-the-counter derivative contracts:								
a. Interest rate	S582		S583		S584			
b. Foreign exchange rate and gold	S585		S586		S587			
c. Credit (investment grade reference asset)	S588		S589		S590			
d. Credit (non-investment grade reference asset)	S591		S592		S593			
e. Equity	S594		S595	7	S596			
f. Precious metals (except gold)	S597		S598		S599			
g. Other	S600		S601		S602			
. Notional principal amounts of centrally cleared derivative contracts:								
a. Interest rate	S603		S604		S605			
b. Foreign exchange rate and gold	S606		S607		S608			

b. Foreign exchange rate and gold	S606	S607	S608	
c. Credit (investment grade reference asset)	S609	S610	S611	
d. Credit (non-investment grade reference asset)	S612	S613	S614	
e. Equity	S615	S616	S617	
f. Precious metals (except gold)	S618	S619	S620	
g. Other	S621	S622	S623	

4. Amount of allowances for credit losses on purchased credit-deteriorated assets1:	RCON	Amount	
a. Loans and leases held for investment	JJ30		M
b. Held-to-maturity debt securities	JJ31] N
c. Other financial assets measured at amortized cost	JJ32		N

1. Memorandum items 4.a through 4.c should be completed only by institutions that have adopted ASU 2016-13.

M.3.c. M.3.d. M.3.e. M.3.f. M.3.g.

Schedule RC-T—Fiduciary and Related Services

- 1. Does the institution have fiduciary powers? (If "NO," do not complete Schedule RC-T.).....
- 2. Does the institution exercise the fiduciary powers it has been granted?.....

If the answer to item 3 is "YES," complete the applicable items of Schedule RC-T, as follows:


Institutions with total fiduciary assets (item 10, sum of columns A and B) greater than \$250 million (as of the preceding December 31) or with gross fiduciary and related services income greater than 10 percent of revenue (net interest income plus noninterest income) for the preceding calendar year must complete:

- Items 4 through 22 and Memorandum item 3 quarterly,
- Items 23 through 26 annually with the December report, and
- Memorandum items 1, 2, and 4 annually with the December report.

Institutions with total fiduciary assets (item 10, sum of columns A and B) less than or equal to \$250 million (as of the preceding December 31) that do not meet the fiduciary income test for quarterly reporting must complete:

- Items 4 through 13 annually with the December report, and
- Memorandum items 1 through 3 annually with the December report.
- Institutions with total fiduciary assets greater than \$100 million but less than or equal to \$250 million (as of the preceding December 31) that do not meet the fiduciary income test for quarterly reporting must also complete Memorandum item 4 annually with the December report.

	(Column A) Managed Assets	(Column B) Non-Managed Assets	(Column C) Number of Managed Accounts	(Column D) Number of Non-Managed Accounts	
Dollar Amounts in Thousands	Amount	Amount	Number	Number	1
Fiduciary and Related Assets	RCON B868	RCON B869	RCON B870	RCON B871	
4. Personal trust and agency accounts					
5. Employee benefit and retirement-					
related trust and agency accounts:					
a. Employee benefit—defined	RCON B872	RCON B873	RCON B874	RCON B875	
contribution					
b. Employee benefit—defined	RCON B876	RCON B877	RCON B878	RCON B879	
benefit					
c. Other employee benefit and	RCON B880	RCON B881	RCON B882	RCON B883	
retirement-related accounts					
	RCON B884	RCON B885	RCON C001	RCON C002	
6. Corporate trust and agency accounts					
7. Investment management and	RCON B886	RCON J253	RCON B888	RCON J254	
investment advisory agency accounts					
8. Foundation and endowment trust and	RCON J255	RCON J256	RCON J257	RCON J258	
agency accounts					
	RCON B890	RCON B891	RCON B892	RCON B893	
9. Other fiduciary accounts					
10. Total fiduciary accounts	RCON B894	RCON B895	RCON B896	RCON B897	
(sum of items 4 through 9)					



	(Column A) Managed Assets	(Column B) Non-Managed Assets	(Column C) Number of Managed Accounts	(Column D) Number of Non-Managed Accounts	
Dollar Amounts in Thousands	Amount	Amount	Number	Number	
		RCON B898		RCON B899	
11. Custody and safekeeping accounts					11.
12. Not applicable					
13. Individual Retirement Accounts, Health					
Savings Accounts, and other similar ac-	RCON J259	RCON J260	RCON J261	RCON J262	
counts (included in items 5.c and 11)					13.

Dollar Amounts in Thousands	RIAD	Amount	7
Fiduciary and Related Services Income			
14. Personal trust and agency accounts	B904		14.
15. Employee benefit and retirement-related trust and agency accounts:			
a. Employee benefit—defined contribution	B905		15.a.
b. Employee benefit—defined benefit	B906		15.b.
c. Other employee benefit and retirement-related accounts	B907		15.c.
16. Corporate trust and agency accounts	A479		16.
17. Investment management and investment advisory agency accounts	J315		17.
18. Foundation and endowment trust and agency accounts	J316		18.
19. Other fiduciary accounts	A480		19.
20. Custody and safekeeping accounts	B909		20.
21. Other fiduciary and related services income	B910		21.
22. Total gross fiduciary and related services income (sum of items 14 through 21)			
(must equal Schedule RI, item 5.a)	4070		22.
23. Less: Expenses	C058		23.
24. Less: Net losses from fiduciary and related services	A488		24.
25. Plus: Intracompany income credits for fiduciary and related services	B911		25.
26. Net fiduciary and related services income	A491		26.

Memoranda	Agen	(Column A) rsonal Trust and cy and Investment agement Agency Accounts	and F	(Column B) nployee Benefit Retirement-Related ust and Agency Accounts	All	(Column C) Other Accounts	
Dollar Amounts in Thousands	RCON	Amount	RCON	Amount	RCON	Amount	
1. Managed assets held in fiduciary accounts:							
a. Noninterest-bearing deposits	J263		J264		J265		Μ
b. Interest-bearing deposits	J266		J267		J268		Μ
c. U.S. Treasury and U.S. Government							
agency obligations	J269		J270		J271		Μ
d. State, county, and municipal obligations	J272		J273		J274		Μ
e. Money market mutual funds	J275		J276		J277		Μ
f. Equity mutual funds	J278		J279		J280		Μ
g. Other mutual funds	J281		J282		J283		Μ
h. Common trust funds and collective							
investment funds	J284		J285		J286		Μ.
i. Other short-term obligations	J287		J288		J289		Μ
j. Other notes and bonds	J290		J291		J292		Μ
k. Investments in unregistered funds and							
private equity investments	J293		J294		J295		Μ

Memoranda—Continued

	Ager	(Column A) rsonal Trust and icy and Investment nagement Agency Accounts	and F	(Column B) mployee Benefit Retirement-Related rust and Agency Accounts	All	(Column C) Other Accounts	
Dollar Amounts in Thousands	RCON	Amount	RCON	Amount	RCON	Amount	
1. I. Other common and preferred stocks	J296		J297		J298		M.1.
m. Real estate mortgages	J299		J300		J301		M.1.
n. Real estate	J302		J303		J304		M.1.
o. Miscellaneous assets	J305		J306		J307		M.1.
p. Total managed assets held in fiduciary							
accounts (for each column, sum of							
Memorandum items 1.a through 1.o)	J308		J309		J310		M.1
				(Column A)		(Column D)	

	N	(Column A) Ianaged Assets	Ма	(Column B) Number of anaged Accounts	
Dollar Amounts in Thousands	RCON	Amount	RCON	Number	
1. q. Investments of managed fiduciary accounts in advised or					
sponsored mutual funds	J311		J312		M.1.q.

	(Column A) Number of Issues		(Column B) Principal Amount Outstanding	
Dollar Amounts in Thousands	RCON	Number	Amount	
2. Corporate trust and agency accounts:			RCON B928	
a. Corporate and municipal trusteeships	B927			M.2.a.
			RCON J314]
(1) Issues reported in Memorandum item 2.a that are in default	J313			M.2.a.(1)
b. Transfer agent, registrar, paying agent, and other corporate agency	B929			M.2.b.

Memorandum items 3.a through 3.h are to be completed by banks with collective investment funds and common trust funds with a total market value of \$1 billion or more as of the preceding December 31.

Memorandum item 3.h only is to be completed by banks with collective investment funds and common trust funds with a total market value of less than \$1 billion as of the preceding December 31.

		(Column A) Number of Funds		(Column B) Market Value of Fund Assets		
Doll	ar Amounts in Thousands	RCON	Number	RCON	Amount	
3. Collective investment funds and common trust funds						
a. Domestic equity		B931		B932		M.3.a.
b. International/Global equity		B933		B934		M.3.b.
c. Stock/Bond blend		B935		B936		M.3.c.
d. Taxable bond		B937		B938		M.3.d.
e. Municipal bond		B939		B940		M.3.e.
f. Short-term investments/Money market		B941		B942		M.3. f.
g. Specialty/Other		B943		B944		M.3.g.
h. Total collective investment funds						-
(sum of Memorandum items 3.a through 3.g)		B945		B946		M.3.h.

Memoranda—Continued

	Gro M	(Column A) Gross Losses Managed Accounts		(Column B) Gross Losses Non-Managed Accounts		olumn C) coveries	
Dollar Amounts in Thousands	RIAD	Amount	RIAD	Amount	RIAD	Amount	
4. Fiduciary settlements, surcharges, and other losses:							
a. Personal trust and agency accounts	B947		B948		B949		M.4.a.
b. Employee benefit and retirement-related trust and agency							
accounts	B950		B951		B952		M.4.b.
c. Investment management and investment advisory agency							
accounts	B953		B954		B955		M.4.c.
d. Other fiduciary accounts and related services	B956		B957		B958		M.4.d.
e. Total fiduciary settlements, surcharges, and other losses							
(sum of Memorandum items 4.a through 4.d)							
(sum of columns A and B minus column C must equal							
Schedule RC-T, item 24)	B959		B960		B961		M.4.e.
	2000		2000		2001		j ivi. 4

Person to whom questions about Schedule RC-T—Fiduciary and Related Services should be directed:

Name and Title (TEXT B962)

E-mail Address (TEXT B926)

Area Code / Phone Number / Extension (TEXT B963)

Area Code / FAX Number (TEXT B964)

Schedule SU—Supplemental Information

All institutions must complete the indicator questions with either a "Yes" or a "No." For questions for which the response is "Yes," the corresponding items must be completed.

Dollar Amounts in Thousands	RCON	Yes		No
Derivatives			1	
1. Does the institution have any derivative contracts?	FT00]	
			Amoun	t
a. Total gross notional amount of interest rate derivatives held for trading	A126			
b. Total gross notional amount of all other derivatives held for trading	FT01			
c. Total gross notional amount of interest rate derivatives not held for trading	8725			
d. Total gross notional amount of all other derivatives not held for trading	FT02			
1–4 Family Residential Mortgage Banking Activities				
2. For the two calendar quarters preceding the current calendar quarter, did the institution meet one				
or both of the following mortgage banking activity thresholds: (1) Sales of 1–4 family residential				
mortgage loans during the calendar quarter exceeded \$10 million, or (2) 1-4 family residential	RCON	Yes		No
mortgage loans held for sale or trading as of calendar quarter-end exceeded \$10 million?	FT03			
			Amoun	t
a. Principal amount of 1–4 family residential mortgage loans sold during the quarter	FT04			
b. Quarter-end amount of 1-4 family residential mortgage loans held for sale or trading	FT05			
Assets and Liabilities Measured at Fair Value on a Recurring Basis	RCON	Yes		No
3. Does the institution use the fair value option to measure any of its assets or liabilities?	FT06			
		Amount		
a. Aggregate amount of fair value option assets	HK18			
b. Aggregate amount of fair value option liabilities	HK19	19		
c. Year-to-date net gains (losses) recognized in earnings on fair value option assets	F551			
d. Year-to-date net gains (losses) recognized in earnings on fair value option liabilities				
Servicing, Securitization and Asset Sale Activities				
4. Does the institution have any assets it has sold and securitized with servicing retained or with	RCON	Yes		No
recourse or other seller-provided credit enhancements?	FT07			
a. Total outstanding principal balance of assets sold and securitized by the reporting institution	Amount		t	
with servicing retained or with recourse or other seller-provided credit enhancements	FT08			
5. Does the institution have any assets it has sold with recourse or other seller-provided credit		Yes		No
enhancements but has not securitized?	FT09			
a. Total outstanding principal balance of assets sold by the reporting institution with recourse or			Amoun	t
other seller-provided credit enhancements, but not securitized by the reporting institution	FT10			
6. Does the institution service any closed-end 1–4 family residential mortgage loans for others or does		Yes		No
it service more than \$10 million of other financial assets for others?	FT11			
a. Total outstanding principal balance of closed-end 1–4 family residential mortgage loans serviced				
for others plus the total outstanding principal balance of other financial assets serviced for others		Amount		t
if more than \$10 million	FT12	FT12		
Variable Interest Entities		Yes		No
7. Does the institution have any consolidated variable interest entities?	FT13			
			Amoun	t
a. Total assets of consolidated variable interest entities ¹	FT14			
b. Total liabilities of consolidated variable interest entities	FT15			

1. Institutions that have adopted ASU 2016-13 should report assets net of any applicable allowance for credit losses.

Schedule SU—Continued

All institutions must complete the indicator questions with either a "Yes" or a "No." For questions for which the response is "Yes," the corresponding items must be completed.

				_
Dollar Amounts in Thousands	RCON	Yes	No	
Credit Card Lending Specialized Items				
8. Does the institution, together with affiliated institutions, have outstanding credit card receivables				
that exceed \$500 million as of the report date or is the institution a credit card specialty bank as				
defined for Uniform Bank Performance Report purposes?	FT16			8.
a. Outstanding credit card fees and finance charges included in credit cards to individuals for		Ame	ount	
household, family, and other personal expenditures (retail credit cards)				8.a.
	RIAD			
b. Separate valuation allowance for uncollectible retail credit card fees and finance charges	C389			8.b.
c. Amount of allowance for loan and lease losses attributable to retail credit card fees and				
finance charges ¹	C390			8.c.
d. Uncollectible retail credit card fees and finance charges reversed against year-to-date income	C388			8.d.
FDIC Loss-Sharing Agreements	RCON	Yes	No]
9. Does the institution have assets covered by FDIC loss-sharing agreements?	FT17			9.
		Am	ount	
a. Loans and leases covered by FDIC loss-sharing agreements	FT18			9.a.
b. Past due and nonaccrual loans and leases covered by FDIC loss-sharing agreements:				
(1) Past due 30 through 89 days and still accruing	FT19			9.b.(1)
(2) Past due 90 days or more and still accruing	FT20			9.b.(2)
(3) Nonaccrual	FT21			9.b.(3)
c. Portion of past due and nonaccrual covered loans and leases that is protected by				
FDIC loss-sharing agreements:				
(1) Past due 30 through 89 days and still accruing	K102			9.c.(1)
(2) Past due 90 days or more and still accruing	K103			9.c.(2)
(3) Nonaccrual	K104			9.c.(3)
d. Other real estate owned covered by FDIC loss-sharing agreements	FT22			9.d.
e. Portion of covered other real estate owned that is protected by FDIC loss-sharing agreements	K192			9.e.

1. Institutions that have adopted ASU 2016-13 should report in item 8.c the amount of allowance for credit losses on loans and leases attributable to retail credit card fees and finance charges.

Optional Narrative Statement Concerning the Amounts Reported in the Reports of Condition and Income

The management of the reporting bank may, if it wishes, submit a brief narrative statement on the amounts reported in the Reports of Condition and Income. This optional statement will be made available to the public, along with the publicly available data in the Reports of Condition and Income, in response to any request for individual bank report data. However, the information reported in Schedule RI-E, item 2.g, is regarded as confidential and will not be released to the public. BANKS CHOOSING TO SUBMIT THE NARRATIVE STATEMENT SHOULD ENSURE THAT THE STATEMENT DOES NOT CONTAIN THE NAMES OR OTHER IDENTIFICATIONS OF INDIVIDUAL BANK CUSTOMERS, REFERENCES TO THE AMOUNTS REPORTED IN THE CONFIDENTIAL ITEMS IDENTIFIED ABOVE, OR ANY OTHER INFORMATION THAT THEY ARE NOT WILLING TO HAVE MADE PUBLIC OR THAT WOULD COMPROMISE THE PRIVACY OF THEIR CUSTOMERS Banks choosing not to make a statement may check the "No comment" box below and should make no entries of any kind in the space provided for the narrative statement; i.e., DO NOT enter in this space such statement," "Not applicable," "N/A," "No phrases as "No comment," and "None."

The optional statement must be entered on this sheet. The statement should not exceed 100 words. Further, regardless of the number of words, the statement must not exceed 750 characters, including punctuation, indentation, and standard spacing between words and sentences. If any submission should exceed 750 characters, as defined, it will be truncated at 750 characters with no notice to the submitting bank and the truncated statement will appear as the bank's statement both on agency computerized records and in computer-file releases to the public.

All information furnished by the bank in the narrative statement must be accurate and not misleading. Appropriate efforts shall be taken by the submitting bank to ensure the statement's accuracy.

If, subsequent to the original submission, *material* changes are submitted for the data reported in the Reports of Condition and Income, the existing narrative statement will be deleted from the files, and from disclosure; the bank, at its option, may replace it with a statement appropriate to the amended data.

The optional narrative statement will appear in agency records and in release to the public exactly as submitted (or amended as described in the preceding paragraph) by the management of the bank (except for the truncation of statements exceeding the 750-character limit described above). THE STATEMENT WILL *NOT* BE EDITED OR SCREENED IN ANY WAY BY THE SUPERVISORY AGENCIES FOR ACCURACY OR RELEVANCE. DISCLOSURE OF THE STATEMENT SHALL NOT SIGNIFY THAT ANY FEDERAL SUPERVISORY AGENCY HAS VERIFIED OR CONFIRMED THE ACCURACY OF THE INFORMATION CONTAINED THEREIN. A STATEMENT TO THIS EFFECT WILL APPEAR ON ANY PUBLIC RELEASE OF THE OPTIONAL STATEMENT SUBMITTED BY THE MANAGEMENT OF THE REPORTING BANK.

				_
	RCON	Yes	No	
Comments?	6979			

BANK MANAGEMENT STATEMENT (please type or print clearly; 750 character limit): (TEXT 6980)