jailcensu@rti.org.

V + OFF		201	9 CENSUS			U.S. DEPARTMENT OF JUSTICE BUREAU OF JUSTICE STATISTICS AND ACTING AS COLLECTION AGENT RTI INTERNATIONAL
Data Supplied By						
Name		Title				
Official Addres	Street or P. O. Box		city		State	Zip
Phone	Area Code	Number	Extension	Area Code Fax	Number	
E-mail						

General Information

- IMPORTANT Please use this form as reference and submit your data at http://jailcensus.rti.org. User name and password are included in the census invitation email.
- If you need assistance, contact RTI, International toll-free at 1-800-344-1387 or email jailcensus@rti.org.

What types of facilities are included in this census? **Reporting instructions:** The census includes all confinement facilities administered Please complete this CJ-3A form on information by a local or regional law enforcement agency, which are pertaining to your entire jail jurisdiction. intended for adults but sometimes hold juveniles. If the answer to a question is "not available" or INCLUDE jails and city/county or regional correctional "unknown," write "DK" in the space provided. centers. If the answer to a question is "not applicable," write "NA" INCLUDE special jail facilities operated under the in the space provided. authority of local or regional correctional authorities, such If the answer to a question is "none" or "zero, "write "0" in as medical/treatment/release centers, halfway houses, the space provided. work farms, and private facilities operated under contract When exact numeric answers are not available, provide to local, regional, or Federal correctional authorities. estimates and mark X in the box beside each number that INCLUDE temporary holding or lockup facilities if they are is estimated, e.g., 1,234 🗷. a part of your combined jail function. EXCLUDE temporary holding or lockup facilities that are Individual jail facility data not a part of your combined function from which inmates are usually transferred within 72 hours and not held Please complete a separate CJ-3A Addendum form for each individual jail facility in your jurisdiction. beyond arraignment. If your only function is as a temporary holding or lockup facility, DO NOT complete this form. Contact us at 1-800-344-1387 or

BURDEN STATEMENT

Under the Paperwork Reduction Act, we cannot ask you to respond to a collection of information unless it displays a currently valid OMB control number. The burden of this collection is estimated to average 2 hours and 10 minutes per jurisdiction form and 20 minutes per facility form, including reviewing instructions, searching existing data sources, gathering necessary data, and completing and reviewing this form. Send comments regarding this burden estimate or any aspect of this survey, including suggestions for reducing this burden, to the Director, Bureau of Justice Statistics, 810 Seventh Street, NW, Washington, DC 20531. Do not send your completed form to this address.

SECTION I. SUPERVISED POPULATION AND INMATE COUNTS

1. On June 28, 2019, how many persons under the supervision of your jail jurisdiction were—

a. CONFINED in your jail facilities?

INCLUDE-

- ✓ Inmates held for other jurisdictions
- ✓ Persons in community-based programs who RETURN to your jail facilities at night
 - ① Community-based programs include electronic monitoring, home detention, community service, day reporting, other pretrial supervision, other alternative work programs, alcohol/drug treatment programs, and other programs where offenders are supervised outside of jail.
- ✓ Persons on transfer to treatment facilities but who remain under the jurisdiction of your jail facilities
- ✓ Persons out to court while under the jurisdiction of your jail facilities.

EXCLUDE—

- X Persons under the jurisdiction of your jail facilities who are boarded elsewhere
- X Inmates who are AWOL, escaped, or on long-term transfer to other jurisdictions
- X Persons in community-based programs run by your jail who do NOT return to your jail facilities at night.



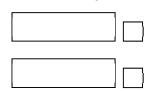
b. Under jail supervision, but NOT CONFINED?

INCLUDE-

 Persons in community-based programs run by your jail facilities who do NOT return to your jail facilities at night.

EXCLUDE—

- X Persons on pretrial release who are not in a community-based program run by your jail facilities
- X Persons under the supervision of probation, parole, or other agencies
- X Inmates on weekend programs that allow offenders to serve their sentences of confinement only on weekends (e.g., Friday–Sunday)
- X Inmates participating in community-based programs who RETURN to your jail facilities at night.



c. TOTAL (Sum of items 1a and 1b)

2. On the weekend prior to June 28, 2019, did your jail facilities have a weekend program?

 Weekend programs allow offenders to serve their sentences of confinement only on weekends (e.g., Friday–Sunday).

O Yes—How many inmates participated?

0 **No**

3. On June 28, 2019, how many persons CONFINED in your jail facilities were-

	a.	White (not of Hispanic origin)	
	b.	Black or African American (not of Hispanic origin)	
	c.	Hispanic or Latino	
	d.	American Indian or Alaska Native (not of Hispanic origin)	
	e.	Asian (not of Hispanic origin)	
	f.	Native Hawaiian or other Pacific Islander (not of Hispanic origin)	
	g.	Two or more races (not of Hispanic origin)	
	h.	Additional categories in your jail information system	
		Specify	
	i.	Not known	
	j.	TOTAL (Sum of items 3a to 3i should equal item 1a)	
4.	On	n June 28, 2019, how many persons CONFINED in your jail facili	ties were—
	\checkmark	INCLUDE persons adjudicated or awaiting revocation hearing.	

- a. Probation violators
- **b.** Parole violators
- c. TOTAL (Sum of 4a and 4b)

Questions 5, 6 and 8 ask about the offense seriousness and conviction status of inmates. For inmates with more than one charge/offense, report the most serious charge/offense and the associated conviction status. For probation and parole violators, report the most serious original or new charge/offense. The most serious charge/offense is the one crime for which the person could receive the longest jail/prison sentence. Alternatively, it can be determined by your jail system's offense severity code.

5. On June 28, 2019 how many persons CONFINED in your jail facilities, regardless of conviction status, had a charge/offense type of—

	a.	Felony					
	b.	Misdemeanor					
	c.	Other					
		Specify					
	d.	TOTAL (Sum of items 5a to 5c should equal item 1a)					
6.	Of	all persons CONFINED in your jail facilities on June 28, 2019, h	ow many were—				
	•	For persons with more than one charge/offense, report the status associated with the most serious charge/offense.					
	•	For convicted inmates, include probation and parole violators with no new senten	ce.				
	a.	Convicted					
	b.	Unconvicted					
	c.	TOTAL (Sum of items 6a and 6b should equal item 1a)					
7.	On	On June 28, 2019, how many persons CONFINED in your jail facilities were—					
	a.	U.S. citizens					
	b.	Not U.S. citizens					
	c.	Of unknown citizenship status					
	d.	TOTAL (Sum of items 7a to 7c should equal item 1a)					
8.	On	June 28, 2019, how many non-U.S. citizens in item 7b were—					
	a.	Convicted					
	b.	Unconvicted					

c. Of unknown conviction status

d. TOTAL (Sum of items 8a to 8c should equal item 7b)

9. On June 28, 2019, how many persons CONFINED in your jail facilities were held for-

- Count persons with multiple holds only once with priority being federal, state, tribal, and local.
- ✓ INCLUDE contractual, temporary, courtesy, or ad hoc holds for other agencies.

a. Federal authorities

- (1) U.S. Marshals Service
- (2) Federal Bureau of Prisons
- (3) U.S. Immigration and Customs Enforcement (ICE)

(4) Bureau of Indian Affairs (BIA)

X EXCLUDE inmates being housed for tribal governments in item 9c below.

(5) Other FEDERAL authorities

Specify			
-12			

b. State prison authorities

- (1) For your state
- (2) For other states

c. American Indian or Alaska Native tribal governments

X EXCLUDE inmates being housed for the BIA in item 9a4.

d. Other local jails


EXCLUDE-


- X Inmates being housed for your own jail jurisdiction (i.e., your own county/city inmates).
- X Inmates being housed for tribal governments in item 9c.

(1) Within your state


(2) Outside your state

e. TOTAL (Sum of items 9a to 9d)











- ✓ INCLUDE inmates who participated in weekend programs that allow offenders to serve their sentences of confinement only on weekends (e.g., Friday–Sunday).
- To calculate the average daily population, add the number of persons for each day during the period July 1, 2018, through June 30, 2019, and divide the result by 365.
- If daily counts are not available, estimate the average daily population by adding the number of persons held on the same day of each month and divide the result by 12.
- If average daily population cannot be calculated as directed above, then estimate the typical number of persons held in your jail facilities each day.

a. Males

b. Females

c. TOTAL (Sum of items 10a and 10b)

11. How many persons under the supervision of your jail facilities were—

a. ADMITTED to your jail facilities between July 1, 2018, and June 30, 2019?

INCLUDE-

- ✓ Persons officially booked into and housed in your jail by formal legal document and by the authority of the courts or some other official agency
- ✓ Repeat offenders booked on new charges
- ✓ Persons serving a weekend sentence coming into jail for the FIRST time only (Do not count subsequent admissions for the same weekend sentences).

EXCLUDE—

X Returns from escape, work release, medical appointments/treatment facilities, furloughs, bail/bond releases, and court appearances.



(2) Females

(3) TOTAL (Sum of items 11a1 and 11a2)

b. DISCHARGED from your jail facilities between July 1, 2018, and June 30, 2019?

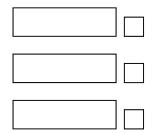
INCLUDE-

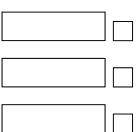
- ✓ Persons released after a period of confinement (e.g., sentence completion, bail/bond releases, other pretrial releases, transfers to other jurisdictions, or deaths)
- ✓ Persons completing their weekend sentence leaving jail for the LAST time.

EXCLUDE—

X Temporary discharges (e.g., work releases, medical appointments/treatment, out to courts, furloughs, day reporters, or transfers to other facilities within your jail jurisdiction).







(1) Males

(2) Females

(3) TOTAL (Sum of items 11b1 and 11b2)

SECTION II. FACILITY STAFFING

12. On June 28, 2019, how many staff employed in your jail facilities were-

- Count each employee only once. Classify employees with multiple functions by the function performed most frequently.
- ✓ INCLUDE payroll staff, nonpayroll staff on the payroll of other government agencies (e.g., health department, school district, or court), and unpaid interns.
- X EXCLUDE staff paid through contractual agreements and community volunteers.

a. Correctional officers

✓ INCLUDE deputies, monitors, and other custody staff who spend more than 50% of their time with the incarcerated population.

(1) Males

- (2) Females
- (3) TOTAL (Sum of items 12a1 and 12a2)

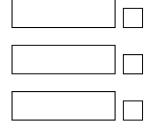
b. All other staff

- ✓ INCLUDE administrators, clerical and maintenance staff, educational staff, professional and technical staff, and other staff who spend more than 50% of their time in your jail.
- (1) Males
- (2) Females
- (3) TOTAL (Sum of items 12b1 and 12b2)

SECTION III. PROGRAMS ON OPIOID TESTING, SCREENING AND TREATMENT

The following questions are about opioids. Opioids are a class of drug that include heroin, synthetic opioids such as fentanyl, and pain relievers available legally by prescription, such as oxycodone (OxyContin), hydrocodone (Vicodin), codeine, and morphine.





13. As a matter of practice, do any jail confinement facilities operated by your jail jurisdiction—

✓ INCLUDE testing, screening, and treatment that are conducted either on or off facility grounds.

		Yes	No		
a.	Conduct routine urinalysis tests on inmates during intake for the detection of opioids	0	0		
b.	Screen inmates during intake for opioid use disorder with a questionnaire or interview	0	0		
C.	Provide overdose education to inmates identified as having opioid use disorders	0	0		
d.	Initiate behavioral or psychological treatment for inmates identified as having opioid use disorders	0	0		
e.	Provide medications to inmates for the treatment of opioid withdrawal symptoms, such as clonidine, lofexidine, methadone, or buprenorphine (e.g., Suboxone). <i>X EXCLUDE non-prescription or over the counter medication.</i>	0	0		
f.	Provide medication-assisted treatment (MAT) to inmates for treatment of opioid use disorder.				
	ID Medication-assisted treatment (MAT) refers to the use of FDA-approved				
	medications, such as methadone, buprenorphine (e.g., Suboxone), and	~	~		
	naltrexone (e.g., Vivitrol), in the treatment of substance use disorders.	0	0		
	If NO to 13f, SKIP to 13g.				
	 Continue MAT for inmates who are admitted with a current prescription or were getting services from a methadone clinic prior to admission 	0	0		
	2) Initiate or continue MAT for those identified as having opioid use disorders	0	0		
g.	Continue providing prescription opioids to inmates with acute or chronic pain admitted to your jail facilities with a current prescription from a health care professional prior to admission	0	0		
h.	Initiate providing opioids to inmates to relieve acute or chronic pain	0	0		
i.	Provide overdose reversal medications such as naloxone (Narcan) to inmates with opioid use disorders to take with them at the time of release from jail	0	0		
j.	Link inmates with opioid use disorder to MAT in community care upon release	0	0		
If YES to 13b or 13e, go on to 14.					

If NO to 13b and 13e, SKIP to 15.

14. During the 30-day period from June 1 to June 30, 2019—

a. How many persons were admitted to your jail facilities? INCLUDE—

- Persons officially booked into and housed in your jail by formal legal document and by the authority of the courts or some other official agency
- ✓ Repeat offenders booked on new charges
- ✓ Persons serving a weekend sentence coming into jail for the FIRST time only (Do not count subsequent admissions for the same weekend sentences).

EXCLUDE—

X Returns from escape, work release, medical appointments/treatment facilities, furloughs, bail/bond releases, and court appearances.

If NO to 13b, SKIP to 14c.

- b. Of the admissions reported in item 14a, how many were screened with a questionnaire or interview (13b) for opioid use disorder?
 - (1) How many screened positive for opioid use disorders?
 - (2) How many of those screened positive (14b1) were unique individuals (i.e., count multiple positive results for the same individual only once)?



- c. Of the admissions reported in item 14a, how many did your jail facilities treat for opioid withdrawal (13e)?
 - (1) How many treated for opioid withdrawal were unique individuals (i.e., count multiple treatments for the same individual only once)?



- 15. On June 28, 2019, how many persons CONFINED in your jail facilities were receiving medication-assisted treatment for opioid use disorders?
 - ✓ INCLUDE persons on transfer to treatment facilities but who remain under the jurisdiction of your jail facilities.











END OF SURVEY