PROGRESS IN INTERNATIONAL READING LITERACY STUDY (PIRLS 2021) FIELD TEST RECRUITMENT

REQUEST FOR OMB CLEARANCE

OMB# 1850-0645 v.12

APPENDIX A:

PIRLS 2021 Field Test Consent and Recruitment Materials

Submitted by:

National Center for Education Statistics U.S. Department of Education Institute of Education Sciences Washington, DC

December 2018 revised September 2019

Appendix A PIRLS 2021 Field Test Consent and Recruitment Materials

PIRLS Field Test Sample Notification Letter	3
PIRLS Field Test Sample Implicit Consent Letter	5
PIRLS Implicit Consent Form	6
PIRLS Field Test Sample Explicit Consent Letter	7
PIRLS Explicit Consent Form	8
PIRLS Field Test Sample Parent Notification Letter - Spanish	9
PIRLS Facts for Parents about the Field Test	11
PIRLS Facts for Parents about the Field Test – Spanish	12
Multi-Language Translation Notice	14
State Field Test Letter	15
School District PIRLS Field Test Letter	17
School PIRLS Field Test Letter	19
PIRLS Field Test Letter to School Coordinator	21
PIRLS School Coordinator Responsibilities	22
School Questionnaire PIRLS Field Test Letter	24
Teacher Questionnaire PIRLS Field Test Letter	26
PIRLS 2021 Study Brochure Content: 8 ½ X 11in Tri-fold	28
PIRLS Field Test FAQ	31
Summary of School Activities: PIRLS Field Test (Spring 2020)	33
Email to School Coordinator (SC) for PIRLS Registration and to Provide School Information (PSI)	34
PIRLS Registration and Provide School Information (PSI) Guide	36
Site Home Page	37
Provide School Information (PSI)	38
Automated Email for all PIRLS registrants	39
Automated Email for PIRLS School Coordinator registrant	40
MyPIRLS Login Page	41
MyPIRLS Home Page	43
MyPIRLS Provide School Information (PSI) Page (screenshot)	44
Email to School Coordinator (SC) to Submit Class and Student Lists—Grade 4	45
Instructions for Submitting Class Lists- Grade 4	46
Instructions for Submitting Student Lists- Grade 4	49
Submit Class List Page	54

Submit Student List Page – Grade 4 (screenshot)	56
MyPIRLS Prepare for Assessment Page	57
Student Tracking Form (STF) Email	58
Instructions for Student Tracking Form (STF)	59
Student Tracking Form (STF) Template	60
Documents Page	61
PIRLS Important Websites and Contact Us Pages	62
School Principal Questionnaire Login Card/Email	63
Teacher Questionnaire Selection Email	64
Teacher Questionnaire Reminder Email	65
Amazon Gift Card Code Email	66
Online Questionnaire Login Screen Text	67
Student Login Card	68
Student Certificate of Completion	69
School Certificate of Appreciation	70
School Coordinator Incentive Template	71
School Incentive Template	72

PIRLS Field Test Sample Notification Letter

(yellow highlight for mail merge; red for customization)

SCHOOL LETTERHEAD

[Date]

Dear Parent or Guardian,

This letter is to inform you about an important international study of student learning being conducted in our school this spring. The Progress in International Reading Literacy Study (PIRLS) provides important information for benchmarking student performance in reading in the United States against countries around the world. Since 2001, PIRLS has measured worldwide trends in student reading skills at grade 4. The next PIRLS assessment will be in the spring of 2021.

Each time the PIRLS is done, new questions need to be developed and tested to ensure that those questions accurately measure the knowledge and skills of students. In spring 2020, new PIRLS questions will be tested in approximately 40 schools in the United States. This field test will allow test developers to modify or delete questions that are not reliable or fair across participating countries.

Our school has accepted an invitation from the National Center for Education Statistics (NCES), part of the U.S. Department of Education, to participate in the PIRLS field test. {Insert number} of our 4th grade classes will take part. {This/One of these} is your child's class. The enclosed summary sheet provides background information about PIRLS, explains what is involved for each selected student to participate in the study, and gives a contact phone number and email address where you can find answers to any questions you might have.

To have an accurate picture of what U.S. 4th graders can do in reading, it is important for each selected student to take part in the study. In addition to answering reading questions, students will be asked to complete a brief questionnaire about themselves. For the first time, PIRLS will be completely electronic, and administered on a tablet with a keyboard. I urge you to support this effort by encouraging your child to take part; however, participation in this study is entirely voluntary. Previous experience suggests that students enjoy taking part, and participating students will receive a small gift, which we think they will also like.

All of the information collected is protected as required by law. NCES is authorized to conduct this study under the Education Sciences Reform Act of 2002 (ESRA 2002, 20 U.S.C. §9543). All of the information provided by schools, staff, and students may be used only for statistical purposes and may not be disclosed, or used, in identifiable form for any other purpose except as required by law (20 U.S.C. §9573 and 6 U.S.C. §151). Students and schools are never identified in any reports. All reported statistics refer to the United States as a whole.

Thank you for taking the time to learn about this important study.

Sincerely,

[School Official]

Enclosures: Facts for Parents about the PIRLS Field Test

PIRLS Field Test Sample Implicit Consent Letter

(yellow highlight for mail merge; red for customization)

SCHOOL LETTERHEAD

[Date]

Dear Parent or Guardian.

This letter is to inform you about an important international study of student learning being conducted in our school this spring. The Progress in International Reading Literacy Study (PIRLS) provides important information for benchmarking student performance in reading in the United States against countries around the world. Since 2001, PIRLS has measured worldwide trends in student reading skills at grade 4. The next PIRLS assessment will be in the spring of 2021.

Each time the PIRLS is done, new questions need to be developed and tested to ensure that those questions accurately measure the knowledge and skills of students. In spring 2020, new PIRLS questions will be tested in approximately 40 schools in the United States. This field test will allow test developers to modify or delete questions that are not reliable or fair across participating countries.

Our school has accepted an invitation from the National Center for Education Statistics (NCES), part of the U.S. Department of Education, to participate in the PIRLS field test. {Insert number} of our 4th grade classes will take part. {This/One of these} is your child's class. The enclosed summary sheet provides background information about PIRLS, explains what is involved for each selected student to participate in the study, and gives a contact phone number and email address where you can find answers to any questions you might have.

To have an accurate picture of what U.S. 4th graders can do in reading, it is important for each selected student to take part in the study. In addition to answering reading questions, students will be asked to complete a brief questionnaire about themselves. For the first time, PIRLS will be completely electronic, and administered on a tablet with a keyboard. I urge you to support this effort by encouraging your child to take part; however, participation in this study is entirely voluntary. Previous experience suggests that students enjoy taking part, and participating students will receive a small gift, which we think they will also like.

All of the information collected is protected as required by law. NCES is authorized to conduct this study under the Education Sciences Reform Act of 2002 (ESRA 2002, 20 U.S.C. §9543). All of the information provided by schools, staff, and students may be used only for statistical purposes and may not be disclosed, or used, in identifiable form for any other purpose except as required by law (20 U.S.C. §9573 and 6 U.S.C. §151). Students and schools are never identified in any reports. All reported statistics refer to the United States as a whole.

If you have any objection to your child joining in the PIRLS activities, please let us know by completing the attached consent form and returning it to the school.

Thank you for taking the time to learn about this important study.

Sincerely,

[School Official]
[Enclosures/Attachments]:

Facts for Parents about the PIRLS Field Test Parent/Guardian Consent Form

PIRLS Implicit Consent Form

Progress in International Reading Literacy Study (PIRLS)

Field Test

Parent/Guardian Consent Form

Your child has been asked to participate in a field test of an international study of student learning called the Progress in International Reading Literacy Study (PIRLS). Each student who participates will receive a small gift.

The student assessment will be administered by a team of researchers from Westat on behalf of the National Center for Education Statistics (NCES). In spring 2020, new questions will be tested in approximately 40 schools in the United States in preparation for the 2021 international study. This field test will allow test developers to modify or delete questions that are not reliable or fair.

If you grant permission for your child to participate in the PIRLS field test, you do not need to return this form.

If you do <u>not</u> consent to your child's participation in the PIRLS field test, please return this form to your child's school as soon as possible.

I do not grant permission for my child,	, to participate
(Signature of parent or guardian)	
Date of signature:/	
PLEASE PRINT:	
Student name:	
School name:	
FOR OFFICE USE ONLY:	
Student ID:	

PIRLS Field Test Sample Explicit Consent Letter

(yellow highlight for mail merge; red for customization)

SCHOOL LETTERHEAD

[Date]

Dear Parent or Guardian,

This letter is to inform you about an important international study of student learning being conducted in our school this spring. The Progress in International Reading Literacy Study (PIRLS) provides important information for benchmarking student performance in reading in the United States against countries around the world. Since 2001, PIRLS has measured worldwide trends in student reading skills at grade 4. The next PIRLS assessment will be in the spring of 2021.

Each time the PIRLS is done, new questions need to be developed and tested to ensure that those questions accurately measure the knowledge and skills of students. In spring 2020, new PIRLS questions will be tested in approximately 40 schools in the United States. This field test will allow test developers to modify or delete questions that are not reliable or fair across participating countries.

Our school has accepted an invitation from the National Center for Education Statistics (NCES), part of the U.S. Department of Education, to participate in the PIRLS field test. {Insert number} of our 4th grade classes will take part. {This/One of these} is your child's class. The enclosed summary sheet provides background information about PIRLS, explains what is involved for each selected student to participate in the study, and gives a contact phone number and email address where you can find answers to any questions you might have.

To have an accurate picture of what U.S. 4th graders can do in reading, it is important for each selected student to take part in the study. In addition to answering reading questions, students will be asked to complete a brief questionnaire about themselves. For the first time, PIRLS will be completely electronic, and administered on a tablet with a keyboard. I urge you to support this effort by encouraging your child to take part; however, participation in this study is entirely voluntary. Previous experience suggests that students enjoy taking part, and participating students will receive a small gift, which we think they will also like.

All of the information collected is protected as required by law. NCES is authorized to conduct this study under the Education Sciences Reform Act of 2002 (ESRA 2002, 20 U.S.C. §9543). All of the information provided by schools, staff, and students may be used only for statistical purposes and may not be disclosed, or used, in identifiable form for any other purpose except as required by law (20 U.S.C. §9573 and 6 U.S.C. §151). Students and schools are never identified in any reports. All reported statistics refer to the United States as a whole.

Before we can allow your child to join in the PIRLS activities, we must have your written consent. Please let us know by completing the attached form and returning it to the school.

Thank you for taking the time to learn about this important study and to consider your child's participation in it.

Sincerely,

[School Official]

[Enclosures/Attachments]:

Facts for Parents about the PIRLS Field Test Parent/Guardian Consent Form

The National Center for Education Statistics (NCES) is authorized to conduct this study under the Education Sciences Reform Act of 2002 (ESRA 2002, 20 U.S.C. §9543), and to collect students' education records from educational agencies or institutions for the purpose of evaluating federally supported education programs under the Family Educational Rights and Privacy Act (FERPA, 34 CFR §§ 99.31(a)(3) (iii) and 99.35). All of the information provided by school saff and students may be used only for statistical purposes and may not be disclosed, or used, in identifiable form for any other purpose except as required by law (20 U.S.C. §9573 and 6 U.S.C. §151). In the United States, PIRLS is conducted by NCES, part of the U.S. Department of Education, and the data are being collected by Westat. The U.S. Office of Management and Budget has approved the data collection under OMB # 1850-0645.

PIRLS Explicit Consent Form Progress in International Reading Literacy Study (PIRLS)

Field Test

Parent/Guardian Consent Form

Your child has been asked to participate in a field test of an international study of student learning called the Progress in International Reading Literacy Study (PIRLS). For the first time, PIRLS will be completely electronic and administered on a tablet with a keyboard. Each student who participates will receive a small gift.

The student assessment will be administered by a team of researchers from Westat, on behalf of the National Center for Education Statistics (NCES). In spring 2020, new questions will be tested in approximately 40 schools in the United States in preparation for the 2021 international study. This field test will allow test developers to modify or delete questions that are not reliable or fair.

Yes, I grant permission for my child to participate in the PIRLS field test.
No, I do <u>not</u> grant permission for my child to participate in the PIRLS field test.
(Signature of parent or guardian)
Date of signature:/
PLEASE PRINT:

Student name:	
School name:	
FOR OFFICE USE ONLY:	
Student ID:	

PIRLS Field Test Sample Parent Notification Letter - Spanish

(yellow highlight for mail merge; red for customization)

SCHOOL LETTERHEAD

[Date]

Estimado padre/madre o tutor,

Por medio de la presente queremos informarle acerca de un importante estudio internacional que se realizará en nuestra escuela esta primavera acerca del aprendizaje de los estudiantes. El Estudio Internacional Sobre el Progreso en el Aprendizaje de la Lectura (PIRLS, por sus siglas en inglés) proporciona información importante para evaluar el rendimiento de los estudiantes en Estados Unidos en lectura en comparación con otros países del mundo. Desde 2001, PIRLS ha medido las tendencias a nivel mundial en el aprendizaje de los estudiantes de cuarto grado en lectura. La próxima evaluación PIRLS será en la primavera de 2021.

Cada vez que se hace el estudio PIRLS, se necesitan crear y poner a prueba nuevas preguntas para asegurar que esas preguntas miden con exactitud el conocimiento y las habilidades de los estudiantes. En la primavera de 2020, las nuevas preguntas del PIRLS se pondrán a prueba en unas 40 escuelas de Estados Unidos. El estudio piloto permitirá que los especialistas en pruebas modifiquen o eliminen las preguntas que no son fiables y justas para todos los países participantes.

Nuestra escuela ha aceptado una invitación del Centro Nacional de Estadísticas de la Educación (NCES, por sus siglas en inglés), parte del Departamento de Educación de Estados Unidos, para participar en el estudio piloto del PIRLS. Participarán {Insert number} de nuestras clases de 4° grado. {Esta/Una de estas} es la clase de su hijo. El resumen adjunto ofrece información de trasfondo de PIRLS, explica lo que implica la participación en el estudio para cada estudiante seleccionado e incluye un número de teléfono y un correo electrónico de contacto donde usted podrá encontrar respuestas a cualquier pregunta que tenga.

Para tener una imagen precisa de lo que los estudiantes de cuarto grado en Estados Unidos pueden hacer en lectura, es importante que cada estudiante seleccionado participe en el estudio. Además de contestar las preguntas de lectura, a los estudiantes se les pedirá que contesten un cuestionario corto acerca de ellos mismos. Por primera vez, PIRLS se administrará de manera totalmente electrónica en una tableta con teclado. Quisiéramos pedirle que apoye esta iniciativa animando a su hijo(a) a participar; sin embargo, la participación en este estudio es completamente voluntaria. Las experiencias anteriores sugieren que los estudiantes disfrutan de la participación. Además, los estudiantes que participen recibirán un pequeño regalo que creemos también les gustará.

Toda la información que se reúna está protegida, como lo exige la ley. El NCES está autorizado a realizar este estudio de acuerdo con la Ley de reforma de ciencias de la educación de 2002 (ESRA, 2002), Código de Estados Unidos, Título 20, Sección 9543.). Toda la información proporcionada por las escuelas, el personal y los estudiantes únicamente se puede usar con fines estadísticos y no se puede dar a conocer ni usar de alguna manera que pueda identificar a los participantes para ningún otro fin, excepto cuando lo exige la ley (20 U.S.C., § 9573 y 6 U.S.C. §151). En los informes nunca se identifica ni a los estudiantes ni a las escuelas. Todas las estadísticas publicadas se refieren a Estados Unidos en conjunto.

Gracias por tomarse el tiempo de informarse acerca de este importante estudio.

Atentamente,

[School Official]

Se adjuntan los siguientes documentos: Información para los padres acerca del estudio piloto de PIRLS:

El NCES está autorizado a realizar este estudio de acuerdo con la Ley de reforma de ciencias de la educación de 2002 (ESRA, 2002), Código de Estados Unidos, Título 20, Sección 9543.). Toda la información proporcionada por las escuelas, el personal y los estudiantes únicamente se puede usar con fines estadísticos y no se puede dar a conocer ni usar de alguna manera que pueda identificar a los participantes para ningún otro fin, excepto cuando lo exige la ley (20 U.S.C., § 9573 y 6 U.S.C. §151). En Estados Unidos, el Centro Nacional de Estadísticas de la Educación (NCES, por sus siglas en inglés), el cual forma parte del Departamento de Educación de Estados Unidos, realiza el estudio PIRLS y Westat reúne los datos. La Oficina de administración y presupuesto de Estados Unidos ha aprobado la obtención de estos datos bajo el número OMB # 1850-0645.

PIRLS Facts for Parents about the Field Test

Between March and April of 2020, your child's school will be one of about 40 nationwide taking part in the PIRLS Field Test. Within each school, 4th grade classrooms were selected randomly to represent the nation's 4th graders. All students from selected classrooms are invited to participate, and your child was among those students selected to take part in the PIRLS field test.

What is PIRLS?

PIRLS (Progress in International Reading Literacy Study) is an international assessment that measures student learning in reading. Every five years since 2001, PIRLS documents worldwide trends in the reading knowledge of 4th graders. The National Center for Education Statistics (NCES) within the U.S. Department of Education conducts U.S. participation in PIRLS. Along with more than 50 other nations, the U.S. will take part in the 2021 PIRLS cycle as we did in 2001, 2006, 2011, and 2016. For the first time, PIRLS will be completely electronic and administered on a tablet with a keyboard.

What is the purpose of the PIRLS Field Test?

Each time the study is done, new assessment questions need to be developed and tested to ensure that those questions accurately measure the knowledge and skills of students. This field test will allow test developers to modify or delete questions that are not reliable or fair for students in the United States.

What is involved?

PIRLS staff will visit the school and administer the study. The main assessment will take approximately 2.5 hours and will include an online questionnaire that asks students about themselves and their educational experience.

What are the benefits?

The nation as a whole benefits from PIRLS by having a greater understanding of how the reading knowledge and skills of U.S. 4th graders compare with 4th graders from other countries. The country benefits from the field test by ensuring that the questions used in the main study are fair and appropriate for U.S. students. Schools that participate in PIRLS will receive \$200, and each student who participates will receive a small gift.

Who administers PIRLS?

The entire assessment is administered by trained staff from Westat, a research organization under contract to the U.S. Department of Education's National Center for Education Statistics.

All of the information collected is protected as required by law. NCES is authorized to conduct this study under the Education Sciences Reform Act of 2002 (ESRA 2002, 20 U.S.C. §9543). All of the information provided by schools, staff, and students may be used only for statistical purposes and may not be disclosed, or used, in identifiable form for any other purpose except as required by law (20 U.S.C. §9573 and 6 U.S.C. §151).

Students and schools are never identified in any reports. All reported statistics refer to the United States as a whole.

Where can I find out more about PIRLS?

More information about PIRLS is available at the PIRLS website at http://nces.ed.gov/surveys/PIRLS or the PIRLS International Study Center website at http://pirls.org. Or if you would like to contact a PIRLS staff member directly, please feel free to call the PIRLS Help Desk at 1-855-951-1215 or email us at PIRLS@westat.com.

PIRLS Facts for Parents about the Field Test – Spanish Información para los padres acerca del estudio piloto de PIRLS

Entre marzo y abril de 2020, la escuela de su hijo(a) será una de aproximadamente 40 escuelas en todo el país que participará en un estudio piloto para PIRLS. Dentro de cada escuela, se seleccionaron al azar a clases de cuarto grado para representar a los estudiantes de cuarto grado del país. A todos los estudiantes de las clases seleccionadas se les ha invitado a participar y su hijo(a) está dentro de los estudiantes seleccionados para participar en el estudio piloto de PIRLS.

¿Qué es PIRLS?

El Estudio Internacional Sobre el Progreso en el Aprendizaje de la Lectura o PIRLS por sus siglas en inglés, es una evaluación internacional que mide el aprendizaje de los estudiantes en lectura. Cada cinco años, desde el 2001, PIRLS documenta las tendencias mundiales en el conocimiento de lectura de los estudiantes de cuarto grado. El Centro Nacional de Estadísticas de la Educación (NCES, por sus siglas en inglés) dentro del Departamento de Educación de Estados Unidos facilita la participación de Estados Unidos en PIRLS. Junto con más de 50 países, Estados Unidos participará en el ciclo de PIRLS para el 2021 así como lo hicimos en 2001, 2006, 2011 y 2016. Por primera vez, PIRLS se administrará de manera totalmente electrónica en una tableta con teclado.

¿Cuál es el objetivo del estudio piloto?

Cada vez que se hace el estudio, se necesitan crear y poner a prueba nuevas preguntas para asegurar que esas preguntas miden con exactitud el conocimiento y las habilidades de los estudiantes. Este estudio piloto les permitirá a los creadores de la prueba modificar o borrar preguntas que no son confiables ni justas para los estudiantes en Estados Unidos.

¿Qué implica?

El personal de PIRLS visitará la escuela y administrará el estudio. La evaluación principal tomará aproximadamente 2 horas y media e incluirá un cuestionario por Internet en el que se les pregunta a los estudiantes sobre ellos mismos y sobre sus experiencias educativas.

¿Cuáles son los beneficios?

El país en conjunto se beneficia de PIRLS al contar con una mejor comprensión de cómo el conocimiento y las habilidades en lectura de los estudiantes de Estados Unidos de cuarto grado se comparan con los estudiantes de cuarto grado a nivel mundial. El país se beneficia del estudio piloto al garantizar que las preguntas que se usan en el estudio principal son justas y adecuadas para los estudiantes de Estados Unidos. Las escuelas que participen en PIRLS recibirán 200 dólares y cada estudiante que participe recibirá un pequeño regalo.

¿Quién administra PIRLS?

La totalidad de la evaluación la administra personal capacitado de Westat, una compañía de estudios de investigación que tiene un contrato con el Centro Nacional de Estadísticas de la Educación del Departamento de Educación de Estados Unidos.

Toda la información que se reúna está protegida, como lo exige la ley. El NCES está autorizado a realizar este estudio de acuerdo con la Ley de reforma de ciencias de la educación de 2002 (ESRA, 2002), Código de Estados Unidos, Título 20, Sección 9543.). Toda la información proporcionada por las escuelas, el personal y los estudiantes únicamente se puede usar con fines estadísticos y no se puede dar a conocer ni usar de alguna manera que pueda identificar a los participantes para ningún otro fin, excepto cuando lo exige la ley (20 U.S.C., § 9573 y 6 U.S.C. §151). En los informes nunca se identifica ni a los estudiantes ni a las escuelas. Todas las estadísticas publicadas se refieren a Estados Unidos en conjunto.

¿Dónde puedo obtener más información sobre PIRLS?

Puede encontrar más información sobre PIRLS en la página web de PIRLS en http://nces.ed.gov/surveys/PIRLS o en la página web del Centro internacional del estudio PIRLS en http://pirls.org. Si prefiere comunicarse con un empleado de PIRLS directamente, no dude en llamar a la línea de información de PIRLS al 1-855-951-1215 o enviarnos un correo electrónico a PIRLS@westat.com.

Multi-Language Translation Notice

Dear Parents/Guardians: This important notice concerns an upcoming activity at your child's school. If necessary, please have the notice translated.

child's school. It necessary, please have the notice translated.	1
قادم مدرسهفن طفلكم الدباء الاءزاء الولياء الأمور المهمهز االاخطار نشاطهخئ ظرورا أاءلو ترجماهجونر هزا	عربی
CUncMeBaHmatabita/G~kGaNaB´aVl î esck¶ICUndMNwgd*sMxan'enHTak'TgnwgskmµPaB EdInwgekItmaneLIgenAeBlxagmux enAtamsalaeronrbs'kUnelakG~k .	Exμr
Chers parents/gardiens: Cette importante notification concerne une prochaine activité à l'école de votre enfant. Si nécessaire, veuillez traduire cette notification.	FRANÇAIS
Liebe Eltern! Diese Mitteilung enthält wichtige Informationen über eine Aktivität in der Schule, an dem Ihr Kind demnächst teilnehmen würde. Bei Bedarf, lassen Sie diese Mitteilung bitte übersetzen!	DEUTSCH
Σεβασμενη Γονης / Επιτροποι, Αυτο το σπουδαιω γραμα ειναι κατι που θα ειναι για το παεδιε σου στο σκολιω. Σε παρα καλο, να μεταφερεις η να μιλεισεις η να γραπσις τουτο το γραμα στα Ελληνικα.	Ελληνικά
Chè Paran/Granmoun ki responsab timoun lan: Notis enpòtan sa konsène yon aktivite ki pral fèt nan lekòl pitit ou an. Si nesesè, tanpri fè yon moun tradui notis sa a pou ou.	KREYÒL AYISYEN
הורים ואפוטרופוס על ילדים יקרים: הודעה חשובה זו קשור לפעילות שתתבצע בבית ספר של ילדיכם. במידת הצורך אנא דאגו לתרגום	עברית
Inay-ayat nga nagannac/taga-aw-awir: Daytoy importante nga bannawag quet maipanggep iti sumar-saruno nga aramid dita escuelaan ti anac yo. No casapulan, ipabaga iyo ti sabale nga sao daytoy nga bannawag.	ILOKANO
Cari Genitori/Guardiani: Questo avviso importante riguarda un'attività imminente nella scuola di tuo/a figlio/a. Se necessario, la prego di far tradurre l'avviso.	ITALIANO
 	000
Szanowni Rodzice/Opiekunowie: To jest ważna informacja dotycząca aktywności, które będą miały niedługo miejsce w szkole Państwa dziecka. Jeżeli jest to konieczne, prosimy o przetłumaczenie tej informacji.	POLSKI
Caros pais/guardiões: Este aviso importante refere-se a uma atividade a ser realizada na escola de seu(sua) filho(a). Se necessário, favor pedir para que alguém o traduza.	PORTUGUÊS (BRASIL)
Stimaţi părinţi/tutori: Această înştiinţare importantă se referă la o activitate şcolară ce va avea loc la şcoala copilului dumneavoastră. Dacă este necesar, vă rugăm să obţineţi/solicitaţi traducerea ei în limba română.	ROMÂNĂ
Дорогие Родители/Опекуны: Ето важное сообщение касается приближающейся деятельности в школе вашего ребёнка. Если необходимо пожалуйста попросите кого нибудь перевести это сообщение.	РУССКИЙ
Waaalidiinta/masuuliinta ubadka: Ogaysiiskaan muhiimka ah wuxuu ku saabsan yahay arrimaha iman doona ee laga qaban doono dugsiga ilmahaaga.	SOMALI
Estimados padres/guardianes: Este importante aviso está relacionado con una actividad a realizarse en la escuela de su niño o niña. De ser necesario, por favor haga que le traduzcan este aviso.	ESPAÑOL
Minamahal na magulang/tagapag-alaga: Ang abisong ito ay napakaimporante. Ito ay tungkol sa isang gawain sa eskuwela para sa inyong batang anak/alaga. Mangyaring ipasalin ang abisong ito.	TAGALOG
Sevgili Veliler: Bu önemli bildiri çocuğunuzun okulunda uygulanacak olan bir aktivite ile ilgilidir. Gerekirse bildiriyi tercüme ettiriniz.	TÜRKÇE
Шановні батьки/опікуни. Це важливе повідомлення стосується майбутньої діяльності у школі вашої дитини. Якщо необхідно, попрохайте перекласти це повідомлення.	УКРАЇНСЬКА
والے کام کے مطعلق مے پیارے والدین یہ زروری نوٹس اپ کے بچے کے سکول میں فون	آردو

Kińh gôĩ quyù vò phụ huynh/Quyù vò giám hoậ: Thoâng baùo naøy raát quan troïng. Noäi dung laø quan taâm veà sinh hoaït sắp tôi cuûa con quyù vò taïi tröôøng. Neáu cần thiết, xin nhôø ngöôøi naøo hieåu tieáng Anh dòch thoâng baùo naøy cho quyù vò.

TIEÁNG VIEÄT

NOTE: School coordinator may provide this translation notice to parents/guardians to indicate whether the parental/guardian consent materials need to be translated, if necessary.

State Field Test Letter

(yellow highlight for mail merge; red for customization)

[Date]

[Title] [Name First] [Name Last]
[Title/Department]
[State]
[Address 1]
[Address 2]
[City], [State] [Zip code]

Dear [Title] [Name Last]:

The United States is participating in an important international study in 2021: the Progress in International Reading Literacy Study (PIRLS). Since 2001, PIRLS has measured trends in reading achievement at grade 4 in countries around the world, including the United States. Results from PIRLS are used by researchers and policymakers to chart national progress against international standards and other countries around the world, informing national discussions about international competitiveness.

Some schools in your state have been randomly selected to participate in the international field test for PIRLS in the spring of 2020. I am writing to ask your agency to support the participation of those schools in the field test. The purpose of the field test is both to determine whether new questions are valid and fair for U.S. students and to help ensure that PIRLS field operations will be effective for the main study in 2021. For the first time, PIRLS will be completely electronic, and administered on a tablet with a keyboard.

PIRLS is described in more detail in the enclosed materials. For information on the confidentiality of the data collected, please see the enclosed FAQ. While participation in this study is voluntary, your support of school participation in your state is invaluable so that the United States has a nationally representative sample of schools across the country.

Within the next few weeks, your NAEP State Coordinator, [NAEP State Coordinator], will contact sampled school districts and schools to discuss participating in the field test. In the meantime, if you have questions about the study, please do not hesitate to call Laura Egan at Westat at 301-294-3840 or send an email to LauraEgan@westat.com. Westat is under contract to NCES to collect the PIRLS data. You may also get more information about this study by contacting Dr. Sheila Thompson at NCES at (202) 245-8330 or sheila.thompson@ed.gov, or by visiting the PIRLS website at http://nces.ed.gov/surveys/PIRLS.

Thank you for your time and support of this important international study.

Sincerely,

Peggy G. Carr, Ph.D. Associate Commissioner, NCES

cc: [State assessment director]
[NAEP State Coordinator]

Enclosures

School District PIRLS Field Test Letter

(yellow highlight for mail merge; red for customization)
[Date]
[Title] [Name First] [Name Last]
[School District]
[Address 1]
[City], [State] [Zip code]

Dear [Title] [Name Last]:

The United States is participating in an important international study in 2021: the Progress in International Reading Literacy Study (PIRLS). Since 2001, PIRLS has measured trends in reading achievement at grade 4 in countries around the world, including the United States. Results from PIRLS are used by researchers and policymakers to chart national progress against international standards and other countries around the world, informing national discussions about international competitiveness.

One or more schools in your district have been randomly selected to participate in the PIRLS field test in the spring of 2020. I am writing to ask your agency to support the participation of those selected schools. The purpose of the PIRLS field test is both to determine whether new questions are valid and fair for U.S. students and to help ensure that PIRLS field operations will be effective for the main study in 2021. For the first time, PIRLS will be completely electronic, and administered on a tablet with a keyboard.

Participating schools will receive \$200, and each school's PIRLS school coordinator (the school staff person designated to work with PIRLS staff) will receive \$100 as a thank you for his or her time and effort. The school administrator and selected teachers will each be asked to complete a questionnaire. Teachers will receive \$20 as a thank you for completing the questionnaire. Each student who participates will receive a small gift as a token of appreciation.

PIRLS is described in more detail in the enclosed materials. For information on the confidentiality of the data collected, please see the enclosed FAQ. While participation in this study is voluntary, your support of school participation in your district is invaluable so that the United States has a nationally representative sample of schools across the country.

Within the next few days, a representative of PIRLS will contact the following school or schools in your district that have been selected for the field test: [LIST SAMPLED SCHOOLS HERE...].

If you have any questions, please do not hesitate to call the PIRLS Help Desk at 1-855-951-1215 or send an email to PIRLS@westat.com. You may also get more information about this study by contacting Dr. Sheila Thompson at NCES at (202) 245-8330 or sheila.thompson@ed.gov, or by visiting the PIRLS website at http://nces.ed.gov/surveys/PIRLS.

Thank you for your time and support of this important international study.

Sincerely,

[Name of Chief State School Officer]

Enclosures

cc: [State Testing Director]

[District Test Coordinator]
[NAEP State Coordinator]

School PIRLS Field Test Letter

(yellow highlight for mail merge; red for customization)
[Date]
[Title] [Name First] [Name Last]
[School District]
[Address 1]
[City], [State] [Zip code]

Dear [Title] [Name Last]:

I am writing to inform you that [school name] has been randomly selected to represent schools across the United States by participating in an important international study in 2021: the Progress in International Reading Literacy Study (PIRLS). Since 2001, PIRLS has measured trends in reading achievement at grade 4 in countries around the world, including the United States. Results from PIRLS are used by researchers and policymakers to chart national progress against international standards and other countries around the world, informing national discussions about international competitiveness.

In preparation for the 2021 assessment, the United States is participating in a field test in the spring of 2020. The purpose of the field test is both to try out new questions and to help ensure that operational procedures will be effective in the 2021 assessment. For the first time, PIRLS will be completely electronic, and administered on a tablet with a keyboard.

NCES recognizes the burden of assessments on schools and works to reduce that burden as much as possible both in terms of time and resources. PIRLS will sample two classes of fourth-graders in your school. A school administrator and teachers of the selected students will be asked to complete a questionnaire. As a token of appreciation for participating in PIRLS, your school will receive \$200. Your school's PIRLS school coordinator (a staff person designated to work with PIRLS staff) will receive \$100 for his or her time and effort. Teachers of selected students will receive a \$20 Amazon gift card for completing a questionnaire. Students who participate in the test will receive a small token of appreciation.

PIRLS is described in more detail in the enclosed materials. For information on the confidentiality of the data collected, please see the enclosed FAQ. While participation in this study is voluntary, your school's participation is invaluable so that the United States has a nationally representative sample of schools across the country.

Your scheduled assessment date is [Assessment date]. Within the next few days, a representative of PIRLS will contact you to discuss your participation. If you have any questions, please do not hesitate to call the PIRLS Help Desk at 1-855-951-1215 or send an email to PIRLS@westat.com. You may also get more information about this study by contacting Dr. Sheila Thompson at NCES at (202) 245-8330 or sheila.thompson@ed.gov, or by visiting the PIRLS website at http://nces.ed.gov/surveys/PIRLS.

Your participation in the field test for PIRLS 2021 is very important to its success. Thank you for your time and for supporting this important international study.

Sincerely,

[Name of Coordinator]
NAEP State Coordinator

cc: [District Test Coordinator]

Enclosures

PIRLS Field Test Letter to School Coordinator

(yellow highlight for mail merge; red for customization)

[DATE]

[School Name]
[School Address]
[School City], [State] [Zip Code]

Dear [School Cordinator],

We are looking forward to working with you and your school this school year on the Progress in International Reading Literacy Study (PIRLS). As the designated school coordinator for PIRLS you play a critical role in assisting us with study preparations. We appreciate your assistance, particularly given the many demands on your time.

The attached document, PIRLS School Coordinator Responsibilities, will provide you with an overview of PIRLS, as well as a list of tasks and timeline needed to prepare for PIRLS data collection. The first step is to provide a list of the 4th grade classes in your school, so that we may select the classes and students who will be invited to participate. This step is critically important, and we would appreciate your help in completing this task within one week of returning from winter break.

A PIRLS study representative will contact you shortly to answer questions you may have and to begin discussing data collection logistics. In-school data collection is scheduled to take place during March and April 2020. The student data collection will include a reading assessment and background questionnaire. For the first time, PIRLS will be completely electronic, and administered on a tablet with a keyboard that we provide.

Westat will provide a trained test administrator (TA) to conduct the student sessions and to assist with the parental permission form process. A school administrator and the teachers of selected classes will also be asked to complete a questionnaire. They will be contacted separately, and their responses will be collected through a web-based application or hard-copy survey. The data collected during the field test will permit assessment developers to test new questions to ensure fairness for U.S. students and to allow us to fine tune operational procedures for the 2021 assessment.

We sincerely appreciate your help in preparing for the session at your school and in ensuring that PIRLS is a success. Each school's participation is critical to the success of the study, and reports will not identify participating districts, schools, students, or individual staff.

If you have any questions, please contact us at 1-855-951-1215 or by email at PIRLS@westat.com. Thank you for your support of education through participating in PIRLS.

Sincerely,

[NAEP State Coordinator]

Enclosures

PIRLS School Coordinator Responsibilities

As the PIRLS school coordinator (SC), you play an important role in the success of the study. Westat will provide a trained test administrator (TA) to conduct the student sessions and to assist you as much as possible. But we will need to rely on you to complete certain tasks so that data collection will be successful.

Study Details

The field test phase of PIRLS consists of the following:

Student Reading Assessment and Questionnaire – Students in selected classrooms will be administered a reading assessment and background questionnaire. For the first time PIRLS will be completely electronic, and administered on a tablet with a keyboard. This new format for the assessment is called digital PIRLS.

- TA from Westat will conduct the student sessions at your school, and each participating student will receive a thank you gift.
- School Administrator Questionnaire The school administrator or designee will complete a questionnaire about school characteristics, enrollment, resources, policies, and the learning environment. The questionnaire may be completed online or via hardcopy and will take about 40 minutes to complete. Westat will send information to you to distribute to the person who is designated to answer the school administrator questionnaire.
- School Teacher Questionnaire Teachers of selected classrooms will complete a questionnaire regarding their teaching experience, available resources, and instructional practices. The questionnaire may be completed online or via hardcopy and will take about 40 minutes to complete. Westat will send information to you to distribute to selected teachers.

For additional information, you may visit our website at: www.MyPIRLS.com.

Your Responsibilities

You have been asked to complete several tasks prior to the student data collection sessions that will take place in the spring of 2020. These include providing student information, working with Westat on the session logistics, assisting with parental consent form distribution and receipt, and helping to coordinate school staff surveys.

We will use the PIRLS secure website to exchange information, such as class and student lists. Please visit: www.MyPIRLS.com and log-in with the following information:

Study ID: ######### Password: ######

Table 1 shows the activities you will be asked to perform and a timeline for these activities.

Table 1. Activities Timeline

Provide information on 4 th grade classes using the Class Listing Form. Complete Student Listing Form for selected class(es) Coordinate session logistics (dates, times, locations, consent type) Notify teachers, selected students, and parents of the study and benefit of participating Within one week of returning from winter break At least 3 weeks of receipt of request scheduled session
Listing Form. break Complete Student Listing Form for selected class(es) selection of classes Coordinate session logistics (dates, times, locations, consent type) Notify teachers, selected students, and parents of the study and benefit of
Complete Student Listing Form for selected class(es) Coordinate session logistics (dates, times, locations, consent type) Notify teachers, selected students, and parents of the study and benefit of Within 3 weeks of receipt of request At least 3 weeks prior to scheduled session
for selected class(es) Coordinate session logistics (dates, times, locations, consent type) Notify teachers, selected students, and parents of the study and benefit of selection of classes Within 3 weeks of receipt of request receipt of request students 3 weeks prior to scheduled session
Coordinate session logistics (dates, times, locations, consent type) Notify teachers, selected students, and parents of the study and benefit of Within 3 weeks of receipt of request receipt of request selected students as weeks prior to scheduled session
(dates, times, locations, consent type)receipt of requestNotify teachers, selected students, and parents of the study and benefit ofAt least 3 weeks prior to scheduled session
consent type) Notify teachers, selected students, and parents of the study and benefit of At least 3 weeks prior to scheduled session
Notify teachers, selected students, and parents of the study and benefit of At least 3 weeks prior to scheduled session
students, and parents of the study and benefit of
study and benefit of
,
participating
F
Distribute parental consent
forms to all selected students scheduled session
Monitor return of consent During the 3 weeks from
forms; distribute reminder distribution to data
letters as needed. Collect collection day
returned, signed forms and
submit to TA.
Notify/remind teachers and One week prior and one
students about the data day prior to session
collection sessions
Assist the TA with getting the On the day of the
students to the sessions session
Coordinate completion of the Two weeks prior to the
administrator and teachers' student session
questionnaires.

Providing Student Information

We will select one or two classes per school, depending on the number of classes available at grade 4. Please submit the Class Listing Form (CLF) (including all classes that account for each student in 4th grade). The CLF should be uploaded to the secure PIRLS website. The student sample will consist of all students in the selected classes.

We will then ask you to complete the Student Listing Form (SLF) for selected class(es) to provide information on the students in those classes (e.g., name, IEP/ELL

status class, date of birth, gender). SLF should be uploaded to the secure PIRLS website.

Assisting with Student Session Logistics

In order to minimize disruption at the school on the day of the student data collection, it is crucial that arrangements be made in advance. These arrangements include:

- Confirm the dates for the assessment, and put it on the school calendar.
- Determine the location and time(s) of the student session(s): will the student sessions take place in the classrooms or will a separate room be reserved? If there are multiple classes sampled, will the administration be conducted together or separately?
- Determine parental permission type (implied/ passive or written/active). Determine best method of distributing consent forms, tracking returned, signed forms, collecting returned forms, and submitting to the PIRLS TA.
- Work with the TA to identify students with special needs.
- Notify teachers and students in selected classrooms about PIRLS, the importance of participating, and explain test day activities.
- Contact parents to encourage them to return the signed consent form (if applicable).

Parental Permission

Parental permission materials will be supplied by Westat a few weeks before the scheduled session. We can either mail them directly to parents or ask that you distribute the parent permission forms to the sampled students.

- Most schools use implied/passive permission (which means students only return a form if their parent denies permission to participate), as this option lessens the burden on school staff and results in higher participation rates. If you are using this permission type, please record parent refusals onto the student tracking form (STF) which will be provided with the permission forms.
- Some schools require written/active consent. If your school requires active consent, parents are asked to return signed permission forms to the school coordinator. Please keep track of the return of these forms on the STF. Please make sure any returned forms have one "box" checked, a

parent/guardian signature (not just a printed name) and the name of the student.

Your TA will be in contact with you to track the return of consent forms, as well as exclusion statuses for students. Reminder forms will be sent home as needed. The TA will check the permission forms on the day of the first session to make sure we do not include anyone whose parents have not granted permission. Please keep the returned parent permission forms in a locked or secure location. Your TA will mail any returned forms from your school at the end of data collection to Westat for secure maintenance of records. Please let him/her know if you need to retain copies.

Assist on the Day of Student Sessions

The PIRLS TA will arrive at the school about an hour before the student session. In order to have valid results from the study, we need as many sampled students to participate as possible. We are depending on you to make certain the students and teachers are aware of the date, time, and location for their participation and to generate enthusiasm. This often makes the difference in high student participation. You may want to advertise PIRLS throughout the school and classroom or make a PA announcement about the study the day before and the day of the session to generate interest and encourage participation.

Token of Appreciation

As a token of our appreciation for your time and energy with PIRLS, you will receive a total of \$100 after the student session has been completed.

THANK YOU for your help to make PIRLS a success! We greatly appreciate your time and assistance!

School Questionnaire PIRLS Field Test Letter

(yellow highlight for mail merge; red for customization)

[Date]

[Title] [Name First] [Name Last] https://portal.mypirls.com [School] [Address 1] [City], [State] [Zip code]

Web

Address:

Your Study ID: [Study ID]
Your Password: [Password]

Dear [Title] [Name Last]:

The United States is participating in an important international study in 2021: the Progress in International Reading Literacy Study (PIRLS). Since 2001, PIRLS has measured trends in reading achievement at grade 4 in countries around the world, including the United States. Results from PIRLS are used by researchers and policymakers to chart national progress against international standards and other countries around the world, informing national discussions about international competitiveness. In preparation for the 2021 assessment, [school name] is participating in a field test in the spring of 2020. The purpose of the field test is both to try out new questions and to help ensure that operational procedures will be effective in the 2021 assessment.

We are asking you to complete a 40-minute questionnaire to provide insight into the practices and resources at your school. The survey is designed to be completed by you or a staff person you designate who can provide information about the characteristics of the school, its enrollment, resources, policies, and learning environment. The questionnaire may be completed by hardcopy or online using a secure website. To access the questionnaire online, please use the web address and unique study ID and password provided on this letter. If completing the questionnaire by hardcopy, please use the enclosed business reply envelope to return the completed questionnaire to us. You may also give the completed hard copy questionnaire to the PIRLS school coordinator at your school.

For information on the confidentiality of the data collected, please see the enclosed FAQ. While participation in this questionnaire is voluntary, your participation is invaluable.

If you have any questions, please do not hesitate to call the PIRLS Help Desk at 1-855-951-1215 or send an email to PIRLS@westat.com. You may also get more information about this study by visiting the PIRLS website at http://nces.ed.gov/surveys/PIRLS. If you have questions about your rights as a study participant, you may contact Laura Egan at 301-294-3840 or email LauraEgan@westat.com.

Your participation in the field test administrator questionnaire for PIRLS 2021 is very important to its success. Thank you for your time and for supporting this important international study.

Sincerely,

Peggy G. Carr, Ph.D. Associate Commissioner, NCES

Enclosures

Teacher Questionnaire PIRLS Field Test Letter

(yellow highlight for mail merge; red for customization)

[Date]

[Title] [Name First] [Name Last] https://portal.mypirls.com [School] [Address 1] [City], [State] [Zip code]

Web

Address:

Your Study ID: [Study ID]
Your Password: [Password]

Dear [Title] [Name Last]:

The United States is participating in an important international study in 2021: the Progress in International Reading Literacy Study (PIRLS). Since 2001, PIRLS has measured trends in reading achievement at grade 4 in countries around the world, including the United States. Results from PIRLS are used by researchers and policymakers to chart national progress against international standards and other countries around the world, informing national discussions about international competitiveness. In preparation for the 2021 assessment, [School Name] is participating in a field test in the spring of 2020. The purpose of the field test is both to try out new questions and to help ensure that operational procedures will be effective in the 2021 assessment.

We are asking you to complete a 40-minute questionnaire to provide insight into your teaching experience and available resources and instructional practices at your school. You may complete the questionnaire by hardcopy or online using a secure website. To access the questionnaire online, please use the web address and unique study ID and password provided on this letter. If completing the questionnaire by hardcopy, please use the enclosed business reply envelope to return the completed questionnaire to us. You may also give the completed hard copy questionnaire to the PIRLS school coordinator at your school.

You will receive a \$20 Amazon gift card within a few weeks of completing the questionnaire as a token of our appreciation.

For information on the confidentiality of the data collected, please see the enclosed FAQ. While participation in this questionnaire is voluntary, your participation is invaluable.

If you have any questions, please do not hesitate to call the PIRLS Help Desk at 1-855-951-1215 or send an email to PIRLS@westat.com. You may also get more information about this study by visiting the PIRLS website at http://nces.ed.gov/surveys/PIRLS. If you have questions about your rights as a study participant, you may contact Laura Egan at 301-294-3840 or email LauraEgan@westat.com.

Your participation in the field test teacher questionnaire for PIRLS 2021 is very important to its success. Thank you for your time and for supporting this important international study.

Sincerely,

Peggy G. Carr, Ph.D. Associate Commissioner, NCES

Enclosures

PIRLS 2021 Study Brochure Content: 8 1/2 X 11in Tri-fold

Title page: PIRLS USA Logo

Map of world

Progress in International Reading Literacy Study (PIRLS) 2021

Inside panels:

What is PIRLS?

The Progress in International Reading Literacy Study (PIRLS) is an international assessment and research project designed to measure reading achievement at the fourth grade, as well as school and teacher practices related to instruction. PIRLS was previously assessed in 2001, 2006, 2011, and 2016 with the United States participating in all past assessments. In 2021, PIRLS will involve students from more than 50 countries, including the United States. For the first time, PIRLS will be completely electronic, and administered on a tablet with a keyboard. This new format for the assessment is called digitalPIRLS.

PIRLS is sponsored by the International Association for the Evaluation of Educational Achievement (IEA) and conducted in the United States by the National Center for Education Statistics (NCES), part of the U.S. Department of Education.

Why is PIRLS important?

PIRLS provides a unique opportunity to compare the reading of U.S. fourth-grade students with that of their peers in countries around the world. PIRLS complements what we learn from national assessments by identifying the strengths and weaknesses of student performance relative to students around the world. The results inform national discussions about education as well as international competitiveness.

PIRLS provides valuable benchmark information on how U.S. students compare to students around the world, allows educators and policymakers to examine other educational systems for practices that could have application to the United States, and contributes to ongoing discussions of ways to improve the quality of education of all students.

What type of assessment is PIRLS?

PIRLS is developed through an international consensus-building process involving input from U.S. and international experts in reading and measurement. In a final step, the assessment is endorsed as suitable by all participating countries. The assessment contains a mix of questions: some require students to select appropriate responses, while others require that students provide written answers. Examples of released PIRLS items are available at http://nces.ed.gov/surveys/pirls/released.asp.

The new version of PIRLS (digitalPIRLS) will be administered in a fully digital format, on a tablet with a keyboard.

Key findings from PIRLS 2016

At grade 4, the U.S. average reading score (549) was higher than the PIRLS international average of 500. The U.S. was among the top 11 education systems (10 education systems had higher averages and 15 were not measurably different) and scored higher, on average, than 30 education systems.

In the new 2016 ePIRLS online assessment the U.S. average score was 557, which was lower than the averages for 3 education systems, higher than the average for 10 education systems, and not measurably different from the averages for 2 education systems.

Back panels:

Other information collected by PIRLS

PIRLS is more than an assessment of student knowledge in reading. PIRLS also considers the context in which learning occurs. Students, teachers, and schools are asked about a variety of aspects of the environments in which content is taught, learned, practiced, and applied. In this way, PIRLS provides each country with a rich source of information on the factors influencing reading achievement.

Countries that participated in PIRLS and ePIRLS in 2016

Education system	2016	
	PIRLS	ePIRLS
Australia	•	
Austria	•	
Azerbaijan	•	
Bahrain	•	
Belgium (Flemish)-BEL	•	
Belgium (French)-BEL	•	
Bulgaria	•	
Canada	•	•
Chile	•	
Chinese Taipei	•	•
Czech Republic	•	
Denmark	•	•
Egypt	•	
England-GBR	•	
Finland	•	
France	•	
Georgia	•	•
Germany	•	
Hong Kong-CHN	•	
Hungary	•	
Iran, Islamic Republic of	•	
Ireland	•	•
Israel	•	•
Italy	•	•
Kazakhstan	•	
Kuwait	•	
Latvia	•	
Lithuania	•	
Macao-CHN	•	
Macedonia, Republic of		
Malta	•	
Morocco	•	
Netherlands	•	
New Zealand	•	
Northern Ireland-GBR	•	
Norway	•	•
Oman	•	-
Poland	•	
Portugal	•	•
Qatar		•
Russian Federation		
Saudi Arabia		
Singapore		
onigapore	•	

Slovak Republic	•	
Slovenia	•	•
Spain	•	
Sweden	•	•
Trinidad and Tobago	•	
United Arab Emirates	•	•
United States	•	•

Study Authorization and Confidentiality

NCES is authorized to conduct this study under the Education Sciences Reform Act of 2002 (ESRA 2002, 20 U.S.C. §9543). Information collected will help the U.S. Department of Education's ongoing efforts to benchmark student achievement in the United States. Participation is voluntary. All of the information provided by school staff and students may be used only for statistical purposes and may not be disclosed, or used, in identifiable form for any other purpose except as required by law (20 U.S.C. §9573 and 6 U.S.C. §151). The U.S. Office of Management and Budget has approved the data collection under OMB # 1850-0645. Individual responses will be combined with those from other participants to produce summary statistics and reports.

PIRLS USA logo goes here IES / NCES logo goes here

For questions about PIRLS 2021, contact the PIRLS Help Desk at 1-855-951-1215 or email PIRLS@westat.com.

PIRLS Field Test FAQ

Progress in International Reading Literacy Study

Frequently Asked Questions

PIRLS Field Test (Spring 2020)

What is PIRLS?

The Progress in International Reading Literacy Study (PIRLS) is an international assessment and research project designed to measure trends in reading achievement at the fourth-grade level as well as school and teacher practices related to instruction. Since 2001, PIRLS has been administered every 5 years. PIRLS 2021, the fifth study in the series, will involve students from more than 50 countries, including the United States. For the first time, PIRLS will be completely electronic and administered on a tablet with a keyboard. This new format for the assessment is called digitalPIRLS.

What is the field test for?

Field tests are a critical part of the development of test questions for assessments like PIRLS. Field tests (small-scale, trial runs of an assessment) allow assessment developers to try out new questions to determine their performance when administered to students around the world. The results of the U.S. field test will help assessment developers to determine specific wording or content that may put U.S. students at a disadvantage relative to students in other countries. It will also allow the U.S. to fine tune operational procedures for the 2021 assessment.

Why was my school selected for participation?

Your school was randomly selected so that the overall U.S. field test sample will be representative of the overall U.S. school population. Field-testing on a diverse sample of students from a variety of schools, locations, and backgrounds ensures that the assessment wording and concepts are not regionally, culturally, or socially biased.

Why should my school and students participate?

PIRLS informs national discussions about education policy as well as international competitiveness. By participating, students ensure fairness in the questions that will be used in the main study in 2021. Field-testing the assessment questions will identify specific wording and content that could disadvantage U.S. students in the main study. Students' efforts in the field test help ensure that the achievement of our students is accurately and fairly reported.

Is it possible that my school will be selected for the main study as well as the field test?

It is highly unlikely that schools selected for the field test will be selected for the 2021 main study.

Will all our fourth-grade students be asked to participate?

Probably not, unless your school only has two grade 4 classrooms. Students with disabilities and English-Language learners may also be excused.

Who conducts the PIRLS assessment?

The entire assessment process will be conducted by trained staff from Westat, a research organization under contract with the National Center for Education Statistics in the U.S. Department of Education. NCES is authorized to conduct this study under the Education Sciences Reform Act of 2002 (ESRA 2002, 20 U.S.C. §9543) and approval of the U.S. Office of Management and Budget under OMB # 1850-0645.

How are the teacher and school questionnaires administered?

The teacher and school questionnaires are administered either online from a secure website or via a hardcopy form. Teacher questionnaires take about 40 minutes to complete and ask teachers questions about their experience, available resources, and instructional practices. School questionnaires take about 40 minutes to complete and ask about school practices and resources.

Do teachers need to help administer the assessment?

No, Westat field staff will visit the school on the day of the assessment, bringing with them all the materials required. These field staff will administer the assessments to students.

When will the field test be conducted?

The field test will be conducted between March 1 and April 15, 2020. Westat will work with schools to identify an assessment date convenient for the school in that time period.

Where will the field test be conducted?

The assessment will be conducted in the schools that are selected to participate.

How long does the field test take?

The field test assessment will take approximately 2.5 hours, including time for directions.

What will happen with the collected data?

The field test data will be used to evaluate whether the assessment fairly and accurately measures student's knowledge and skills in all participating countries. All of the information provided by school staff and students may be used only for statistical purposes and may not be disclosed, or used, in identifiable form for any other purpose except as required by law (20 U.S.C. §9573 and 6 U.S.C. §151). Reports of the findings from the field test will not identify participating districts, schools, students, or individual staff. Individual responses will be combined with those of other participants to produce summary statistics and reports.

Are schools required by federal law to participate?

No. School participation is voluntary. However, we hope you will participate in this study so that students like those in your school are accurately and fairly represented.

What are the benefits?

The nation as a whole benefits from PIRLS by having a greater understanding of how the reading knowledge and skills of U.S. 4th graders compare with 4th graders from other countries. The country benefits from the field test by ensuring that the questions used in the main study are fair and appropriate for U.S. students. To thank participating schools and individuals for their time and effort we offer tokens of appreciation: schools that participate in PIRLS will receive \$200 and the school coordinator (staff person designated to assist with the study) will receive \$100. Teachers who complete a survey will receive \$20, and each student who participates will receive a small gift.

Where can I find more information about PIRLS?

Visit the PIRLS website at http://nces.ed.gov/surveys/pirls/index.asp.

For additional information about PIRLS 2021, contact the PIRLS U.S. home office at 1-855-951-1215 or email PIRLS@westat.com.

Summary of School Activities: PIRLS Field Test (Spring 2020)

Summary of School Activities: PIRLS Field Test						
	November- January-March 2020 March-April 2020					
	December 2019	Prior to assessment day	Assessment day	Benefits		
Principal	 Designate a school coordinator 	 Complete a brief School Questionnaire on the characteristics of the school, its enrollment, resources, policies, and learning environment (available online or hardcopy) Share the importance of participation in the study with school staff 	 Support assessment day activities Encourage students to participate and do their best on the assessment 	 Represent other similar U.S. schools Receive a \$200 check for the school 		
School coordinator	Confirm an assessment date convenient for your school	 Arrange the day and location for the PIRLS sessions Confirm dates and location with PIRLS assessment staff Provide class list, student list, and contact information for grade 4 teachers Notify teachers, selected students, and students' parents of the study and benefit of participating Work with assessment staff to identify students with special needs Coordinate the principal's completion of the School Questionnaire (online or hardcopy) Coordinate the teacher's completion of the Teacher Questionnaire (online or hardcopy) Collect parental consent forms where required and submit to PIRLS staff 	 Confirm spaces for assessment are problem-free Collect complete School and Teacher Questionnaires (if not completed online) and give to assessment staff Ensure all sampled students attend the assessment sessions Meet with assessment staff and provide feedback about the assessment process 	Receive a \$100 check		
Teachers of eligible courses		 Complete Teacher Questionnaire and return to school coordinator prior to assessment day (if not completed online) 		 Receive a \$20 Amazon gift card Represent the United States in preparations for the international study 		
Selected Students			 Attend the assessment session, complete the assessment and Student Questionnaire 	 Receive a small thank-you gift Represent the United States in preparations for the international study 		
Westat's assessment staff	 Work with the school to set assessment dates Help school coordinator with assessment details and logistics Protect school and student confidentiality 	 Call the school coordinator to discuss assessment day location(s) and student participation Select student sample and notify school of selected students Provide School and Teacher Questionnaires to the school coordinator for distribution 	 Conduct assessments from start to finish Furnish all the assessment materials, pencils, and test booklets Conduct a brief debriefing interview with the school coordinator at the end of the assessment Maintain security of all materials 	Ensure quality and uniformity of data collected across the United States		

For additional information, go to https://nces.ed.gov/surveys/pirls/.

OMB# 1850-0645 (expires 04-30-22)

Email to School Coordinator (SC) for PIRLS Registration and to Provide School Information (PSI)

(Yellow highlight for merge data fields; red font for customization)

Dear SC:

We hope that this finds you well and enjoying another terrific school year! We are following up with you to remind you to put the 2020 Progress in International Reading Literacy Study (*PIRLS*) field test assessment date, [date], on your school calendar at [school name]. We appreciate your commitment to PIRLS, and we know your students will be excited and proud to represent U.S. students in this important international assessment. The PIRLS team looks forward to working with you to coordinate PIRLS in your school.

A sample of your grade 4 classes will be taking PIRLS. In most schools, PIRLS will randomly select about two classes to participate in the assessment.

You will have a number of responsibilities critical to making PIRLS a success. Please review the attached *Summary of School Activities* for an overview of these responsibilities. The PIRLS website (www.MyPIRLS.com) will assist you with these responsibilities and provide information about the assessment. You can refer to the attached *PIRLS Registration and Provide School Information (PSI) Guide* to assist you through the immediate next steps. Please register on MyPIRLS using this registration ID: [PIRLS school registration ID].

Once you have registered, please make sure to complete the questions on the **Provide School Information** page on the PIRLS website.

The timeline below provides an overview of these activities:

- Today Register on MyPIRLS and answer the questions on the MyPIRLS Provide School Information page.
- January Prepare and submit a list of classes on the Submit Class List. Once classes are submitted, PIRLS staff will inform you of the selected classes and will email you to submit the list of students in selected classes on the Student List page of MyPIRLS. The PIRLS team will contact you in January with directions for submitting the class and student lists.

January through March -

- Receive a packet of PIRLS materials, including the Facts for Parents about PIRLS, and sample parent/guardian notification letters. These materials will also be available on the MyPIRLS website.
- Review lists of students and teachers.
- An assigned PIRLS representative will contact you to discuss assessment logistics and accommodations for students with disabilities or English language learners.
- Notify parents/guardians that their children have been selected for the assessment. A sample parent/guardian notification letter will be available on the MyPIRLS website for you to customize and print on your school letterhead.

• One week before the assessment – Notify teachers in advance, and remind them to complete an online PIRLS Teacher Questionnaire, which should have been emailed to them by the PIRLS Team. Request that the school principal complete the PIRLS School Questionnaire as well.

Thank you in advance for your cooperation and effort in helping to coordinate this important assessment. If you have any questions, please feel free to contact the PIRLS Help Desk at 1-855-951-1215 or PIRLS@westat.com. You may also get more information about this study by visiting the PIRLS website at https://nces.ed.gov/surveys/pirls/.

Sincerely,

The PIRLS Team

Attachment: Summary of School Activities PIRLS Registration and PSI Guide

The National Center for Education Statistics (NCES) is authorized to conduct this study under the Education Sciences Reform Act of 2002 (ESRA 2002, 20 U.S.C. §9543), and to collect students' education records from educational agencies or institutions for the purpose of evaluating federally supported education programs under the Family Educational Rights and Privacy Act (FERPA, 34 CFR §§ 99.31(a)(3) (iii) and 99.35). All of the information provided by school staff and students may be used only for statistical purposes and may not be disclosed, or used, in identifiable form for any other purpose except as required by law (20 U.S.C. §9573 and 6 U.S.C. §151). In the United States, PIRLS is conducted by NCES, part of the U.S. Department of Education, and the data are being collected by Westat. The U.S. Office of Management and Budget has approved the data collection under OMB # 1850-0645.

PIRLS Registration and Provide School Information (PSI) Guide

Registration + Username/Password

In order to prepare for the 2020 PIRLS field test in grade 4, you must log in to the PIRLS website (www.MyPIRLS.com). If you have never logged in to the website for the 2020 PIRLS field test and cannot find the registration ID number provided to you by email, please contact the PIRLS Help desk at 1-855-951-1215 or PIRLS@westat.com.

- 1. Once you have your registration ID number, go to the www.MyPIRLS.com website and click "Please register."
- 2. Enter your registration ID and click "Continue."
- 3. Make sure to confirm the district and school name shown at the top of the page are correct. Then follow the instructions to enter your name and other contact info. If you will be handling most of the PIRLS tasks at your school, make sure to click "Are you the school coordinator for?"

District:	
School Name:	
MyPIRLS Registration ID:	
First Name:	
Last Name:	
Telephone:	
Extension:	
Email:	
Confirm Email Address:	
are you the school coordinator for ?	
	Create your own password using the following criteria:
	Must have 8-14 characters
	Must have all of the following:
	 Uppercase(letter) Lowercase(letter)
	Numerical(digit)
	 Special character (*!,~%@#\$?^+=&)
	Sample password: KnightsR#1
Password:	
Confirm Password:	

- 4. Then create a password that meets the password criteria and click **Register**.
- 5. Once created, your username will be emailed to you. Your username is **not** your email address.
- 6. If you check the "Are you the school coordinator for?" box, you will get an additional email with a Summary of upcoming activities.

Site Home Page

When you first log in, you will see your school name, grade, and assessment date at the top banner. Please make sure those fields are accurate. If not, contact PIRLS@westat.com.

Welcome to the PIRLS 2020 Field Test!

Your school is participating in the field test for the Progress in International Reading Literacy Study (PIRLS) to be conducted in 2020 in grade 4. Students in schools selected for grade 4 will take a digitally-based assessment of reading.

This website will help school coordinators prepare for the upcoming PIRLS Field Test. Each assessment will be administered by trained PIRLS representatives. Thank you for helping your school participate in this important assessment.

The "What You Need to Do" menu on the left will guide you through these activities. You will need to visit this website several times throughout the next few months, so remember your MyPIRLS username and password. You will be asked to update your password every 90 days. Use the left-hand menu to complete the tasks listed below.

- Provide School Information—Late Fall, 2019
- Submit Class List—Mid-January, 2020
- Submit Student List—Mid-January, 2020
- Prepare for Assessment—February, 2020

The "What You Need to Do" menu on the left will guide you through the upcoming PIRLS activities. You will need to visit this website several times throughout the next few months, so remember your MyPIRLS username and password. You will also be asked to update your password every 120 days. The change password link is at the top right of the page.

To get started, use the left-hand menu to complete the tasks listed below.

- Provide School Information—Late Fall, 2019
- Submit Class List—Mid-January, 2020
- Submit Student List—Mid-January, 2020
- Prepare for Assessment—February, 2020

<u>Home</u>

What You Need To Do

Provide School Information

Submit Class List

Submit Student List

Prepare for Assessment

What You Need To Know

Documents

Important Websites

Contact Us

Provide School Information (PSI)

The first step in MyPIRLS is to complete the **Provide School Information** page. Click the **Provide School Information** link at the left-hand menu to access this page.

On the PSI page, the information on the left is the current information available for your school. Please make updates in the fields on the right if the current information on the left is blank or incorrect. Make sure to complete both the "School Contact Information" and "School Characteristics" sections. Then click Save.

Note: You will see this red text banner below until all required fields are filled out completely:

This section is incomplete, please review the _ missing fields below. ()

	School Contact Information
Current	New
School Name:	
School Address 1:	
School Address 2:	
City:	
State:	
Zip Code:	
Principal Prefix:	
Principal Firstname:	
Principal Lastname:	
Principal Suffix:	
Telephone Number: Ext:	Ext:
Email:	
School Coordinator Prefix:	
School Coordinator Firstname:	
School Coordinator Lastname:	
School Coordinator Suffix:	
School Coordinator's Title:	
Telephone: Ext:	Ext:
Fax:	
Email:	
	School Characteristics
Date school starts spring break:	
Date school returns from spring break:	
Last day of school for the current school year:	
Enrollment at grade 4 for the entire school: *	
Number of classes with at least one 4 th grade student: *	

Once complete, you will see this blue text bar shown below at the top of the page.

Thank you for completing the Provide School Information form! Your information should now show in the Current column.

In January, 2020, we will email you instructions for submitting class and student lists.

Thank you for you school's participation in the 2020 PIRLS Field Test!

Sincerely,

The PIRLS Team

Automated Email for all PIRLS registrants

(Yellow highlight for merge data fields)

Thank you for creating a PIRLS account for the Progress in International Reading Literacy Study (PIRLS). To access PIRLS, go to www.MyPIRLS.com and enter your username and password.

Username: [username]

Password information: You created your own password upon registering. Use the "**Forgot Password**" links on MyPIRLS login page if needed. You will be prompted to change your password after 120 days.

MyPIRLS is a secure site that contains confidential information, so it is important to remember your username and password. If you choose to write down this information, store it in a secure place.

If you have questions or need help accessing the website, please contact the PIRLS Help Desk at 1-855-951-1215 or email PIRLS@westat.com Monday through Friday between 9 a.m. and 5:00 p.m. ET.

Sincerely,

The PIRLS Team

The National Center for Education Statistics (NCES) is authorized to conduct this study under the Education Sciences Reform Act of 2002 (ESRA 2002, 20 U.S.C. §9543), and to collect students' education records from educational agencies or institutions for the purpose of evaluating federally supported education programs under the Family Educational Rights and Privacy Act (FERPA, 34 CFR §§ 99.31(a)(3) (iii) and 99.35). All of the information provided by school staff and students may be used only for statistical purposes and may not be disclosed, or used, in identifiable form for any other purpose except as required by law (20 U.S.C. §9573 and 6 U.S.C. §151). In the United States, PIRLS is conducted by NCES, part of the U.S. Department of Education, and the data are being collected by Westat. The U.S. Office of Management and Budget has approved the data collection under OMB # 1850-0645.

Automated Email for PIRLS School Coordinator registrant

(Yellow highlight for merge data fields; red font for customization)

Dear [school coordinator],

Thank you for creating a MyPIRLS account for the Progress in International Reading Literacy Study (PIRLS) on www.MyPIRLS is a secure website for sharing information and files related to your school's participation in the 2020 PIRLS field test. The website's "What You Need to Do" menu will guide you through the upcoming PIRLS activities.

The first step is to complete the **Provide School Information** page. If you have not already done so, please go to https://www.MyPIRLS.com/ProvideSchoolInformation.aspx.

In January, you will need to provide a complete and current list of **all of your school's fourth-grade classes** for the PIRLS team to randomly select two classes to participate in the PIRLS field test. You will then be asked to submit lists of **all students in the selected classes**. We will email you in early January with instructions about how to submit the class list, student list, and teacher list through www.MyPIRLS.com.

Please see the **attached** Summary of School Activities for a complete list of activities associated with your school's participation in the 2020 PIRLS field test.

Thank you very much for participating in PIRLS and for playing a key role in making the assessment a success in [school name]!

Sincerely,

The PIRLS Team

The National Center for Education Statistics (NCES) is authorized to conduct this study under the Education Sciences Reform Act of 2002 (ESRA 2002, 20 U.S.C. §9543), and to collect students' education records from educational agencies or institutions for the purpose of evaluating federally supported education programs under the Family Educational Rights and Privacy Act (FERPA, 34 CFR §§ 99.31(a)(3) (iii) and 99.35). All of the information provided by school staff and students may be used only for statistical purposes and may not be disclosed, or used, in identifiable form for any other purpose except as required by law (20 U.S.C. §9573 and 6 U.S.C. §151). In the United States, PIRLS is conducted by NCES, part of the U.S. Department of Education, and the data are being collected by Westat. The U.S. Office of Management and Budget has approved the data collection under OMB # 1850-0645.

MyPIRLS Login Page

PIRLS USA LOGO

MyPIRLS

Login

MyPIRLS is a restricted-use website that contains information on the Progress in International Reading Literacy Study (PIRLS).

Existing User Login

First time

visiting the MyPIRLS site?

Schools can register now!

Please register

User Name:

Password:

Forgot Password | Having trouble logging in?

Log In

The National Center for Education Statistics (NCES) is authorized to conduct this study under the Education Sciences Reform Act of 2002 (ESRA 2002, 20 U.S.C. §9543), and to collect students' education records from educational agencies or institutions for the purpose of evaluating federally supported education programs under the Family Educational Rights and Privacy Act (FERPA, 34 CFR §§ 99.31(a)(3)(iii) and 99.35). All of the information you provide may be used only for statistical purposes and may not be disclosed, or used, in identifiable form for any other purpose except as required by law (20 U.S.C. §9573 and 6 U.S.C. §151). In the United States, PIRLS is conducted by NCES, part of the U.S. Department of Education, and the data are being collected by Westat. The U.S. Office of Management and Budget has approved the data collection under OMB # 1850-0645.

According to the Paperwork Reduction Act of 1995, no persons are required to respond to a collection of information unless such collection displays a valid OMB control number. The valid OMB control number for this voluntary information collection is 1850-0645. The time required to complete this information collection and participate in study activities is estimated to average 240 minutes per school coordinator, including the time to review instructions, search existing data resources, gather the data needed, and complete and review the information collection. If you have any comments or concerns regarding the accuracy of the time estimate(s), suggestions for improving the form, or questions about the status of your individual submission of this form, write directly to: Progress in International Reading Literacy Study (PIRLS), National Center for Education Statistics, Potomac Center Plaza (PCP), 550 12th St., SW, 4th floor, Washington, DC 20202.

OMB No. 1850-0645, Approval Expires 04/30/2022.

Notice: You are accessing a U.S. Government information system.

This warning banner provides privacy and security notices consistent with applicable federal laws, directives, and other federal guidance for accessing this Government system, which includes all devices/storage media attached to this system. This system is provided for Government-authorized use only. Unauthorized or improper use of this system is prohibited and may result in disciplinary action and/or civil and criminal penalties.



visiting the MyPIRLS site?

Login

MyPIRLS is a restricted-use website that contains information on the Progress in International Reading Literacy Study (PIRLS).

Existing User Login

User Name:	First time visiting the MyP Schools can register now
	Please register!
Password:	
Forgot Password Having trouble logging in?	
Log In	

The National Center for Education Statistics (NCES) is authorized to conduct this study under the Education Sciences Reform Act of 2002 (ESRA 2002, 20 U.S.C. § 9543), and to collect students' education records from educational agencies or institutions for the purpose of evaluating federally supported education programs under the Family Educational Rights and Privacy Act (FERPA, 34 CFR §§ 99.31(a)(3)(iii) and 99.35). All of the information you provide may be used only for statistical purposes and may not be disclosed, or used, in identifiable form for any other purpose except as required by law (20 U.S.C. §9573 and 6 U.S.C. §151). In the United States, PIRLS is conducted by NCES, part of the U.S. Department of Education, and the data are being collected by Westat. The U.S. Office of Management and Budget has approved the data collection under OMB # 1850-0645.

According to the Paperwork Reduction Act of 1995, no persons are required to respond to a collection of information unless such collection displays a valid OMB control number. The valid OMB control number for this voluntary information collection is 1850-0645. The time required to complete this information collection and participate in study activities is estimated to average 240 minutes per school coordinator, including the time to review instructions, search existing data resources, gather the data needed, and complete and review the information collection. If you have any comments or concerns regarding the accuracy of the time estimate(s), suggestions for improving the form, or questions about the status of your individual submission of this form, write directly to: Progress in International Reading Literacy Study (PIRLS), National Center for Education Statistics, Potomac Center Plaza (PCP), 550 12th St., SW, 4th floor, Washington, DC 20202. OMB No. 1850-0645, Approval Expires 04/30/2022.

Notice: You are accessing a U.S. Government information system.

This warning banner provides privacy and security notices consistent with applicable federal laws, directives, and other federal guidance for accessing this Government system, which includes all devices/storage media attached to this system. This system is provided for Government-authorized use only. Unauthorized or improper use of this system is prohibited and may result in disciplinary action and/or civil and criminal penalties.

MyPIRLS Home Page

Welcome to the 2020 PIRLS field test!

Your school is participating in the field test for the Progress in International Reading Literacy Study (PIRLS) to be conducted in 2020 in grade 4. Students in schools selected for grade 4 will take a digitally-based assessment of reading.

This website will help school coordinators prepare for the upcoming PIRLS field test. Each assessment will be administered by trained PIRLS representatives. Thank you for helping your school participate in this important assessment.

The "What You Need to Do" menu on the left will guide you through these activities. You will need to visit this website several times throughout the next few months, so remember your MyPIRLS username and password. You will be asked to update your password every 120 days. Use the left-hand menu to complete the tasks listed below.

- Provide School Information—Late Fall, 2019
- Submit Class List—January, 2020
- Submit Student List—January, 2020
- Prepare for Assessment—January-February, 2020

MyPIRLS Provide School Information (PSI) Page (screenshot)

Provide School Information

School Name: State:	District: Submitted by:
Please review and complete the form below to ensure that eTIMSS has the mo	ost up-to-date information about your school. Some fields are filled in already; please edit these if they are incorrect.
	School Contact Information
Current School Name: School Address 1: School Address 2: City:	New
State: ZIP Code:	
Principal Prefix: Principal First Name: Principal Last Name: Principal Suffix: Principal Telephone Number: Ext: Principal Email: School Coordinator Prefix: School Coordinator First Name: School Coordinator Last Name: School Coordinator Title: School Coordinator Title: School Coordinator Telephone: Ext: School Coordinator Fax: School Coordinator Email:	Ext:
	School Characteristics
Date school starts spring break: Date school returns from spring break: Last day of school for the current school year: Enrollment at grade 4 for the entire school: Number of math classes with at least one 4th grade student: Sav	ve

Email to School Coordinator (SC) to Submit Class and Student Lists—Grade 4

Dear [School Coordinator],

PIRLS needs a complete and current list of **all of your school's fourth-grade classes** and **all the fourth-grade students in those classes** in order to randomly select classes to participate in the 2020 PIRLS field test.

Please go to www.MyPIRLS.com to submit your class and student lists. If you have forgotten your login ID, please contact the PIRLS Help Desk at 1-855-951-1215 or PIRLS@westat.com. If you have forgotten your password, you can request a new password on the MyPIRLS login page.

After logging in, select **Submit Class List** from the left hand panel to provide information about your fourth-grade classes. Once you have provided information about all fourth-grade classes, the PIRLS will email you with the names of the selected classes. Then select **Submit Student List** to provide an electronic list of currently enrolled fourth-grade students in your school for the selected classes only.

Instructions for **Submit Class List** and **Submit Student List** are attached. These tip sheets and Excel templates can also be found in the **Documents** section of this website.

If you have any questions about submitting your list, please email or call the PIRLS Help Desk at PIRLS@westat.com or 1-855-951-1215.

Please submit your student E-File within one week of returning from winter break. PIRLS will process your submission and select the sample of fourth-grade classes to be assessed. You will be informed of the classes selected within a few weeks of submitting your lists.

Thank you very much for participating in PIRLS and for submitting your school's class and student lists!

Sincerely,

The PIRLS Team

Attachments: Grade 4 Submit Class List Tip Sheet; Grade 4 Submit Student List Tip Sheet

The National Center for Education Statistics (NCES) is authorized to conduct this study under the Education Sciences Reform Act of 2002 (ESRA 2002, 20 U.S.C. §9543), and to collect students' education records from educational agencies or institutions for the purpose of evaluating federally supported education programs under the Family Educational Rights and Privacy Act (FERPA, 34 CFR §§ 99.31(a)(3) (iii) and 99.35). All of the information provided by school staff and students may be used only for statistical purposes and may not be disclosed, or used, in identifiable form for any other purpose except as required by law (20 U.S.C. §9573 and 6 U.S.C. §151). In the United States, PIRLS is conducted by NCES, part of the U.S. Department of Education, and the data are being collected by Westat. The U.S. Office of Management and Budget has approved the data collection under OMB # 1850-0645.

Instructions for Submitting Class Lists- Grade 4

Submit Class List

PIRLS needs a complete and current list of all of your school's fourth-grade classes in order to randomly select classes to be assessed. Typically, two classes are sampled in each school, and all students in the selected classes are assessed. Submit your class list first, and then the PIRLS Team will email you the list of selected classes. After you receive the list of selected classes, you will be given instructions to submit student lists for the **selected classes only**.

Go to www.MyPIRLS.com and log in.

Enter information about all fourth-grade classes at your school

On <u>www.MyPIRLS.com</u>, select **Submit Class List** from the navigation menu on the left. The table on the page provides a description of all information that is needed. Enter information for each fourth-grade class in the web form. After you have entered information for one class, click on the *Save* button, and another row will appear for you to enter information about the next class(es). If you have not completely filled out a row, you may get a warning message at the top of the screen that the data must be fixed and resaved. Continue until you have entered information for all classes that contain fourth-grade students. Note: Do not click the Finished button until all classes have been entered. Make sure to click "Save" one last time <u>prior</u> to clicking "Finished."

Include the following information for each class:

- a. Class Name (each class name must be unique and descriptive, e.g. "Mrs. Johnson's 4th grade class;" each row must have a unique new name)
- b. Class Group or Track (Select "average" track if there are no tracks or group levels)
- c. Number of 4th grade students in the class (Most classes have less than 30 students; do not include 3rd or 5th graders)
- d. Class Exclusion Status (If applicable; Only use this field if <u>EVERY</u> student in that class cannot take PIRLS)
- e. Name of ReadingTeacher
- f. Email address of Reading Teacher

Additional tips for submitting information about your fourth-grade classes:

- Record the Class Name that is typically used by your school to refer to the class. The class name should be as descriptive as possible so that when we notify you of which class has been selected, you can identify it easily.
- If there is a class with more than one grade level (multi-grade class), please only count the number of fourth grade students in that class. Enter the number of fourth grade students in the *Number of Students* field. For example, if the class has15 students including 5 third-graders, **6 fourth-graders**, and 4 fifth-graders, enter "**6**" as the *Number of Students* in this class.
- Use the most current enrollment information.
- Include all classes, even if they typically are excluded from your state testing program, or all students take alternate assessments. If all students in the class should be excluded, you can indicate this by selecting the appropriate *Class Exclusion Status* code.
- Print a list of the classes you included for your future reference using the *Print* button.

Once you have entered information for all the fourth-grade classes in your school, click *Save* and then the *Finished* button. Only click *Finished* AFTER clicking *Save*.

When you click "Submit Class List" for Grade 4, you will see this description table at the top and an empty form to enter information at the bottom of the page.

Below is a detailed description of what will be needed.

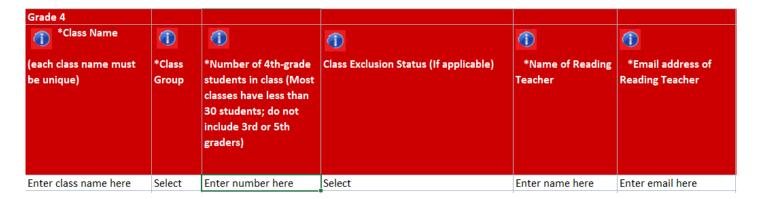
Table of Fields to enter for Grade 4 Class List Submission

Table of Fields to effice for Grade 4 Class List Submission			
*Class Name (each class name must be unique)	Record the class name that is typically used by your school to refer to the class. For example, it may be that your school uses the grade plus a letter for the class name (4a, 4b, etc.), the grade plus a number (4.1, 4.2, etc.), the teacher name, the class period (Period 1, Period 2, etc.), the class location (Room 7, Room 8, etc.), or some other combination of these items. It is important that unique class names are entered because these names will be used to indicate to the Test Administrator which classes will be tested.		
*Class Group or Track (use Average if none)	If your school assigns students to specific classes based on their ability, please indicate the relevant level: Low ability, Average ability, or High ability. Use average if no group or track level.		
*Number of 4 th -grade students in each class	Enter the number of fourth-grade students in each class. In the case of <i>multi-grade classes</i> (e.g., students from more than one grade level in the same class), only the fourth-grade students should be counted as a class in the list. For example, if three Grade 3 students, five grade 4 students, and ten grade 5 students form a multi-grade class, then you should record five students for the number of students in this multi-grade class. Also, if the class has 15 students including 5 third-graders, 6 fourth-graders, and 4 fifth-graders, enter "6" as the <i>Number of Students</i> in this class.		
Class Exclusion Status (if applicable; if at least one 4th-grade student in this class is able to be assessed, do not use this field)	 1 = Students with functional disabilities; i.e., students who have physical disabilities in such a way that they cannot perform in the PIRLS testing situation. Students with functional disabilities who are able to perform should be accommodated in the test situation, within reason, rather than excluded. 2 = Students with intellectual disabilities; i.e., students who are considered, in the professional opinion of the school principal or by other qualified staff members, to have severe intellectual disabilities or who have been tested as such. This category includes students who are emotionally or mentally unable to follow even the general instructions of the test. Students should not be excluded solely because of poor academic performance or normal disciplinary problems. It should be noted that students with dyslexia, or other such learning disabilities, should be accommodated in the test situation, within reason, rather than excluded. 3 = Non-native language speakers; i.e., students who are unable to read or speak the language(s) of the test and would be unable to overcome the language barrier in the test situation. If all students in the excluded class do not belong to the same exclusion category, please identify the category corresponding to the majority of students. 		
*Name of Reading Teacher	Name of the reading teacher of the class.		
★Email address of Reading Teacher	Email address of the reading teacher of the class.		

Enter classes in this table:

Tips:

- Use the Save button to save information you have entered for each class.
- If you need to delete a class, click on the $\ensuremath{\mathbf{\omega}}$ at the beginning of a saved class row.
- Use the *Print* button to print a list of the classes you included for reference.
- Each class name must be unique. Do not just type in "Grade 4 class" several times. We must be able to differentiate between classes, so please use different class names for each reading class with at least one 4th-grade student.
- Click on the *Finished* button when you have entered all fourth-grade classes in the form. Then go to the Submit Student List page.




You can hover your mouse cursor over the *Information* symbol to get more information about each field and its requirements.

The white asterisks indicates the field is required. Enter class details and then click **Save** after each row. The row will not save if an error occurs. If you see an error message, please correct the text in that row and re-save to activate a new row to enter.

Continue to click "save" and make sure to click "save" after you enter the last class. Do Not click "Finished" until <u>after</u> you click "save" one last time and there are no error messages.

Enter class name here | Select | Enter number here | Select | Enter name here | Enter email here

Once finished, the PIRLS team will email you within 5-7 business days which grade 4 classes were selected. Then you can submit student lists for the **selected classes only**.



Choose "Finished" once you have entered all class information for Grade 4. No further editing is possible when you choose this option.

If you need assistance, email PIRLS@westat.com or call 1-855-951-1215.

Instructions for Submitting Student Lists- Grade 4

Submit Student List - Step 1 - Upload Excel File

Along with the list of classes, PIRLS needs a complete and current list of **all students** in the <u>classes that the PIRLS team selects.</u>

Your student data electronic file (E-File) must be submitted as a Microsoft Excel file. Click the "Submit Student List" link to get started. You can only do this AFTER you have completed the Submit Class List Page. The class names you entered on that page will need to be reentered exactly when completing student lists.

You may use the E-File Excel Template we provide in the **Documents** section on https://www.MyPIRLS.com, or you may provide an Excel file with the same information. Include the following information for each student:

- Student Name: The preferred format is First Name, Middle Name (or Initial), and Last Name in separate columns. However, MyPIRLS will accept student names in one column.
- Sex: Codes for Male/Female.
- Date of Birth: The preferred format is Month of Birth and Year of Birth in separate columns. However, MyPIRLS will accept Date of Birth in one column.
- Student with a Disability Status (Use 1=Yes, student has disability and/or IEP; 2=No, student does not have disability or IEP)
- English Language Learner (Use 1=Yes, student is ELL; 2=No, student is formerly ELL; 3=No, student is not ELL)
- Class: The fourth-grade class the student is enrolled in. Please use <u>the same unique class names</u> you used in the Submit Class List screen.
- Teacher Name: Teacher of the above named class.
- Teacher Email: Teacher email address of the above named class (work email).

Student Current Grade Levellt is preferred that you include column headers as the first row in your E-File (see templates for examples in <u>Documents</u>). However, E-Files without column headers will be accepted. If you cannot submit your student data with this information in an Excel file, please call or email the PIRLS Help Desk at 1-855-951-1215 or PIRLS@westat.com. Please save this file with your school name and district in the file name.

Tips for ensuring the E-File process goes smoothly:

- Use the template or provide column headers. Student information should begin on the second row. There should be no empty rows within the student data. Do not provide any other student information.
- Be sure to give your file a unique, descriptive name. Within Excel, click on *File*, then *Save As*, and give your file a name such as "Your School Name Grade 4 PIRLS.xls." Save this file in a secure location
- The first row of data in your file will be read as the column header unless you indicate otherwise on the **Submit Student List** webpage. Each succeeding row will be considered a student record.
- There should be only one worksheet with data in the Excel file. If there are other worksheets, they must not contain any data.
- Copy and paste the class name from the class list that you submitted, or make sure that they match **exactly**.

Once you have finished creating your student list, scroll towards the bottom of the page, and click "Yes" or "No" to indicate whether or not you have included column headers in your Excel file (first row in file says, "student name, sex, date of birth," etc.).

Then, click *Browse* to locate the Excel file on your computer. Once, the Excel file is selected, click *Upload*.

Does your student data file contain <u>column headers</u> : Yes V	
New file:	Browse
Upload	

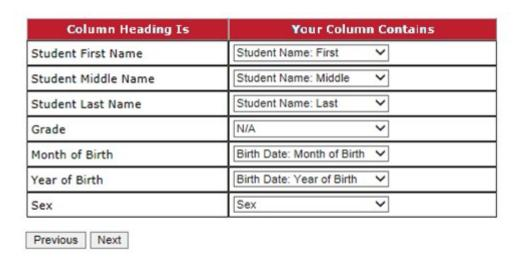
Proceed to the next page of this guide.

Submit Student List - Step 2 - Identifying Columns

Identify Your Columns

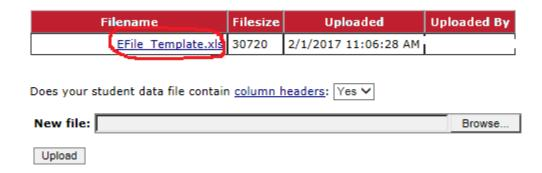
We need to know what information is in each column of your student data file (E-File). If you provided column headers in your E-File (preferred), they are displayed in **Column Heading Is** in the table below. If you did not provide column headers, **Column Heading Is** will contain numbers for each column in your submitted E-File. Click on the down arrows in **Your Column Contains** to select descriptions for each column header. If there is no appropriate description in the drop-down list, please select N/A.

Once finished, click Next.



Select Next after all columns have been identified.

You can always come back to this **Identify Columns** page by clicking on the link circled in red on the **Submit Student List** page:



Submit Student List - Step 3 - Matching Values and Verifying E-File Percentages

Match Your Values to PIRLS Codes.

Follow the instructions below to verify codes you entered in your Excel file (e.g. M means male and F means female student).

PIRLS needs to know the values for each of the columns in your E-File. The tables on the next few web pages contain the following information for each column:

- Your Values: The values in your E-File
- PIRLS Codes: Click on the down arrow and select the PIRLS Code that best matches Your Values
- Number: The number of students in your E-File with that value
- Percentage: The percentage in your E-File with that value

Use the Previous and Next buttons to navigate from column header to column header.

If there is an error in your data file, exit E-File, correct the problem in your Excel file, and upload the file again.

Sex - Column 1 of 1

Your Values	PIRLS Codes	Number	Percentage
F	Female V	1	33.33%
М	Male	2	66.67%

Previous Next

Submit Student List - Step 4 - Data verification

Possible warnings:

You have entered that there are XX students in the PSI page for your selected grade; however, there are XX students in your Excel file. Please confirm your Excel file has the correct number of students.

There are several students with a possibly ineligible birth year. The potentially ineligible birth year(s) are:

Please confirm this is correct before moving on. If there is an error in your data file, exit E-File, correct the problem in your Excel file, and upload the file again.

Verify Your E-File

Once complete with matching your codes, you can review the percentages to ensure your file looks correct. For example, most schools would have around 50% female and 50% male students.

The table below summarizes the information you have provided on your student list (E-File). Please review this summary and verify that the information is correct. Total Enrollment at the bottom of the table should match the number of students in your E-File and the total number of students currently enrolled in grade 4.

Record whether the information is correct or incorrect by selecting the appropriate button at the bottom of the page. Then click the Submit button. If you select incorrect, you will need to correct your E-File and resubmit it.

	Number	Percentage
Sex		
Male	2	66.67%
Female	1	33.33%
Total Enrollment:	3	

- Information is CORRECT and CURRENT.
- O Information is INCORRECT.

Previous	Submit
Previous	Submit

Once you click submit, you will see this message below.

Thank you for submitting your E-File!

A PIRLS representative will contact you to make arrangements for the assessment.

Submit Class List Page

Submit Class List

PIRLS needs a complete and current list of all of your school's fourth-grade classes in order to randomly select classes to be assessed. Typically, two classes are sampled in each school, and all fourth-grade students in the selected classes will be assessed.

Enter the data for each class in the form below. After you have entered information for a class, click on save, and another row will appear for you to enter information about another class. Continue until you have entered information for all classes that contain fourth-grade students.

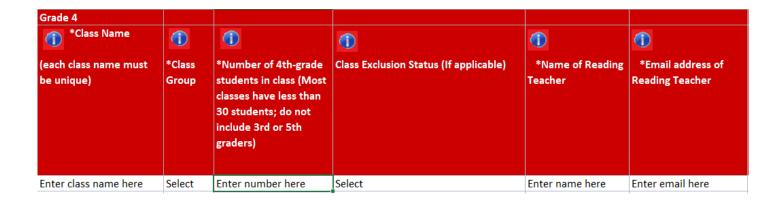
Include the following information for each class (* indicates a required field):

	į ·
* Class Name (each class name must be unique)	Record the class name that is typically used by your school to refer to the class. For example, it may be that your school uses the grade plus a letter for the class name (4a, 4b, etc.), the grade plus a number (4.1, 4.2, etc.), the teacher name, the class period (Period 1, Period 2, etc.), the class location (Room 7, Room 8, etc.), or some other combination of these items. It is important that unique class names are entered because these names will be used to indicate to the Test Administrator which classes will be tested.
*Class Group or Track (use Average if none)	If your school assigns students to specific classes based on their ability, please indicate the relevant level: Low ability, Average ability, or High ability.
★Number of 4 th -grade students in each class	Enter the number of fourth-grade students in each class. In the case of <i>multi-grade classes</i> (e.g., students from more than one grade level in the same class), only the fourth-grade students should be counted as a class in the list. For example, if three Grade 3 students, five Grade 4 students, and ten Grade 5 students form a multi-grade class, then you should record five students for the number of students in this multi-grade class. Also, if the class has 15 students including 5 third-graders, 6 fourth-graders, and 4 fifth-graders, enter "6" as the <i>Number of Students</i> in this class.
Class Exclusion Status (if applicable; if at least one 4th-grade student in this class is able to be assessed, do not use this field)	 1 = Students with functional disabilities; i.e., students who have physical disabilities in such a way that they cannot perform in the PIRLS testing situation. Students with functional disabilities who are able to perform should be accommodated in the test situation, within reason, rather than excluded. 2 = Students with intellectual disabilities; i.e., students who are considered, in the professional opinion of the school principal or by other qualified staff members, to have severe intellectual disabilities or who have been tested as such. This category includes students who are emotionally or mentally unable to follow even the general instructions of the test. Students should not be excluded solely because of poor academic performance or normal disciplinary problems. It should be noted that students with dyslexia, or other such learning disabilities, should be accommodated in the test situation, within reason, rather than excluded. 3 = Non-native language speakers; i.e., students who are unable to read or speak the language(s) of the test and would be unable to overcome the language barrier in the test situation. If all students in the excluded class do not belong to the same exclusion category, please identify the category corresponding to the majority of students.
*Name of Reading Teacher	Name of the reading teacher of the class
*Email address of Reading Teacher	Email address of the reading teacher of the class

Tips:

- Use the Save button to save information you have entered for each class.
- If you need to delete a class, click on the

 at the beginning of a saved class row.
- Use the *Print* button to print a list of the classes you included for reference.
- Each class name must be unique. Do not just type in "Grade 4 class" several times. We must be able to differentiate between classes, so please use different class names for each class with at least one 4th-grade student.
- Click on the *Finished* button when you have entered all fourth-grade classes in the form. Then go to the Submit Student List page.



Submit Student List Page - Grade 4 (screenshot)

Submit Student List

Along with the list of classes, PIRLS needs a complete and current list of all 4" grade students in the selected grade 4 classes in order to draw a random sample of classes (and therefore students) to participate in the assessment. Your student data electronic file (E-File) must be submitted as a Microsoft Excel file.

You may use the PIRLS E-File Excel Template or you may provide an Excel file with the same information. Include the following information for each student:

All 9 fields below are REQUIRED in your student list file (especially exact Class Names that you entered in the previous Submit Class Lists page).

- Class Name: The fourth-grade class the student is enrolled in. Please use the same unique class names you used in the Submit Class List screen.

 Reading Teacher Name: Reading Teacher of the above named class.

 Reading Teacher Email of Class

 Student Name: The preferred format is First Name, Middle Name (or Initial), and Last Name in separate columns. However, PIRLS will accept student names in one column.
- Sex: Codes for Male/Female.
- Date of Birth: The preferred format is Month of Birth and Year of Birth in separate columns. However, PIRLS will accept Date of Birth in one column. Student with a Disability Status (Use 1=Yes, student has disability and/or IEP; 2=No, student does not have disability or IEP)
- English Language Learner (Use 1=Yes, student is ELL; 2=No, student is formerly ELL; 3=No, student is not ELL) Student Current Grade Level (grade 4 only)

It is preferred that you include column headers as the first row in your E-File (see excel templates below or in Documents). However, E-Files without column headers will be accepted. If you cannot submit your student data with this information in an Excel file, please call or email the PIRLS Help Desk at PIRLS@westat.com or 1-855-951-1215.

- (1. All students in selected classes should be entered on the same excel worksheet in the same excel workbook file 2. All students on the excel file should be in grade 4 only).

PIRLS 2020 FT Grade 4 Submit Student List Template 1

PIRLS 2020 FT Grade 4 Submit Student List Template 2

Does your student data file contain column headers:

Filename	Filesize	Uploaded	Uploaded By
PIRLS student list2.xls	40448	2/20/2020 3:10:21 PM	John Doe

MyPIRLS Prepare for Assessment Page

Prepare For Assessment

Thank you for providing information about all the fourth-grade classes in your school! After submitting both class and student lists, you will receive an email telling you that your sample of classes has been selected. Return to this webpage when you receive the email from PIRLS@westat.com: "The list of students selected to participate in PIRLS is available in the Student Tracking Forms (STF)," available below.

Please note below:

Each STF has the list of students in the selected class and their teachers.

Schools with small classes or multi-grade classes may have more than two classes selected, so please check to see if there is more than one page on each PDF STF file.

Student Tracking Form (download all if more than one link is shown)



Click here to download the STF 1



Click here to download the STF 2

- Student Tracking Form (STF) The forms list the students who have been selected to participate in the
 assessment at your school. Instructions on how to access and review the forms are in
 the Documents section on this website.
- Sample Parent Notification Letter and Facts for Parents about PIRLS You will receive a packet of PIRLS materials including a sample parent/guardian notification letter and a PIRLS Facts for Parents.

For PIRLS schools, a sample parent/guardian notification letter is in the **Documents** section for you to customize and print on your school letterhead. Please distribute the parent notification letter and the Facts for Parents about PIRLS (from our mailing to you) to the parents of the selected students prior to the assessment. A Spanish version of the letter and Facts for Parents are also available in the **Documents** page.

As your assessment date approaches, your Test Administrator will be contacting you to finalize the assessment day activities.

Student Tracking Form (STF) Email

(yellow highlight for mail merge; red for customization)

Dear [School Coordinator],

Thank you for providing information about all the fourth-grade classes in your school! The list of students selected to participate in PIRLS is now available in the Student Tracking Form (STF) available on the MyPIRLS website. Please see below for more details about the forms and parent notification.

- Student Tracking Form (STF) –The forms list the students who have been selected to participate in the assessment at your school. Instructions on how to access and review the forms are attached (There may be multiple pages in each PDF file).
- Sample Parent Notification Letter and Facts for Parents about PIRLS. A sample parent/guardian notification letter is attached for you to customize and print on your school letterhead. Please distribute the parent notification letter and the *Facts for Parents about PIRLS* to the parents of the selected students prior to the assessment. A Spanish version of the letter is available on the MyPIRLS site in **Documents.**
- FedEx Shipment
 - O Within a week, a FedEx shipment of hard-copies of the *Facts for Parents about PIRLS* will be delivered to you. You can also distribute them electronically. The document is available to be downloaded from this site: https://www.mypirls.com/Documents.aspx.

As your assessment date approaches, your Test Administrator will be contacting you to finalize the assessment day activities and discuss accommodations, if necessary.

If you have any questions, please do not hesitate to call 1-855-951-1215 or send an email to PIRLS@westat.com. You may also get more information about this study by visiting the PIRLS website at https://nces.ed.gov/surveys/pirls/.

Thank you for your assistance with this study!

Sincerely,

The PIRLS Team

Attachments: Sample Parent Notification Letter Facts for Parents about PIRLS STF Instructions

The National Center for Education Statistics (NCES) is authorized to conduct this study under the Education Sciences Reform Act of 2002 (ESRA 2002, 20 U.S.C. §9543), and to collect students' education records from educational agencies or institutions for the purpose of evaluating federally supported education programs under the Family Educational Rights and Privacy Act (FERPA, 34 CFR §§ 99.31(a)(3) (iii) and 99.35). All of the information provided by school staff and students may be used only for statistical purposes and may not be disclosed, or used, in identifiable form for any other purpose except as required by law (20 U.S.C. §9573 and 6 U.S.C. §151). In the United States, PIRLS is conducted by NCES, part of the U.S. Department of Education, and the data are being collected by Westat. The U.S. Office of Management and Budget has approved the data collection under OMB # 1850-0645.

Instructions for Student Tracking Form (STF)

Reviewing the Student Tracking Form (STF)

The two **Student Tracking Forms** (STF) list the students who have been selected to participate in the assessment at your school. This list is based on the student information you submitted. You can take notes on this form in preparation for the pre-assessment call in which the Test Administrator will ask you about any updates to this form over the phone. To access the STF, please login at www.MyPIRLS.com; then, go to **Prepare for Assessment** and select **"Click here to download the STF."**

As the first step in reviewing the Student Tracking Form, please verify the student information for accuracy after you open the Excel file you just downloaded. See below for what should be reviewed. Please also make sure the school name and students match what you expect.

- Student's name is listed in **Column 1**.
- Date of birth is listed in **Column 3.**
- Gender (using codes—1 for female and 2 for male) is listed in Column 4.
- Exclusion status in Column 5.
- Participation status in **Column 8.**

Student Exclusions and Accommodations

If a student is to be excluded from the assessment because he or she requires an accommodation that is not allowed, please make a note in column 5 using the codes at the bottom of the STF.

Participation Status + Newly-enrolled or no-longer-enrolled students

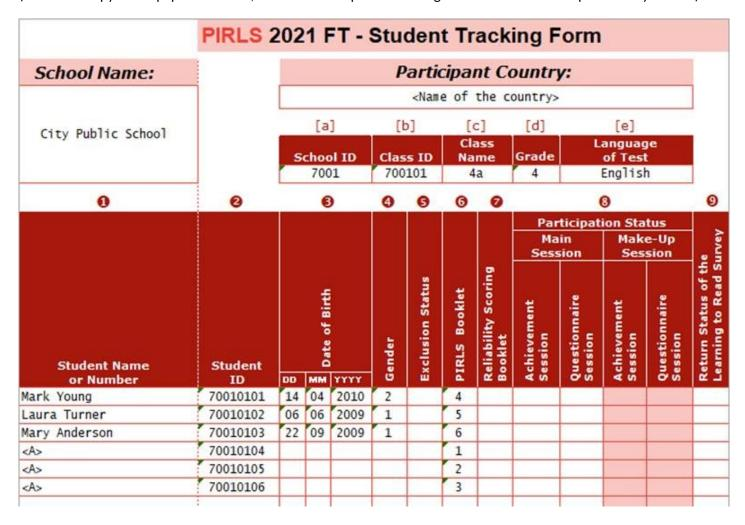
If many of the students listed in the STF are not enrolled in the school, please contact PIRLS@westat.com ASAP, but you do not need to contact PIRLS@westat.com if only 1 to 3 students are no longer enrolled or are newly enrolled. These new or no-longer-enrolled students can be discussed with your Test Administrator when they call you for the pre-assessment call (usually 1-2 weeks before assessment date). You can make a note on the form regarding these students in the first column in column 8 using the status codes shown at the bottom of the STF. You can also use status codes 1 through 4 to provide more information about a student.

Updates and Questions

If you have updates to the STF, please have the form ready for the pre-assessment call. You can also provide the hardcopy to the Test Administrator when they come to your school on assessment day. If you have any questions about completing this form, please address them with your Test Administrator when they contact you. For urgent questions on the STF, you can also contact the PIRLS Help Desk (<u>PIRLS@westat.com</u> or 1-855-951-1215). The STF is just for you to take notes on in preparation for the pre-assessment call so you know parents of which students should be notified. Please do not send the STF back to us. You can, however, give it to the Test Administrator in person, if you would like, when they come on the assessment day.

Student Tracking Form (STF) Template

(Below is a copy of the paper PIRLS STF, which will be replaced with digital PIRLS STF once it is provided by the IEA)



Documents Page

Documents

General Information

- Brochure
- Frequently Asked Questions (FAQ)
- Summary of School Activities

Guides

- MyPIRLS Registration and Provide School Information (PSI) Guide
- Student List Submission (E-file) Instructions
- PIRLS FT Submit Student List Template 1 (use either template)
- PIRLS FT Submit Student List Template 2 (use either template)
- Instructions for Reviewing Student Tracking Form (STF)

Parent Materials

- Facts for Parents about PIRLS
- Facts for Parents about PIRLS (Spanish)
- Multi-translation notice for Parents
- Sample Parent/Guardian Notification Letter
- Sample Parent/Guardian Notification Letter (Spanish)

PIRLS Important Websites and Contact Us Pages

Important Websites

- For more information about PIRLS in the United States, including U.S. results, example questions, and the International Data Explorer, click on the link below. https://nces.ed.gov/surveys/pirls/
- PIRLS International website, where you can find international reports and assessment frameworks, click on the link below. https://timssandpirls.bc.edu/

Contact by Phone

You can contact PIRLS Help Desk by phone between 9:00 am and 5:00 pm Eastern Time, Monday-Friday, at 855-951-1215 (toll-free).

Contact by Email

You can contact PIRLS Help Desk at PIRLS@westat.com.

School Principal Questionnaire Login Card/Email

(yellow highlight for mail merge; red for customization)

Front of Card:

Welcome to PIRLS!

Your school is participating in the 2020 Progress in International Reading Literacy Study (PIRLS) field test. This online questionnaire seeks information about schools and provides important context to understanding the achievement of students taking the assessment.

Please go to the web address (URL) given below and log in to the online questionnaire with your "School ID" and "Password", which are printed on the label attached below. Please contact the PIRLS Help Desk (PIRLS@westat.com) if you have problems logging on.

The website link is: https://portal.mypirls.com.

[Insert Label]

The online questionnaire does NOT require JavaScript or cookies to work. Responses are saved automatically as you go from question to question. The "Table of Contents" link on the bottom of each page provides an overview of all questions and whether you have completed them. You may leave the questionnaire at any time and log in again later. See notes on the back of this card.

OMB# 1850-0645 (expires 04-30-22).

Back of Card:

NOTES

- Please use the Previous and Next buttons to navigate backward and forward
- You may exit the questionnaire at any time and log in again later— all of your responses will be saved automatically.
- The Table of Contents provides an overview of all questions and shows whether you have completed all questions.
- To exit the Table of Contents, click on any question link or section header.
- If you would like a printed copy of the online questionnaire, click on the "Prepare Printer Version" link on the Table of Contents page.
- It is estimated that it will take approximately 30 minutes to complete the questionnaire.
- If you have problems accessing the online questionnaire or need assistance, please contact the PIRLS Help Desk at PIRLS@westat.com or 1-855-951-1215.
- If you would prefer to complete a paper questionnaire, please contact your PIRLS School Coordinator.

Thank you for the thought, time, and effort you have put into completing the questionnaire!

Sincerely,

The PIRLS Team

NCES is authorized to conduct this study under the Education Sciences Reform Act of 2002 (ESRA 2002, 20 U.S.C. §9543). All of the information provided by schools, staff, and students may be used only for statistical purposes and may not be disclosed, or used, in identifiable form for any other purpose except as required by law (20 U.S.C. §9573 and 6 U.S.C. §151). In the United States, PIRLS is conducted by the National Center for Education Statistics (NCES), part of the U.S. Department of Education, and the data

lection under OME	,		

Teacher Questionnaire Selection Email

(yellow highlight for mail merge; red for customization)

Welcome to PIRLS!

Your school is participating in the 2020 Progress in International Reading Literacy Study (PIRLS) field test. This online questionnaire seeks information about teachers' academic and professional backgrounds, classroom resources, instructional practices, and attitudes toward teaching.

Please go to the web address (URL) given below and log in to the online questionnaire with your "User ID" and "Password", which are below. Please contact the PIRLS Help Desk (PIRLS@westat.com) if you have problems logging on. The website link is: https://portal.mypirls.com.

User ID: [User ID]
Password: [Password]
Subject code: [Subject code]

Responses are saved automatically as you go from question to question. The "Table of Contents" link on the bottom of each page provides an overview of all questions and whether you have completed them. You may leave the questionnaire at any time and log in again later. You must click "Finish" at the last page for us to receive your submission. See notes below.

NOTES

- Please use the Previous and Next buttons to navigate backward and forward
- You may exit the questionnaire at any time and log in again later— all of your responses will be saved automatically.
- The Table of Contents provides an overview of all questions and shows whether you have completed all questions.
- To exit the Table of Contents, click on any question link.
- If you would like a printed copy of the online questionnaire, click on the "Prepare Printer Version" link on the Table of Contents page.
- It is estimated that it will take approximately 30 minutes to complete the questionnaire.
- You must click "Finish" at the last page for us to receive your submission.
- If you have problems accessing the online questionnaire or need assistance, please contact the PIRLS help desk at PIRLS@westat.com or 1-855-951-1215.
- If you would prefer to complete a paper questionnaire, please contact your PIRLS School Coordinator.
- After you have completed the questionnaire and within a few days, you will receive a \$20 Amazon gift card code from this email address as a token of appreciation for your participation.

Thank you for the thought, time, and effort you have put into completing the questionnaire!

Sincerely,

The PIRLS Team

NCES is authorized to conduct PIRLS under the Education Sciences Reform Act of 2002 (ESRA 2002, 20 U.S.C. §9543). All of the information provided by school staff and students may be used only for statistical purposes and may not be disclosed, or used, in identifiable form for any other purpose except as required by law (20 U.S.C. §9573 and 6 U.S.C. §151). The U.S. Office of Management and Budget has approved the data

collection under OMB# 1850-0645. Individual responses will be com reports.	bined with those from other participants to produce summary statistics and
	7.4

Teacher Questionnaire Reminder Email

(yellow highlight for mail merge; red for customization) Hello,

This is a gentle reminder to please complete the Progress in Reading Literacy Study (PIRLS) online teacher questionnaire. This online questionnaire seeks information about teachers' academic and professional backgrounds, classroom resources, instructional practices, and attitudes toward teaching.

Please go to the web address (URL) given below and log in to the online questionnaire with your "User ID" and "Password", which are below. Please contact the PIRLS Help Desk (PIRLS@westat.com) if you have problems logging on. The website link is: https://portal.mypirls.com.

User ID: [User ID]
Password: [Password]
Subject code: [Subject code]

Responses are saved automatically as you go from question to question. The "Table of Contents" link on the bottom of each page provides an overview of all questions and whether you have completed them. You may leave the questionnaire at any time and log in again later. You must click "Finish" at the last page for us to receive your submission. See notes below.

NOTES

- Please use the Previous and Next buttons to navigate backward and forward
- You may exit the questionnaire at any time and log in again later— all of your responses will be saved automatically.
- The Table of Contents provides an overview of all questions and shows whether you have completed all questions.
- To exit the Table of Contents, click on any question link.
- If you would like a printed copy of the online questionnaire, click on the "Prepare Printer Version" link on the Table of Contents page.
- It is estimated that it will take approximately 30 minutes to complete the questionnaire.
- You must click "Finish" at the last page for us to receive your submission.
- If you have problems accessing the online questionnaire or need assistance, please contact the PIRLS help desk at PIRLS@westat.com or 1-855-951-1215.
- If you would prefer to complete a paper questionnaire, please contact your PIRLS School Coordinator.
- After you have completed the questionnaire and within a few days, you will receive a \$20 Amazon gift card code from this email address as a token of appreciation for your participation.

Thank you for the thought, time, and effort you have put into completing the questionnaire!

Sincerely,

The PIRLS Team

The National Center for Education Statistics (NCES) is authorized to conduct this study under the Education Sciences Reform Act of 2002 (ESRA 2002, 20 U.S.C. §9543), and to collect students' education records from educational agencies or institutions for the purpose of evaluating federally supported education programs under the Family Educational Rights and Privacy Act (FERPA, 34 CFR §§ 99.31(a)(3)

(iii) and 99.35). All of the information provided by school staff and students may be used only for statistical purposes and may not be disclosed, or used, in identifiable form for any other purpose except as required by law (20 U.S.C. §9573 and 6 U.S.C. §151). In the United States, PIRLS is conducted by NCES, part of the U.S. Department of Education, and the data are being collected by Westat. The U.S. Office of Management and Budget has approved the data collection under OMB # 1850-0645.

Amazon Gift Card Code Email

(yellow highlight for mail merge; red for customization)

Thank you for completing the PIRLS Teacher Questionnaire! We appreciate your time and effort to complete the survey. Your participation in PIRLS is very important to its success.

Here is your **\$20 Amazon gift card code: [code]**. To redeem this gift card, go to www.Amazon.com/redeem.

If you have any questions about the research study, please email or call the PIRLS Help Desk at <u>PIRLS@westat.com</u> or 1-855-951-1215.

Thank you again for participating in PIRLS!

Sincerely,

The PIRLS Team

The National Center for Education Statistics (NCES) is authorized to conduct this study under the Education Sciences Reform Act of 2002 (ESRA 2002, 20 U.S.C. §9543), and to collect students' education records from educational agencies or institutions for the purpose of evaluating federally supported education programs under the Family Educational Rights and Privacy Act (FERPA, 34 CFR §§ 99.31(a)(3) (iii) and 99.35). All of the information provided by school staff and students may be used only for statistical purposes and may not be disclosed, or used, in identifiable form for any other purpose except as required by law (20 U.S.C. §9573 and 6 U.S.C. §151). In the United States, PIRLS is conducted by NCES, part of the U.S. Department of Education, and the data are being collected by Westat. The U.S. Office of Management and Budget has approved the data collection under OMB # 1850-0645.

Online Questionnaire Login Screen Text

(for the Principal, Teachers, and Students)

PIRLS - English (United States)
You are not logged in.

Welcome to the IEA - DPC SurveySystem
Online Questionnaires

Please enter your user ID and password (Checksum).

User ID:

Password:

The National Center for Education Statistics (NCES) is authorized to conduct this study under the Education Sciences Reform Act of 2002 (ESRA 2002, 20 U.S.C. §9543), and to collect students' education records from educational agencies or institutions for the purpose of evaluating federally supported education programs under the Family Educational Rights and Privacy Act (FERPA, 34 CFR §§ 99.31(a)(3)(iii) and 99.35). All of the information you provide may be used only for statistical purposes and may not be disclosed, or used, in identifiable form for any other purpose except as required by law (20 U.S.C. §9573 and 6 U.S.C. §151). In the United States, PIRLS is conducted by NCES, part of the U.S. Department of Education, and the data are being collected by Westat. The U.S. Office of Management and Budget has approved the data collection under OMB # 1850-0645.

According to the Paperwork Reduction Act of 1995, no persons are required to respond to a collection of information unless such collection displays a valid OMB control number. The valid OMB control number for this voluntary information collection is 1850-0645. The time required to complete this information collection is estimated to average 30 minutes per principal, 30 minutes per teacher, and 30 minutes per student, including the time to review instructions, search existing data resources, gather the data needed, and complete and review the information collection. If you have any comments or concerns regarding the accuracy of the time estimate(s), suggestions for improving the form, or questions about the status of your individual submission of this form, write directly to: the Progress in International Reading Literacy Study (PIRLS), National Center for Education Statistics, Potomac Center Plaza (PCP), 550 12th St., SW, 4th floor, Washington, DC 20202.

OMB No. 1850-0645, Approval Expires 04/30/2022.

© IEA Online SurveySystem - Help

Student Login Card

(label with login information will be affixed to the card)



STUDENT LOGIN CARD

[a PIRLS reading picture will also be inserted into the side bar]

Student Certificate of Completion



STUDENT CERTIFICATE OF COMPLETION

This is to verify that

(Name of Student)

has completed 3 hours of volunteer service by participating in the

2020 Field Test for PIRLS 2021 (Progress in International Reading Literacy Study)

an international study involving over 50 countries and education systems. PIRLS measures trends in reading achievement at the fourth-grade level as well as collects information about school and teacher practices related to instruction.

Each participating student represented many other students in the United States. Student's participation is critical to the success of PIRLS in the United States.

James L. Woodworth Commissioner National Center for Education Statistics







[a PIRLS reading picture will also be inserted into the side bar and the commissioner's signature will be inserted once documents is approved]

School Certificate of Appreciation



SCHOOL CERTIFICATE OF APPRECIATION

Awarded to

In recognition of professional support instrumental to the successful completion of U.S. participation in the

2020 Field Test for PIRLS 2021 (Progress in International Reading Literacy Study)

> James L. Woodworth Commissioner National Center for Education Statistics







[a PIRLS reading picture will also be inserted into the side bar and the commissioner's signature will be inserted once documents is approved]

School Coordinator Incentive Template



[a PIRLS reading picture will also be inserted into the header]

Dear School Coordinator,

Thank you for serving as the School Coordinator for the Progress in International Reading Literacy Study (PIRLS) for your school. Your participation is vital to the success of this important study. As a token of our appreciation for your help coordinating the assessment logistics in your school, we have enclosed a check for \$100.

If you have any questions, please feel free to call the PIRLS Help Desk at 1-855-951-1215, or send an email to PIRLS@westat.com. We appreciate your involvement.

Sincerely,

The PIRLS Team

School Incentive Template



[a PIRLS reading picture will also be inserted into the header]

Dear Principal,

Thank you for participating in the Progress in International Reading Literacy Study (PIRLS). Enclosed is an honorarium for your school as a token of our appreciation for your school's participation in this important study.

The study to date has been very successful because of the cooperation and participation of the children and schools. You can find further information and results from the study at the government's website at https://nces.ed.gov/surveys/pirls/.

Thank you for your support of PIRLS. If you have any questions, please call the PIRLS Help Desk at 1-855-951-1215, or send an email to PIRLS@westat.com. We appreciate your involvement.

Sincerely,

The PIRLS Team