# 2020/22 BEGINNING POSTSECONDARY STUDENTS LONGITUDINAL STUDY (BPS:20/22)

### FIELD TEST

Appendix E

Survey Instrument

OMB # 1850-0631 v.18

Submitted by National Center for Education Statistics U. S. Department of Education

August 2020 revised November 2020

This appendix provides the survey facsimile for the 2020/22 Beginning Postsecondary Students Longitudinal Study (BPS:20/22) field test.

The goal of the BPS:20/22 field test survey is to follow up with students whose first postsecondary enrollment after high school occurred during the 2018-2019 academic year. In the survey, respondents will provide an update of their enrollment and employment history, as well as financial aid, income and expenses, and demographic information, through the 2020-2021 academic year.

To maintain key longitudinal measures across BPS cohorts, the BPS:20/22 field test survey content is initially drawn from the most recent first follow-up survey of a BPS cohort, BPS:12/14 (OMB #1850-0631). Additional content is drawn from the NPSAS:20 full-scale survey (OMB #1850-0666 v. 29) to provide longitudinal measures within the BPS:20 cohort. Data elements brought forward from NPSAS:20 will enable longitudinal analysis of new topics including academic experiences and activities, emergency aid, and student basic needs (e.g., housing and food security). Some BPS:12/14 items were not included as base-year measures in NPSAS:20 due to limited relevance or analytic value. Thus, these items will not be included in the BPS:20/22 survey (e.g., discount rate, attended night courses, etc.).

Most question wording for the BPS:20/22 field test survey remains unchanged from how it was administered in prior studies. However, some modifications of wording were based on results from BPS:20/22 Cognitive and Usability Testing (OMB #1850-0803 v. 260) or recommendations from the Technical Review Panel, noted in table 1. A summary of the cognitive and usability testing findings can be found in Appendix D. Revisions to the survey are intended to reflect current research goals and improve data quality.

A change was made to the administration of the enrollment section for the BPS:20/22 field test survey. Prior BPS studies collected information about other NPSAS institution enrollment and non-NPSAS institution enrollment separately; however, sections have been combined to increase efficiency and improve respondent comprehension of the data requested. The enrollment data elements from the BPS:12/14 full-scale survey remain unchanged but will now be represented by a single variable rather than two. To maintain a concise summary of item-specific changes, the modifications discussed above (i.e., BPS:12/14 items not included as base-year measures, combining enrollment loops) are not documented in table 1.

Table 1 lists all items in the instrument and provides a summary of itemspecific changes. The "Change" column indicates whether BPS:20/22 field test survey items have changed from the prior OMB-approved full-scale postsecondary studies identified in the "Source" column. Revised items ("R"), in purple font, have been modified from their previous version. Added items ("A"), in green font, are new to the postsecondary studies, have been tested in pretesting activities, and will be fielded for the first time in the BPS:20/22 field test survey. The "Source" column identifies the recent study from which items included in the survey have come. The "Rationale" column explains how and why specific content changed.

The last column in table 1 identifies items that will be included in the BPS:20/22 field test reinterview ("Reinterview item" column). The reinterview will be administered to respondents who completed the survey, approximately 4 weeks following completion of the main survey. A notation of "(REINTERVIEW)" has been added next to these items in the facsimile.

Any added or revised items and those items to be included in the reinterview survey are individually listed in the hyperlinked table of contents on page E-14.

**Table 1. Summary of survey changes** 

		Chan ge Adde d (A) Revis ed			Reinterv
Variable name RESPCONF	Variable label	(R)	Rationale No change.	Source B&B:16/20	iew item
RESPCONF	Security: Respondent verification		No change.	BQB.10/20	
RESPCONFFAIL	Security: Incorrect respondent exit form		No change.	B&B:16/20	
SECSCHPKLST	Security: NPSAS school verification		No change.	B&B:16/20	
SECCHALLENGE	Security: Information verification		No change.	B&B:16/20	
BROWSERSEC	Browser security		No change.	NPSAS:20	
INFCON	Informed consent	R	Revised question wording to reflect data collection incentive protocol.	NPSAS:20	
END1	Respondent's email address and cell phone		No change.	BPS:12/14	
END2	End form for respondents who declined to complete survey		No change.	BPS:12/14	
RETRNFRM	Continue with web survey		No change.	BPS:12/14	
B22AELIGINTRO	Eligibility introduction form		No change.	NPSAS:20	
B22AELIG	Attended NPSAS at any time during year 1		No change.	BPS:12/14	
B22ALAST	Date of last attendance at NPSAS		No change.	NPSAS:20	
B22AEVREN	Ever attended NPSAS		No change.	NPSAS:20	
B22ADRPTM	Left NPSAS before term ended or at end of term		No change.	NPSAS:20	
B22ADRPRF	Received full tuition refund from NPSAS		No change.	BPS:12/14	
B22ADRPCMP	Completed course at NPSAS at any time		No change.	BPS:12/14	

		Chan ge			
Variable name	Variable label	Adde d (A) Revis ed (R)	Rationale	Source	Reinterv iew item
Variable flaffie	during year 1	(IX)	Rationale	Jource	lew itelli
B22AASENR	Associate's degree program at NPSAS in year 1		No change.	NPSAS:20	
B22ABACHENR	Bachelor's degree program at NPSAS in year 1		No change.	BPS:12/14	
B22ADEGREE	Program type at NPSAS (degree or non-degree) in year 1		No change.	BPS:12/14	
B22AUGSTVER	Verification of status as undergraduate at NPSAS in year 1		No change.	BPS:12/14	
B22ACKHOUR	300 clock hours or 3 months required for undergraduate certificate or diploma at NPSAS in year 1		No change.	BPS:12/14	
B22AELCRD	Enrolled for credit at NPSAS in year 1		No change.	BPS:12/14	
B22ADIPL	High school completion type		No change.	BPS:12/14	
B22AHSGRAD	Month and year of high school completion program		No change.	BPS:12/14	
B22AHSCMP	Attended high school while enrolled at NPSAS in year 1		No change.	BPS:12/14	
B22ANFST	NPSAS was first postsecondary school		No change.	BPS:12/14	
B22ASCHSTR	Month and year began at NPSAS		No change.	BPS:12/14	
B22APRDG	Received degrees prior to year 1		No change.	BPS:12/14	
B22AWHYSM	Reason listed on NPSAS enrollment list		No change.	BPS:12/14	
B22ABYE	Collect contact information for ineligible respondents		No change.	BPS:12/14	
B22ANPINTRO	Definitional intro for NPSAS enrollment	R	Revised question wording to incorporate introductory language dependent on base-year respondent status.	NPSAS:20	
B22ASAMESCH	Attended NPSAS after year 1		No change.	BPS:12/14	X
B22ASAMEDEG	Continued enrollment at NPSAS after year 1 for base-year enrollment		No change.	BPS:12/14	
B22ACURENR	Currently attending NPSAS for base-year enrollment		No change.	BPS:12/14	
B22ACMPDGN	Completed requirements for base-year NPSAS		No change.	BPS:12/14	

		Chan ge			
		Adde d (A) Revis ed			Reinterv
Variable name	Variable label	(R)	Rationale	Source	iew item
B22ADGN	degree/certificate  Date awarded base-		No change.	BPS:12/14	
BZZADGN	year NPSAS degree/certificate		No change.	DF3.12/14	
B22ASTST2	Version 1: Enrollment intensity at NPSAS in year 3 (see Part B.4.d.)	R	To determine best method of collecting enrollment data across multiple academic years, implement two versions to collect month-level enrollment intensity.	NPSAS:20	
B22ANENRLFT	Version 2: Attended NPSAS full-time in year 3 (see Part B.4.d.)	A	Implement two versions measuring month-level enrollment intensity to determine best method of collecting enrollment data across multiple academic years.		
B22ANENRLPT	Version 2: Attended NPSAS part-time in year 3 (see Part B.4.d.)	A	To determine best method of collecting enrollment data across multiple academic years, implement two versions to collect month-level enrollment intensity.		
B22ANENRLFT2	Full-time months of attendance at NPSAS in year 3		No change.	NPSAS:20	
B22ANENRLPT2	Part-time months of attendance at NPSAS in year 3		No change.	NPSAS:20	
B22ASTDABR	Participated in a study abroad program at NPSAS in year 3		No change.	BPS:12/14	
B22ACLSDGREE	Took classes only in base-year at NPSAS to fulfill a degree requirement or transfer credit		No change.	BPS:12/14	
B22AREASON	Reason for taking classes only in base-		No change.	BPS:12/14	

		Chan ge Adde d (A)			
Variable name	Variable label	Revis ed (R)	Rationale	Source	Reinterv iew item
DOOADDIAAA	year at NPSAS		N	DDC 12/14	
B22ADBLMAJ	Declared major for base-year NPSAS degree/certificate		No change.	BPS:12/14	
B22ADECIDMAJ	Decided on major for base-year NPSAS degree/certificate		No change.	BPS:12/14	
B22AVERNP2MJ	Verify major(s) from year 1 as current/most recent majors for base- year NPSAS degree/certificate		No change.	BPS:12/14	
B22AMAJ1	Major 1 coder for base- year NPSAS degree/certificate		No change.	BPS:12/14	
B22AMAJ2	Major 2 coder for base- year NPSAS degree/certificate		No change.	BPS:12/14	
B22AMJCHGNUM	Number of times formally changed major for base-year NPSAS degree/certificate		No change.	BPS:12/14	
B22AOMJ1A	Original major coder for base-year NPSAS degree/certificate		No change.	BPS:12/14	
B22ANPOTHENR	NPSAS attendance in year 3 other than base- year enrollment at NPSAS (see Part B.4.d.)	R	Revised question wording to clarify when to report additional enrollment at NPSAS.	BPS:12/14	
B22AOTSCHINT	Definitional intro for attendance at any other schools		No change.	BPS:12/14	
B22AOTSCHENR	Attendance at any other school besides NPSAS in year 3		No change.	BPS:12/14	
B22APREVSCH01	Other attendance 1: pick list: School name		No change.	B&B:08/18	
B22AOTSCH01	Other attendance 1: School coder		No change.	BPS:12/14	
B22AOTDEGREE01	Other attendance 1: Degree or certificate type		No change.	BPS:12/14	
B22AOTSTST201	Other attendance 1: Version 1: Enrollment intensity in year 3 (see Part B.4.d.)	R	Implement two versions measuring month-level enrollment intensity to determine best method of collecting enrollment data across multiple academic years.	NPSAS:20	

Variable name B22AOTENRLFT01	Variable label Other attendance 1:	Chan ge Adde d (A) Revis ed (R)	Rationale Implement	Source	Reinterv iew item
	Version 2: Attended full-time in year 3 (see Part B.4.d.)		two versions measuring month-level enrollment intensity to determine best method of collecting enrollment data across multiple academic years.		
B22AOTENRLPT01	Other attendance 1: Version 2: Attended part-time in year 3 (see Part B.4.d.)	A	Implement two versions measuring month-level enrollment intensity to determine best method of collecting enrollment data across multiple academic years.		
B22AOTENRLFT201	Other attendance 1: Full-time months of attendance in year 3		No change.	NPSAS:20	
B22AOTENRLPT201	Other attendance 1: Part-time months of attendance in year 3		No change.	NPSAS:20	
B22AOTCURENR01	Other attendance 1: Currently attending		No change.	BPS:12/14	
B22AOTCMPDGN01	Other attendance 1: Completed degree/certificate requirements		No change.	BPS:12/14	
B22AOTDGN01	Other attendance 1: Date awarded degree/certificate		No change.	BPS:12/14	
B22AOTTNS01	Other attendance 1: Attempted to transfer credits from NPSAS to [other school 1]		No change.	BPS:12/14	
B22AOTCLSDG01	Other attendance 1: Took classes only to fulfill a degree requirement or transfer credit		No change.	BPS:12/14	
B22AOTCRSN01	Other attendance 1: Reason for taking classes only		No change.	BPS:12/14	
B22AOTDBLM01	Other attendance 1: Declared major for degree/certificate		No change.	BPS:12/14	
B22AOTDEC01	Other attendance 1: Decided on major for degree/certificate		No change.	BPS:12/14	

		Chan ge Adde d (A) Revis ed			Reinterv
Variable name	Variable label	(R)	Rationale	Source	iew item
B22AOTMAJ101	Other attendance 1: Major 1 coder		No change.	BPS:12/14	
B22AOTMAJ201	Other attendance 1: Major 2 coder		No change.	BPS:12/14	
B22AOTMJCH01	Other attendance 1: Number of times formally changed major		No change.	BPS:12/14	
B22AOTOMAJ01	Other attendance 1: Original major coder		No change.	BPS:12/14	
B22AOTDG01	Any additional enrollment at [other school 1] in year 3		No change.	BPS:12/14	
B22AOTENR01	Any additional enrollment at any other schools besides [other school 1] in year 3		No change.	BPS:12/14	
B22APRSCHLST	[Primary institution] pick list		No change.	BPS:12/14	
B22APRSCHDB1	[Primary institution] selection reasons	A	Per cognitive interview feedback, added to collect information on respondent definition of "main school."		
B22APRSCHDB2	[Primary institution] selection main reason	A	Per cognitive interview feedback, added to collect information on respondent definition of "main school."		
B22ACONTENR	Plan to continue to attend NPSAS for current degree/certificate between July and December 2021		No change.	BPS:12/14	
B22AENRPLN	Plan to attend a college, university, or trade school between July and December 2021 for degree/certificate program		No change.	BPS:12/14	
B22AEXPN	Date expected to complete [pursued degree]		No change.	BPS:12/14	
B22AEXNCONF	Likelihood of completing [pursued degree] by expected date		No change.	NPSAS:20	
B22AEXNCONF2	Likelihood of ever completing [pursued		No change.	NPSAS:20	

Variable name	Variable label	Chan ge Adde d (A) Revis ed (R)	Rationale	Source	Reinterv iew item
Variable fiame	degreel	(K)	Rationale	Jource	iew itelli
B22AEXPBA	Expect to enroll in bachelor's degree within two years		No change.	NPSAS:20	
B22AEXPEVR	Highest level of education expected ever		No change.	NPSAS:20	X
B22APRDOCTYP	Type of professional practice doctoral degree expected		No change.	BPS:12/14	
B22AHIEXPLKL	Likelihood of completing highest degree expected ever		No change.	BPS:12/14	
B22AMARR	Current marital status		No change.	BPS:12/14	
B22ASPLV	Spouse's highest education level		No change.	BPS:12/14	
B22ADOB	Date of birth		No change.	BPS:12/14	
B22ALT30	Age range		No change.	BPS:12/14	
B22BNPATND	Start education at NPSAS institution again		No change.	NPSAS:20	Х
B22BREMEVR	Taken any remedial courses since NPSAS year		No change.	NPSAS:20	
B22BEDEXPINT	Introduction to education experiences section		No change.	NPSAS:20	
B22BGPATYP	GPA at [primary institution] measured on 4, 00 scale		No change.	NPSAS:20	X
B22BGPA	Cumulative GPA at [primary institution]		No change.	NPSAS:20	
B22BGPAEST	Estimate of cumulative GPA at [primary institution]		No change.	NPSAS:20	
B22BKNOWCLAS	Knew degree requirements at [primary institution]		No change.	NPSAS:20	
B22BALLONLIN	Any classes at [primary institution] entirely online		No change.	NPSAS:20	
B22BONLINEP	Entire degree program at [primary institution] online		No change.	NPSAS:20	
B22BONLINE	Still attend [primary institution] if no program/classes online		No change.	NPSAS:20	
B22BSCALEINT	Introduction to agreement scale		No change.	NPSAS:20	
B22BACDEFF	Confidence in academic success at [primary institution]		No change.	NPSAS:20	
B22BENCOUR	Encouragement to stay in college		No change.	NPSAS:20	
B22BSENSBELNG	Sense of belonging at [primary institution]		No change.	AUDO A G. C. C.	
B22BWBSHFAC	Teacher effectiveness of teachers at [primary institution]	R	Per TRP feedback, added items to increase analytic utility	NPSAS:20	

		Chan ge			
		Adde d (A) Revis ed			Reinterv
Variable name	Variable label	(R)	Rationale in the	Source	iew item
			measurement of teacher effectiveness.		
B22BFACULTY	Interactions with [primary institution] teachers are positive		No change.	NPSAS:20	
B22BPEERINT	Interactions with [primary institution] students are positive		No change.	NPSAS:20	
B22BFAMCOMM	Frequency of communication with family and friends	R	Per cognitive interview feedback, revised question wording to include language that assists respondents on how to respond and separated "Siblings or extended family" into separate measures.	NPSAS:20	
B22BACDPART	Participation in academic activities at [primary institution]	R	Per TRP feedback, added senior experience and hands-on experience response options, and clarified definition of learning community.	NPSAS:20	X
B22BSOCIAL	Participation in student social groups at [primary institution]		No change.	NPSAS:20	
B22BDIVPART	Had interactions outside of class with diverse students at [primary institution]	R	Per TRP feedback, added an item to collect information about interactions with students of a gender minority status.	NPSAS:20	
B22BDIVERSITY	Frequency of interactions with diverse students at [primary institution]	R	Per TRP feedback, added an item to collect information about interactions with students	NPSAS:20	

		Chan ge Adde d (A) Revis ed			Reinterv
Variable name	Variable label	(R)	of a gender minority	Source	iew item
B22BSRVUSE	Used school services at [primary institution]		status. No change.	NPSAS:20	
B22BSRVIMP	Importance of school services used at [primary institution]		No change.	NPSAS:20	
B22BOCCINTRO	Introduction to expected occupation items		No change.	NPSAS:20	
B22BEXOCC	Occupation coder for expected occupation		No change.	NPSAS:20	
B22BEXJDUTY	Job duties of expected occupation		No change.	NPSAS:20	
B22BOCCCOM	Likelihood of holding expected occupation		No change.	NPSAS:20	V
B22BFUTWAGES INTFIN	Future expected yearly wages Introduction to		No change.	NPSAS:20 BPS:12/14	X
	financial aid			BP3:12/14	
B22CSTRCVBY	Received state aid in 2019-2020 academic year	A	Per TRP feedback, added to collect information on state aid programs.		X
B22CSTRCVY23	Received state aid in 2020-21 academic year	A	Per TRP feedback, added to collect information on state aid programs.		
B22CSTNORCV	Reasons did not receive state aid	A	Per TRP feedback, added to collect information on state aid programs.		
B22COTGRTAID	Received specific aid in year 3		No change.	NPSAS:20	
B22COTGRTAMT	Amount of specific aid from B22COTGRTAID		No change.	NPSAS:20	
B22CLOANINT	Introduction to student loan questions		No change.	BPS:12/14	V
B22CRCVLN	Took out student loans in year 3		No change.	BPS:12/14	Х
B22CFEDLN	Took out federal loans in year 3	R	Revised question wording to remove reference of Graduate PLUS loans due to the characteristic s of first-time beginners.	NPSAS:20	

		Chan ge Adde d (A) Revis			
		ed			Reinterv
Variable name B22CPRVLN	Variable label	(R)	Rationale	Source	iew item
BZZCPRVLN	Took out private loans in year 3		No change.	BPS:12/14	
B22CPRVAMT	Amount of private student loans borrowed in year 3		No change.	BPS:12/14	
B22CPRVEST	Estimated private student loans amount in year 3		No change.	BPS:12/14	
B22CEVRRCVLN	Ever taken out student loans		No change.	BPS:12/14	
B22CEVRFEDLN	Ever taken out federal loans	R	Revised question wording to remove reference of Graduate PLUS loans due to the characteristic s of first-time beginners.	BPS:12/14	
B22CEVRPRVLN	Ever taken out private student loans		No change.	BPS:12/14	
B22CTLPRVAMT	Total amount of private student loans		No change.	BPS:12/14	
B22CTLPRVEST	Estimate of total private student loans		No change.	BPS:12/14	
B22CPRVRYST	Currently repaying private student loans		No change.	BPS:12/14	
B22CPLNMOS	Monthly private student loan payment		No change.	BPS:12/14	
B22CPAYSTRAT	Ever heard of income- driven repayment plan or loan forgiveness program		No change.	NPSAS:20	
B22CUSEIBR	Likelihood of using income-driven repayment plan		No change.	NPSAS:20	
B22CUSELFP	Likelihood of using loan forgiveness programs		No change.	NPSAS:20	
B22CWRKSTDY	Work-study job		No change.		Х
B22CEAIDAWARE	Aware of emergency aid at [primary institution]		No change.	NPSAS:20	
B22CEAIDAPPLY	Applied for emergency aid at [primary institution]		No change.	NPSAS:20	
B22CEAIDRCV	Received emergency aid at [primary institution]		No change.	NPSAS:20	
B22CEAIDFINASST	Emergency aid received from [primary institution] was financial assistance	A	Per TRP feedback, added follow- ups to capture emergency aid disbursement and use.		
B22CEAIDLN	Emergency aid received from [primary institution] was loan or	A	Per TRP feedback, added follow-		

		Chan			
Variable name	Variable label	ge Adde d (A) Revis ed (R)	Rationale	Source	Reinterv iew item
	grant		ups to capture		
			emergency aid disbursement and use.		
B22CEAIDPAY	Use of emergency received from [primary institution]	A	Per TRP feedback, added follow- ups to capture emergency aid disbursement and use.		
B22DINTRO	Introduction to Employment section		No change.	BPS:12/14	
B22DANYJOB	Worked for pay at any time in year 3		No change.	BPS:12/14	X
B22DEMPPKLST01	Employer 1: Preloaded employer picklist		No change.	BPS:12/17	
B22DEMPLOY01	Employer 1: Employer name		No change.	BPS:12/14	
B22DWKMON01	Employer 1: Months worked for pay		No change.	BPS:12/14	
B22DEMPCUR01	Employer 1: Currently working for pay		No change.	BPS:12/14	
B22DEARN01	Employer 1: Current or ending salary		No change.	NPSAS:20	
B22DWRKENR01	Employer 1: Worked while attending school		No change.	BPS:12/14	
B22DWRKSTD01	Employer 1: Work- study job		No change.	BPS:12/14	
B22DONOFF01	Employer 1: Job on or off campus		No change.	BPS:12/14	
B22DWKHREN01	Employer 1: Hours worked per while attending school		No change.	BPS:12/14	
B22DWRKNEN01	Employer 1: Worked while not attending school		No change.	BPS:12/14	
B22DWRKHRS01	Employer 1: Hours worked per week while not attending school		No change.	BPS:12/14	
B22DOTHEMP01	Employer 1: Any other employers in year 3		No change.	BPS:12/14	
B22DENRWORK	Primary role while attending school and working		No change.	BPS:12/14	
B22DREFPKLST	Reference employer picklist		No change.	BPS:12/14	
B22DREFPKLTDB	Reference employer picklist: Reasons why chose main employer	A	Per cognitive interview feedback, added to collect information on respondent definition of "main employer."		
B22DREFPKLTDB2	Reference employer picklist: Main reason	A	Per cognitive interview		

Variable name	Variable label	Chan ge Adde d (A) Revis ed (R)	Rationale	Source	Reinterv iew item
	why chose main employer		feedback, added to collect information on respondent definition of "main employer."		
B22DOCC	Reference employer: Occupation coder		No change.	NPSAS:20	
B22DJBDUTY	Reference employer: Job duties		No change.	NPSAS:20	
B22DEMPBEN	Reference employer: Eligible for benefits		No change.	BPS:12/14	
B22DHVLIC	Had a professional certification or state/industry license		No change.	BPS:12/14	
B22DLICREL	Reference employer: Professional certification or state/industry license required		No change.	BPS:12/14	
B22DOCCTIMGT	Reference employer: Worked in reference employer job or at a similar job for year or more		No change.	BPS:12/14	
B22DOCCTIM	Reference employer: Years of employment with reference employer or similar job		No change.	BPS:12/14	
B22DRELMAJ	Reference employer: Related to college studies		No change.	BPS:12/14	
B22DSTRCR	Reference employer: Related to future work		No change.	BPS:12/14	
B22DACTLKWRK	Actively looking for work at any point in year 3		No change.	BPS:12/14	
B22DLKWRK	Months not working and actively looking for work in year 3		No change.	BPS:12/14	
B22DWRKPAY	Alternative plans if did not attend school in year 3		No change.	BPS:12/14	
B22DALTPAY	Salary amount per year if had not attended school in year 3		No change.	BPS:12/14	
B22DEDBENFTS	Importance of non- monetary characteristics compared to salary		No change.	BPS:12/14	X
B22EINCINTRO	Intro to Income and Expenses section		No change.	BPS:12/14	
B22EINCOM	Income from all sources in previous calendar year		No change.	BPS:12/14	Х
B22EINCSP	Spouse's income from all sources in previous calendar year		No change.	BPS:12/14	
B22EDEPS	Financially supported		No change.	NPSAS:20	X

		Chan ge Adde d (A) Revis ed			Reinterv
Variable name	Variable label children	(R)	Rationale	Source	iew item
B22EDEP2	Number of financially supported children		No change.	NPSAS:20	X
B22EOTDEPS	Financially supported others		No change.	NPSAS:20	
B22EOTDEPS2	Number of others financially supported, not including children or spouse		No change.	NPSAS:20	
B22EKIDCOL	Number of dependents in college in year 3		No change.	NPSAS:20	
B22EKIDCOL1	Dependent in college in year 3		No change.	NPSAS:20	
B22EHHINTRO	Intro form household	A	Added to introduce questions about student household.		
В22ЕННЖНО	Family structure at age 16	A	Per request from NCES, added measure of family structure during formative years.		X
B22EPARST	Parents' (or guardians') marital status		No change.	BPS:12/14	
B22EPARNC	Parents' (or guardians) income in previous calendar year		No change.	NPSAS:20	
B22EPRHSD	Number of others financially supported by parents in year 3		No change.	BPS:12/14	
B22EDPNUM	Number of others financially supported by parents in college in year 3		No change.	NPSAS:20	
B22EREGSUPP	Regularly supported friends or family with more than \$50 per month		No change.	BPS:12/14	Х
B22EPARHELP	Help from parents for education or living expenses in year 3		No change.	BPS:12/14	
B22EPARRNG	Amount of help from parents for education and living expenses is more or less than \$5,000		No change.	NPSAS:20	
B22EPARLOAMT	Amount of help from parents for education and living expenses: less than \$5,000		No change.	NPSAS:20	
B22EPARHIAMT	Amount of help from parents for education and living expenses: more than \$5,000		No change.	NPSAS:20	
B22EFAMHELP	Help from friends or family for education or		No change.	BPS:12/14	

Variable name	Variable label	Chan ge Adde d (A) Revis ed (R)	Rationale	Source	Reinterv iew item
	living expenses in year				
B22EFAMRNG	Amount of help from friends or family for education and living expenses is more or less than \$5,000		No change.	NPSAS:20	
B22EFAMLOAMT	Amount of help from friends or family for education and living expenses: less than \$5,000		No change.	NPSAS:20	
B22EFAMHIAMT	Amount of help from friends or family for education and living expenses: more than \$5,000		No change.	NPSAS:20	
B22ENUMCRD	Number of credit cards		No change.	BPS:12/14	X
B22ECARRYBAL	Credit card balance carried over each month		No change.	BPS:12/14	
B22ECRDBAL	Balance on all credit cards on last statement		No change.	BPS:12/14	
B22ECCPAYMT	Amount paid toward all credit cards last month		No change.	BPS:12/14	
B22ESCHRES	Residence while enrolled at [primary institution] in year 3		No change.	BPS:12/14	
B22EHOME	Owned home or paid rent		No change.	NPSAS:20	Х
B22ERNTAMT	Monthly mortgage or rent amount		No change.	NPSAS:20	
B22ECARLON	Had car loan or lease		No change.	BPS:12/14	
B22ECARAMT	Monthly car loan or lease amount		No change.	BPS:12/14	
B22EUNTAX	Received untaxed benefits in year 3		No change.	NPSAS:20	
B22EFIN2000	Financial fragility: \$2,000		No change.	BPS:12/17	
B22EFIN500	Financial fragility: \$500		No change.	NPSAS:20	
B22EFIN1YEAR	Financial literacy: amount in savings account after 1 year		No change.	BPS:12/17	
B22EFIN5YEAR	Financial literacy: amount in savings account after 5 years		No change.	BPS:12/17	
B22EFINSTOCK	Financial literacy: single company stock versus stock mutual fund		No change.	BPS:12/17	
B22EFEDACT	Knowledge of federal student loan terms		No change.	BPS:12/17	
INTBCK	Intro to Background section		No change.	BPS:12/14	
B22FCITZN	Citizenship status		No change.	NPSAS:20	
B22FSX	Sex		No change.	NPSAS:20	
B22FGENDERID	Gender identity		No change.	NPSAS:20	

Variable name	Variable label	Chan ge Adde d (A) Revis ed (R)	Rationale	Source	Reinterv iew item
B22FLGBTQ	Sexual orientation		No change.	NPSAS:20	
B22FACTDUTY	Active duty		No change.	NPSAS:20	
B22FVET	Veteran status		No change.	NPSAS:20	
B22FRESERVE	In Reserve or National Guard		No change.	NPSAS:20	
B22FVTNEL	Voted in November 2020 presidential election		No change.	B&B:16/20	X
B22FEVRVT	Ever voted in a national, state, or local election		No change.	B&B:16/20	
B22FREGVT	Registered to vote		No change.	B&B:16/20	
B22FACS16A	Deaf or serious difficulty hearing		No change.	BPS:12/14	
B22FACS16B	Blind or serious difficulty seeing		No change.	BPS:12/14	
B22FACS17A	Difficulty concentrating, remembering, or making decision		No change.	BPS:12/14	
B22FACS17B	Serious difficulty walking or climbing stairs		No change.	BPS:12/14	
B22FMAIN	Main type of condition or impairment		No change.	BPS:12/14	
B22FPHYSH	Self-rating of physical health		No change.	BPS:12/14	
B22FMENTH	Self-rating of mental health		No change.	BPS:12/14	
B22FHLTHMISS	Amount of missed school or work in past 30 days to physical or mental health concern		No change.	NPSAS:20	
B22FHFINTRO	Household composition, housing security, homelessness, and food security intro form		No change.	NPSAS:20	
B22FCAMPSAFE	Feel safe attending [primary school]		No change.	NPSAS:20	
B22FHOUSEC	Housing security measures in the last 12 months	A	Per TRP feedback, added to collect indicators of housing security for additional information student basic needs.		
B22FHSCINC	Rent or mortgage increase made it difficult to pay	A	Per TRP feedback, added to collect indicators of housing security for		

Variable name	Variable label	Chan ge Adde d (A) Revis ed (R)	Rationale additional information student basic	Source	Reinterv iew item
			needs.		
B22FNUMMOVE	Number of times moved	A	Per TRP feedback, added to collect indicators of housing security for additional information student basic needs.		
B22FNMOVEFU01	4 or more moves follow-up	A	Per TRP feedback, added to collect indicators of housing security for additional information student basic needs.		
B22HSCSAFE	Left household because felt unsafe	A	Per TRP feedback, added to collect indicators of housing security for additional information student basic needs.		
B22FEVRHOML	Places ever slept in the last 30 days		No change.	NPSAS:20	
B22FMEALPLN1	Meal plan at [primary institution]		No change.	NPSAS:20	
B22FMEALPLN2	Meal plan covers 11 or more meals a week		No change.	NPSAS:20	
B22FUSDAHH	Food bought didn't last and couldn't afford to eat balanced meals: last 30 days		No change.	NPSAS:20	
B22FUSDAAD1	Ever cut the size of meals or skip meals: last 30 days		No change.	NPSAS:20	
B22FUSDAAD1A	Frequency of cutting the size or skipping meals: last 30 days		No change.	NPSAS:20	
B22FUSDAAD2	Ever eat less than you felt you should: last 30 days		No change.	NPSAS:20	
B22FUSDAAD3	Ever hungry but didn't eat: last 30 days		No change.	NPSAS:20	
B22FUSDAAD4	Lost weight because there wasn't money for food: last 30 days		No change.	NPSAS:20	

Variable name	Variable label	Chan ge Adde d (A) Revis ed (R)	Rationale	Source	Reinterv iew item
B22FUSDAAD5	Ever not eat for a		No change.	NPSAS:20	
B22FUSDAAD5A	whole day: last 30 days  Number of days did not eat for whole day: last 30 days		No change.	NPSAS:20	
B22FCOVATND	Module 1: Attended primary school between July 1, 2020 and December 31, 2020	R	Per NCES, modified pandemic language. Included parenthetical statement about online enrollment to reflect potential changes to enrollment during Fall 2020.	NPSAS:20	
B22FCOVEXPA	Module 1: Experiences or disruptions while attending primary school due to coronavirus pandemic	R	Per TRP feedback, adjusted response options to reflect enrollment options for fall 2020 (online instruction and modified breaks).	NPSAS:20	
B22FCOVEXPB	Module 1: General experiences or disruptions due to coronavirus pandemic	R	Per TRP feedback, added response option to collect information on working more hours.	NPSAS:20	
B22FCOVRFND	Module 1: Refunds received from primary school due to coronavirus pandemic		No change.	NPSAS:20	
B22FCOVTECH	Module 1: Online technology or technical services received from primary school due to coronavirus pandemic	R	Per TRP feedback, added response option to collect information on free software.	NPSAS:20	
B22FCOVCOMM	Module 1: Communication received from primary school due to coronavirus pandemic	R	Per TRP feedback, added response option to collect information access to	NPSAS:20	

		Chan ge Adde			
		d (A) Revis			Reinterv
Variable name	Variable label	(R)	Rationale campus	Source	iew item
			facilities.		
B22FCOVINFO	Module 1: Information received from primary school due to coronavirus pandemic		No change.	NPSAS:20	
B22FCVATND2	Module 2: Attended any school between July 1, 2020 and December 31, 2020	A	Per TRP feedback, added to test new distinct measures to allow flexibility in coronavirus pandemic item selection for full-scale study.		
B22FCVACAD	Module 2: Academic plans changed due to coronavirus pandemic	A	Per TRP feedback, added to test new distinct measures to allow flexibility in coronavirus pandemic item selection for full-scale study.		
B22FCVNOTATND	Module 2: Decision to not enroll due to coronavirus pandemic	A	Per TRP feedback, added to test new distinct measures to allow flexibility in coronavirus pandemic item selection for full-scale study.		
B22FCVATNDPS	Module 2: Attended primary school between July 1, 2020 and December 31, 2020	A	Per TRP feedback, added to test new distinct measures to allow flexibility in coronavirus pandemic item selection for full-scale study.		
B22FCVEXP2	Module 2: General experiences at primary school due to coronavirus pandemic	A	Per TRP feedback, added to test new distinct measures to allow flexibility in coronavirus		

		Chan ge			
		Adde d (A) Revis ed			Reinterv
Variable name	Variable label	(R)	Rationale pandemic	Source	iew item
			item selection		
			for full-scale		
B22CVTHINK	Module 2: Social or	Α	study. Per TRP		
BZZCVIHINK	academic experiences at primary school due to coronavirus pandemic	A	feedback, added to test new distinct measures to allow flexibility in coronavirus		
			pandemic item selection for full-scale		
B22FCVPAY	Module 2: Financial aid	Α	study. Per TRP		
BZZFCVPAT	impacts due to coronavirus pandemic	A	feedback, added to test new distinct measures to allow flexibility in coronavirus pandemic item selection for full-scale		
B22FCVPERS	Module 2: Personal	Α	study. Per TRP		
	impacts due to coronavirus pandemic		feedback, added to test new distinct measures to allow flexibility in coronavirus pandemic item selection for full-scale study. Per public		
B22FONLACCES	Location primarily accessed online course content	A	comment request, added to measure the availability of reliable access to devices and the internet to complete their online coursework.		
B22FACSQ11	Type of internet access	А	Per public		
	at residence		comment request,		
			added to		
			measure the availability of reliable		
			access to		
			devices and		

		Chan			
		ge Adde d (A) Revis ed			Reinterv
Variable name	Variable label	(R)	Rationale the internet to	Source	iew item
			complete		
			their online		
			coursework.		
B22FINTPROB	Problems with internet when accessing online course content	A	Per public comment request, added to measure the availability of reliable access to devices and the internet to		
			complete their online coursework.		
B22FINTFINAN	Internet cost placed high financial burden on household	A	Per public comment request, added to measure the availability of reliable access to devices and the internet to complete their online coursework.		
B22FDEVICE	Device primarily used to complete online coursework	A	Per public comment request, added to measure the availability of reliable access to devices and the internet to complete their online coursework.		
B22FDEVSHAR	Shared primary device with other members of household	A	Per public comment request, added to measure the availability of reliable access to devices and the internet to complete their online coursework.		
B22FDEVUSE	Consistently able to use primary device to complete online coursework	A	Per public comment request, added to measure the availability of		

Variable name	Variable label	Chan ge Adde d (A) Revis ed (R)	Rationale reliable access to devices and the internet to complete their online	Source	Reinterv iew item
B22FDEVHRDSFT	Primary device has necessary hardware and software to complete online coursework	A	coursework.  Per public comment request, added to measure the availability of reliable access to devices and the internet to complete their online coursework.		
B22FDISTRACT	Access to physical space free of interruption or distraction in residence to complete online coursework	A	Per public comment request, added to measure the availability of reliable access to devices and the internet to complete their online coursework.		
B22FDISACCOM	Primary institution provided appropriate accommodations to complete online coursework	A	Per public comment request, added to measure whether students with mental/physic al impairment or condition were provided with accommodati ons to complete their online coursework.		
B22GLINTRO	Locating introduction form		No change.	BPS:12/14	
B22G1ADR	Permanent address entry	R	No change.  Revised question wording to include language to assist with predictive coding of	BPS:12/14  BPS:12/14	

		Chan			
Variable name	Variable label	ge Adde d (A) Revis ed (R)	Rationale	Source	Reinterv iew item
B22GNEWADD2	Add another address		address.	DDC-12/14	
B22GNEWADD2 B22G2ADR		R	No change.	BPS:12/14 BPS:12/14	
	Second address entry	K	question wording to include language to assist with predictive coding of address.		
B22GEMAIL	E-mail addresses		No change.	BPS:12/14	
B22GPHONE	All phone numbers		No change.	BPS:12/14	
B22GTEXT	Text message number		No change.	BPS:12/14	
B22GPNAME	Parent names		No change.	NPSAS:20	
B22GPRPHONE	Parent phone numbers		No change.	BPS:12/14	
B22GPREVPADD1	Verify parent 1 or 2 address is same as respondent address		No change.	BPS:12/14	
B22GP1AD1	First address entry form for parent(s)	R	Revised question wording to include language to assist with predictive coding of address.	BPS:12/14	
B22GPREVPADD2	Verify parent address 2 is the same as respondent address		No change.	BPS:12/14	
B22GP2AD2	Second address entry form for parent(s)	R	Revised question wording to include language to assist with predictive coding of address.	BPS:12/14	
B22GOTINFO	Address entry for other contact	R	Revised question wording to include language to assist with predictive coding of address.	NPSAS:20	
B22GSPS	Spouse information		No change.	BPS:12/14	
B22GSSNINF	Social Security Number		No change.	NPSAS:20	
INCTYP PAYPAL	PayPal or paycheck incentive option  Collect PayPal e-mail		No change.	BPS:12/14  BPS:12/14	
	address	<u>L</u>		D. 3.12/17	
INCENT	Send paycheck incentive to address reported in Locating		No change.	BPS:12/14	
INCENTADDR	Address to send check	R	Revised	BPS:12/14	

Variable name	Variable label	Chan ge Adde d (A) Revis ed (R)	Rationale	Source	Reinterv iew item
	incentive		question wording to include language to assist with predictive coding of address.		
INCENT1	Incentive section end form		No change.	BPS:12/14	
REINTSEL	Reinterview consent		No change.	B&B:08/18	
B22GENDB	Final debriefing form		No change.	NPSAS:20	
END	Survey end		No change.	BPS:12/14	

### Contents

INFCON	28
B22ANPINTRO	37
B22ASAMESCH (REINTERVIEW)	38
B22ASTST2	39
B22ANENRLFT	40
B22ANENRLPT	40
B22ANPOTHENR	49
B22AOTSTST201	55
B22AOTENRLFT01	56
B22AOTENRLPT01	56
B22APRSCHDB1	64
B22APRSCHDB2	64
B22AEXPEVR (REINTERVIEW)	67
B22BNPATND (REINTERVIEW)	70
B22BGPATYP (REINTERVIEW)	71
B22BWBSHFAC	76
B22BFAMCOMM	78
B22BACDPART (REINTERVIEW)	80
B22BDIVPART	82
B22BDIVERSITY	82
B22BFUTWAGES (REINTERVIEW)	89
B22CSTRCVBY (REINTERVIEW)	89
B22CSTRCVY23	90
B22CSTNORCV	90
B22CRCVLN (REINTERVIEW)	91
B22CFEDLN	92
B22CEVRFEDLN	97
B22CWRKSTDY (REINTERVIEW)	101
B22CEAIDFINASST	102
R22CFΔIDI N	103

B22CEAIDPAY	103
B22DANYJOB (REINTERVIEW)	104
B22DREFPKLTDB	110
B22DREFPKLTDB2	110
B22DEDBENFTS (REINTERVIEW)	116
B22EINCOM (REINTERVIEW)	117
B22EDEPS (REINTERVIEW)	118
B22EDEP2 (REINTERVIEW)	119
B22EHHINTRO	121
B22EHHWHO (REINTERVIEW)	121
B22EREGSUPP (REINTERVIEW)	125
B22ENUMCRD (REINTERVIEW)	129
B22EHOME (REINTERVIEW)	132
B22FVTNEL (REINTERVIEW)	139
B22FHOUSEC	142
B22FHSCINC	143
B22FNUMMOVE	143
B22FNMOVEFU01	143
B22FHSCSAFE	143
B22FCOVEXPA	146
B22FCOVEXPB	147
B22FCOVTECH	148
B22FCOVCOMM	149
B22FCVATND2	151
B22FCVACAD	151
B22FCVNOTATND	151
B22FCVATNDPS	152
B22FCVEXP2	152
B22CVTHINK	152
B22FCVPAY	153
B22FCVPERS	154
B22FONLACCES	155

B22FACSQ11	
B22FINTPROB	156
B22FINTFINAN	156
B22FDEVICE	
B22FDEVSHAR	156
B22FDEVUSE	157
B22FDEVHRDSFT	
B22FDISTRACT	157
B22FDISACCOM	
B22G1ADR	
B22G2ADR	159
B22GP1AD1	
B22GP2AD2	
B22GOTINFO	164
INCENTADDR	166

**Log in Screen for Student Survey** 

### Home Page Welcome to the 2020/22 Beginning Postsecondary Students Longitudinal Study (BPS:20/22)

### Please enter your Study ID and password:

Study ID:	
Password:	
$\square$ Show me what I've typed	
Need your Study ID number or password page)	? (hyperlink to Forgot Password

### **PRA Statement**

## Footer (Included on all pages of the student website, including login and welcome page. Not included on the student survey pages.)

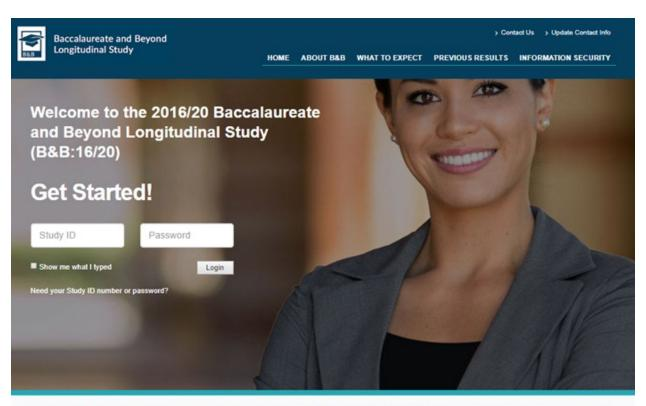
NCES is authorized to conduct the 2020/22 Beginning Postsecondary Students Longitudinal Study by the Education Sciences Reform Act of 2002 (ESRA 2002, 20 U.S.C. §9543) and to collect students' education records from educational agencies or institutions for the purpose of evaluating federally supported education programs under the Family Educational Rights and Privacy Act (FERPA, 34 CFR §§ 99.31(a)(3)(iii) and 99.35). The data are being collected for NCES by RTI International, a U.S.-based nonprofit research organization.

All of the information you provide may be used only for statistical purposes and may not be disclosed, or used, in identifiable form, for any other purpose except as required by law (20 U.S.C. §9573 and 6 U.S.C. §151).

According to the Paperwork Reduction Act of 1995, no persons are required to respond to a collection of information unless it displays a valid OMB control number. The valid OMB control number for this voluntary information collection is 1850-0631. The time required to complete this information collection is estimated to average approximately 30 minutes per survey response, including the time to review instructions, gather the data needed, and complete and review the information collection. If you have any comments concerning the accuracy of the time estimate, suggestions for improving this survey, or any comments or concerns regarding the status of your individual submission of this survey, please write directly to: The 2020/22 Beginning Postsecondary Students Longitudinal Study (BPS:20/22), National Center for Education Statistics, Potomac Center Plaza, 550 12th St., SW, Room 4018, Washington, DC 20202. OMB Clearance No: 1850-0631 Expiration Date: 07/31/2022

### **Login Screen for Survey**

These images are provided as examples. The student website is still being developed and the final image will reflect BPS:20/22 field test with aesthetic changes that do not impact the content of the page.



NCES is authorized to conduct B&B:16/20 by the Education Sciences Reform Act of 2002 (ESRA 2002, 20 U.S.C. §9543) and to collect students' education records from education agencies or institutions for the purposes of evaluating federally supported education programs under the Family Educational Rights and Privacy Act (FERPA, 34 CFR §§ 99.31(a)(3) (iii) and 99.35). The data are being collected for NCES by RTI International, a U.S.-based nonprofit research organization.

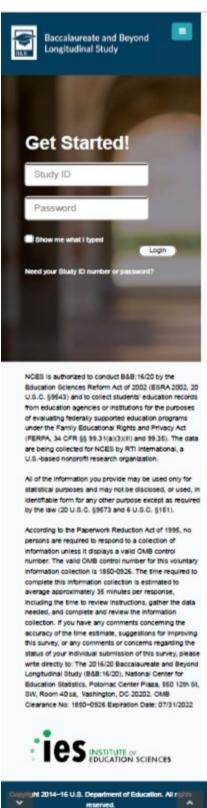
All of the information you provide may be used only for statistical purposes and may not be disclosed, or used, in identifiable form for any other purpose except as required by the law (20 U.S.C. §9573 and 6 U.S.C. §151).

According to the Paperwork Reduction Act of 1995, no persons are required to respond to a collection of information unless it displays a valid OMB control number. The valid OMB control number for this voluntary information collection is 1850-0926. The time required to complete this information collection is estimated to average approximately 35 minutes per response, including the time to review instructions, gather the data needed, and complete and review the information collection. If you have any comments concerning the accuracy of the time estimate, suggestions for improving this survey, or any comments or concerns regarding the status of your individual submission of this survey, please write directly to:
The 2016/20 Baccalaureate and Beyond Longitudinal Study (B&B:16/20), National Center for Education Statistics, Potomac Center Plaza, 550 12th St, SW, Room 4018, Washington, DC 20202. OMB Clearance No: 1850-0926 Expiration Date: 07/31/2022



### **Mobile Login Screen for Survey**

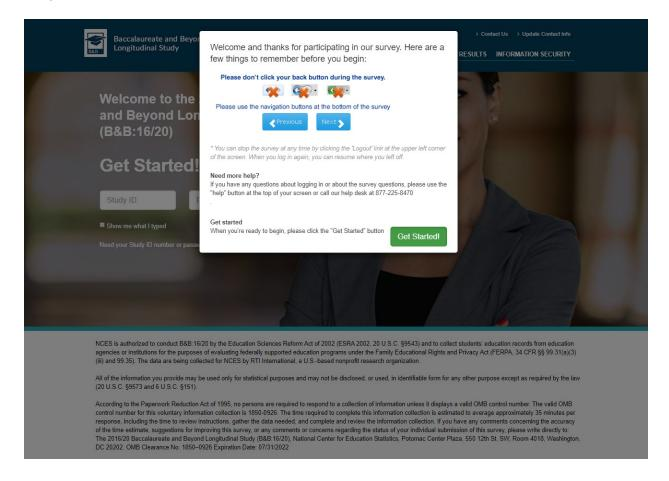
Respondent must scroll down to see entire webpage.



Welcome Page Screen for Survey

The welcome page appears after a respondent manually logs into the survey with their Study ID and password or clicks the direct link provided in an email

or text message. If a respondent uses a "Click Here" link to login, for those who are coming back to finish the survey they started, the welcome page acts as the landing page and first screen in the given session viewed by the respondent.



### **Inactivity Warning Pop-Up**

To ensure the security of survey responses, sessions will timeout and close automatically after 10 minutes of inactivity. The following warning message will pop-up after 8 minutes of inactivity to alert the respondent that the current session will close in 2 minutes:

Alert: Due to inactivity, your session will close in 2 minutes. Click "Continue" if you need more time.

#### RESPCONF

Before you continue, it is important to verify that we are surveying the correct person.

Are you [first name] [middle name] [last name] [suffix name], or have you ever been known as [first name] [middle name] [last name] [suffix name]?

(If you were previously known as [first name] [middle name] [last name] [suffix name], but your name has changed, please answer "Yes." You will have the opportunity to update your name later in the survey.)

1=Yes 0=No

**Help Text:** Answer "Yes" if this is your name or if this was previously your name. If [first name] [middle name] [last name] [suffix name] has never been your name, please log out and call XXX-XXXX to reach our help desk.

### **RESPCONFFAIL**

Please log out. For assistance, call our help desk at XXX-XXX-XXXX.

**Help Text:** This is an informational screen only.

#### SECSCHPKLST

Please select the school you were attending during the 2018-2019 academic year from the list below.

- 1= [NPSAS institution]
- 2= [random institution]
- 3= [random institution]
- 4= [random institution]
- 5= [random institution]
- 6= [random institution]
- 7= [random institution]
- 8= None of the above

**Help Text:** If you do not see the school you attended during the 2018-2019 academic year, or if you are unsure about the answers you see presented to you, please select None of the above.

### **SECCHALLENGE**

In order to verify that we are surveying the correct person, please provide the following information:

Name of the school(s) you att	ended during the 2018-2019 academic
year:	
E-mail address:	
Phone number:	
Additional phone number 1: $\_$	

Additional phone number 2:
Date of birth:
☐ Select this box if you would like us to contact you via tex
message.

**Help Text:** Please provide your information so that we can confirm we are surveying the correct person. If we are unable to do so now, we will review your responses and contact you again if we determine you are eligible to participate in the survey.

Please call our help desk at XXX-XXXX if you have any questions.

### **BROWSERSEC**

Here are a few reminders to keep your responses secure:

Please LOG OUT of the survey system and CLOSE ALL browser windows when you have finished or if you need to stop before finishing.

For example, if you used Chrome or Safari to open the survey, make sure no Chrome or Safari windows are open after you end the survey.

Not closing all browsers may allow someone else to see your responses.

To protect your data, you will be logged off if you are idle for more than 10 minutes and will need to log back in.

Please click the Next button to continue.

**Help Text:** This is an informational screen only. Click the Next button.

### INFCON

Recently, we sent you material about the U. S. Department of Education's Beginning Postsecondary Students Longitudinal Study (BPS). The BPS survey is being conducted to better understand the education and employment experiences of students who began their postsecondary education during the 2018-2019 academic year.

[{If not on OFAC do not pay list and eligible for prepay} You should have already received \$[prepaid incentive amount]. If you have not received the \$ [prepaid incentive amount], please contact our Help Desk toll-free at XXX-XXX-XXXX for assistance.] The survey takes about 30 minutes [{if not on OFAC do not pay list} and as a token of our appreciation, you will receive [{if eligible for prepay} an additional] [{if early bird eligible} \$[[incentive amount] + [early bird incentive amount]] if you complete the survey by [early bird completion date] {else} \$[incentive amount] for participating]. [{If not on OFAC do not pay list and early bird eligible} After [early bird

completion date], you will receive \$[incentive amount] for completing the survey.

In addition to your survey responses, we collect other enrollment-related data from your institution and sources such as student loan databases and admissions testing agencies. Your responses, combined with any student record information, may be used for statistical purposes and will not be disclosed, or used, in personally identifiable forms for any other purpose, except as required by law (20 U. S. C. §9573 and 6 U. S. C. §151).

Sometimes there are opportunities for researchers to use data from previous studies or to share data with each other if they are conducting similar research. For these reasons, we may use or share your deidentified data with other researchers. If we do so, we will not contact you to ask for your additional informed consent.

Your participation is voluntary and will not affect any aid or other benefits that you may receive. You may decline to answer any question or stop the survey at any time. The risks of participating in this study are small and relate to data security. We have the following precautions in place - your responses are stored within an enhanced security network, only authorized project staff have access to data, and all staff have participated in privacy training, signed confidentiality agreements, and undergone rigorous background checks. All personally identifiable information will be kept in secure and protected data files, and will be separate from the responses you've already provided in this survey.

If you have any questions about this study, you may contact the study's director, Michael Bryan, at XXX-XXX-XXXX. For questions about your rights as a participant, please contact RTI's Office of Research Protection toll-free at XXX-XXXX.

To review the letter that we mailed, click here (PDF letter).

To review the study brochure, click here (PDF brochure).

Do you want to begin the survey now?

- 1 = Yes, I agree to participate now
- 2 = Not now, but I want to participate at a later time
- 0 = No, I do not want to participate at all

**Help Text:** • You are one of approximately 3,700 students who will be taking part in this study.

• The risk of participating in this study is small and relates to data security. However, we have put strict security procedures in place to protect your information. Procedures include:

Responses are collected and stored on RTI's network which complies with all

applicable security and privacy regulations including strong encryption during internet transmission (Secure Sockets Layer (SSL) protocol).

All data entry modules are password protected and require the user to log in before accessing confidential data.

Project staff are subject to large fines and/or imprisonment if they knowingly publish or communicate any individually identifiable information.

### END1

Thank you. We look forward to your participation. We can send you reminder e-mails and text messages if you have not yet completed your BPS survey.

Please provide your e-mail address:

Please provide your cell phone number:

**Help Text:** Please provide an e-mail address and cell phone number so that we can send you reminders about taking the survey at a later time.

Your participation is very important to the success of this study.

### END2

We hope that you will reconsider participating in this important education study, for which we are offering a \$[incentive amount] incentive. Your participation is vital to the success of this study.

If you decide that you would like to participate, click Next to continue with the survey, or call XXX-XXX-XXXX.

If you decide not to participate, please help us to improve our survey by telling us more (in the box below) about your reasons for choosing not to participate.

**Help Text:** Please call XXX-XXX-XXXX if you decide you would like to participate or click Next to continue with the survey.

### RETRNFRM

If you would like to continue with the survey, click the "Next" button. To exit the survey, simply close your browser.

**Help Text:** This is an informational screen only. Click the Next button.

## **B22AELIGINTRO**

To get started, [{if USERMODE = WEB} we {else} I] need to collect some information about your enrollment at [NPSAS institution] [{if USERMODE = CATI} to {else} so that we can] confirm your eligibility to participate in the study.

**Help Text:** This is an informational screen only. Click the Next button.

### **B22AELIG**

Did you attend [NPSAS institution] at any time between July 1, 2018 and June 30, 2019?

1 = Yes

2 = Yes, but left [NPSAS institution] before completing any classes

3 =Yes, but also attended high school between July 1, 2018 and June 30, 2019

0 = No

-1 = Don't know

**Help Text:** Indicate whether or not you attended [NPSAS institution] at any time between July 1, 2018 and June 30, 2019.

If you attended [NPSAS institution] and completed at least one class in the 2018-2019 academic year, answer Yes. If you were still considered to be a student at any high school and had not earned a high school diploma or equivalency while you were attending [NPSAS institution] in the 2018-2019 academic year, answer Yes, but also attended high school between July 1, 2018 and June 30, 2019. If you are still considered to be a student at any high school and have not earned a high school diploma or equivalency, answer Yes, but also attended high school between July 1, 2018 and June 30, 2019.

### **B22ALAST**

In what month and year did you last attend [NPSAS institution]? Month:

January - December

Year:

2021 - Before 2007

**Help Text:** Indicate the month and year you last attended [NPSAS institution].

### **B22AEVREN**

Have you ever attended [NPSAS institution]?

1 = Yes

0 = No

**Help Text:** Indicate whether you have ever attended [NPSAS institution]. To determine your eligibility for participation in this study, it is necessary to verify whether or not you attended [NPSAS institution].

## **B22ADRPTM**

When you last attended [NPSAS institution], did you leave at the end of the term, or did you leave before the term ended?

1 = Left at the end of the term

2 = Left before the term ended

**Help Text:** Indicate whether you completed the term and then left [NPSAS institution], or if you left before the term ended.

### **B22ADRPRF**

Did you receive a full refund of your tuition when you left [NPSAS institution]?

(A full tuition refund occurs when all money paid for tuition a semester or term is refunded to you [or your parents].)

1 = Yes0 = No

**Help Text:** Indicate whether you (or your parents) received a full refund of tuition when you left [NPSAS institution].

A full refund occurs when all tuition money paid for that semester or term is refunded to you (or your parents).

## **B22ADRPCMP**

Did you complete at least one course [{if NPSAS not a continuous calendar system} or term] at [NPSAS institution] at any time between July 1, 2018 and June 30, 2019?

1 = Yes

0 = No

**Help Text:** Indicate whether you completed at least one course or term of enrollment at [NPSAS institution] at any time between July 1, 2018 and June 30, 2019.

## **B22AASENR**

Were you in an associate's degree program at [NPSAS institution] in the 2018-2019 academic year (July 1, 2018 – June 30, 2019)?

(An associate's degree usually requires 2 years of full-time, college-level work.)

1 = Yes

0 = No

**Help Text:** Please indicate if you are or were in an associate's degree program at [NPSAS institution] in the 2018-2019 academic year (July 1, 2018 – June 30, 2019). An associate's degree usually requires 2 years of full-time, college-level work. If you are unsure if you were in an associate's degree program at [NPSAS institution], do not answer this question and move on to the next question which has more program options and definitions.

### **B22ABACHENR**

Were you in a bachelor's degree program at [NPSAS institution] in the 2018-2019 academic year (July 1, 2018 – June 30, 2019)?

(A bachelor's degree is usually awarded by a 4-year college or university and usually requires at least 4 years of full-time, college-level work.)

1 = Yes

0 = No

**Help Text:** Please indicate if you are or were in a bachelor's degree program at [NPSAS institution] in the 2018-2019 academic year (July 1, 2018 – June 30, 2019).

A bachelor's degree is usually awarded by a 4-year college or university and usually requires at least 4 years of full-time, college-level work.

If you are unsure if you are or were in a bachelor's degree program at [NPSAS institution], do not answer this question and move on to the next question which has more program options and definitions.

## **B22ADEGREE**

[If NPSAS is a less-than-2-year institution and USERMODE = CATI] In the 2018-2019 academic year (July 1, 2018 – June 30, 2019), were you working on an undergraduate certificate or diploma including those leading to a certification or license, or were you taking courses but not enrolled in a certificate or diploma?

[else if NPSAS is a less-than-2-year institution] Which of the following were you working on at [NPSAS institution] in the 2018-2019 academic year (July 1, 2018 – June 30, 2019)?

## [else]

What degree or certificate were you working on at [NPSAS institution] in the 2018-2019 academic year (July 1, 2018 – June 30, 2019)?

Associate's degree (usually a 2-year degree)

1 = Yes

0 = No

Bachelor's degree (usually a 4-year degree)

1 = Yes

0 = No

Master's degree

1 = Yes

0 = No

Doctoral degree - research/scholarship (e.g., PhD, EdD, etc.)

1 = Yes

0 = No

Doctoral degree - professional practice (e.g., chiropractic, dentistry, law, medicine, optometry, pharmacy, podiatry, or veterinary medicine)

1 = Yes

0 = No

Doctoral degree - other

1 = Yes

0 = No

Undergraduate certificate or diploma (usually less than 2 years), including those leading to a certification or license (e.g., cosmetology)

1 = Yes

0 = No

Post-baccalaureate certificate

1 = Yes

0 = No

Post-master's certificate

1 = Yes

0 = No

Undergraduate level classes

1 = Yes

0 = No

Graduate level classes

1 = Yes

0 = No

# **Help Text:** Degrees:

An associate's degree normally requires at least 2, but less than 4 years, of full-time equivalent college work.

A bachelor's degree is usually awarded by a 4-year college or university and usually requires at least 4 years of full-time, college-level work.

A master's degree usually requires at least 2 years of full-time graduate-level work and may require a thesis or a practicum.

A doctoral degree - research/scholarship is a PhD or other doctoral degree that requires advanced work beyond the master's level, including the preparation and defense of a dissertation based on original research, or the planning and execution of an original project demonstrating substantial artistic or scholarly achievement. Some examples of this type of degree may include EdD, DMA, DBA, DSc, DA, or DM, and others, as designated by the awarding institution.

A doctoral degree - professional practice is a doctoral degree that is conferred upon completion of a program providing the knowledge and skills for the recognition, credential, or license required for professional practice. The degree is awarded after a period of study such that the total time to the degree, including both pre-professional and professional preparation, equals

at least six full-time equivalent academic years. Some of these degrees include: chiropractic (DC or DCM); dentistry (DDS or DMD); law (LLB or JD); medicine (MD); optometry (OD), osteopathic medicine (DO); pharmacy (PharmD); podiatry (DPM, PodD, DP); or veterinary medicine (DVM), and others, as designated by the awarding institution.

A doctoral degree - other is a doctoral degree that does not meet the definition of a doctor's degree-research/scholarship or a doctor's degree-professional practice.

# Certificates and Diplomas:

Undergraduate certificates or diplomas usually take less than two years to complete and are usually designed to equip people with the skills needed for direct entry to employment or to earn a license such as a cosmetology license. Other examples include certificates in administrative support, computer programming, and medical records.

A post-baccalaureate certificate provides students who already hold a bachelor's degree with new or additional training in an area of specialization. Certificates typically require fewer course hours than do master's or doctoral degrees, and do not require a thesis or dissertation. Examples of this include certificates in accounting, computer science, and human resource management.

A post-master's certificate usually requires completion of 24 semester credit hours beyond the master's degree but does not meet the requirements of academic degrees at the doctoral level.

Not enrolled for a degree or certificate:

Undergraduate level classes means taking courses at the undergraduate level but not formally enrolling in a degree or certificate program of any sort.

Graduate level classes are for students who already hold an undergraduate degree or certificate and who are enrolled in graduate-level courses beyond a bachelor's degree, but who are not formally enrolled in a graduate degree program.

#### **B22AUGSTVER**

Were you primarily an undergraduate working toward a bachelor's degree at [NPSAS institution] in the 2018-2019 academic year (July 1, 2018 – June 30, 2019)?

1 = Yes

0 = No

**Help Text:** You indicated being enrolled in a bachelor's degree program and a graduate degree program at [NPSAS institution] at the same time. If that is not correct, please back up to the previous question and correct your answer.

Answer Yes to this question if the majority of your coursework was still undergraduate-level coursework in a bachelor's degree program and you had not yet completed the requirements to be awarded your bachelor's degree.

A bachelor's degree is considered an undergraduate degree and is usually awarded by a 4-year college or university and usually requires at least 4 years of full-time, college-level work.

### **B22ACKHOUR**

Did your certificate or diploma program require at least 3 months or 300 hours of instruction?

1 = Yes

0 = No

**Help Text:** Indicate whether your program at [NPSAS institution] required a total of at least 3 months or 300 hours of instruction for you to be awarded your certificate or diploma. This information is important in determining your eligibility for this study.

### **B22AELCRD**

In the 2018-2019 academic year, were you taking at least one course for credit at [NPSAS institution] that could be applied toward fulfilling the requirements for an academic degree?

1 = Yes

0 = No

**Help Text:** Courses for credit are those that could be applied to a formal degree program. Do not count courses taken purely for personal interest or recreation.

### **B22ADIPL**

Which of the following best describes your high school completion?

- 1 = Received a high school diploma in the United States
- 2 = Received a GED (General Educational Development) certificate or other equivalent credential (such as HiSET or TASC)
- 3 = Received a high school completion certificate
- 4 = Attended a foreign high school
- 6 = Homeschooled
- 5 = Did not complete high school or a high school equivalency program

**Help Text:** A high school diploma is awarded to students after successful completion of the required courses at a high school. This category also

includes Adult High School Diplomas.

High school equivalency programs allow those who did not finish high school to earn the equivalent of a high school diploma by completing classes and/or passing required exams. Commonly offered high school equivalency exams include the GED (General Educational Development), the TASC (Test Assessing Secondary Completion), and the HiSet (High School Equivalency Testing).

A high school completion certificate indicates that you attended high school for the minimum number of days required for completion but did not complete all graduation requirements (for example, did not pass the number of courses required for a diploma).

If you completed high school in a country other than the United States, select attended a foreign high school.

If you did not attend a traditional public or private high school but instead were taught at home by a parent or some other individual, select homeschooled.

If you have not yet completed high school, select Did not complete high school or a high school equivalency program.

#### **B22AHSGRAD**

[If B22ADIPL in (1 2 3)]

In what month and year did you receive your [ $\{if B22ADIPL = 1\}\ high school diploma \{else if B22ADIPL = 3\}\ high school certificate <math>\{else\}\ GED$  or other equivalent credential]?

## [else]

In what month and year did you complete high school? Month:

January - December

Year:

2021 - Before 1987

**Help Text:** Indicate the month and year in which you completed high school, a GED, or a high school equivalency program. If you are unsure, provide your best guess.

## **B22AHSCMP**

Were you completing high school requirements for the entire time you attended [NPSAS institution] between July 1, 2018 and June 30, 2019?

1 = Yes

0 = No

**Help Text:** Indicate whether you were completing high school requirements for the entire time you attended [NPSAS institution] between July 1, 2018 and June 30, 2019.

If you completed your high school requirements at some point between July 1, 2018 and June 30, 2019 and then continued attending [NPSAS institution], answer No.

### **B22ANFST**

Was [NPSAS institution] the first college, university, or trade school you attended after [{if B22ADIPL = 5} high school {else} completing your high school requirements]?

1 = Yes

0 = No

**Help Text:** If you began attending [NPSAS institution] in the same month and year that you began attending a different college, university, or trade school after completing your high school diploma or equivalency, answer Yes.

### **B22ASCHSTR**

In which month and year did you first attend [NPSAS institution] after [{if B22ADIPL = 5} high school {else} completing your high school requirements]?

Month:

January - December

Year:

2021 - Before 1987

**Help Text:** Indicate the month and year that you first attended [NPSAS institution] after completing your high school diploma or equivalency. Indicate the date that you first attended [NPSAS institution] even if that was not in the 2018-2019 academic year.

If you are unsure, provide your best guess.

### **B22APRDG**

After you completed your high school requirements and before you attended [NPSAS institution] in the 2018-2019 academic year, did you earn a degree or certificate at any college, university or trade school?

1 = Yes

0 = No

**Help Text:** If you earned a degree or certificate from any college, university, or trade school after high school, but before attending [NPSAS institution] in the 2018-2019 academic year (July 1, 2018 – June 30, 2019), answer Yes.

### **B22AWHYSM**

Based on your responses, it seems you may not be eligible for this study. [{If USERMODE = WEB} Information provided by [NPSAS institution] indicates that you attended [NPSAS institution] at some time between July 1, 2018 and June 30, 2019.

Do you know why you were listed as having attended [NPSAS institution] between July 1, 2018 and June 30, 2019?

(Please provide any information in the textbox below.)]

**Help Text:** Our records indicate that you attended [NPSAS institution] at some time between July 1, 2018 and June 30, 2019.

Please try to specify a reason why your name could have been associated with [NPSAS institution].

## **B22ABYE**

We will review your responses and we may need to contact you again. Please provide your e-mail address:

Street Address:

City

Zip Code

State

Phone Number:

Foreign Address:

Foreign State/Province:

Foreign City:

Foreign Zip/Postal Code:

Foreign Country:

□ Please check here if the address is an international address.

**Help Text:** We apologize for any inconvenience. We will review your responses and will contact you if we determine that you are eligible to participate in this survey. Please call our help desk at XXX-XXX-XXXX if you have any questions.

## **B22ANPINTRO**

[If base-year nonrespondent]

Thank you for providing information about your enrollment at [NPSAS institution]. You are eligible to participate in the study. Now, [{if USERMODE = WEB} we'd {else} I'd] like to collect information about any additional attendance for your [base-year degree] at [NPSAS institution] between July 1, 2020 and [{if before July 1, 2021} today {else} June 30, 2021].

[else if base-year respondent and completed base-year degree]

Last time we contacted you, you provided us with information about the [base-year degree] you completed at [NPSAS institution] in the 2019-2020 academic year.

# [else]

Last time we contacted you, you provided us with information about your attendance at [NPSAS institution] in the 2019-2020 academic year. To begin, [{if USERMODE = WEB} we'd {else} I'd] like to collect information about any additional attendance for your [base-year degree] at [NPSAS institution] between July 1, 2020 and [{if before July 1, 2021} today {else} June 30, 2021].

**Help Text:** This is an informational screen only. Click the Next button.

## **B22ASAMESCH (REINTERVIEW)**

[{If in the reinterview} Thank you for returning to take part in this short follow-up survey.]

[[If before July 1, 2021} Have you attended {else} Did you attend] [NPSAS institution] at any time between July 1, 2020 and [{if before July 1, 2021} today {else} June 30, 2021]?

1 = Yes

0 = No

**Help Text:** When answering this question, please consider all attendance at [NPSAS institution] between July 1, 2020 and June 30, 2021. For example, even if you attended [NPSAS institution] for only one class or term between July 1, 2020 and June 30, 2021, please answer Yes.

## **B22ASAMEDEG**

[If undergraduate classes from base-year]

Between July 1, 2020 and [{if before July 1, 2021} today {else} June 30, 2021], were you continuing at [NPSAS institution] for the undergraduate classes that were not part of a degree or certificate that you began in the 2018-2019 academic year?

# [else]

Between July 1, 2020 and [{if before July 1, 2021} today {else} June 30, 2021], were you continuing at [NPSAS institution] for your [base-year degree] that you began in the 2018-2019 academic year?

1 = Yes

0 = No

**Help Text:** Indicate if you continued working on your [base-year degree] while attending [NPSAS institution] at any time between July 1, 2020 and June 30, 2021. If you attended [NPSAS institution] for your [base-year

degree] at any time between July 1, 2020 and June 30, 2021 while also working on another degree, please answer Yes.

## **B22ACURENR**

Are you currently attending [NPSAS institution] [{if undergraduate classes from base-year} for the undergraduate classes that are not part of a degree or certificate program {else} for your [base-year degree]]?

1 = Yes0 = No

**Help Text:** Answer Yes if you are enrolled and actively working on something for credit at [NPSAS institution] like a thesis or field work, even if you do not currently attend classes at [NPSAS institution]. If you are currently participating in a study abroad program for your [base-year degree] that is offered through [NPSAS institution], answer Yes.

## **B22ACMPDGN**

[If before July 1, 2021]

Have you completed all the requirements for the [base-year degree] you began at [NPSAS institution] in the 2018-2019 academic year?

(Answer "No" if you transferred schools and completed your [base-year degree] at a different school. [{If USERMODE = WEB} We will {else} I'll] ask you about your enrollment at any other colleges, universities, or trade schools later.)

# [else]

Did you complete all the requirements for the [base-year degree] you began at [NPSAS institution] in the 2018-2019 academic year before July 1, 2021?

(Answer "No" if you transferred schools and completed your [base-year degree] at a different school. [{If USERMODE = WEB} We will {else} I'll] ask you about your enrollment at any other colleges, universities, or trade schools later.)

1 = Yes

0 = No

**Help Text:** An example of requirements includes completing all necessary credits. If you have not yet completed your requirements but will complete them soon, answer No. Also answer No if you transferred schools and completed your requirements at a different school.

## **B22ADGN**

In what month and year were you awarded your [base-year degree] from [NPSAS institution]?

Month:

January - December

Year:

2021 - 2018

☐ Have not yet been awarded [base-year degree]

**Help Text:** Select the month and year in which you were awarded your [base-year degree] from [NPSAS institution].

If you are unsure of the date, provide your best guess.

### **B22ASTST2**

[If completed base-year degree in year 3]

During the 2020-2021 academic year (July 1, 2020 – June 30, 2021), were you a full-time or part-time student or a mix of both at [NPSAS institution]?

# [else]

During the 2020-2021 academic year (July 1, 2020 – June 30, 2021), [{if before July 1, 2021} have you been, or do you plan to be, {else} were you] a full-time or part-time student or a mix of both at [NPSAS institution]? 2020-2021 academic year

- 1 = Full-time
- 2 = Part-time
- 3 = Mix of both full-time and part-time
- 4 = Not enrolled

**Help Text:** The following descriptions use examples of standard full-time course loads which may vary by school. Students who are enrolled as a full-time student typically carry at least the following:

12 semester or quarter hours per term

24 semester hours or 36 quarter hours per academic year for an educational program using credit hours for a program of less than one academic year; or 24 clock hours per week for an educational program using clock hours. Select part-time if your enrollment was less than the full-time credit or course load.

Select mix of full-time and part-time only if your full-time or part-time status differed across the semester(s) or term(s) within the academic year. For example, if you were full-time for fall 2020, but were part-time for spring 2021, you would be a mix of full-time and part-time student.

### **B22ANENRLFT**

[If completed base-year degree in year 3]

Between July 1, 2020 and June 30, 2021, did you attend [NPSAS institution] as a full-time student for your [base-year degree]?

[else]

Between July 1, 2020 and June 30, 2021, [{if before July 1, 2021} have you attended, or do you plan to attend, {else} did you attend] [NPSAS institution] as a full-time student for your [base-year degree]?

1 = Yes0 = No

**Help Text:** The following descriptions use examples of standard full-time course loads which may vary by school.

Students who are enrolled as a full-time student typically carry at least the following:

12 semester or quarter hours per term

24 semester hours or 36 quarter hours per academic year for an educational program using credit hours for a program of less than one academic year; or 24 clock hours per week for an educational program using clock hours

Part-time enrollment is less than the full-time credit or course load.

### **B22ANENRLPT**

[If completed base-year degree in year 3]

Between July 1, 2020 and June 30, 2021, did you attend [NPSAS institution] as a part-time student for your [base-year degree]?

# [else]

Between July 1, 2020 and June 30, 2021, [{if before July 1, 2021} have you attended, or do you plan to attend, {else} did you attend] [NPSAS institution] as a part-time student for your [base-year degree]?

1 = Yes0 = No

**Help Text:** Part-time enrollment is less than the full-time credit or course load.

The following descriptions use examples of standard full-time course loads which may vary by school.

Students who are enrolled as a full-time student typically carry at least the following:

12 semester or quarter hours per term

24 semester hours or 36 quarter hours per academic year for an educational program using credit hours for a program of less than one academic year; or 24 clock hours per week for an educational program using clock hours

## **B22ANENRLFT2**

[If completed base-year degree in year 3]

[{If B22ASTYR3 = 3} You just told [{if USERMODE = WEB} us {else} me] you had a mix of full-time and part-time attendance at [NPSAS institution] for your [base-year degree]. First, [{if USERMODE = WEB} we'd {else} I'd] like to collect information about your full-time attendance.]

In which months did you attend [NPSAS institution] for your [base-year degree] as a full-time student? Do not include months during which you are not taking classes, such as summer break.

([{If USERMODE = WEB} Selected months will be shaded dark gray.] If you attended [NPSAS institution] for your [base-year degree] full-time for only a portion of a month, please include that month.)

## [else]

[{If B22ASTYR3 = 3} You just told [{if USERMODE = WEB} us {else} me] you [{if before July 1, 2021} have, or plan to have, {else} had] a mix of full-time and part-time attendance at [NPSAS institution] for your [base-year degree]. First, [{if USERMODE = WEB} we'd {else} I'd] like to collect information about your full-time attendance.

In which months [{if before July 1, 2021} have you attended, or do you plan to attend, {else} did you attend] [NPSAS institution] for your [base-year degree] as a full-time student? Do not include the months during which you are not taking classes, such as summer break.

([{If USERMODE = WEB} Selected months will be shaded dark gray.] If you attended [{if before July 1, 2021} , or plan to attend,] [NPSAS institution] for your [base-year degree] full-time for only a portion of a month, please include that month.)

July 2020 - June 2021

**Help Text:** Select all months of your full-time attendance at [NPSAS institution] for your [base-year degree], not just the beginning and ending months.

Include any month when you were enrolled full-time and actively working on something for credit at [NPSAS institution] for your [base-year degree] like a thesis or field work, even if you did not attend classes at [NPSAS institution] during that time.

Any month that has been selected will be shaded dark gray. Months that are not selected will remain shaded light gray. To unselect a month, check the button once again.

### **B22ANENRLPT2**

[If completed base-year degree in year 3]
[{If B22ASTYR3 = 3} Now, [{if USERMODE = WEB} we'd {else} I'd] like to collect information about your part-time attendance.]

In which months did you attend [NPSAS institution] for your [base-year degree] as a part-time student? Do not include months during which you are not taking classes, such as summer break.

([{If USERMODE = WEB} Selected months will be shaded dark gray.] If you attended [NPSAS institution] for your [base-year degree] part-time for only a portion of a month, please include that month.)

# [else]

[{If B22ASTYR3 = 3} Now, [{if USERMODE = WEB} we'd {else} I'd] like to collect information about your part-time attendance.]

In which months [{before July 1, 2021} have you attended, or do you plan to attend, {else} did you attend] [NPSAS institution] for your [base-year degree] as a part-time student? Do not include the months during which you are not taking classes, such as summer break.

([{If USERMODE = WEB} Selected months will be shaded dark gray.] If you attended [{if before July 1, 2021} , or plan to attend,] [NPSAS institution] for your [base-year degree] part-time for only a portion of a month, please include that month.)

July 2020 - June 2021

**Help Text:** Select all months of your part-time attendance at [NPSAS institution] for your [base-year degree], not just the beginning and ending months. Include any month when you were enrolled part-time and actively working on something for credit at [NPSAS institution] for your [base-year degree] like a thesis or field work, even if you did not attend classes at [NPSAS institution] during that time. Any month that has been selected will be shaded dark gray. Months that are not selected will remain shaded light gray. To unselect a month, check the button once again.

# **B22ASTDABR**

[If before July 1, 2021]

Between July 1, 2020 and today, have you participated in a study abroad program as part of your education at [NPSAS institution]?

# [else]

Between July 1, 2020 and June 30, 2021, did you participate in a study abroad program as part of your education at [NPSAS institution]?

1 = Yes

0 = No

**Help Text:** Study abroad programs allow students to pursue educational programs outside of the United States.

Please answer Yes for programs that were offered through [NPSAS institution] even if they were run as part of an exchange program or were administered through a third-party provider.

Please answer No if you enrolled in your study abroad program without the prior direct involvement of [NPSAS institution].

## **B22ACLSDGREE**

[If before July 1, 2021]

[{If currently enrolled at NPSAS} Are {else} Were] you taking these [base-year degree] at [NPSAS institution] primarily to fulfill a degree requirement or transfer course credit to a degree or certificate program?

# [else]

Between July 1, 2020 and June 30, 2021, were you taking these [base-year degree] at [NPSAS institution] primarily to fulfill a degree requirement or transfer course credit to a degree or certificate program?

1 = Yes

0 = No

**Help Text:** If you were taking these [base-year degree] at [NPSAS institution] in order to meet requirements for a degree or certificate program at [NPSAS institution] or any other school, or to transfer credit to another school, answer Yes.

If you were taking these [base-year degree] at [NPSAS institution] for some other reason, such as to obtain job skills, to obtain an occupational license or for personal enjoyment, answer No.

### **B22AREASON**

[If before July 1, 2021]

Which of these reasons best describes why you [{if currently enrolled at NPSAS} are {else} were] enrolled in classes at [NPSAS institution]?

# [else]

Which of these reasons best describes why you were enrolled in classes at [NPSAS institution] between July 1, 2020 and June 30, 2021?

1 = To prepare to earn a degree later

2 = To prepare for a job certification or license

3 = To gain job or occupational skills

4 = To take courses solely for recreation, self-improvement, or personal interest

**Help Text:** From the options provided, please indicate the primary reason why you decided to enroll in classes at [NPSAS institution].

If you took these classes in order to apply class credit to a degree, certificate or license that you plan to work on in the future, answer To prepare to earn a degree later.

If you took these classes in order to gain job skills--for example, to improve writing ability or carpentry skills or to improve the quality of work you perform at your job, answer To gain job or occupational skills.

If you took these classes for personal interest or self-improvement--for example, to learn a new language with hopes of using your new language while on travel or to take an art class in order to practice a new hobby, answer To take courses solely for recreation, self-improvement, or personal interest.

## **B22ADBLMAJ**

[If B22ACMPDGN = 1]

Did you declare a single or double major [{if base-year degree is certificate or diploma or associate's degree} or field of study] for your [base-year degree] at [NPSAS institution]?

[else if currently enrolled at NPSAS]

Have you declared a major [{if base-year degree is certificate or diploma or associate's degree} or field of study] for your [base-year degree] at [NPSAS institution]?

# [else]

Had you already declared a major [{if base-year degree is certificate or diploma or associate's degree} or field of study] for your [base-year degree] when you last attended [NPSAS institution] in the 2020-2021 academic year?

- $1 = [\{If B22ACMPDGN = 1\} Declared \{else\} Yes, declared] a single major [\{if base-year degree is certificate or diploma or associate's degree} or field of study]$
- $2 = [\{If B22ACMPDGN = 1\} Declared \{else\} Yes, declared] a double major [\{if base-year degree is certificate or diploma or associate's degree} or field of study]$

3 = No

**Help Text:** Declaring a major (or field of study) is the process of formally identifying your major and typically involves submitting a form, either on paper or online, to the registrar or dean.

If you have more than one declared major (or field of study), answer Yes, declared a double major.

Answer No if you have not yet declared your major, even if you know what you would like to major in.

## **B22ADECIDMAJ**

[If currently enrolled at NPSAS]

Even though you have not formally declared your major, have you decided what your major will be for your [base-year degree] at [NPSAS institution]? [else]

Even though you did not formally declare your major, did you decide on a major for your [base-year degree] at [NPSAS institution]?

(Answer "Yes" if you have left [NPSAS institution] and do not plan to attend again to earn your [base-year degree] there but you had decided what your major would be prior to leaving.)

1 = Yes

0 = No

**Help Text:** If you know what your major will be, even though you have not officially declared your major, answer Yes. You will be asked in the next question to tell us what that intended major is.

If you don't know what your major will be, answer No.

### **B22AVERNP2MJ**

[If base-year major 1 ne missing and base-year major 2 ne missing and B22ACMPDGN = 1]

Last time we contacted you, you told us you were majoring in [{if B22ADBLMAJ = 2} [base-year major 1] and [base-year major 2] {else} [base-year major 1]].

[ $\{If B22ADBLMAJ = 2\}$  Were your final majors  $\{else\}$  Was your final major for your [base-year degree] at [NPSAS institution]. . .

[else if base-year major 1 ne missing and base-year major 2 ne missing] Last time we contacted you, you told us you were majoring in [{if B22ADBLMAJ = 2} [base-year major 1] and [base-year major 2] {else} [base-year major 1]].

[{If currently enrolled at NPSAS} Are {else} When you last attended [NPSAS institution] for your [base-year degree] were] you still majoring in..

## [else if B22ACMPDGN = 1]

Last time we contacted you, you told us you were majoring in [base-year major 1].

Was [{if B22ADBLMAJ = 2} one of] your final major for your [base-year degree] at [NPSAS institution]. . .

## [else]

Last time we contacted you, you told us you were majoring in [base-year major 1].

[{If currently enrolled at NPSAS} Are {else} When you last attended [NPSAS institution] for your [base-year degree] were] you still majoring in. . . [base-year major 1]?

1 = Yes

0 = No

[base-year major 2]?

1 = Yes

0 = No

**Help Text:** If you have changed your majors, answer No next to each major that you have changed. You will have an opportunity to provide your new major(s) next.

#### B22AMAJ1

[If B22ADBLMAJ = 2 and base-year major 1 ne missing and base-year major 2 ne missing and B22ANPMJ1STG ne 1 and B22ANPMJ2STG ne 1]
You just told [{if USERMODE = CATI} me {else} us] you [{if currently enrolled at NPSAS} are {else} were] no longer majoring in [base-year major 1] or [base-year major 2].

[{If B22ACMPDGN = 1} What was one of your final majors {else} What [{if currently enrolled at NPSAS} is {else} was] one of your majors] [{if base-year degree is certificate or diploma or associate's degree} or field of study] at [NPSAS institution]?

(Please provide your major in the textbox. If you are unable to find a match in the results, please select the "Major not listed" option located at the bottom of the listed results. Since you have a double major, you'll have the opportunity to provide your other major later.)

[else if B22ADBLMAJ = 2 and base-year major 1 ne missing and base-year major 2 ne missing and B22ANPMJ1STG ne 1 and B22ANPMJ2STG = 1] [{If B22ACMPDGN = 1} You just told [{if USERMODE = CATI} me {else} us] one of your final majors was [base-year major 2]. {else} You just told [{if USERMODE = CATI} me {else} us] you [{if currently enrolled at NPSAS} are {else} were] still majoring in [base-year major 2].]

What [{if currently enrolled at NPSAS} is {else} was] your other major [{if base-year degree is certificate or diploma or associate's degree} or field of study] at [NPSAS institution]?

(Please provide your other major in the textbox. If you are unable to find a match in the results, please select the "Major not listed" option located at the bottom of the listed results.)

# [else if B22ADBLMAJ = 2]

What [{if currently enrolled at NPSAS} is {else} was] your first major [{if base-year degree is certificate or diploma or associate's degree} or field of study] at [NPSAS institution]? Since you have a double major, please provide only one major here.

(Please provide your first major in the textbox. If you are unable to find a match in the results, please select the "Major not listed" option located at the bottom of the listed results.)

[else if base-year major 1 ne missing and B22ANPMJ1STG ne 1] You just told [{if USERMODE = CATI} me {else} us] you [{if currently enrolled at NPSAS} are {else} were] no longer majoring in [base-year major 1].

What [{if currently enrolled at NPSAS} is {else} was] your [{If B22ACMPDGN = 1} final {else if B22ADBLMAJ = 3} intended] major [{if base-year degree is certificate or diploma or associate's degree} or field of study] at [NPSAS institution]?

(Please provide your [{if B22ADBLMAJ = 3} intended] major in the textbox. If you are unable to find a match in the results, please select the "Major not listed" option located at the bottom of the listed results.)

### [else]

What [{if currently enrolled at NPSAS} is {else} was] your [{if B22ADBLMAJ = 3} intended] major [{if base-year degree is certificate or diploma or associate's degree} or field of study] at [NPSAS institution]?

(Please provide your [{if B22ADBLMAJ = 3} intended] major in the textbox. If you are unable to find a match in the results, please select the "Major not listed" option located at the bottom of the listed results.)

(major)

**Help Text:** To search for your major or field of study, start typing in your major at [NPSAS institution]; a list of majors matching your entry will be

displayed. From the results displayed, select the major or field of study that most closely matches your entry and click Next.

If you are unable to find a match in the results, select the Major not listed option located at the bottom of the listed results, then use the dropdowns that appear to find a match. Please do not delete the major you provided in the textbox. If you indicated earlier that you have formally declared a double major, provide only one major here. You will have an opportunity to provide your other major next.

If you intend to have a double major but have not yet declared any major, provide only one intended major.

### B22AMAJ2

[{If B22ADBLMAJ = 2 and base-year major 1 ne missing and base-year major 2 ne missing and B22ANPMJ1STG ne 1 and B22ANPMJ2STG ne 1] What [{if currently enrolled at NPSAS} is {else} was] your second major [{if base-year degree is certificate or diploma or associate's degree} or field of study] at [NPSAS institution]?

(Please provide your second major in the textbox. If you are unable to find a match in the results, please select the "Major not listed" option located at the bottom of the listed results.)

[{If B22ADBLMAJ = 2 and base-year major 2 ne missing and B22ANPMJ2STG ne 1][{If B22ACMPDGN = 1} You just told [{if USERMODE = CATI} me {else} us] one of your final majors was [base-year major 1]. {else}You just told us you [{if currently enrolled at NPSAS} are {else} were] still majoring in [base-year major 1].]

What [{if currently enrolled at NPSAS} is {else} was] your second major [{if base-year degree is certificate or diploma or associate's degree} or field of study] at [NPSAS institution]?

(Please provide your second major in the textbox. If you are unable to find a match in the results, please select the "Major not listed" option located at the bottom of the listed results.)

### [else]

[{If B22ANPMJ1STG = 1 and B22ACMPDGN = 1} You just told [{if USERMODE = CATI} me {else} us] one of your final majors was [base-year major 1]. {else if B22ANPMJ1STG = 1} You just told [{if USERMODE = CATI} me {else} us] you [{if currently enrolled at NPSAS} are {else} were] majoring in [base-year major 1].]

What [{if currently enrolled at NPSAS} is {else} was] your second major [{if base-year degree is certificate or diploma or associate's degree} or field of study] at [NPSAS institution]?

(Please provide your second major in the textbox. If you are unable to find a match in the results, please select the "Major not listed" option located at the bottom of the listed results.)

(major)

**Help Text:** To search for your second major or field of study, start typing in your major at [NPSAS institution]; a list of majors matching your entry will be displayed. From the results displayed, select the major that most closely matches your entry and click Next. If you are unable to find a match in the results, select the Major not listed option located at the bottom of the listed results, then use the dropdowns that appear to find a match. Please do not delete the major you provided in the textbox.

### **B22AMJCHGNUM**

[If currently enrolled at NPSAS]

How many times have you formally changed your major [{if base-year degree is certificate or diploma or associate's degree} or field of study] at [NPSAS institution] for your [base-year degree]?

# [else]

[{If on or after July 1, 2021} Before July 1, 2021, how {else} How] many times did you formally change your major [{if base-year degree is certificate or diploma or associate's degree} or field of study] at [NPSAS institution] for your [base-year degree]?

- 0 = Never
- 1 = Once
- 2 = More than once

**Help Text:** Formally changing your major typically involves submitting a form, either on paper or online, to the registrar or dean to change your declared major.

Please only count changes from a major that you have formally declared. Do not include the initial change from "Undeclared" to a declared major in this count.

### B22AOMJ1A

What was your original declared major [{if base-year degree is certificate or diploma or associate's degree} or field of study] at [NPSAS institution]?

(Please provide your original major [{if base-year degree is certificate or

diploma or associate's degree} or field of study] in the textbox. If you are unable to find a match in the results, please select the "Major not listed" option located at the bottom of the listed results.)

(major)

**Help Text:** If you have changed your major more than once at [NPSAS institution], provide your first declared major at [NPSAS institution]. To search for your original declared major or field of study, start by typing in your original major at [NPSAS institution]; a list of majors matching your entry will be displayed. From the results displayed, select the major that most closely matches your entry and click "Next. " If you are unable to find a match in the results, select the "Major not listed" option located at the bottom of the listed results, then use the dropdowns that appear to find a match. Please do not delete the major you provided in the textbox.

### **B22ANPOTHENR**

[{If did not complete base-year degree} You just provided [{If USERMODE = CATI} me {else} us] with information about your [{If B22ACMPDGN = 1} completed] [base-year degree] at [NPSAS institution] that you began in the 2018-2019 academic year.] Aside from [{If undergraduate classes from base-year} these {else} this] [{If completed base-year degree} completed] [base-year degree], [{If before July 1, 2021} have you attended {else} did you attend] [NPSAS institution] for any [{If not undergraduate classes from base-year} other] degree or certificate programs between July 1, 2020 and [{If before July 1, 2021} today {else} June 30, 2021]?

[{If not undergraduate classes from base-year} (Answer "Yes" if you attended [NPSAS institution] for any non-degree coursework that was not part of your [base-year degree].)]

1 = Yes

0 = No

**Help Text:** When answering this question, do not consider any attendance at [NPSAS institution] for the [base-year degree] you began there in the 2018-2019 academic year. Do consider all additional attendance at [NPSAS institution] between July 1, 2020 and June 30, 2021 for a different degree or certificate. If you are planning to attend [NPSAS institution] for different enrollment in the future, but have not yet started please answer No. Some students earn a certificate as part of their degree by taking a specific concentration of academic courses (e.g., Latin American Studies, Women's studies). Do not include these types of academic certificates when answering this question.

### **B22AOTSCHINT**

[If B22ASTDABR = 1]

Thank you for providing your attendance information at [NPSAS institution], including time spent studying abroad. Next, we will be asking you about any other colleges, universities, or trade schools you may have attended.

# [else]

Thank you for providing your attendance information at [NPSAS institution]. Next, we will be asking you about any other colleges, universities, or trade schools you may have attended for any reason.

**Help Text:** We will not be asking you about any school(s) where you studied abroad during your attendance at [NPSAS institution].

### **B22AOTSCHENR**

[If B22ASTDABR = 1]

Not including any school(s) where you studied abroad during your attendance at [NPSAS institution], have you attended any other college, university, or trade school at any time between July 1, 2020 and [{if before July 1, 2021} today {else} June 30, 2021]?

## [else]

Other than [NPSAS institution], have you attended another college, university, or trade school at any time between July 1, 2020 and [{if before July 1, 2021} today {else} June 30, 2021]?

1 = Yes0 = No

**Help Text:** Indicate if you have attended any other colleges, universities or trade schools between July 1, 2020 and June 30, 2021. Do not include any school(s) where you studied abroad during your attendance at [NPSAS institution].

If you are planning to attend a school for classes or a degree or certificate in the future, but have not yet started, please answer No.

A trade school offers instruction in skilled trades.

## **B22APREVSCH01**

Last time we contacted you, you told us you attended the following [{if one other postsecondary institution reported in base-year} school {else} schools]in the 2019-2020 academic year (July 1, 2019 – June 30, 2020).

Have you attended [{if one other postsecondary institution reported in base-year} this school {else} any of these schools]at any time between July 1, 2020 and [{if before July 1, 2021} today {else} June 30, 2021]?

1 = [base-year other postsecondary institution 1]

2 = [base-year other postsecondary institution 2]

3 = [base-year other postsecondary institution 3]

4 = [base-year other postsecondary institution 4]

5 = [base-year other postsecondary institution 5]

99 = [{if one other postsecondary institution reported in base-year} No, did not attend this school {else} No, did not attend any of these schools] **Help Text:** When answering this question, only consider attendance between July 1, 2020 and June 30, 2021.

## B22AOTSCH01

[If before July 1, 2021]

What is the name of another school you have attended between July 1, 2020 and today?

(Please provide the name of another school you have attended in the textbox. [{If iteration = 1} If you have attended more than one other school between July 1, 2020 and today, tell [{if USERMODE= WEB} us {else} me] about the most recent school first.] If you are unable to find a match in the results, please select the "School not listed" option at the bottom of the listed results.)

# [else]

What is the name of another school you attended between July 1, 2020 and June 30, 2021?

(Please provide the name of another school you attended in the textbox. [{If iteration = 1} If you attended more than one other school between July 1, 2020 and June 30, 2021, tell [{if USERMODE= WEB} us {else} me] about the most recent school first.] If you are unable to find a match in the results, please select the "School not listed" option at the bottom of the listed results.)

\_ (school name)

**Help Text:** Only colleges, universities and trade schools within the United States and Puerto Rico are included in the database.

To search for your school, start typing a school name; a list of schools matching your entry will be displayed. From the results displayed, select the school that most closely matches your entry and click Next.

If you are unable to find a match in the results, please select the School not listed option located at the bottom of the listed results and provide the additional information about your school. Please do not delete the school name you provided in the textbox.

### **B22AOTDEGREE01**

[If before July 1, 2021]

[{If loop 1 and B22ASAMESCH = 1 and B22ASAMEDEG = 0} You just provided me with information about your [{if B22ACMPDGN = 1} completed] [base-year degree] at [NPSAS institution] that you began in the 2018-2019 academic year.]

What is the type of degree or certificate program for this [ $\{(if \ additional \ enrollment \ at \ NPSAS) \ or (more than 1 loop and B22AOTDG01 = 1 from prior loop)} other] enrollment at [other postsecondary institution] [<math>\{if \ loop \ 1 \ and \ B22ASAMESCH = 1 \ and \ B22ASAMEDEG = 0\} between July 1, 2020 and today]?$ 

(If you have more than one enrollment at [other postsecondary institution] or if you are in a joint degree program, tell [{if USERMODE = WEB} us {else} me] about only one of these now. You will have the opportunity to tell [{if USERMODE = WEB} us {else} me] about all enrollment at [other postsecondary institution].)

[else if other postsecondary institution is a less-than-2-year institution and USERMODE = CATI]

[{If loop 1 and B22ASAMESCH = 1 and B22ASAMEDEG = 0} You just provided me with information about your [{if B22ACMPDGN = 1} completed] [base-year degree] at [NPSAS institution] that you began in the 2018-2019 academic year.]

[{If before July 1, 2021} Have you worked on{else} Were you working on] an undergraduate certificate or diploma including those leading to a certification or license, or [{if before July 1, 2021} have you taken {else} were you taking] courses but not enrolled in a certificate or diploma at [other postsecondary institution] [{if loop 1 and B22ASAMESCH = 1 and B22ASAMEDEG = 0} between July 1, 2020 and [{if before July 1, 2021} today {else} June 30, 2021]]?

(If you have more than one enrollment at [other postsecondary institution] or if you [{if before July 1, 2021} are {else} were] in a joint degree program, tell me about only one of these now. You will have the opportunity to tell me about all enrollment at [other postsecondary institution].)

[else if other postsecondary institution is a less-than-2-year institution]
[{If loop 1 and B22ASAMESCH = 1 and B22ASAMEDEG = 0} You just provided me with information about your [{if B22ACMPDGN = 1} completed]

[base-year degree] at [NPSAS institution] that you began in the 2018-2019 academic year.]

Which of the following [{if before July 1, 2021} have you been {else} were you] working on at [other postsecondary institution] [{if loop 1 and B22ASAMESCH = 1 and B22ASAMEDEG = 0} between July 1, 2020 and [{if before July 1, 2021} today {else} June 30, 2021]]?

(If you have more than one enrollment at [other postsecondary institution] or if you [{if before July 1, 2021} are {else} were] in a joint degree program, tell us about only one of these now. You will have the opportunity to tell us about all enrollment at [other postsecondary institution].)

## [else]

[{If loop 1 and B22ASAMESCH = 1 and B22ASAMEDEG = 0} You just provided me with information about your [{if B22ACMPDGN = 1} completed] [base-year degree] at [NPSAS institution] that you began in the 2018-2019 academic year.]

What [ $\{(if \ additional \ enrollment \ at \ NPSAS)\ or (more than 1 loop and B22AOTDG01 = 1 from prior loop)\} other] degree or certificate were you working on at [other postsecondary institution] [<math>\{if \ loop \ 1 \ and \ B22ASAMESCH = 1 \ and \ B22ASAMEDEG = 0\}$  between July 1, 2020 and June 30, 2021]?

(If you have more than one enrollment at [other postsecondary institution] or if you were in a joint degree program, tell [{if USERMODE = WEB} us {else} me] about only one of these now. You will have the opportunity to tell [{if USERMODE = WEB} us {else} me] about all enrollment at [other postsecondary institution].)

- 1 = Undergraduate-level classes
- 2 = Undergraduate certificate or diploma (usually less than 2 years), including those leading to a license (e.g., cosmetology)
- 3 = Associate's degree (usually a 2-year degree)
- 4 = Bachelor's degree (usually a 4-year degree)
- 5 = Graduate-level classes
- 6 = Post-baccalaureate certificate
- 7 = Master's degree
- 8 = Post-master's certificate
- 9 = Doctoral degree research/scholarship (e.g., PhD, EdD, etc.)
- 10 = Doctoral degree professional practice (e.g., chiropractic, dentistry, law, medicine, optometry, pharmacy, podiatry, or veterinary medicine)
  - 11 = Doctoral degree other

# **Help Text:** Degrees:

An associate's degree normally requires at least 2, but less than 4 years, of full-time equivalent college work.

A bachelor's degree is usually awarded by a 4-year college or university and usually requires at least 4 years of full-time, college-level work.

A master's degree usually requires at least 2 years of full-time graduate-level work and may require a thesis or a practicum.

A doctoral degree - research/scholarship is a PhD or other doctoral degree that requires advanced work beyond the master's level, including the preparation and defense of a dissertation based on original research, or the planning and execution of an original project demonstrating substantial artistic or scholarly achievement. Some examples of this type of degree may include EdD, DMA, DBA, DSc, DA, or DM, and others, as designated by the awarding institution.

A doctoral degree - professional practice is a doctoral degree that is conferred upon completion of a program providing the knowledge and skills for the recognition, credential, or license required for professional practice. The degree is awarded after a period of study such that the total time to the degree, including both pre-professional and professional preparation, equals at least six full-time equivalent academic years. Some of these degrees include: chiropractic (DC or DCM); dentistry (DDS or DMD); law (LLB or JD); medicine (MD); optometry (OD), osteopathic medicine (DO); pharmacy (PharmD); podiatry (DPM, PodD, DP); or veterinary medicine (DVM), and others, as designated by the awarding institution.

A doctoral degree - other is a doctoral degree that does not meet the definition of a doctor's degree-research/scholarship or a doctor's degree-professional practice.

# Certificates and Diplomas:

Undergraduate certificates or diplomas usually take less than two years to complete and are usually designed to equip people with the skills needed for direct entry to employment or to earn a license such as a cosmetology license. Other examples include certificates in administrative support, computer programming, and medical records.

A post-baccalaureate certificate provides students who already hold a bachelor's degree with new or additional training in an area of specialization. Certificates typically require fewer course hours than do master's or doctoral degrees, and do not require a thesis or dissertation. Examples of this include certificates in accounting, computer science, and human resource management.

A post-master's certificate usually requires completion of 24 semester credit hours beyond the master's degree but does not meet the requirements of academic degrees at the doctoral level.

Not enrolled for a degree or certificate:

Undergraduate level classes means taking courses at the undergraduate level but not formally enrolling in a degree or certificate program of any sort.

Graduate level classes are for students who already hold an undergraduate degree or certificate and who are enrolled in graduate-level courses beyond a bachelor's degree, but who are not formally enrolled in a graduate degree program.

### **B22AOTCURENR01**

Are you currently attending [other postsecondary institution] for your [other postsecondary institution degree]?

1 = Yes

0 = No

**Help Text:** Answer Yes if you are enrolled and actively working on something for credit at [other postsecondary institution] like a thesis or field work, even if you do not currently attend classes at [other postsecondary institution].

If you are currently participating in a study abroad program for your [other postsecondary institution degree] that is offered through [other postsecondary institution], answer Yes.

## **B22AOTCMPDGN01**

[If before July 1, 2021]

Have you completed all of the requirements for your [other postsecondary institution degree] at [other postsecondary institution]?

(Answer "No" if you transferred schools and completed your [other postsecondary institution degree] at a different school. [{If USERMODE = WEB] We will {else} I'll] ask you about your enrollment at other schools later.)

## [else]

Did you complete all of the requirements for your [other postsecondary institution degree] at [other postsecondary institution] before July 1, 2020?

(Answer "No" if you transferred schools and completed your [other postsecondary institution degree] at a different school. [{If USERMODE = WEB] We will {else} I'll] ask you about your enrollment at other schools later.)

1 = Yes0 = No

**Help Text:** An example of requirements includes completing all necessary credits.

If you have not yet completed your requirements but will complete them soon, answer No. Also answer No if you transferred schools and completed your requirements at a different school.

## B22AOTDGN01

In what month and year were you awarded your [other postsecondary institution degree] from [other postsecondary institution]?

Month:

January - December

Year:

2021 - 2018

☐ Have not yet been awarded [other postsecondary institution degree] **Help Text:** Select the month and year in which you were awarded your [other postsecondary institution degree] from [other postsecondary institution].

If you are unsure of the date, provide your best guess.

### B22AOTSTST201

[If completed other postsecondary institution degree in year 3] During the 2020-2021 academic year (July 1, 2020 – June 30, 2021), were you a full-time or part-time student or a mix of both for your [other postsecondary institution degree] at [other postsecondary institution]?

### [else]

During the 2020-2021 academic year (July 1, 2020 – June 30, 2021), [{if before July 1, 2021} have you been, or do you plan to be, {else} were you] a full-time or part-time student or a mix of both for your [other postsecondary institution degree] at [other postsecondary institution]? 2020-2021 academic year (July 1, 2020 – June 30, 2021)

1 = Full-time

2 = Part-time

3 = Mix of both full-time and part-time

4 = Not enrolled

**Help Text:** The following descriptions use examples of standard full-time course loads which may vary by school.

Students who are enrolled as a full-time student typically carry at least the following:

12 semester or quarter hours per term

24 semester hours or 36 quarter hours per academic year for an educational program using credit hours for a program of less than one academic year; or 24 clock hours per week for an educational program using clock hours

Select part-time if your enrollment was less than the full-time credit or course load.

Select mix of full-time and part-time only if your full-time or part-time status differed across the semester(s) or term(s) within the academic year. For example, if you were full-time for fall 2020, but were part-time for spring 2021, you would be a mix of full-time and part-time student.

### **B22AOTENRLFT01**

[If completed other postsecondary institution degree in year 3] Between July 1, 2020 and June 30, 2021, did you attend [other postsecondary institution] as a full-time student for your [other postsecondary institution degree]?

## [else]

Between July 1, 2020 and June 30, 2021, [{if before July 1, 2021} have you attended, or do you plan to attend, {else} did you attend] [other postsecondary institution] as a full-time student for your [other postsecondary institution degree]?

1 = Yes

0 = No

**Help Text:** The following descriptions use examples of standard full-time course loads which may vary by school.

Students who are enrolled as a full-time student typically carry at least the following:

12 semester or quarter hours per term

24 semester hours or 36 quarter hours per academic year for an educational program using credit hours for a program of less than one academic year; or 24 clock hours per week for an educational program using clock hours

Part-time enrollment is less than the full-time credit or course load.

### **B22AOTENRLPT01**

[If completed other postsecondary institution degree in year 3] Between July 1, 2020 and June 30, 2021, did you attend [other postsecondary institution] as a part-time student for your [other postsecondary institution degree]?

## [else]

Between July 1, 2020 and June 30, 2021, [{if before July 1, 2021} have you attended, or do you plan to attend, {else} did you attend] [other postsecondary institution] as a part-time student for your [other postsecondary institution degree]?

1 = Yes0 = No

**Help Text:** Part-time enrollment is less than the full-time credit or course load.

The following descriptions use examples of standard full-time course loads which may vary by school.

Students who are enrolled as a full-time student typically carry at least the following:

12 semester or quarter hours per term

24 semester hours or 36 quarter hours per academic year for an educational program using credit hours for a program of less than one academic year; or 24 clock hours per week for an educational program using clock hours

### **B22AOTENRLFT201**

[If completed other postsecondary institution degree in year 3]
[{If B22AOTST3YR201 = 3} You just told [{if USERMODE = WEB} us {else} me] you had a mix of full-time and part-time attendance at [other postsecondary institution] for your [other postsecondary institution degree].
First, [{if USERMODE = WEB} we'd {else} I'd] like to collect information about your full-time attendance.]

In which months did you attend [other postsecondary institution] for your [other postsecondary institution degree] as a full-time student? Do not include months during which you are not taking classes, such as summer break.

([{If USERMODE = WEB} Selected months will be shaded dark gray.] If you attended [other postsecondary institution] for your [other postsecondary institution degree] full-time for only a portion of a month, please include that month.)

## [else]

[{If B22AOTST3YR201 = 3} You just told [{if USERMODE = WEB} us {else} me] you [{if before July 1, 2021} have, or plan to have, {else} had] a mix of full-time and part-time attendance at [other postsecondary institution] for your [other postsecondary institution degree]. First, [{if USERMODE = WEB} we'd {else} I'd] like to collect information about your full-time attendance.]

In which months [{if before July 1, 2021} have you attended, or do you plan to attend, {else} did you attend] [other postsecondary institution] for your [other postsecondary institution degree] as a full-time student? Do not include the months during which you are not taking classes, such as summer break.

([{If USERMODE = WEB} Selected months will be shaded dark gray.] If you attended [{if before July 1, 2021}, or plan to attend,] [other postsecondary institution] for your [other postsecondary institution degree] full-time for only a portion of a month, please include that month.)

July 2020 - June 2021

**Help Text:** Select all months of your full-time attendance at [other postsecondary institution] for your [other postsecondary institution degree], not just the beginning and ending months.

Include any month when you were enrolled full-time and actively working on something for credit at [other postsecondary institution] for your [other postsecondary institution degree] like a thesis or field work, even if you did not attend classes at [other postsecondary institution] during that time.

Any month that has been selected will be shaded dark gray. Months that are not selected will remain shaded light gray. To unselect a month, check the button once again.

### **B22AOTENRLPT201**

[If completed other postsecondary institution degree in year 3] [{{If B22AOTST3YR201 = 3} Now, [{if USERMODE = WEB} we'd {else} I'd] like to collect information about your part-time attendance.]

In which months did you attend [other postsecondary institution] for your [other postsecondary institution degree] as a part-time student? Do not include months during which you are not taking classes, such as summer break.

([{If USERMODE = WEB} Selected months will be shaded dark gray.] If you attended [other postsecondary institution] for your [other postsecondary

institution degree] part-time for only a portion of a month, please include that month.)

## [else]

[{If B22AOTST3YR201 = 3} Now, [{if USERMODE = WEB} we'd {else} I'd] like to collect information about your part-time attendance.]

In which months [{before July 1, 2021} have you attended, or do you plan to attend, {else} did you attend] [other postsecondary institution] for your [other postsecondary institution degree] as a part-time student? Do not include the months during which you are not taking classes, such as summer break.

([{If USERMODE = WEB} Selected months will be shaded dark gray.] If you attended [{if before July 1, 2021} , or plan to attend,] [other postsecondary institution] for your [other postsecondary institution degree] part-time for only a portion of a month, please include that month.)

**Help Text:** Select all months of your part-time attendance at [other postsecondary institution] for your [other postsecondary institution degree], not just the beginning and ending months.

Include any month when you were enrolled part-time and actively working on something for credit at [other postsecondary institution] for your [other postsecondary institution degree] like a thesis or field work, even if you did not attend classes at [other postsecondary institution] during that time.

Any month that has been selected will be shaded dark gray. Months that are not selected will remain shaded light gray. To unselect a month, check the button once again.

### B22AOTTNS01

Did you attempt to transfer any credits from [NPSAS institution] to [other postsecondary institution] for your [other postsecondary institution degree]?

$$1 = Yes$$

$$0 = No$$

**Help Text:** Indicate whether you tried to transfer credits from [NPSAS institution] to [other postsecondary institution] for this [other postsecondary institution degree].

When answering this question, do not consider whether [other postsecondary institution] accepted these credits or if [other postsecondary institution] applied the credits towards this [other postsecondary institution degree].

#### **B22AOTCLSDG01**

[If before July 1, 2021]

[{If currently enrolled at other postsecondary institution} Are {else} Were] you taking these [other postsecondary institution degree] at [other postsecondary institution] primarily to fulfill a degree requirement or transfer course credit to a degree or certificate program?

## [else]

Between July 1, 2020 and June 30, 2021, were you taking these [other postsecondary institution degree] at [other postsecondary institution] primarily to fulfill a degree requirement or transfer course credit to a degree or certificate program?

1 = Yes

0 = No

**Help Text:** If you were taking these [other postsecondary institution degree] at [other postsecondary institution] in order to meet requirements for a degree or certificate program at [other postsecondary institution] or any other school, or to transfer credit to another school, answer Yes.

If you were taking these [other postsecondary institution degree] at [other postsecondary institution] for some other reason, such as to obtain job skills, to obtain an occupational license or for personal enjoyment, answer No.

### **B22AOTCRSN01**

[If before July 1, 2021]

Which of these reasons best describes why you [{if currently enrolled at other postsecondary institution} are {else} were] enrolled in classes at [other postsecondary institution]?

## [else]

Which of these reasons best describes why you were enrolled in classes at [other postsecondary institution] between July 1, 2020 and June 30, 2021?

- 1 = To prepare to earn a degree later
- 2 = To prepare for a professional certification or industry license
- 3 = To gain job or occupational skills
- 4 = To take courses solely for recreation, self-improvement, or personal interest

**Help Text:** From the options provided, please indicate the one reason that best describes why you decided to enroll in classes at [other postsecondary institution].

If you took these classes in order to apply class credit to a degree, certificate or license that you plan to work on in the future, select To prepare to earn a degree later.

If you took these classes in order to gain job skills--for example, to improve writing ability or carpentry skills or to improve the quality of work you perform at your job, select To gain job or occupational skills.

If you took these classes for personal interest or self-improvement--for example, to learn a new language with hopes of using your new language while on travel or to take an art class in order to practice a new hobby, select To take courses solely for recreation, self-improvement, or personal interest.

## **B22AOTDBLM01**

[If B22AOTCMPDGN01 = 1]

Did you declare a single or double major [{if other postsecondary institution degree is certificate or diploma or associate's degree} or field of study] for your [other postsecondary institution degree] at [other postsecondary institution]?

[else if currently enrolled at other postsecondary institution]
Have you declared a major [{if other postsecondary institution degree is certificate or diploma or associate's degree} or field of study] for your [other postsecondary institution degree] at [other postsecondary institution]?

# [else]

Had you already declared a major [{if other postsecondary institution degree is certificate or diploma or associate's degree} or field of study] for your [other postsecondary institution degree] when you last attended [other postsecondary institution] in the 2020-2021 academic year?

- $1 = [\{If B22AOTCMPDGN01 = 1\} Declared \{else\} Yes, declared] a single major [\{if other postsecondary institution degree is certificate or diploma or associate's degree} or field of study]$
- $2 = [\{If B22AOTCMPDGN01 = 1\} Declared \{else\} Yes, declared] a double major [\{if other postsecondary institution degree is certificate or diploma or associate's degree} or field of study]$ 
  - 3 = No

**Help Text:** Declaring a major (or field of study) typically involves submitting a form, either on paper or online, to the registrar or dean.

If you have more than one declared major (or field of study), answer Yes, declared a double major.

Answer No if you have not yet declared your major, even if you know what you would like to major in.

#### **B22AOTDEC01**

[If currently enrolled at other postsecondary institution] Even though you have not formally declared your major, have you decided what your major will be for your [other postsecondary institution degree] at [other postsecondary institution]?

## [else]

Even though you did not formally declare your major, did you decide on a major for you [other postsecondary institution degree] at [other postsecondary institution]?

(Answer "Yes" if you have left [other postsecondary institution] and do not plan to attend again to earn your [other postsecondary institution degree] there but you had decided what your major would be prior to leaving.)

1 = Yes

0 = No

**Help Text:** If you know what your major will be, even though you have not officially declared your major, answer Yes. You will be asked in the next question to tell us what that intended major is.

If you don't know what your major will be, answer No.

#### B22AOTMAJ101

[If B22AOTDBLM01 = 2]

What [{if currently enrolled at other postsecondary institution} is {else} was] your first major [{if other postsecondary institution degree is certificate or diploma or associate's degree} or field of study] at [other postsecondary institution]? Since you have a double major, please provide only one major here.

(Please provide your first major in the textbox. If you are unable to find a match in the results, please select the "Major not listed" option located at the bottom of the listed results.)

## [else]

What [{if currently enrolled at other postsecondary institution} is {else} was] your [{if B22AOTDBLM01 = 3} intended] major [{if other postsecondary institution degree is certificate or diploma or associate's degree} or field of study] at [other postsecondary institution]?

(Please provide your [ $\{if B22AOTDBLM01 = 3\}$ intended] major in the
textbox. If you are unable to find a match in the results, please select the
"Major not listed" option located at the bottom of the listed results.)
(major)

**Help Text:** To search for your major or field of study, start typing in your major at [other postsecondary institution]; a list of majors matching your entry will be displayed. From the results displayed, select the major or field of study that most closely matches your entry and click Next. If you are unable to find a match in the results, select the Major not listed option located at the bottom of the listed results, then use the dropdowns that appear to find a match. Please do not delete the major you provided in the textbox. If you indicated earlier that you have formally declared a double major, provide only one major here. You will have an opportunity to provide your other major next. If you intend to have a double major but have not yet declared any major, provide only one intended major.

### B22AOTMAJ201

What [{if currently enrolled at other postsecondary institution} is {else} was] your second major [{if other postsecondary institution degree is certificate or diploma or associate's degree} or field of study] at [other postsecondary institution]?(Please provide your second major in the textbox. If you are unable to find a match in the results, please select the "Major not listed" option located at the bottom of the listed results.)

(major)

**Help Text:** To search for your second major or field of study, start typing in your major at [other postsecondary institution]; a list of majors matching your entry will be displayed. From the results displayed, select the major that most closely matches your entry and click Next. If you are unable to find a match in the results, select the Major not listed option located at the bottom of the listed results, then use the dropdowns that appear to find a match. Please do not delete the major you provided in the textbox.

### **B22AOTMJCH01**

[If currently enrolled at other postsecondary institution]
How many times have you formally changed your major [{if other postsecondary institution degree is certificate or diploma or associate's degree} or field of study] at [other postsecondary institution] for your [other postsecondary institution degree]?

# [else]

[{If on or after July 1, 2021} Before July 1, 2021, how {else} How] many times did you formally change your major [{if other postsecondary institution degree is certificate or diploma or associate's degree} or field of study] at [other postsecondary institution] for your [other postsecondary institution degree]?

0 = Never

1 = Once

2 = More than once

**Help Text:** Formally changing your major typically involves submitting a form, either on paper or online, to the registrar or dean to change your declared major.

Please only count changes from a major that you have formally declared. Do not include the initial change from "Undeclared" to a declared major in this count.

#### **B22AOTOMAJ01**

What was your original declared major [{if other postsecondary institution degree is certificate or diploma or associate's degree} or field of study] at [other postsecondary institution]?

(Please provide your original major in the textbox. If you are unable to find a match in the results, please select the "Major not listed" option located at the bottom of the listed results.)

(major)

**Help Text:** If you have changed your major more than once at [NPSAS institution], provide your first declared major at [NPSAS institution]. To search for your original declared major or field of study, start by typing in your original major at [NPSAS institution]; a list of majors matching your entry will be displayed. From the results displayed, select the major that most closely matches your entry and click "Next. " If you are unable to find a match in the results, select the "Major not listed" option located at the bottom of the listed results, then use the dropdowns that appear to find a match. Please do not delete the major you provided in the textbox.

#### B22AOTDG01

You already provided [{if USERMODE = CATI} me {else} us] with information about your attendance at [other postsecondary institution] for the following:

[List other postsecondary institution degrees from all iterations that match other postsecondary institution IPEDS ID]

Besides this enrollment, [{if before July 1, 2021} have you attended {else} did you attend] [other postsecondary institution] for anything else at any time between July 1, 2020 and [{if before July 1, 2021} today {else} June 30, 2021]?

[{If other postsecondary institution degree is not undergraduate or graduate classes only} (Answer Yes if you attended [other postsecondary institution] for any non-degree coursework that was not part of your [other postsecondary institution degree].)]

1 = Yes0 = No

Help Text: Indicate if you have attended [other postsecondary institution] for any other degree or certificate program or for classes that you have not yet told us about. When answering this question consider all attendance at [other postsecondary institution] between July 1, 2020 and June 30, 2021. For example, if you have additional attendance at [other postsecondary institution] even for only one class or term, answer Yes. If you are planning to attend [other postsecondary institution] for classes or a program in the future, but have not yet started please answer No. Some students earn a certificate as part of their degree by taking a specific concentration of academic courses (e.g., Latin American Studies, Women's Studies). Do not include these types of academic certificates when answering this question.

#### **B22AOTENR01**

You've told [{if USERMODE = WEB} us {else} me] that you have attended the following schools between July 1, 2020 and [{if before July 1, 2021} today {else} June 30, 2021]:

[NPSAS institution (base-year information)]

[other postsecondary institution from iteration 1]

[other postsecondary institution from iteration x]

[{If before July 1, 2021} Have you attended {else} Did you attend] any other colleges, universities, or trade schools for a degree or certificate program between July 1, 2020 and [{if before July 1, 2021} today {else} June 30, 2021]?

1 = Yes

0 = No

**Help Text:** Indicate if you have attended any other colleges, universities or trade schools between July 1, 2020 and June 30, 2021. A trade school offers instruction in skilled trades. When answering this question consider all attendance at any other colleges, universities or trade schools, except schools where you have studied abroad, between July 1, 2020 and June 30, 2021. For example, if you have attendance at a school even if for only one class or term, answer Yes. If you are planning to attend a school for classes or a program in the future, but have not yet started please answer No.

### **B22APRSCHLST**

You've reported attending multiple schools since July 1, 2020. Which of the following schools do you consider to be your main school?

0 = [NPSAS institution]

1 = [other postsecondary institution]

2 = [other postsecondary institution x]

99 = None of these schools

**Help Text:** The list contains all of the schools that you indicated attending at some time between July 1, 2020 and June 30, 2021. Select the school that you consider to be your main school. Only select None of these schools if you are unable to identify any of these schools as your main school.

### **B22APRSCHDB1**

Why do you consider [primary institution] to be your main school?

I am currently attending or most recently attended [primary institution]

I have been attending [primary institution] the longest

I [{if currently attending primary institution} am {else} was] enrolled at [primary institution] for a degree or certificate program

I have completed a degree or certificate program at [primary institution]

[primary institution] is a more selective or prestigious school Some other reason

Please specify

**Help Text:** Please select the reason(s) you consider this school to be your main school.

#### **B22APRSCHDB2**

Which of the following is the most important reason you consider [primary institution] to be your main school?

- 1 = I am currently attending or most recently attended [primary institution]
  - 2 = I have been attending [primary institution] the longest
  - 3 = I [{if currently attending primary institution} am {else} was] enrolled at [primary institution] for a degree or certificate program
- 4 = I have completed a degree or certificate program at [primary institution]
  - 5 = [primary institution] is a more selective or prestigious school
  - 6 = Some other reason

**Help Text:** Please select the most important reason you consider this school to be your main school.

## **B22ACONTENR**

[{If on or after July 1, 2021} Have you attended, or will you attend, {else} Will you continue to attend] [primary institution] for your [pursued degree] at any time between July 1, 2021 and December 31, 2021?

1 = Yes

0 = No

**Help Text:** If you plan to continue to attend [primary institution], either parttime or full-time, at any time between July 1, 2021 and December 31, 2021 for your current degree or certificate, answer Yes. You can answer Yes even if you plan to attend school only some of the time (not continuously) between July 1, 2021 and December 31, 2021.

#### **B22AENRPLN**

Now, we are interested in your plans for attendance at any college, university or trade school between the months of July 1, 2021 and December 31. 2021.

[{If on or after July 1, 2021} Have you attended, or will you attend, {else} Will you attend] will any college, university, or trade school for a degree or certificate at any time between July 1, 2021 and December 31, 2021?

1 = Yes0 = No

**Help Text:** If you are attending or plan to attend any college, university or trade school between July 1, 2021 and December 31, 2021 for a degree or certificate, answer Yes.

Answer Yes whether you are continuing with an uncompleted current degree or certificate, or whether you are starting a new degree or certificate. If you will be attending for classes only between July 1, 2021 and December 31, 2021, answer No.

### **B22AEXPN**

In what month and year do you expect to complete the requirements for your [pursued degree]?

Month:

January - December

Year:

2021 - After 2029

☐ Will not finish the [pursued degree]

☐ Don't know

**Help Text:** Indicate the month and year that you expect to complete the requirements for your [pursued degree].

If you do not expect to ever complete the requirements for your [pursued degree], answer Will not finish the [pursued degree].

Answer Don't know if you cannot provide your best guess of the date when you expect to finish your [pursued degree].

#### **B22AEXNCONF**

[If B22AEXNMM ne missing and B22AEXNYY ne missing]

On a scale from 1 to 5, with 1 being "very unlikely" and 5 being "very likely," how unlikely or likely is it you will finish your [pursued degree] by [B22AEXNMM] [B22AEXNYY]?

# [else if B22AEXNYY ne missing]

On a scale from 1 to 5, with 1 being "very unlikely" and 5 being "very likely," how unlikely or likely is it you will finish your [pursued degree] by [B22AXNYY]?

# [else]

On a scale from 1 to 5, with 1 being "very unlikely" and 5 being "very likely," how unlikely or likely is it you will finish your [pursued degree] within five years from today?

- 1 = 1 (Very unlikely)
- 2 = 2 (Somewhat unlikely)
- 3 = 3 (Neither unlikely nor likely)
- 4 = 4 (Somewhat likely)
- 5 = 5 (Very likely)

**Help Text:** On a scale from 1 to 5 indicate how unlikely or likely it is that you think you will finish your [pursued degree] by the date indicated, even if at a different school than [primary institution].

### **B22AEXNCONF2**

[If B22AEXNYY ne missing and It 2030]

On a scale from 1 to 5, with 1 being "very unlikely" and 5 being "very likely," how unlikely or likely is it that you will finish your [pursued degree], even if it is not by [{if B22AEXNMM ne missing} [B22AEXNMM] [B22AEXNYY] {else} [B22AEXNYY]?

## [else]

On a scale from 1 to 5, with 1 being "very unlikely" and 5 being "very likely," how unlikely or likely is it that you will finish your [pursued degree]?

- 1 = 1 (Very unlikely)
- 2 = 2 (Somewhat unlikely)
- 3 = 3 (Neither unlikely nor likely)
- 4 = 4 (Somewhat likely)
- 5 = 5 (Very likely)

**Help Text:** On a scale of 1 to 5, indicate how unlikely or likely it is that you will finish your [pursued degree] at all, even if at a different school than [primary institution].

#### **B22AEXPBA**

Do you plan to continue on to a bachelor's degree program within the next two years? (A bachelor's degree is usually awarded by a 4-year college or university and usually requires at least 4 years of full-time, college-level work.)

1 = Yes

0 = No

**Help Text:** Answer Yes if you plan to continue on to a bachelor's degree program within the next two years, even if you will work on a bachelor's degree program at a different school from those that you told us about earlier.

## **B22AEXPEVR (REINTERVIEW)**

What is the highest level of education you ever expect to complete at any school?

- 1 =Undergraduate level courses, no undergraduate degree or certificate expected
  - 2 = Undergraduate certificate or diploma (usually less than 2 years), including certificates leading to a license (example: cosmetology)
  - 3 = Associate's degree (usually a 2-year degree)
  - 4 = Bachelor's degree (usually a 4-year degree)
  - 5 = Graduate level courses, no graduate degree or certificate expected
  - 6 = Post-baccalaureate certificate
  - 7 = Master's degree
  - 8 = Post-master's certificate
- 10 = Professional doctoral degree (including: chiropractic, dentistry, law, medicine, etc.)
- 9 = Doctoral degree, research/scholarship (including: PhD, EdD, etc.) **Help Text:** Indicate the highest level of education that you ever expect to complete at any school. If you do not plan to pursue any education beyond what you are currently working on, indicate your current degree, certificate, or classes.

Undergraduate level courses, no undergraduate degree or certificate expected means taking courses at the undergraduate level but not expecting to formally enroll in a degree or certificate program of any sort.

Undergraduate certificates or diplomas usually take less than two years to complete and are usually designed to equip people with the skills needed for direct entry to employment or to earn a license such as a cosmetology license. Other examples include certificates in administrative support, computer programming, and medical records.

An associate's degree normally requires at least 2, but less than 4 years, of full-time equivalent college work.

A bachelor's degree is usually awarded by a 4-year college or university and

usually requires at least 4 years of full-time, college-level work.

Graduate level courses, no graduate degree or certificate expected means already holding an undergraduate degree or certificate and enrolling in graduate-level courses beyond a bachelor's degree, but not expecting to formally enroll in a graduate degree program.

A post-baccalaureate certificate provides students who already hold a bachelor's degree with new or additional training in an area of specialization. Certificates typically require fewer course hours than do master's or doctoral degrees, and do not require a thesis or dissertation. Examples of this include certificates in accounting, computer science, and human resource management.

A master's degree usually requires at least 2 years of full-time graduate-level work and may require a thesis or a practicum.

A post-master's certificate usually requires completion of 24 semester credit hours beyond the master's degree but does not meet the requirements of academic degrees at the doctoral level.

A professional doctoral degree is a doctor's degree that is conferred upon completion of a program providing the knowledge and skills for the recognition, credential, or license required for professional practice. The degree is awarded after a period of study such that the total time to the degree, including both pre-professional and professional preparation, equals at least six full-time equivalent academic years. Some of these degrees include: chiropractic (DC, or DCM); dentistry (DDS or DMD); law (LLB or JD); medicine (MD); optometry (OD), osteopathic medicine (DO); pharmacy (PharmD); Podiatry (DPM, PodD, DP); or veterinary medicine (DVM), and others, as designated by the awarding institution.

A doctoral degree, research/scholarship is a PhD or other doctor's degree that requires advanced work beyond the master's level, including the preparation and defense of a dissertation based on original research, or the planning and execution of an original project demonstrating substantial artistic or scholarly achievement. Some examples of this type of degree may include EdD, DMA, DBA, DSc, DA, or DM, and others, as designated by the awarding institution.

### **B22APRDOCTYP**

What specific degree do you expect to complete?

1 = Chiropractic (DC/DCM)

2 = Dentistry (DDS/DMD)

- 3 = Law (JD/LLB)
- 4 = Medicine (MD) or osteopathic medicine (DO)
- 5 = Ministry or divinity (MDiv/DMin/MHL/BD/ordination)
- 6 = Optometry (OD)
- 7 = Pharmacy (PharmD)
- 8 = Podiatry (DPM/DP/PodD)
- 9 = Veterinary medicine (DVM)
- 10 = Other degree not listed

**Help Text:** Indicate which specific professional doctoral degree you expect to complete someday at any school.

Answer Other degree not listed if you expect to complete a degree that is not in the list provided.

#### **B22AHIEXPLKL**

On a scale from 1 to 5, with 1 being "very unlikely" and 5 being "very likely," how unlikely or likely is it that you will ever finish your [{if B22AEXPEVR = 10} [expected professional degree type] degree{else if B22AEXPEVR ne missing} [highest expected degree]]?

- 1 = 1 (Very unlikely)
- 2 = 2 (Somewhat unlikely)
- 3 = 3 (Neither unlikely nor likely)
- 4 = 4 (Somewhat likely)
- 5 = 5 (Very likely)

**Help Text:** On a scale of 1 to 5, indicate how unlikely or likely it is that you will finish your [highest expected degree] at all.

### **B22AMARR**

The remainder of the survey asks about your latest experiences in college and your employment and family situations.

So that [{if USERMODE = WEB we {else} I] can ask you the right set of questions in the survey, please indicate your current marital status.

- 1 = Single, never married
- 2 = Married
- 3 = Separated
- 4 = Divorced
- 5 = Widowed
- 6 = Living with partner in a marriage-like relationship

**Help Text:** Indicate your current marital status. If you are not currently married, please indicate whether you are Single, never married; Living with partner; Separated; Divorced; Widowed or Living with a partner in a marriage-like relationship.

This information will help us to ask you the right set of questions in this survey.

#### **B22ASPLV**

What is the highest level of education your spouse has completed?

- 1 = Did not complete high school
- 2 = High school diploma or equivalent
- 3 = Vocational/technical training
- 5 = Associate's degree (usually a 2-year degree)
- 6 = Some college but no degree
- 7 = Bachelor's degree (usually a 4-year degree)
- 8 = Master's degree or equivalent
- 9 = Professional degree (chiropractic, dentistry, law, medicine, optometry, pharmacy, podiatry, or veterinary medicine)
- 10 = Doctoral degree (PhD, EdD, etc.)
- -1 = Don't know

**Help Text:** Indicate the highest level of education that your spouse ever completed. If your spouse was in school for a particular degree but has not completed that degree, choose the option for the highest completed degree or level of education.

High school: Completion of the secondary level of education, usually in the form of a high school diploma, high school completion certificate, or General Educational Development (GED) equivalency exam.

Vocational/technical training: Prepares learners for careers that are based in manual or practical activities, traditionally non-academic and related to a specific trade, occupation or vocation.

Associate's degree: An award that normally requires at least 2 but less than 4 years of full-time equivalent college work.

Bachelor's degree: A degree, usually awarded by a 4-year college or university, that usually requires at least 4 years of full-time college-level work.

Master's degree (MA, MS, MBA, MFA, etc.): A university-awarded degree that usually requires at least 2 years of full-time graduate-level work, and may require a thesis or a practicum.

Professional degree: A formal award certifying the satisfactory completion of a postsecondary education program in any of the following professional fields: chiropractic, dentistry, law, medicine, optometry, osteopathic medicine, pharmacy, podiatry, divinity/theology, or veterinary medicine.

Doctoral degree (PhD, EdD, etc.): A university-awarded degree that usually requires at least 4 years of full-time graduate-level work and usually requires a dissertation.

#### **B22ADOB**

In what month and year were you born? Month:

January - December

Year:

2004 - 1920

**Help Text:** Please indicate the month and year that you were born.

This information will help us to ask you the right set of questions in the survey.

#### **B22ALT30**

What is your age range? Are you. . .

1 = Under 18

2 = 18-23

3 = 24-29

4 = 30 or older

**Help Text:** Please indicate the category in which your age fits.

This information will help us ask you the right set of questions in the survey.

# **B22BNPATND (REINTERVIEW)**

If you could start your education over, would you begin at [NPSAS institution] again?

1 = Yes

0 = No

**Help Text:** Think about your experience at [NPSAS institution] when answering this question.

### **B22BREMEVER**

Remedial or developmental courses are used to strengthen your skills in math, reading, or other subjects. Students are usually assigned to these courses on the basis of a placement test taken before the academic year begins. Often, these courses do not count for credit toward graduation.

Between July 1, 2020 and [{if before July 1, 2021} today, have you taken {else} June 30, 2021, did you take] any remedial or developmental courses to improve your basic skills in English, math, reading, or writing?

1 = Yes

0 = No

**Help Text:** Sometimes remedial classes are also called developmental classes, pre-curriculum classes, basic skills classes, or have other names as designated by the school.

If you failed a course in the standard curriculum and had to take the same course over again, do not count this course as a remedial course.

Answer Yes if you took any remedial courses at any schools since you completed high school.

### **B22BEDEXPINT**

[{If USERMODE = CATI} I'd {else} We'd] now like to ask a few questions about your education experiences at [primary institution] between July 1, 2020 and [{if currently attending primary institution} today {else if before July 1, 2021} when you last attended {else} June 30, 2021. This information will be used to better understand the education and social experiences of college students who were enrolled after the 2019-2020 academic year.

Help Text: This is an informational screen only. Click the Next button.

## **B22BGPATYP (REINTERVIEW)**

[If currently attending primary institution]

Is your grade point average (GPA) at [primary institution] measured on a 4.00 scale?

# [else]

Was your grade point average (GPA) at [primary institution] measured on a 4.00 scale?

1 = Yes

0 = No

**Help Text:** Please indicate whether your grade point average (GPA) at [primary institution] is measured on a 4. 00 scale (where A=4. 00, B=3. 00, C=2. 00, D=1. 00, and F=0. 00).

### **B22BGPA**

[If currently attending primary institution]

What is your cumulative GPA in all classes at [primary institution]?

# [else]

What was your cumulative GPA in all classes at [primary institution] through the end of your most recent term there?

\_\_\_\_ (0.00 to 4.00)

[{If currently attending primary institution} Not applicable, have not yet earned GPA {else} Not applicable, did not earn GPA]

**Help Text:** Indicate your numeric overall GPA in all classes at [primary institution] through the end of your most recent term there in the 2020-2021 academic year. You may provide your GPA using two decimal places (for example, 3.25).

In general, a 4.00 is an A average, a 3.00 is a B average, a 2.00 is a C average, and a 1.00 is a D average.

If you have not received grades yet, do not report a GPA, instead select Not applicable, have not yet earned GPA.

#### **B22BGPAEST**

[If B22GPATYP = 0 and currently attending primary institution] You just indicated that your grade point average at [primary institution] is not measured on a 4.00 scale. Are you able to say whether your grades are similar to...

## [else if B22GPATYP = 0]

You just indicated that your grade point average was not measured on a 4.00 scale. Are you able to say whether your grades when you last attended [primary institution] in the 2019-2020 academic year were similar to...

[else if currently attending primary institution]

Overall, which best describes your grades at [primary institution]?

### [else]

Overall, which best describes your grades when you last attended [primary institution] in the 2019-2020 academic year?

- 1 = Mostly A's (3.75 and above)
- 2 = A's and B's (3. 25-3. 75)
- 3 = Mostly B's (2.75-3.24)
- 4 = B's and C's (2. 25-2. 74)
- 5 = Mostly C's (1.75-2.24)
- 6 = C's and D's (1.25-1.74)
- 7 = Mostly D's or below (1.24 or below)
- -1 = Don't know my grades
- 9 = [{If USERMODE = CATI} You {else} I] would describe [{If USERMODE = CATI} your {else} my] grades differently than what is listed here

**Help Text:** Select the letter grade or grades that you usually receive in your courses.

If the letter grades listed do not describe the type of grades you earn at

[primary institution], select I would describe my grades differently than what is listed here.

If you are unable to provide letter grades and there is no different description of your grades at [NPSAS institution], select Don't know my grades.

#### **B22BKNOWCLAS**

On a scale from 1 to 5 with 1 being "completely disagree" and 5 being "completely agree,"

please indicate how much you disagree or agree with the following statement.

I [{if currently attending primary institution} know {else} knew] the requirements needed to complete my [pursued degree] program at [primary institution].

- 1 = 1 (Completely disagree)
- 2 = 2 (Somewhat disagree)
- 3 = 3 (Neither disagree nor agree)
- 4 = 4 (Somewhat agree)
- 5 = 5 (Completely agree)

**Help Text:** On a scale from 1 to 5, indicate your level of agreement with the statement in the question.

When answering this question, consider your understanding of the coursework and any other requirements [primary institution] has for you to finish your [pursued degree] program.

### **B22BALLONLIN**

[If before July 1, 2021]

Between July 1, 2020 and today, [{if currently attending primary institution} have any of your classes at [primary institution] been {else} were any of your classes at [primary institution] taught entirely online?

In courses entirely taught online, students access all of their instruction for class over the internet for the entire term or semester with no in-person or face-to-face classes.

# [else]

In the 2020-2021 academic year, were any of your classes at [primary institution] taught entirely online?

In courses entirely taught online, students access all of their instruction for class over the internet for the entire term or semester with no in-person or face-to-face classes.

1 = Yes

0 = No

**Help Text:** Indicate whether any of your classes were entirely online at [primary institution] in the 2020-2021 academic year (July 1, 2020 – June 30, 2021).

Entirely online classes would not include any in-person components; students access all of their instruction for the class over the internet.

### **B22BONLINEP**

[If currently attending primary institution]
Is your entire [pursued degree] program at [primary institution] online?

## [else]

When you last attended [primary institution] during the 2020-2021 academic year, was your entire [pursued degree] program online?

1 = Yes

0 = No

**Help Text:** Indicate whether your [pursued degree] program is or was an entirely online program at [primary institution] in the 2020-2021 academic year (July 1, 2020 – June, 30, 2021).

In online programs students access all of their coursework over the internet.

#### **B22BONLINE**

Would you still have attended [primary institution] in the 2020-2021 academic year if [{if B22BONLINEP = 1} your online [pursued degree] program {else} online classes] had not been available?

1 = Yes

0 = No

**Help Text:** Indicate whether the availability of online classes and/or online program had an important effect on your decision to attend at [primary institution] in the 2020-2021 academic year (July 1, 2020 – June 30, 2021).

In online classes or programs students access their coursework over the internet.

## **B22BSCALEINT**

Please use a number of 1 to 5 to answer the next few questions. One means "completely disagree" and five means "completely agree."

**Help Text:** This is an informational screen only. Click the Next button.

#### **B22BACDEFF**

Please indicate how much you disagree or agree with the following statements.

Before I attended [primary institution], I was confident I had the ability to succeed there as a student.

- 1 = 1 (Completely disagree)
- 2 = 2 (Somewhat disagree)
- 3 = 3 (Neither disagree nor agree)
- 4 = 4 (Somewhat agree)
- 5 = 5 (Completely agree)

[If currently attending primary institution]

After attending [NPSAS institution] for a while, I am confident that I have the ability to succeed there as a student.

# [else]

After attending [NPSAS institution] for a while, I was confident that I had the ability to succeed there as a student.

- 1 = 1 (Completely disagree)
- 2 = 2 (Somewhat disagree)
- 3 = 3 (Neither disagree nor agree)
- 4 = 4 (Somewhat agree)
- 5 = 5 (Completely agree)

**Help Text:** On a scale from 1 to 5, indicate your level of agreement with the statements in the question." Success as a student" may be defined in a number of ways including, but not limited to, doing well in your classes and/or your level of comfort with what you are learning.

#### **B22BENCOUR**

Please indicate how much you disagree or agree with the following statements.

My parents (or guardians) [{if currently attending primary institution} encourage {else} encouraged] me to stay in college.

- 1 = 1 (Completely disagree)
- 2 = 2 (Somewhat disagree)
- 3 = 3 (Neither disagree nor agree)
- 4 = 4 (Somewhat agree)
- 5 = 5 (Completely agree)

My [{if B22AMARR = 2} spouse {else} partner] [{if currently attending primary institution} encourages {else} encouraged] me to stay in college.

- 1 = 1 (Completely disagree)
- 2 = 2 (Somewhat disagree)
- 3 = 3 (Neither disagree nor agree)
- 4 = 4 (Somewhat agree)
- 5 = 5 (Completely agree)

My friends from [primary institution] [{if currently attending primary institution} encourage {else} encouraged] me to stay in college.

- 1 = 1 (Completely disagree)
- 2 = 2 (Somewhat disagree)
- 3 = 3 (Neither disagree nor agree)
- 4 = 4 (Somewhat agree)
- 5 = 5 (Completely agree)

My friends from home [{if currently attending primary institution} encourage {else} encouraged] me to stay in college.

- 1 = 1 (Completely disagree)
- 2 = 2 (Somewhat disagree)
- 3 = 3 (Neither disagree nor agree)
- 4 = 4 (Somewhat agree)
- 5 = 5 (Completely agree)

**Help Text:** On a scale from 1 to 5, indicate your level of agreement with the statement in the question. Base your response on the encouragement you received to stay in college during the 2020-2021 academic year from your parents, spouse or partner, friends from [primary institution], and friends from home. When thinking about your friends from [primary institution] or friends from home for this question, do not include family members or other relatives. If you do not consider any of your classmates at [primary institution] to be your friends, base your response on the students at [primary institution] with whom you interact the most.

## **B22BSENSBELNG**

I [{if currently attending primary institution} feel {else} felt] that I [{if currently attending primary institution} am {else} was] a part of [primary institution].

- 1 = 1 (Completely disagree)
- 2 = 2 (Somewhat disagree)
- 3 = 3 (Neither disagree nor agree)
- 4 = 4 (Somewhat agree)
- 5 = 5 (Completely agree)

**Help Text:** On a scale from 1 to 5, indicate your level of agreement with the statement in the question. Refer to the 2020-2021 academic year when answering the question.

Consider such factors as participation in school activities, feeling valued and accepted by others at [primary institution], and sharing common goals and values with others at [primary institution].

#### **B22BWBSHFAC**

[If currently attending primary institution]

Please indicate how much you disagree or agree with the following statements.

Between July 1, 2020 and today, most teachers at [primary institution] with whom I have had contact...

[else if before July 1, 2021]

Please indicate how much you disagree or agree with the following statements.

Between July 1, 2020 and when I last attended [primary institution], most teachers with whom I had contact...

## [else]

Please indicate how much you disagree or agree with the following statements.

Between July 1, 2020 and June 30, 2021, most teachers at [primary institution] with whom I had contact...

[{If currently attending primary institution} Are {else} Were] outstanding teachers.

- 1 = 1 (Completely disagree)
- 2 = 2 (Somewhat disagree)
- 3 = 3 (Neither disagree nor agree)
- 4 = 4 (Somewhat agree)
- 5 = 5 (Completely agree)

[{If currently attending primary institution} Are {else} Were] genuinely interested in teaching.

- 1 = 1 (Completely disagree)
- 2 = 2 (Somewhat disagree)
- 3 = 3 (Neither disagree nor agree)
- 4 = 4 (Somewhat agree)
- 5 = 5 (Completely agree)

[{If currently attending primary institution} Have {else} Had] a good command of what they [{if currently attending primary institution} are {else} were] teaching.

- 1 = 1 (Completely disagree)
- 2 = 2 (Somewhat disagree)
- 3 = 3 (Neither disagree nor agree)
- 4 = 4 (Somewhat agree)
- 5 = 5 (Completely agree)

[{if currently attending primary institution} Are {else} Were] genuinely interested in students.

- 1 = 1 (Completely disagree)
- 2 = 2 (Somewhat disagree)
- 3 = 3 (Neither disagree nor agree)
- 4 = 4 (Somewhat agree)
- 5 = 5 (Completely agree)

[{If currently attending primary institution} Make {else} Made] good use of examples and illustrations to explain difficult points.

- 1 = 1 (Completely disagree)
- 2 = 2 (Somewhat disagree)
- 3 = 3 (Neither disagree nor agree)
- 4 = 4 (Somewhat agree)
- 5 = 5 (Completely agree)

[{If currently attending primary institution} Are {else} Were] well prepared for class.

- 1 = 1 (Completely disagree)
- 2 = 2 (Somewhat disagree)
- 3 = 3 (Neither disagree nor agree)
- 4 = 4 (Somewhat agree)
- 5 = 5 (Completely agree)

**Help Text:** On a scale from 1 to 5, indicate your level of agreement with the statements in the question. Refer to the 2020-2021 academic year when answering the question.

## **B22BFACULTY**

My interactions with my teachers at [primary institution] [{if currently attending primary institution} are {else} were] positive.

During class

- 1 = 1 (Completely disagree)
- 2 = 2 (Somewhat disagree)
- 3 = 3 (Neither disagree nor agree)
- 4 = 4 (Somewhat agree)
- 5 = 5 (Completely agree)

### Outside of class

- 1 = 1 (Completely disagree)
- 2 = 2 (Somewhat disagree)
- 3 = 3 (Neither disagree nor agree)
- 4 = 4 (Somewhat agree)
- 5 = 5 (Completely agree)

**Help Text:** On a scale from 1 to 5, indicate your level of agreement with the statement in the question.

Interactions with your teachers can include all types of communication. You may interact with your teachers in class, during office hours, through e-mail, through an on-campus job or student group, or in other ways.

### **B22BPEERINT**

My interactions with other students at [primary institution] [{if currently attending primary institution} are {else} were] positive.

During class

- 1 = 1 (Completely disagree)
- 2 = 2 (Somewhat disagree)
- 3 = 3 (Neither disagree nor agree)
- 4 = 4 (Somewhat agree)
- 5 = 5 (Completely agree)

## Outside of class

- 1 = 1 (Completely disagree)
- 2 = 2 (Somewhat disagree)
- 3 = 3 (Neither disagree nor agree)
- 4 = 4 (Somewhat agree)
- 5 = 5 (Completely agree)

**Help Text:** On a scale from 1 to 5, indicate your level of agreement with the statement in question. Interactions with other [primary institution] students include all opportunities for communication. You may interact with other [primary institution] students in class, socially, in dormitories or dining facilities, through e-mail or online discussion forums, through a student group or athletic team, or in other ways.

### **B22BFAMCOMM**

[If currently attending primary institution]

[{If USERMODE = CATI} Now I'll continue to ask you questions about your experiences at [primary institution] that do not use a 1 to 5 scale.]

How often do you communicate with your. . .

(If you communicated with individuals within a group at different frequencies, answer about the individual(s) with whom you communicated most often.)

#### [else]

[{If USERMODE = CATI} Now I'll continue to ask you questions about your experiences at [primary institution] that do not use a 1 to 5 scale.]

When you last attended [primary institution] [{if on or after July 1, 2021} during the 2020-2021 academic year (July 1, 2020 - June 30, 2021)], how often did you communicate with your. . .

(If you communicated with individuals within a group at different frequencies, answer about the individual(s) with whom you communicated most often.)

# Parents or guardians?

- 0 = Never
- 1 = Daily
- 2 = Weekly
- 3 = Monthly
- 4 = A few times a year
- 5 = Not applicable

# Siblings?

- 0 = Never
- 1 = Daily
- 2 = Weekly
- 3 = Monthly
- 4 = A few times a year
- 5 = Not applicable

# Extended family?

- 0 = Never
- 1 = Daily
- 2 = Weekly
- 3 = Monthly
- 4 = A few times a year
- 5 = Not applicable

# Close friends that attended other colleges?

- 0 = Never
- 1 = Daily
- 2 = Weekly
- 3 = Monthly
- 4 = A few times a year
- 5 = Not applicable

# Close friends that did not attend college?

- 0 = Never
- 1 = Daily
- 2 = Weekly
- 3 = Monthly
- 4 = A few times a year
- 5 = Not applicable

Close friends that attended [primary institution]?

- 0 = Never
- 1 = Daily
- 2 = Weekly
- 3 = Monthly
- 4 = A few times a year
- 5 = Not applicable

**Help Text:** Please provide the frequency with which you communicated with each of the groups listed during the 2020-2021 academic year (July 1, 2020 – June 30, 2021). If you are unsure, provide your best guess.

## **B22BACDPART (REINTERVIEW)**

[If currently attending primary institution]

Between July 1, 2020 and today, have you participated in any of the following at [primary institution]?

[else if before July 1, 2021]

Between July 1, 2020 and when you last attended [primary institution], did you participate in any of the following?

## [else]

Between July 1, 2020 and June 30, 2021, did you participate in any of the following at [primary institution]?

A student success course (a course that teaches the skills needed to succeed in college)

- 1 = Yes
- 0 = No

Course(s) with a community-based or service learning project

- 1 = Yes
- 0 = No

An institution-based learning community where you took two or more classes with the same group of students

- 1 = Yes
- 0 = No

A guided research experience (e.g., faculty research, undergraduate research, etc.)

- 1 = Yes
- 0 = No

An apprenticeship (not including an externship or unpaid internship)

- 1 = Yes
- 0 = No

An internship, co-op, field experience, student teaching, or clinical placement

$$1 = Yes$$

0 = No

A culminating senior experience (e.g., capstone course, senior project or thesis, comprehensive exam, portfolio, etc.)

1 = Yes

0 = No

**Help Text:** Indicate if you participated in any of the activities listed while attending [primary institution] in the 2020-2021 academic year (July 1, 2020 – June 30, 2021).

#### **B22BSOCIAL**

[If currently attending primary institution]

Between July 1, 2020 and today, have you participated in any of the following at [primary institution]?

[else if before July 1, 2021]

Between July 1, 2020 and when you last attended [primary institution], did you participate in any of the following?

## [else]

Between July 1, 2020 and June 30, 2021, did you participate in any of the following at [primary institution]?

Greek letter organization (e.g., social, multi-cultural, service or honor fraternities and sororities, etc.)

1 = Yes

0 = No

Varsity athletics (e.g., NCAA, NAIA, etc.)

1 = Yes

0 = No

Non-varsity sports (e.g., club sports, intramurals, etc.)

1 = Yes

0 = No

Institution sponsored music, theatre, or band

1 = Yes

0 = No

Student affinity groups (e.g., Black Student Association, Hillel, etc.)

1 = Yes

0 = No

Student government

1 = Yes

0 = No

Other recognized or registered student organizations (e.g., chess club, photography club, etc.)

1 = Yes0 = No

**Help Text:** Please indicate whether you participated in each of the social activities listed at [primary institution] during the 2020-2021 academic year (July 1, 2020 – June 30, 2021).

Answer Yes if you participated in a listed social activity during the 2020-2021 academic year, and the organization was officially recognized by [primary institution], or was a registered student organization at [primary institution]. An officially recognized organization at an institution will typically require participants to be enrolled at the institution.

Answer No if you participated in a listed social activity not officially recognized at [primary institution]. For example, if you participate in your city's recreational sports program, this would not be considered participation in a non-varsity sport at [primary institution], because you are not required to be an enrolled student to participate in the city's recreational sports program.

#### **B22BDIVPART**

[If currently attending primary institution]

Between July 1, 2020 and today, have you had interactions outside of the classroom with students from the following groups at [primary institution]?

[else if before July 1, 2021]

Between July 1, 2020 and when you last attended [primary institution], did you have interactions outside of the classroom with students from the following groups?

# [else]

Between July 1, 2020 and June 30, 2021, did you have interactions outside of the classroom with students from the following groups at [primary institution]?

Student(s) of a different race or ethnicity

1 = Yes

0 = No

-1 = Don't know

Student(s) from a different economic background

1 = Yes

0 = No

-1 = Don't know

Student(s) with a different religious belief

1 = Yes

0 = No

-1 = Don't know

Student(s) with a different political belief

1 = Yes

0 = No

-1 = Don't know

Student(s) of a different sexual orientation

1 = Yes

0 = No

-1 = Don't know

Student(s) of a gender minority status (e.g., transgender, genderqueer, gender nonconforming, etc.)

1 = Yes

0 = No

-1 = Don't know

**Help Text:** Please indicate if you have interacted outside of the classroom with each of the groups listed during the 2020-2021 academic year (July 1, 2020 – June 30, 2021). Interactions outside of class can include all types of communication. You may interact with other students through e-mail, through an on-campus job or student group or in other ways.

### **B22BDIVERSITY**

[If currently attending primary institution]

Between July 1, 2020 and today, how often have you had meaningful and honest conversations outside of the classroom with students from the following groups at [primary institution]?

[else if before July 1, 2021]

Between July 1, 2020 and when you last attended [primary institution], how often did you have meaningful and honest conversations outside of the classroom with students from the following groups?

# [else]

Between July 1, 2020 and June 30, 2021, how often did you have meaningful and honest conversations outside of the classroom with students from the following groups at [primary institution]?

Student(s) of a different race or ethnicity

0 = Never

1 = Rarely

2 = Sometimes

3 = Often

4 = Always

Student(s) from a different economic background

- 0 = Never
- 1 = Rarely
- 2 = Sometimes
- 3 = Often
- 4 = Always

Student(s) with a different religious belief

- 0 = Never
- 1 = Rarely
- 2 = Sometimes
- 3 = Often
- 4 = Always

Student(s) with a different political belief

- 0 = Never
- 1 = Rarely
- 2 = Sometimes
- 3 = Often
- 4 = Always

Student(s) of a different sexual orientation

- 0 = Never
- 1 = Rarely
- 2 = Sometimes
- 3 = Often
- 4 = Always

Student(s) of a gender minority status (e.g., transgender, genderqueer, gender nonconforming, etc.)

- 0 = Never
- 1 = Rarely
- 2 = Sometimes
- 3 = Often
- 4 = Always

**Help Text:** Please provide the frequency with which you had meaningful and honest conversations outside of the classroom with each of the groups listed during the 2020-2021 academic year (July 1, 2020 – June 30, 2021). If you are unsure, provide your best guess.

#### **B22BSRVUSE**

[If currently attending primary institution]

Between July 1, 2020 and today, have you used any of the following school services at [primary institution]?

[else if before July 1, 2021]

Between July 1, 2020 and when you last attended [primary institution], did you use any of the following school services?

# [else]

Between July 1, 2020 and June 30, 2021, did you use any of the following school services at [primary institution]?

Academic advising or planning

1 = Yes

0 = No

Career planning or job placement assistance

1 = Yes

0 = No

Peer or other tutoring or skills lab (e.g., writing, math, etc.)

1 = Yes

0 = No

Child care

1 = Yes

0 = No

Financial aid counseling or advice

1 = Yes

0 = No

Transfer advising and planning

1 = Yes

0 = No

Services for students with disabilities

1 = Yes

0 = No

Services for active military or veterans

1 = Yes

0 = No

Health center and services

1 = Yes

0 = No

Psychological or mental health services

1 = Yes

0 = No

Campus security or campus police

1 = Yes

0 = No

Diversity or multicultural student services

1 = Yes

0 = No

**Help Text:** Indicate each type of service that you used during the 2020-2021 academic year (July 1, 2020 – June 30, 2021) at [primary institution].

Answer Yes if you actively communicated with an office or department offering the service by:

visiting

e-mailing

calling

texting

video conferencing

other correspondence.

Answer No if you have only received informational materials about the service, such as an e-mail or postal letter to which you did not respond.

Receiving financial aid in itself would not be considered financial aid counseling or advice, but receiving guidance on the financial aid process from the financial aid office would. Similarly, having health insurance would not be considered using the health center and services, but visiting the health clinic at a school would.

### **B22BSRVIMP**

[If only one item chosen on B22BSRVUSE]

How important [{if currently attending primary institution} is {else} was] this service in your decision to stay in school?

# [else]

How important [{if currently attending primary institution} are {else} were] each of these services in your decision to stay in school?

Academic advising or planning

- 1 = Not at all important
- 2 = Somewhat important
- 3 = Important
- 4 = Very important

Career planning or job placement assistance

- 1 = Not at all important
- 2 = Somewhat important
- 3 = Important
- 4 = Very important

Peer or other tutoring or skills lab (e.g., writing, math, etc.)

- 1 = Not at all important
- 2 = Somewhat important
- 3 = Important
- 4 = Very important

#### Child care

1 = Not at all important

- 2 = Somewhat important
- 3 = Important
- 4 = Very important

# Financial aid counseling or advice

- 1 = Not at all important
- 2 = Somewhat important
- 3 = Important
- 4 = Very important

# Transfer advising and planning

- 1 = Not at all important
- 2 = Somewhat important
- 3 = Important
- 4 = Very important

# Services for students with disabilities

- 1 = Not at all important
- 2 = Somewhat important
- 3 = Important
- 4 = Very important

# Services for active military or veterans

- 1 = Not at all important
- 2 = Somewhat important
- 3 = Important
- 4 = Very important

## Health center and services

- 1 = Not at all important
- 2 = Somewhat important
- 3 = Important
- 4 = Very important

# Psychological or mental health services

- 1 = Not at all important
- 2 = Somewhat important
- 3 = Important
- 4 = Very important

# Campus security or campus police

- 1 = Not at all important
- 2 = Somewhat important
- 3 = Important
- 4 = Very important

# Diversity or multicultural student services

- 1 = Not at all important
- 2 = Somewhat important
- 3 = Important

## 4 = Very important

**Help Text:** For each service listed, indicate how important that particular service was in your decisions to stay in school.

### **B22BOCCINTRO**

[(If completed pursued degree or B22AEXPN = 1) and B22AEXPEVR = pursued degree]

For the next few questions, think back to when you first started your [pursued degree].

# [else if B22AEXPEVR ne missing]

Earlier you mentioned you expect to complete a [highest expected degree]. For the next few questions, think about what you intend to do when you finish your [highest expected degree].

## [else]

For the next few questions, think about what you intend to do when you finish all of your education.

**Help Text:** This is an informational screen only. Click the Next button.

### **B22BEXOCC**

[(If completed pursued degree or B22AEXPN = 1) and B22AEXPEVR = pursued degree]

When you started your [pursued degree], what was the job title you intended to hold once you finished your degree?

(Please provide your intended job title in the textbox. If you are unable to find a match in the results, please select the "Job title not listed" option located at the bottom of the listed results.)

# [else if B22AEXPEVR ne missing]

What do you think the job title you intend to hold will be when you finish your [highest expected degree]?

(Please provide your intended job title in the textbox. If you are unable to find a match in the results, please select the "Job title not listed" option located at the bottom of the listed results.)

## [else]

What do you think the job title you intend to hold will be when you finish all of your education?

(Please provide your intended job title in the textbox. If you are unable to

find a match in the results, please select the "Job title not listed" option located at the bottom of the listed results.)

(job title)

**Help Text:** To search for the job title you intend to hold after completing your education, start typing in the job title; a list of job titles matching your entry will be displayed. From the results displayed, select the title that most closely matches your entry and click "Next."

If you are unable to find a match in the results, select the "Job title not listed" option located at the bottom of the listed results, then use the dropdowns that appear to find a match. Please do not delete the job title you provided in the textbox.

## **B22BEXJDUTY**

[(If completed pursued degree or B22AEXPN = 1) and B22AEXPEVR = pursued degree]

What did you think your job duties would be [{if B22BEXJBTL ne missing} as [a(n)] {else if B22BEXSTRNG ne missing} as [a(n)] [B22BEXSTRNG] {else} in your intended job]?

## [else]

What do you think your job duties will be [{if B22BEXJBTL ne missing} as [a(n)] [B22EXJBTL] {else if B22BEXSTRNG ne missing} as [a(n)] [B22BEXSTRNG] {else} in your intended job]?

\_ (job duties)

**Help Text:** In the textbox, enter words or phrases describing the primary tasks you think you will perform and the responsibilities you think you will have for your intended job. For example, the job duties of a registered nurse may include "care for patients and maintain medical records."

# **B22BOCCCOM**

[If B22BEXJBTL ne missing]

On a scale from 1 to 5 with 1 being "very unlikely" and 5 being "very likely," how unlikely or likely do you think it is that you will be [a(n)] [B22BEXJBTL]?

# [else if B22BEXSTRNG ne missing]

On a scale from 1 to 5 with 1 being "very unlikely" and 5 being "very likely," how unlikely or likely do you think it is that you will be [a(n)] [B22BEXSTRNG]?

## [else]

On a scale from 1 to 5 with 1 being "very unlikely" and 5 being "very likely," how unlikely or likely do you think it is that you will hold your intended job? 1 = 1 (Very unlikely)

2 = 2 (Somewhat unlikely)

3 = 3 (Neither unlikely nor likely)

4 = 4 (Somewhat likely)

5 = 5 (Very likely)

Already hold intended job

**Help Text:** On a scale from 1 to 5, indicate how unlikely or likely is it that you will hold your intended job , where a 1 means that it is "very unlikely" that you will hold this job and a 5 means it is "very likely" that you will hold this job.

If you already hold the job described in the question, select Already hold intended job.

# **B22BFUTWAGES (REINTERVIEW)**

[If B22BINTENDJOB = 1 and completed pursued degree and pursued degree = B22AEXPEVR]

Before you finished your [pursued degree] program, what did you think your most likely beginning salary [{if B22BEXJBTL ne missing} as [a(n)] [B22BEXJBTL] {else if B22BEXSTRNG ne missing} as [a(n)] [B22BEXSTRNG] {else} in your intended occupation] would be?

[else if completed pursued degree and pursued degree = B22AEXPEVR] When you begin working [{if B22BEXJBTL ne missing} as [a(n)] [B22BEXJBTL] {else if B22BEXSTRNG ne missing} as [a(n)] [B22BEXSTRNG] {else} in your intended occupation], what do you think will be your most likely beginning salary?

# [else if B22BINTENDIOB = 1]

When you finish [{if B22AEXPEVR ne missing} your [highest expected degree] program {else} all of your education], what do you think will be your most likely salary?

## [else]

When you finish [{if B22AEXPEVR ne missing} your [highest expected degree] program {else} all of your education] and begin working [{if B22BEXJBTL ne missing} as [a(n)] [B22BEXJBTL] {else if B22BEXSTRNG ne missing} as [a(n)] [B22BEXSTRNG] {else} in your intended occupation], what do you think will be your most likely beginning salary?

\$ . 00 (per year)

**Help Text:** For your expected yearly salary, indicate your average expected beginning yearly salary.

Provide your answer in terms of current dollars; ignore the impact of inflation. If you are unsure, provide your best guess.

### INTFIN

[If enrolled at any school in year 3]

In the next section, we are interested in how you paid for your education after high school.

[{If USERMODE = CATI} I {else} We] will ask questions about certain types of scholarships, which do not have to be paid back, and loans, which do have to be paid back.

## [else]

In the next section, we are interested in how you paid for your education after high school.

**Help Text:** This is an informational screen only. Click the Next button.

# **B22CSTRCVBY (REINTERVIEW)**

Thinking back to the 2019-2020 academic year (July 1, 2019 – June 30, 2020), did you receive the [state aid program]?

1 = Yes

0 = No

-1 = Don't know

**Help Text:** Please indicate if you received funds from the [state aid program] in the 2019-2020 academic year (July 1, 2019 – June 30, 2020).

#### B22CSTRCVY23

Thanks. Did you [{if B22CSTRCVBY = 1} also] receive the [state aid program] in the 2020-2021 academic year (July 1, 2020 - June 30, 2021)?

1 = Yes

0 = No

-1 = Don't know

**Help Text:** Please indicate if you received funds from the [state aid program] in the 2020-2021 academic year (July 1, 2020 – June 30, 2021).

### **B22CSTNORCV**

Please indicate whether any of the following were reasons why you did not receive the [state aid program] in the 2020-2021 academic year. Was it because you...

Failed to meet GPA requirements

Failed to meet credit-hour requirements

Transferred to another institution

Moved out-of-state

No longer had financial need (i.e., your financial situation changed) Reached maximum number of semesters eligible for aid receipt Switched academic program
Did not apply for [state aid program]
Some other reason not listed
Please describe

**Help Text:** Select all the reasons you did not receive funding from the [state aid program] in the 2020-2021 academic year.

### **B22COTGRTAID**

Please indicate whether or not you received or used any of the following to pay for your education in the 2020-2021 academic year.

Veteran's education benefits

1 = Yes

0 = No

[If respondent is younger than 24] Financial assistance from your employer or from your parents' (or guardians') employer(s)? [else] Financial assistance from your employer?

1 = Yes

0 = No

Scholarships from a private organization such as a church, PTA, fraternity/sorority, or foundation

1 = Yes

0 = No

**Help Text:** Indicate whether you received benefits or scholarships in any of the specific categories listed for the 2020-2021 school year (July 1, 2020 – June 30, 2021). Include benefits or scholarships you received for all schools you attended in 2020-2021.

The below types of aid may come to you directly or may be given to the financial aid office at your school.

Veteran's education benefits include:

Post-9/11 GI Bill

Montgomery GI Bill

Reserve Educational Assistance Program (REAP)

Employer scholarships or tuition reimbursement includes:

Employer-sponsored tuition reimbursement

Employer scholarships as a benefit to employees and their dependents

Private organization scholarships, for example:

**UNCF** 

National Merit Scholarship Corporation

Corporate foundations (for example, Coca-Cola Scholars Foundation)

Civic and religious organizations

Do not report scholarships received from any state or schools, even if these schools are private institutions. Also do not include any student loan amounts here; there are separate questions that ask about student loans.

### **B22COTGRTAMT**

Again, thinking only of the 2020-2021 school year, what was the total amount you received in. . .

(If you are unsure of the amount(s), please provide your best guess.)
Veteran's education benefits \$
[{If respondent is younger than 24} Financial assistance from your
employer or from your parents' (or guardians') employer(s) {else}
Financial assistance from your employer] \$
Scholarships from private organizations \$
Halp Toyte Provide the total amount you received for the 2020, 2021

**Help Text:** Provide the total amount you received for the 2020-2021 academic year (July 1, 2020 – June 30, 2021) for each type of benefit or scholarship listed. Include benefits or scholarships you received for all schools you attended in 2020-2021. If you are unsure of the amount, please provide your best guess.

#### **B22CLOANINT**

The next few questions will ask about any student loans you have taken out for your education since high school. There are two main types of loans we are interested in:

Private student loans are borrowed from a private lender, such as a bank or sometimes a state, usually require a co-signer, and have market interest rates based on credit history.

Federal student loans, such as subsidized and unsubsidized Direct Loans (also known as Stafford Loans), are from the federal government.

**Help Text:** This is an informational screen only. Click the Next button.

# **B22CRCVLN (REINTERVIEW)**

Did you take out any student loans for the 2020-2021 school year?

1 = Yes

0 = No

**Help Text:** Indicate whether you took out any student loans for the 2020-2021 academic year (July 1, 2020 – June 30, 2021). Include money borrowed for all schools you attended in 2020-2021. Student loans are money that you borrowed from the federal government or from a private lender. Do not include Parent PLUS loans, grants or scholarships, or money borrowed from family or friends.

Students must file a FAFSA (Free Application for Federal Student Aid) in order to be considered eligible for federal loans.

Subsidized and unsubsidized Direct Loans (also known as Stafford Loans)
An education loan borrowed from the federal government (Direct Loans),
with an interest rate and other terms that are set by the federal government.

Undergraduate and graduate level students are eligible to receive Direct Loans, which can be either subsidized or unsubsidized.

Private loans are offered by private lenders. Some common characteristics of private loans are noted below.

With private loans there are no federal application forms to complete. Some students and parents use private loans as a supplement when their federal loans do not provide enough money.

Private loans can have higher interest rates than federal loans. Unlike federal student loans, private loans are credit based and therefore often require a cosigner if the student does not have an established credit history.

Some examples of commonly used private loans include: Sallie Mae Smart Option Loan Wells Fargo Collegiate Loan Discover Student Loan PNC Solution Loan SunTrust Custom Choice Loan

Other types of private student loans can include, but are not limited to, loans from credit unions, loans from other banks or financial institutions, or state loan programs. States with private student loan programs include Alaska, Connecticut, Delaware, Georgia, Kentucky, Massachusetts, Minnesota, Mississippi, New Jersey, New Mexico, North Carolina, North Dakota, Ohio, Texas, Vermont, West Virginia, and Wisconsin.

Home equity loans are not considered private loans.

### **B22CFEDLN**

Thinking only about the 2020-2021 academic year, did you take out any federal student loans?

(Federal student loans include subsidized and unsubsidized Direct Loans [also known as Stafford Loans]. Do not include Parent PLUS Loans.)

1 = Yes0 = No

**Help Text:** Indicate whether you took out federal student loans for the 2020-2021 academic year (July 1, 2020 – June 30, 2021). Include federal student loans for all schools you attended in 2020-2021.

Do not include Parent PLUS loans, grants or scholarships, or money borrowed from family or friends.

Students must file a FAFSA (Free Application for Federal Student Aid) in order to be considered eligible for federal loans.

Subsidized and unsubsidized Direct Loans (also known as Stafford Loans) An education loan borrowed from the federal government (Direct Loans), with an interest rate and other terms that are set by the federal government.

Undergraduate and graduate level students are eligible to receive Direct Loans, which can be either subsidized or unsubsidized.

#### **B22CPRVLN**

Thinking only about the 2020–2021 academic year, did you take out any private loans borrowed from a private lender?

(Private loans are borrowed from a private lender such as a bank or sometimes a state, usually require a co-signer, and have market interest rates based on credit history.)

1 = Yes

0 = No

**Help Text:** Indicate whether you took out private loans from a private lender for the 2020-2021 academic year (July 1, 2020 - June 30, 2021). Include private loans for all schools you attended in 2020-2021. Do not include Parent PLUS loans, grants or scholarships, or money borrowed from family or friends.

Private loans are offered by private lenders. Some common characteristics of private loans are noted below.

With private loans there are no federal application forms to complete. Some students and parents use private loans as a supplement when their federal loans do not provide enough money.

Private loans can have higher interest rates than federal loans. Unlike federal student loans, private loans are credit based and therefore often require a cosigner if the student does not have an established credit history. Some examples of commonly used private loans include: Sallie Mae Smart Option Loan Wells Fargo Collegiate Loan Discover Student Loan PNC Solution Loan SunTrust Custom Choice Loan

Other types of private student loans can include, but are not limited to, loans from credit unions, loans from other banks or financial institutions, or state loan programs. States with private student loan programs include Alaska, Connecticut, Delaware, Georgia, Kentucky, Massachusetts, Minnesota, Mississippi, New Jersey, New Mexico, North Carolina, North Dakota, Ohio, Texas, Vermont, West Virginia, and Wisconsin.

Home equity loans are not considered private loans.

#### **B22CPRVAMT**

For the 2020-2021 academic year, how much did you borrow in private loans? Do not include any money borrowed in federal loans or any money borrowed from family or friends in your answer.

Help Text: Indicate the amount that you borrowed in private loans for the 2020-2021 academic year (July 1, 2020 – June 30, 2021). Include private loans for all schools you attended in 2020-2021. Do not include Parent PLUS loans, grants or scholarships, or money borrowed from family or friends.

Private loans are offered by private lenders. Some common characteristics of private loans are noted below.

With private loans there are no federal application forms to complete. Some students and parents use private loans as a supplement when their federal loans do not provide enough money.

Private loans can have higher interest rates than federal loans. Unlike federal student loans, private loans are credit based and therefore often require a cosigner if the student does not have an established credit history.

Some examples of commonly used private loans include: Sallie Mae Smart Option Loan Wells Fargo Collegiate Loan Discover Student Loan PNC Solution Loan SunTrust Custom Choice Loan Other types of private student loans can include, but are not limited to, loans from credit unions, loans from other banks or financial institutions, or state loan programs. States with private student loan programs include Alaska, Connecticut, Delaware, Georgia, Kentucky, Massachusetts, Minnesota, Mississippi, New Jersey, New Mexico, North Carolina, North Dakota, Ohio, Texas, Vermont, West Virginia, and Wisconsin.

Home equity loans are not considered private loans.

### **B22CPRVEST**

For the 2020-2021 academic year, please indicate the range for how much you borrowed in private loans. Would you say it was. . .

1 = Less than \$3,000

2 = \$3,000-\$6,999

3 = \$7,000-\$9,999

4 = \$10,000 - \$12,999

5 = \$13,000 - \$15,999

6 = \$16,000-\$19,999

7 = \$20,000 or more

-1 = Don't know

**Help Text:** Choose the option that best describes the amount you borrowed in private loans for the 2020–2021 academic year (July 1, 2020 – June 30, 2021). Include private loans for all schools you attended in 2020-2021. Do not include Parent PLUS loans, grants or scholarships, or money borrowed from family or friends.

Private loans are offered by private lenders. Some common characteristics of private loans are noted below.

With private loans there are no federal application forms to complete. Some students and parents use private loans as a supplement when their federal loans do not provide enough money.

Private loans can have higher interest rates than federal loans. Unlike federal student loans, private loans are credit based and therefore often require a cosigner if the student does not have an established credit history.

Some examples of commonly used private loans include: Sallie Mae Smart Option Loan Wells Fargo Collegiate Loan Discover Student Loan PNC Solution Loan

### SunTrust Custom Choice Loan

Other types of private student loans can include, but are not limited to, loans from credit unions, loans from other banks or financial institutions, or state loan programs. States with private student loan programs include Alaska, Connecticut, Delaware, Georgia, Kentucky, Massachusetts, Minnesota, Mississippi, New Jersey, New Mexico, North Carolina, North Dakota, Ohio, Texas, Vermont, West Virginia, and Wisconsin.

Home equity loans are not considered private loans.

#### **B22CEVRRCVLN**

[If not enrolled at any school in year 3 and no loans from base-year] {If USERMODE = CATI} want to ask about any student loans you may have taken out from the federal government or from a private lender. Have you ever taken out any student loans for your education?

## [else]

Have you ever taken out any student loans for your education?

1 = Yes

0 = No

**Help Text:** Indicate whether you have ever taken out student loans. Include any federal, private, state, and school loans, and include money borrowed for all schools you attended. Student loans are money that you borrowed from the federal government or from a private lender.

Do not include Parent PLUS loans, grants or scholarships, or money borrowed from family or friends.

Students must file a FAFSA (Free Application for Federal Student Aid) in order to be considered eligible for federal loans.

Subsidized and unsubsidized Direct Loans (also known as Stafford Loans) An education loan borrowed from the federal government (Direct Loans), with an interest rate and other terms that are set by the federal government.

Undergraduate and graduate level students are eligible to receive Direct Loans, which can be either subsidized or unsubsidized.

Private loans are offered by private lenders. Some common characteristics of private loans are noted below.

With private loans there are no federal application forms to complete. Some students and parents use private loans as a supplement when their federal loans do not provide enough money.

Private loans can have higher interest rates than federal loans.

Unlike federal student loans, private loans are credit based and therefore often require a cosigner if the student does not have an established credit history.

Some examples of commonly used private loans include: Sallie Mae Smart Option Loan Wells Fargo Collegiate Loan Discover Student Loan PNC Solution Loan SunTrust Custom Choice Loan

Other types of private student loans can include, but are not limited to, loans from credit unions, loans from other banks or financial institutions, or state loan programs. States with private student loan programs include Alaska, Connecticut, Delaware, Georgia, Kentucky, Massachusetts, Minnesota, Mississippi, New Jersey, New Mexico, North Carolina, North Dakota, Ohio, Texas, Vermont, West Virginia, and Wisconsin.

Home equity loans are not considered private loans.

### **B22CEVRFEDLN**

Have you ever taken out any federal student loans for your education?

(Federal student loans include subsidized and unsubsidized Direct Loans [also known as Stafford Loans]. Do not include Parent PLUS Loans.)

1 = Yes

0 = No

**Help Text:** Indicate whether you have ever taken out any federal student loans for your education. Include federal loans for all schools you attended. Do not include Parent PLUS loans, grants or scholarships, or money borrowed from family or friends.

Students must file a FAFSA (Free Application for Federal Student Aid) in order to be considered eligible for federal loans.

Subsidized and unsubsidized Direct Loans (also known as Stafford Loans) An education loan borrowed from the federal government (Direct Loans), with an interest rate and other terms that are set by the federal government.

Undergraduate and graduate level students are eligible to receive Direct Loans, which can be either subsidized or unsubsidized.

#### **B22CEVRPRVLN**

Have you ever taken out any private loans from a private lender for your education?

(Private loans are borrowed from a private lender such as a bank or sometimes a state, usually require a co-signer, and have market interest rates based on credit history.)

1 = Yes0 = No

**Help Text:** Indicate whether you have ever taken out any private loans for your education. Include money borrowed for all schools you attended. Do not include Parent PLUS loans, grants or scholarships, or money borrowed from family or friends.

Private loans are offered by private lenders. Some common characteristics of private loans are noted below.

With private loans there are no federal application forms to complete. Some students and parents use private loans as a supplement when their federal loans do not provide enough money.

Private loans can have higher interest rates than federal loans. Unlike federal student loans, private loans are credit based and therefore often require a cosigner if the student does not have an established credit history.

Some examples of commonly used private loans include: Sallie Mae Smart Option Loan Wells Fargo Collegiate Loan Discover Student Loan PNC Solution Loan SunTrust Custom Choice Loan

Other types of private student loans can include, but are not limited to, loans from credit unions, loans from other banks or financial institutions, or state loan programs. States with private student loan programs include Alaska, Connecticut, Delaware, Georgia, Kentucky, Massachusetts, Minnesota, Mississippi, New Jersey, New Mexico, North Carolina, North Dakota, Ohio, Texas, Vermont, West Virginia, and Wisconsin.

Home equity loans are not considered private loans.

## **B22CTLPRVAMT**

What is the total amount that you have borrowed in private loans for your education? Do not include any money borrowed in federal loans or any money borrowed from family or friends in your answer.

\$\_\_\_\_

**Help Text:** Indicate the total amount that you borrowed in private loans for your entire education. Include the private loan amount borrowed for all schools you have attended. If you are unsure of the amount of your private loans, provide your best guess. Do not include Parent PLUS loans, grants or scholarships, or money borrowed from family or friends.

Private loans are offered by private lenders. Some common characteristics of private loans are noted below.

With private loans there are no federal application forms to complete. Some students and parents use private loans as a supplement when their federal loans do not provide enough money.

Private loans can have higher interest rates than federal loans. Unlike federal student loans, private loans are credit based and therefore often require a cosigner if the student does not have an established credit history.

Some examples of commonly used private loans include: Sallie Mae Smart Option Loan Wells Fargo Collegiate Loan Discover Student Loan PNC Solution Loan SunTrust Custom Choice Loan

Other types of private student loans can include, but are not limited to, loans from credit unions, loans from other banks or financial institutions, or state loan programs. States with private student loan programs include Alaska, Connecticut, Delaware, Georgia, Kentucky, Massachusetts, Minnesota, Mississippi, New Jersey, New Mexico, North Carolina, North Dakota, Ohio, Texas, Vermont, West Virginia, and Wisconsin.

Home equity loans are not considered private loans.

### **B22CTLPRVEST**

Please indicate the range for the total amount you borrowed in private loans for your education. Would you say it was. . .

- 1 = Less than \$5,000
- 2 = \$5,000 \$9,999
- 3 = \$10,000 \$19,999
- 4 = \$20,000 \$29,999
- 5 = \$30,000 \$39,999
- 6 = \$40,000 \$59,999
- 7 = \$60,000 or more

-1 = Don't know

**Help Text:** Choose the option that best describes the total amount you borrowed in private loans for your entire education. Include the private loan amount borrowed for all schools you attended. If you are unsure of the amount of your private loans, provide your best guess. Do not include Parent PLUS loans, grants or scholarships, or money borrowed from family or friends.

Private loans are offered by private lenders. Some common characteristics of private loans are noted below.

With private loans there are no federal application forms to complete. Some students and parents use private loans as a supplement when their federal loans do not provide enough money.

Private loans can have higher interest rates than federal loans. Unlike federal student loans, private loans are credit based and therefore often require a cosigner if the student does not have an established credit history.

Some examples of commonly used private loans include: Sallie Mae Smart Option Loan Wells Fargo Collegiate Loan Discover Student Loan PNC Solution Loan SunTrust Custom Choice Loan

Other types of private student loans can include, but are not limited to, loans from credit unions, loans from other banks or financial institutions, or state loan programs. States with private student loan programs include Alaska, Connecticut, Delaware, Georgia, Kentucky, Massachusetts, Minnesota, Mississippi, New Jersey, New Mexico, North Carolina, North Dakota, Ohio, Texas, Vermont, West Virginia, and Wisconsin.

Home equity loans are not considered private loans.

#### **B22CPRVRYST**

Are you currently repaying your private loans?

- 1 = Yes
- 2 = No, because they are already paid off
- 3 = No, because [{if USERMODE = CATI} you {else} I] have an agreement with [{if USERMODE = CATI} your {else} my] lender to delay or defer payments
- 0 = No

**Help Text:** If you are currently repaying any private student loans, even if you are still in your deferment period, please answer Yes.

Deferred or delayed loan payments are put off until a later date.

Deferment of private loans is on a loan-by-loan basis and often varies among lenders.

In order to defer private loan payments, generally, the borrower must apply online on the lender's website, over the telephone, via fax or through postal mail.

The application may also require supporting documentation, such as a copy of your paycheck stub, unemployment compensation statement, disability award letter or a certified letter from your school verifying your enrollment status.

If you are not currently repaying your private loans and have an agreement with the lender of these loans to delay or defer payment, answer No, because I have an agreement with my lender to delay or defer payments.

### **B22CPLNMOS**

How much are your monthly loan payments for your private loans?

\$\_\_\_\_

**Help Text:** Enter the minimum amount due on your private loans each month. If you are unsure, provide your best estimate.

## **B22CPAYSTRAT**

[If B22CFEDLN = 1 or B22CEVRFEDLN = 1 or federal loans from base-year] In thinking about repaying your student loans, have you heard of any. . .

## [else]

When thinking about repaying student loans, have you heard of any. . .

Income-driven repayment plans (e.g., Income-Based, Pay as You Earn, Income-Contingent Repayment Plans)

1 = Yes

0 = No

Loan forgiveness programs (e.g., Teacher Loan Forgiveness, Public Service Loan Forgiveness, etc.)

1 = Yes

0 = No

**Help Text:** Please indicate if you have ever heard of any income-driven repayment plans or loan forgiveness programs to repay student loans.

#### **B22CUSEIBR**

On a scale from 1 to 5 with 1 being "very unlikely" and 5 being "very likely," how unlikely or likely is it that you will use any income-driven repayment plans to repay your student loans?

- 1 = 1 (Very unlikely)
- 2 = 2 (Somewhat unlikely)
- 3 = 3 (Neither unlikely nor likely)
- 4 = 4 (Somewhat likely)
- 5 = 5 (Very likely)

**Help Text:** Please indicate how unlikely or likely it is that you will use any income-driven repayment plans to repay your student loans. If you are unsure, please provide your best guess.

## **B22CUSELFP**

On a scale from 1 to 5 with 1 being "very unlikely" and 5 being "very likely," how unlikely or likely is it that you will use any loan forgiveness programs to repay your student loans?

- 1 = 1 (Very unlikely)
- 2 = 2 (Somewhat unlikely)
- 3 = 3 (Neither unlikely nor likely)
- 4 = 4 (Somewhat likely)
- 5 = 5 (Very likely)

**Help Text:** Please indicate how unlikely or likely it is that you will use any loan forgiveness programs to repay your student loans. If you are unsure, please provide your best guess.

## **B22CWRKSTDY (REINTERVIEW)**

Next, [{if USERMODE = CATI} I {else} we] have a question about work-study jobs. Federal, state, and institution work-study jobs are offered to students with financial need, allowing them to work part-time to earn money to help pay their education expenses.

Have you held a work-study job during the 2020-2021 academic year (July 1, 2020 – June 30, 2021)?

(Students must file a FAFSA, Free Application for Federal Student Aid, in order to be considered for the Federal Work-Study program. Work-study jobs are often located on the campus of a student's school and may or may not be related to a student's course of study.)

- 1 = Yes
- 0 = No

**Help Text:** Work-study jobs are offered to undergraduate students with financial need, allowing them to work part-time to earn money to help pay

their education expenses. Students must file a FAFSA (Free Application for Federal Student Aid) in order to be considered for the Federal Work-Study (FWS) program. Work-study jobs are often located on the campus of a student's school and may or may not be related to a student's course of study.

Please consider any work-study jobs held at any time in the 2020-2021 academic year (July 1, 2020 – June 30, 2021), regardless of which college, university, or trade school you attended at the time.

### **B22CEAIDAWARE**

[{If currently attending primary institution} Does {else} Did] [primary institution] have an emergency aid program?

1 = Yes

0 = No

-1 = Don't know

**Help Text:** Emergency aid can be short-term loans or grants designed to help students remain in school when the completion of their college education is threatened by financial circumstances out of their control.

## **B22CEAIDAPPLY**

[If before July 1, 2021]

Between July 1, 2020 and today, [{if currently attending primary institution} have you applied {else} did you apply] for emergency aid from [primary institution]?

### [else]

Between July 1, 2020 and June 30, 2021, did you apply for emergency aid from [primary institution]?

1 = Yes

0 = No

**Help Text:** Please indicate if you have applied for emergency aid at any time in the 2020-2021 academic year. Emergency aid can be short-term loans or grants designed to help students remain in school when the completion of their college education is threatened by financial circumstances out of their control.

#### **B22CEAIDRCV**

[If before July 1, 2021]

Between July 1, 2020 and today, [{if currently attending primary institution} have you received {else} did you receive] emergency aid from [primary institution]?

[else]

Between July 1, 2020 and June 30, 2021, did you receive emergency aid from [primary institution]?

1 = Yes

0 = No

2 = Applied, but have not yet received aid

**Help Text:** Please indicate if you have received emergency aid at any time in the 2020-2021 academic year.

Emergency aid can be short-term loans or grants designed to help students remain in school when the completion of their college education is threatened by financial circumstances out of their control.

### **B22CEAIDFINASST**

Was the emergency aid you received from [primary institution] some form of monetary aid (e.g., a loan, a grant, etc.)?

1 = Yes

0 = No

**Help Text:** Please indicate if the emergency aid you received in the 2020-2021 academic year was some form of monetary aid. Emergency aid can be short-term loans or grants designed to help students remain in school when the completion of their college education is threatened by financial circumstances out of their control.

#### **B22CEAIDLN**

Was the emergency aid you received from [primary institution] a loan, grant, or something else? (A loan is borrowed money that will need to be paid back. Financial assistance from a grant does not need to be paid back.)

A loan

A grant

Something else

Please specify

**Help Text:** Please indicate if the emergency aid you received in the 2020-2021 academic year was a loan, grant, or something else. Emergency aid can be short-term loans or grants designed to help students remain in school when the completion of their college education is threatened by financial circumstances out of their control.

# Select all that apply:

If some, or all of the emergency aid is borrowed money that will need to be paid back, please select A loan.

If some, or all of the emergency aid is from a grant that does not need to be paid back, please select A grant.

If some, or all of the emergency aid is some other form of aid, please select Something else and provide details in the textbox.

## **B22CEAIDPAY**

Did you use your emergency aid to pay for any of the following expenses?

Medical expenses

Transportation

Housing or utility bills

Food

Tuition and fees for [primary institution]

Technology

Other

Please specify

**Help Text:** Please indicate how you used the emergency aid you received in the 2020-2021 academic year. Select all that apply. Emergency aid can be short-term loans or grants designed to help students remain in school when the completion of their college education is threatened by financial circumstances out of their control.

#### **B22DINTRO**

Now we are interested in collecting information about any jobs for pay you [{if before July 1, 2021} have] held between July 1, 2020 and [{if before July 1, 2021} today {else} June 30, 2021], even if you held them during breaks or when you weren't taking classes. When thinking about paid employment, please include any self-employment [{if B22CWRKSTDY = 1} , work-study jobs,] and paid internships.

**Help Text:** This is an informational screen only. Click the Next button.

## **B22DANYJOB (REINTERVIEW)**

[{If before July 1, 2021} Have you worked {else} Did you work] for pay at any time between July 1, 2020 and [{if before July 1, 2021} today {else} June 30, 2021]?

1 = Yes

0 = No

**Help Text:** Indicate whether you have held any paid jobs at any time between July 1, 2020 and June 30, 2021. If you started a job before July 1, 2020 and continued to work there after July 1, 2020, please answer Yes. Please consider any jobs for pay, including full-time and part-time employment, self-employment, work-study jobs, and paid internships. Do not report any employers where you have only applied for work or any employer where you have not accepted a paid position. Federal work-study jobs are offered to undergraduate students with financial need, allowing them to work part-time to earn money to help pay their education expenses. Students must file a FAFSA (Free Application for Federal Student Aid) in order to be

considered for the Federal Work-Study (FWS) program. Work-study jobs are often located on the campus of a student's school and may or may not be related to a student's course of study. An internship is any formal or informal program that provides on-the-job-experience for beginners in an occupation or profession. Many work in internships in order to learn new skills or to gain job experience. Consider only paid internships when answering this question. Generally, you are self-employed if you are the sole proprietor of a trade or business, a member of a partnership in a trade or business, or otherwise in business for yourself. You are considered an independent contractor if your work is not controlled by an employer.

#### **B22DEMPPKLST01**

[{If iteration = 1} Last time we contacted you, you provided us with the [{if 1 employer on picklist} name of the employer {else} names of the employers] you had during the 2019-2020 academic year (July 1, 2019 – June 30, 2020.]

[{If before July 1, 2021} Have you continued {else} Did you continue] to work for [{if 1 employer on picklist} this employer {else} any of these employers] at any time between July 1, 2020 and [{if before July 1, 2021} today {else} June 30, 2021]?

- $1 = [base-year\ employer\ 1]$
- 2 = [base-year employer 2]
- 3 = [base-year employer 3]
- 4 = [base-year employer 4]
- 5 = [base-year employer 5]
- 6 = [base-year employer 6]
- 7 = [base-year employer 7]
- 8 = [base-year employer 8]
- 9 = [base-year employer 9]
- 10 = [base-year employer 10]
- 99 = None of these employers

**Help Text:** When answering this question, only consider employment between July 1, 2020 and June 30, 2021.

#### **B22DEMPLOY01**

[If iteration = 1 and before July 1, 2021] What is the name of your current or most recent employer?

(If you had more than one employer at the same time, report only one of them now. Names of any other employers will be collected later.)

[else if iteration = 1 and on or after July 1, 2021]

What is the name of the last employer you worked for between July 1, 2020 and June 30, 2021?

(If you had more than one employer at the same time, report only one of them now. Names of any other employers will be collected later.)

## [else]

What is the name of another employer you worked for [{if before July 1, 2021} between July 1, 2020 and today {else} between July 1, 2020 and June 30, 2021]?

\_\_\_\_\_ (employer name)
□ Check here to indicate self-employment

**Help Text:** Your employer is the entity that issues your paychecks. If you worked through a temporary agency, your employer would be the temporary agency, not the company you were assigned to. If you worked for a public school, your employer would be the school district issuing your paycheck, not the specific school in which you worked.

Count any self-employment or formal independent contractor work during this time as one employer. Generally, you are self-employed if you: are the sole proprietor of a trade or business; are a member of a partnership in a trade or business; or otherwise in business for yourself. You are considered an independent contractor if your work is not controlled by an employer.

If you were self-employed at a business with a name, please select the checkbox for self-employment and provide an employer name. If you were independently self-employed and not associated with a specific employer (for example, a babysitter), only select the Check here to indicate self-employment checkbox.

### **B22DWRKMON01**

Between July 1, 2020 and June 30, 2021, in which months [{if before July 1, 2021} have you worked, or will you work, {else} did you work] for [{if B22DEMPNAM01 ne missing} [B22DEMPNAM01] {else if B22DEMPSLF01 = 1} yourself {else} this employer]?

([{If USERMODE = WEB} Selected months will be shaded dark gray.] If you [{if before July 1, 2021} have worked, or will work, {else} worked] for [{if B22DEMPNAM01 ne missing} [B22DEMPNAM01] {else if B22DEMPSLF01 = 1} yourself {else} this employer] only a portion of any month, please include that month.)

July 2020 - June 2021

**Help Text:** Select all months that you worked for this employer between July 1, 2020 and June 30, 2021, not just the beginning and ending months. If you worked any portion of a month for this employer, select that month. Any month that has been selected will be shaded dark gray. Months that are not selected will remain light gray. To unselect a month, check the button once again.

#### **B22DEMPCUR01**

Are you currently [{if B22DEMPNAM01 ne missing} working for [B22DEMPNAM01] {else if B22DEMPSLF01 = 1} self-employed {else} working for this employer]?

1 = Yes

0 = No

**Help Text:** Indicate whether you are currently working for this employer.

### **B22DEARN01**

[If B22DEMPCUR01 = 1]

How much do you currently make [{if B22DEMPNAM01 ne missing} working for [B22DEMPNAM01] {else if B22DEMPSLF01 = 1} in your self-employment  $\{else\}$  working for this employer]? Include any bonuses, tips, or commissions in your total earnings amount.

# [else]

How much did you make when you [{if B22DEMPNAM01 ne missing} last worked for [B22DEMPNAM01] {else if B22DEMPSLF01 = 1} were last self-employed {else} last worked for this employer]?Include any bonuses, tips, or commissions in your total earnings amount.

→\_\_\_\_\_ 1 = Per hour

2 = Per month

3 = Per year

**Help Text:** Indicate how much you make or made working for this employer. Indicate the unit of time that corresponds to the amount of earnings that you reported. If you are unsure, provide your best guess.

## **B22DWRKENR01**

[If B22DEMPCUR01 = 1]

Between July 1, 2020 and today, have you regularly worked for [{if B22DEMPNAM01 ne missing} [B22DEMPNAM01] {else if B22DEMPSLF01 = 1} yourself {else} this employer] during weeks in which you were also attending school?

## [else]

[{If before July 1, 2021} Since July 1, 2020 {else} Between July 1, 2020 and June 30, 2021], did you regularly work for [{if B22DEMPNAM01 ne missing}

[B22DEMPNAM01] {else if B22DEMPSLF01 = 1} yourself {else} this employer] during weeks in which you were also attending school?

1 = Yes

0 = No

**Help Text:** Indicate whether you worked for this employer during weeks in which you also attended school between July 1, 2020 and June 30, 2021.

#### **B22DWRKSTD01**

[{If B22DEMPCUR01 = 1} Is {else} Was] your employment with [{if B22DEMPNAM01 ne missing} [B22DEMPNAM01] {else} this employer] a work-study job?

1 = Yes

0 = No

**Help Text:** Indicate whether your work with this employer is or was a workstudy job.

Work-study jobs are offered to undergraduate students with financial need, allowing them to work part-time to earn money to help pay their education expenses. Students must file a FAFSA (Free Application for Federal Student Aid) in order to be considered for the Federal Work-Study (FWS) program. Work-study jobs are often located on the campus of a student's school and may or may not be related to a student's course of study.

#### **B22DONOFF01**

[{If B22DEMPCUR01 = 1} Is {else} Was] this job on or off the campus of your school?

1 = On campus

2 = Off campus

## **Help Text:**

On campus refers to any job located physically within the boundaries of the official campus of your school.

Off campus refers to any job located physically outside the boundaries of the official campus of your school.

#### **B22DWKHREN01**

[If B22DEMPCUR01 = 1]

Between July 1, 2020 and today, how many hours per week have you usually worked for [{if B22DEMPNAM01 ne missing} [B22DEMPNAM01] {else if B22DEMPSLF01 = 1} yourself {else} this employer] while you were attending school?

## [else]

[{If before July 1, 2021} Since July 1, 2020 {else} Between July 1, 2020 and June 30, 2021], how many hours per week did you work for [{if

B22DEMPNAM01 ne missing} [B22DEMPNAM01] {else if B22DEMPSLF01 = 1} yourself {else} this employer] while you were attending school? hours per week

**Help Text:** Indicate the average number of hours worked per week at this employer while you were attending school between July 1, 2020 and June 30, 2021. If you are unsure, provide your best guess.

#### **B22DWRKNEN01**

[If B22DWRKENR01 = 1]

[{If B22DEMPCUR01 = 1} Between July 1, 2020 and today, have you also regularly worked {else if before July 1, 2021} Since July 1, 2020, did you also regularly work {else} Between July 1, 2020 and June 30, 2021, did you also regularly work] for [{if B22DEMPNAM01 ne missing} [B22DEMPNAM01] {else if B22DEMPSLF01 = 1} yourself {else} this employer] during weeks in which you were not attending school?

## [else]

[{If B22DEMPCUR01 = 1} Between July 1, 2020 and today, have you regularly worked {else if before July 1, 2021} Since July 1, 2020, did you regularly work {else} Between July 1, 2020 and June 30, 2021, did you regularly work] for [{if B22DEMPNAM01 ne missing} [B22DEMPNAM01] {else if B22DEMPSLF01 = 1} yourself {else} this employer] during weeks in which you were not attending school?

1 = Yes

0 = No

**Help Text:** Indicate whether you worked for this employer during weeks in which you were not also attending school between July 1, 2020 and June 30, 2021. If you worked for this employer only while attending school as either a full-time or part-time student, answer No.

### **B22DWKHRS01**

[If B22DEMPCUR01 = 1]

Between June 1, 2020 and today, how many hours per week have you usually worked for [{if B22DEMPSLF01 = 1} yourself {else if B22DEMPNAM01 ne missing} [B22DEMPNAM01] {else} this employer] [{if B22DWRKNEN01 = 1} during weeks in which you were not attending school]?

## [else]

[{If before July 1, 2021} Since July 1, 2020 {else} Between July 1, 2020 and June 30, 2021], how many hours per week did you usually work for [{if B22DEMPSLF01 = 1} yourself {else if B22DEMPNAM01 ne missing} [B22DEMPNAM01] {else} this employer] [{if B22DWRKNEN01 = 1} during weeks in which you were not attending school]?

hours per week

**Help Text:** Indicate the average number of hours worked per week at this employer while not attending school between July 1, 2020 and June 30, 2021. If you are unsure, provide your best guess.

## B22DOTHEMP01

[{If before July 1, 2021} Have you worked {else} Did you work] for pay for any other employers at any time [{if before July 1, 2021} between July 1, 2020 and today? {else} between July 1, 2020 and June 30, 2021?]

(Answer "Yes" for any self-employment [{if B22CWRKSTDY = 1}, work-study jobs,] or paid internships.)

- 1 = Yes, have other employers
- 0 = No other employers

**Help Text:** If you have had any additional paid jobs, including if you have been self-employed, or held work-study jobs or paid internships, answer Yes. If you started a job before July 1, 2020 and continued to work there after July 1, 2020, please answer Yes. If you have not worked at any additional employers or if all work was unpaid, such as unpaid internships, answer No. Do not report any employers where you have only applied for work or any employer where you have not accepted a paid position.

#### **B22DENRWORK**

[If currently attending any institution and currently employed] Do you consider yourself to be primarily. . .

## [else]

When you were last attending school and working, did you consider yourself to be primarily. . .

- 1 = [If currently attending any institution and currently employed] A student who works [else] A student who worked
- 2 = An employee who decided to enroll in school

**Help Text:** An example of a student who works would be someone who considers school to be his or her primary focus, but who also holds a job to earn additional money or for the work experience.

An example of an employee who decided to enroll in school is someone who considers his or her primary focus to be work but is attending school to further his or her career or for personal betterment.

Please try to choose the answer that most closely reflects your primary focus for working while enrolled in school.

#### **B22DREFPKLST**

[If USERMODE = WEB]

The next few questions will focus on your experiences specifically with one employer. Please choose the employer you consider to be your main employer between July 1, 2020 and [{if before July 1, 2021} today {else} June 30, 2021].

## [else]

The next few questions will focus on your experiences specifically with one employer. Which of the following employers do you consider to be your main employer between July 1, 2020 and [{if before July 1, 2021} today {else} June 30, 2021]?

- 1 = [employer from iteration 1]
- 2 = [employer from iteration 2]
- 3 = [employer from iteration 3]
- 4 = [employer from iteration 4]
- 5 = [employer from iteration 5]
- 6 = [employer from iteration 6]
- 7 = [employer from iteration 7]
- 8 = [employer from iteration 8]
- 9 = [employer from iteration 9]
- 10 = [employer from iteration 10]
- 99 = None of these employers

**Help Text:** The list contains all of the employers that you indicated you worked for at some time between July 1, 2020 and June 30, 2021. Select the employer that you consider to be your main employer. Only select None of these employers if you are unable to identify any of these employers as your main employer.

### **B22DREFPKLTDB**

[If self-employed reference employer, no name]
Why do you consider your self-employment to be your main employment?

## [else]

Why do you consider [reference employer] to be your main employer?

[If self-employed reference employer, no name] I am currently selfemployed or most recently self-employed [else if reference employer =
 'this employer'] This employer is my current or most recent employer
 [else] [reference employer] is my current or most recent employer
 [If self-employed reference employer, no name] I have been selfemployed the longest [else] I have been employed with [reference
employer] the longest

[If self-employed reference employer, no name] My self-employment [{if currently employed at reference employer} is {else} was] related to my degree or certificate program [else] My job with [reference

employer] [{if currently employed at reference employer} is {else} was] related to my degree or certificate program

[If self-employed reference employer, no name] My self-employment [{if currently employed at reference employer} is {else} was] related to my career goals [else] My job with [reference employer]

[{if currently employed at reference employer} is {else} was] related to my career goals

[If self-employed reference employer, no name] I [{if currently employed at reference employer} work {else} worked] the most hours working for myself [else] I [{if currently employed at reference employer} work {else} worked] the most hours at [reference employer]

[If self-employed reference employer, no name] I [{if currently employed at reference employer} make {else} made] the most money working for myself [else] I [{if currently employed at reference employer} make {else} made] the most money working at [reference employer]

Some other reason

Please specify

**Help Text:** Please select the reason(s) you consider this employer to be your main employer.

## **B22DREFPKLTDB2**

[If self-employed reference employer, no name]

Which of the following is the most important reason you consider your selfemployment to be your main employment?

# [else]

Which of the following is the most important reason you consider [reference employer] to be your main employer?

- 1 = [If self-employed reference employer, no name] I am currently selfemployed or most recently self-employed [else if reference employer = 'this employer] This employer is my current or most recent employer [else] [reference employer] is my current or most recent employer
- 2 = [If self-employed reference employer, no name] I have been selfemployed the longest [else] I have been employed with [reference employer] the longest
- 3 = [If self-employed reference employer, no name] My selfemployment [{if currently employed at reference employer} is {else} was] related to my degree or certificate program [else] My job with [reference employer] [{if currently employed at reference employer} is {else} was] related to my degree or certificate program
- 4 = [If self-employed reference employer, no name] My selfemployment [{if currently employed at reference employer} is {else}

was] related to my career goals [else] My job with [reference employer] [{if currently employed at reference employer} is {else} was] related to my career goals

5 = [If self-employed reference employer, no name] I [{if currently employed at reference employer} work {else} worked] the most hours working for myself [else] I [{if currently employed at reference employer} work {else} worked] the most hours at [reference employer]

6 = [If self-employed reference employer, no name] I [{if currently employed at reference employer} make {else} made] the most money working for myself [else] I [{if currently employed at reference employer} make {else} made] the most money working at [reference employer]

7 =Some other reason

**Help Text:** Please select the most important reason you consider this employer to be your main employer.

#### **B22DOCC**

[If currently employed at reference employer]

[{If reported 1 employer} Next, [{if USERMODE = CATI} I {else} we] have some questions that will focus on your [{if self-employed reference employer, no name} self-employment {else} employment with [reference employer]].]

What is your current job title [{if self-employed reference employer, no name} for your self-employment {else} with [reference employer]]?

(Please provide your job title in the textbox. If you are unable to find a match in the results, please select the "Job title not listed" option located at the bottom of the listed results.)

## [else]

[{If reported 1 employer} Next, [{if USERMODE = CATI} I {else} we] have some questions that will focus on your [{if self-employed reference employer, no name} self-employment {else} employment with [reference employer]].]

What was your most recent job title [{if self-employed reference employer, no name} for your self-employment {else} with [reference employer]?

(Please provide your job title in the textbox. If you are unable to find a match in the results, please select the "Job title not listed" option located at the bottom of the listed results.)

(job	title)	

**Help Text:** To search for the job title, start typing in the job title; a list of job titles matching your entry will be displayed. From the responses displayed, select the title that most closely matches your entry and click Next. If you can't find the job title from among the responses returned, click Job title not listed and select a job title from the additional options that appear in the dropdowns.

### **B22DJBDUTY**

[If currently employed at reference employer]

What are your current job duties [{if self-employed reference employer, no name} for your self-employment {else} with [reference employer]]?

## [else]

What were your most recent job duties [{if self-employed reference employer, no name} for your self-employment {else} with [reference employer]?

\_\_\_\_\_ (job duties)

**Help Text:** In the textbox, enter words or phrases describing the primary tasks you perform and the responsibilities for your job. For example, the job duties of a registered nurse may include "care for patients and maintain medical records."

### **B22DEMPBEN**

[If currently employed at reference employer]

In [job title fill] with [reference employer], are you currently eligible to receive. . .

## [else]

[{If on or after July 1, 2021} Before July 1, 2021, when {else} When] you last worked in [job title fill] with [reference employer], were you eligible to receive. . .

Health insurance

1 = Yes

0 = No

Life insurance

1 = Yes

0 = No

Retirement or other financial benefits, such as a 401(k)/403(b)

1 = Yes

0 = No

**Help Text:** Benefits are a type of non-monetary employee compensation provided in addition to salary. Select Yes for each benefit your employer offered to you, regardless of whether or not you used the benefit.

Health insurance pays all or part of the costs for your medical, dental, vision, or other health care. It may be either completely employer-paid, or offered at a reduced rate as an employee-paid benefit.

Life insurance provides a predetermined amount of money to the family member or other person you have identified to receive the support in case of death. It may be either completely employer-paid, or offered at a reduced rate as an employee-paid benefit.

Retirement benefits are funds that you, your employer, or both, can set aside to invest while you are working. In defined benefit plans (sometimes called pension plans), at the time of retirement, employees are provided a set amount based on salary or years of service. In defined contribution plans like a 401(k)/403(b), both employee and employer contribute specific amounts but the benefit available upon retirement is tied to investment earnings.

### **B22DHVLIC**

Next, [{if USERMODE = CATI} I'd {else} we'd] like to ask about professional certifications or industry licenses. A professional certification or license shows you are qualified to perform a specific job and includes things like Licensed Realtor, Certified Medical Assistant, Certified Construction Manager, or an IT certification. Do you have a currently active professional certification or a state or industry license?

(Do not include business licenses such as a liquor license or vending license.)

1 = Yes

0 = No

**Help Text:** Indicate whether you have a professional certification or license of any kind, including those not specifically mentioned in the question.

When answering this question, do not consider if your professional certification or license is related to or required by your current or most recent job.

#### **B22DLICREL**

[If currently employed at reference employer] Is this certification or license required for [job title fill]?

## [else]

Was this certification or license required for [job title fill] [{if on or after July 1, 2021} between July 1, 2020 and June 30, 2021]?

1 = Yes

0 = No

**Help Text:** Indicate whether your certification or license is required for the job specified in the question.

### **B22DOCCTIMGT**

[{If B22DHVLIC ne 1} Now we have some questions that focus on [job title fill].

[If currently employed at reference employer]

Have you worked in [job title fill], or in any similar jobs for a year or more, even if they were not [{if self-employed reference employer, no name} self-employment {else} with [reference employer]]?

## [else]

[{If before July 1, 2021} Did {else} Before July 1, 2021, did] you work in [job title fill], or in any similar jobs for a year or more, even if they were not [{if self-employed reference employer, no name} self-employment {else} with [reference employer]]?

1 = Yes

0 = No

**Help Text:** Indicate whether you worked in this type of job for a total time of a year or more, including separate jobs, or non-consecutive employment.

### **B22DOCCTIM**

[If currently employed at reference employer]

How many years have you worked in [job title fill], or in any similar jobs for a year or more, even if they were not [{if self-employed reference employer, no name} self-employment {else} with [reference employer]]?

## [else]

[{If before July 1, 2021} How {else} Before July 1, 2021, how] many years did you work in [job title fill], or in any similar jobs for a year or more, even if they were not [{if self-employed reference employer, no name} self-employment {else} with [reference employer]]?

\_\_\_\_ year(s)

**Help Text:** Indicate about how many years total you have worked in this type of job, including separate jobs, or non-consecutive employment. If you are unsure, provide your best guess.

#### **B22DRELMAJ**

[{If currently employed at reference employer} Is {else} Was] [job title fill] related to what you studied in college?

1 = Yes

0 = No

**Help Text:** Indicate whether the job specified in the question was related to what you studied in college. By college we mean a college, university or

trade school. A trade school offers instruction in skilled trades. It is not a high school.

Your job may be related to what you studied in college if it requires skills related to your primary coursework, or if it is similar in content to your primary coursework.

#### **B22DSTRTCR**

[{If currently employed at reference employer} Is {else} Was] [job title fill] related to the kind of work you want to do in the future?

1 = Yes

0 = No

**Help Text:** Indicate whether the job specified in the question is related to the type of work you would like to do in the future, whether you are currently working in this job or not.

### **B22DACTLKWRK**

Between July 1, 2020 and [{if before July 1, 2021} today {else} June 30, 2021], were there times when you were actively looking for work?

(Actively looking for work includes activities such as sending out résumés or filling out job applications, placing or responding to job advertisements, contacting employers or employment agencies, and going on job interviews.)

1 = Yes

0 = No

**Help Text:** Indicate whether you have looked for a job at any time between July 1, 2020 and June 30, 2021.

Actively looking for work includes activities such as sending out résumés or filling out job applications, placing or responding to job advertisements, contacting employers or employment agencies, and going on job interviews.

### **B22DLKWRK**

Between July 1, 2020 and [{if before July 1, 2021} today {else} June 30, 2021], in which months were you not working and actively looking for a job?

([{If USERMODE = WEB} Selected months will be shaded dark gray.] If you [{if before July 1, 2021} have] looked for work for a portion of any month, please include that month.)

July 2020 - June 2021

**Help Text:** Select all months in which you were not working and actively looking for work between July 1, 2020 and June 30, 2021, not just the beginning and ending months.

If you were not working for part of a month, and looking for work while you

were not working, include that month.

Do not indicate any months when you were working, but looking for a different job.

Actively looking for work includes activities such as sending out résumés or filling out job applications, placing or responding to job advertisements, contacting employers or employment agencies, and going on job interviews.

### **B22DWRKPAY**

Now [{if USERMODE = CATI} I {else} we] have some questions about what you might have done if you had not been in school at all this year. If you had not attended college at all in the 2020-2021 academic year, which of the following would you most likely have done?

- 1 = Work for pay
- 2 = Work, but not be paid
- 3 = Not work (for any reason)
- 4 = Enter the military

Help Text: Volunteer activities are classified under Work, but not be paid.

If you would have done some work for pay and some unpaid work, select Work for pay.

### **B22DALTPAY**

[If B22DWRKPAY = 4]

How much do you think you would have earned if you had entered the military instead of attending college in the 2020-2021 academic year?

## [else]

How much do you think you would have earned from working if you had not attended college in the 2020-2021 academic year?

\$\_\_\_\_\_ per year

**Help Text:** Provide the yearly salary you think you would have earned if you had not attended college at all in the 2020-2021 academic year (July 1, 2020 – June 30, 2021). Provide the amount before taxes are taken out (your gross earnings). In your answer you can include any tips or bonuses you think you would have received. If you are unsure of the amount you would have earned, provide your best guess.

## **B22DEDBENFTS (REINTERVIEW)**

When thinking about a job now or in the future, salary may be only one part of why you choose that job. Compared to the salary, how important is each of the following to you?

Helping others as part of your job

1 = Less important than salary

- 2 = As important as salary
- 3 = More important than salary

Being seen as an expert in your field

- 1 = Less important than salary
- 2 = As important as salary
- 3 = More important than salary

Making your own decisions about how to get your work done

- 1 = Less important than salary
- 2 = As important as salary
- 3 = More important than salary

Balancing work and leisure time

- 1 = Less important than salary
- 2 = As important as salary
- 3 = More important than salary

Balancing work and family

- 1 = Less important than salary
- 2 = As important as salary
- 3 = More important than salary

**Help Text:** For each item listed, indicate how important you think each one is compared to salary when choosing a job.

Leisure means doing things that you think are fun or relaxing, either with friends or on your own.

#### **B22EINCINTRO**

The next set of questions will help us to better understand how the financial circumstances of students may affect their ability to attend college.

**Help Text:** This is an informational screen only. Click the Next button.

# **B22EINCOM (REINTERVIEW)**

[If USERMODE = CATI]

Which of the following categories best describes your income for calendar year 2020, prior to taxes and deductions?

(Calendar year 2020 includes January 1, 2020 through December 31, 2020. Include all income you paid taxes on, including work, investment income, or alimony. [{If B22AMARR = 2} Do not include your spouse's income, {else} Do not include] any grants or loans you may have used to pay for school, or any money given to you by your family.)

## [else]

What was your income for calendar year 2020, prior to taxes and deductions?

(Calendar year 2020 includes January 1, 2020 through December 31, 2020. Include all income you paid taxes on, including work, investment income, or alimony. [{If B22AMARR = 2} Do not include your spouse's income, {else} Do not include] any grants or loans you may have used to pay for school, or any money given to you by your family.)

```
1 = No income
```

2 = Less than \$1,000

3 = \$1,000 - \$2,499

4 = \$2,500 - \$4,999

5 = \$5,000 - \$9,999

6 = \$10.000 - \$14.999

7 = \$15,000 - \$19,999

8 = \$20,000 - \$29,999

9 = \$30,000 - \$49,999

10 = \$50,000 and above

-1 = Don't know

**Help Text:** Estimate your gross income from the entire 2020 calendar year (January 1, 2020 — December 31, 2020). Do not include any income earned during 2021. Your gross income is the full amount before taxes, Social Security, and other deductions are taken out.

Include wages from off-campus jobs, on-campus jobs, work-study jobs, assistantships, fellowships, traineeships, summer jobs, or any other source. Also include income received from a trust fund.

Do not include scholarships, grants or loans, or any money given to you by your family.

If you are unsure what your income in 2020 was, provide your best guess.

## **B22EINCSP**

[If USERMODE = CATI]

Which of the following categories best describes your spouse's income for calendar year 2020, prior to taxes and deductions?

(Calendar year 2020 includes January 1, 2020 through December 31, 2020. Include all income your spouse paid taxes on. Do not include any grants or loans your spouse may have used to pay for school, or any money given to your spouse by family.)

#### [else]

What was your spouse's income for calendar year 2020, prior to taxes and deductions?

(Calendar year 2020 includes January 1, 2020 through December 31, 2020. Include all income your spouse paid taxes on. Do not include any grants or loans your spouse may have used to pay for school, or any money given to your spouse by family.)

```
1 = No income
```

2 = Less than \$1,000

3 = \$1,000 - \$2,499

4 = \$2,500 - \$4,999

5 = \$5.000 - \$9.999

6 = \$10,000 - \$14,999

7 = \$15,000 - \$19,999

8 = \$20,000 - \$29,999

9 = \$30,000 - \$49,999

10 = \$50,000 and above

-1 = Don't know

☐ Check here if you were not married to your spouse in 2020

**Help Text:** Estimate your spouse's gross income from the entire 2020 calendar year (January 1, 2020 — December 31, 2020). Do not include any income earned during 2021. Gross income is the full amount before taxes, Social Security, and other deductions are taken out.

Include wages from any work-study jobs, assistantships, fellowships, traineeships or any other source of income for your spouse. Also include income received from a trust fund.

Do not include scholarships, grants or loans, or any money given to your spouse by family.

If you are unsure what your spouse's income in 2020 was, provide your best guess.

## **B22EDEPS (REINTERVIEW)**

Do you [{if before July 1, 2021} now have, or will you have, {else} have] children who [{if before July 1, 2021} will receive {else} received] more than half of their support from you between July 1, 2020 and June 30, 2021?

1 = Yes

0 = No

**Help Text:** Answer Yes if you have a child or children who received more than half of their financial support from you during the 2020-2021 academic year (July 1, 2020 — June 30, 2021), even if these children did not live with you. Foster children are not considered dependents for this question.

## **B22EDEP2 (REINTERVIEW)**

How many children [{if before July 1, 2021} receive, or will receive, {else} received] more than half of their support from you between July 1, 2020 and June 30, 2021?

child(ren)

**Help Text:** Indicate the number of children who received more than half of their financial support from you in the 2020-2021 academic year (July 1, 2020 — June 30, 2021), even if these children did not live with you. Foster children are not considered dependents for this question.

## **B22EOTDEPS**

[If B22AMARR ne 2 and (B22EDEPS ne 1 or B22EDEP2 lt 1)]
[{If before July 1, 2021} Does {else} Did] anyone else live with you who [{if before July 1, 2021} receives, or will receive, {else} received] more than half their support from you between July 1, 2020 and June 30, 2021?

## [else]

Do you have dependents [other than your spouse or dependent children] who live with you and [{if before July 1, 2021} receive, or will receive, {else} received] more than half of their support from you between July 1, 2020 and June 30, 2021?

1 = Yes

0 = No

**Help Text:** Indicate whether you provided more than half the financial support for anybody other than a spouse or children in the 2020-2021 academic year (July 1, 2020 — June 30, 2021), who lived in your household.

Examples of other dependents might include parents, grandparents, other relatives, or anybody else for whom you provided more than half their financial support. Foster children are not considered dependents for this question.

Do not include yourself, a spouse, or any children as other dependents in this question.

#### **B22EOTDEPS2**

[If B22AMARR ne 2 and (B22EDEPS ne 1 and B22EDEP2 lt 1)] How many others [{if before July 1, 2021} live {else} lived] with you and [{if before July 1, 2021} receive, or will receive, {else} received] more than half of their support from you between July 1, 2020 and June 30, 2021?

## [else]

Other than your [spouse or dependent children], how many others [{if before July 1, 2021} live {else} lived] with you and [{if before July 1, 2021} receive,

or will receive, {else} received] more than half of their support from you between July 1, 2020 and June 30, 2021?

other(s)

**Help Text:** Indicate how many other dependents who lived in your household received more than half their financial support from you in the 2020-2021 academic year (July 1, 2020 — June 30, 2021).

Examples of other dependents might include parents, grandparents, other relatives, or anybody else for whom you provided more than half their financial support. Foster children are not considered dependents for this question.

Do not count yourself, a spouse, or any children as other dependents in this question.

### **B22EKIDCOL**

[If before July 1, 2021]

Of your [number of dependents] [{if B22EOTDEPS = 1 and B22EOTDEPS2 > 0} dependents {else} dependent children] how many have attended, or will attend, a college university or trade school in the 2020-2021 academic year (July 1, 2020 — June 30, 2021)?

Only include [{if B22EOTDEPS = 1 and B22EOTDEPS2 > 0} dependents {else} dependent children] who have attended, or will attend, at least half-time in 2020-2021, a program that leads to a college degree or certificate.

## [else]

Of your [number of dependents] [{if B22EOTDEPS = 1 and B22EOTDEPS2 > 0} dependents {else} dependent children] how many attended a college, university, or trade school in the 2020-2021 academic year (July 1, 2020 — June 30, 2021)?

Only include [{if B22EOTDEPS = 1 and B22EOTDEPS2 > 0} dependents {else} dependent children] who attended at least half-time in 2020-2021, a program that leads to a college degree or certificate.

dependent(s)

**Help Text:** Indicate how many of your dependents attended a college, university or trade school in the 2020-2021 academic year (July 1, 2020 — June 30, 2021).

Dependents include your children, who need not live with you, and others who live in your household who receive more than half of their financial support from you. Foster children are not considered dependent children for this question.

#### **B22EKIDCOL1**

[If before July 1, 2021]

Has your [{if B22EOTDEPS = 1 and B22EOTDEPS2 > 0} dependent {else} dependent child] attended, or will attend, a college university, or trade school in the 2020-2021 academic year (July 1, 2020 — June 30, 2021)?

Answer "Yes" if your [{if B22EOTDEPS = 1 and B22EOTDEPS2 > 0} dependent {else} dependent child] has attended, or will attend, at least half-time in 2020-2021, a program that leads to a college degree or certificate.

## [else]

Did your [{if B22EOTDEPS = 1 and B22EOTDEPS2 > 0} dependent {else} dependent child] attend a college, university, or trade school in the 2020-2021 academic year (July 1, 2020 — June 30, 2021)?

Answer "Yes" if your [{if B22EOTDEPS = 1 and B22EOTDEPS2 > 0} dependent {else} dependent child] attended at least half-time in 2020-2021, a program that leads to a college degree or certificate.

1 = Yes

0 = No

**Help Text:** Indicate if your dependent attended a college, university or trade school in the 2020-2021 academic year (July 1, 2020 — June 30, 2021).

Dependents include your children, who need not live with you, and others who live in your household who receive more than half of their financial support from you. Foster children are not considered dependent children for this question.

#### **B22EHHINTRO**

The next few questions will help us better understand the background of students' family and households.

**Help Text:** This is an informational screen only. Click the Next button.

# **B22EHHWHO (REINTERVIEW)**

Which of the following best describes your living situation when you turned 16 years old?

(If your parents [or guardians] lived in separate households when you turned 16, please answer this question about the parent [or guardian] with whom you lived most. If you did not live with one parent [or guardian] more than the other, answer about the parent [or guardian] who provided more financial support during this time.)

- 1 = Living with one parent (or guardian) (including stepparent or foster parent)
- 2 = Living with two parents (or guardians) (including stepparents or foster parents)
  - 3 = Not living with parents (or guardians)

**Help Text:** Please think about when you turned 16 years old when responding to this question. If you are unsure, please provide your best guess.

## **B22EPARST**

What is the current marital status of your parents (or guardians)?

If your parents are divorced, please answer this question about the marital status of the parent (or guardian) whom you lived with most during the past 12 months. (If you did not live with one parent more than the other, answer about the parent who provided more financial support during the last 12 months, or during the most recent year that you received support from a parent.)

- 1 = Married or remarried
- 2 = Single
- 3 = Divorced or separated
- 4 = Widowed
- 5 = Unmarried and both parents living together
- 6 = None of the above Both parents (or guardians) are deceased

**Help Text:** Indicate the option which best describes the current marital status of your parent(s) (or guardian[s]).

For example. . .

Select Married or remarried if your parents are married to each other, or if your parents are divorced, but the parent you lived with most is now remarried.

Select Single if your parents were never married. If your parents were never married and you do not live with both of them, select Single if the parent you lived with most is not married.

Select Divorced or separated if your parents are divorced, and the parent you lived with most has not remarried.

Select Widowed if your parents were married, and your surviving parent is not remarried.

#### **B22EPARNC**

[If B22EPARST in (1 5)]

What was your parents' (or guardians') combined income in calendar year 2020 (January 1, 2020 through December 31, 2020)?

[{If B22EPARST = 1} (If your parents are divorced and the parent you lived with more during the past 12 months is remarried, tell [{if USERMODE = CATI} me {else} us] about the combined income of that parent and the person he or she is married to.)]

## [else if B22EPARST = 2]

What was your parent's (or guardian's) income in calendar year 2020 (January 1, 2020 through December 31, 2020)?

(Tell [{if USERMODE = CATI} me {else} us] about the parent (or guardian) whom you lived with most during the past 12 months. If you did not live with one parent more than the other, answer about the parent who provided more financial support during the last 12 months, or during the most recent year that you received support from a parent.)

## [else if B22EPARST = 4]

What was your parent's (or guardian's) income in calendar year 2020 (January 1, 2020 through December 31, 2020)?

### [else]

In calendar year 2020 (January 1, 2020 through December 31, 2020), what was the income of the parent (or guardian) whom you lived with most in the past 12 months?

(If you did not live with one parent more than the other, answer about the parent who provided more financial support during the last 12 months, or during the most recent year that you received support from a parent.)

- 1 = Under \$30,000
- 2 = \$30.000 to \$59.999
- 3 = \$60,000 to \$89,999
- 4 = \$90,000 to \$119,999
- 5 = \$120,000 to \$149,999
- 6 = \$150,000 or more
- -1 = Don't know
  - ☐ Parents (or guardians) are deceased

**Help Text:** Estimate your parents' (or guardians') gross income from calendar year 2020 (January 1, 2020 — December 31, 2020) based on the ranges listed, even if your parents do not provide you with any financial

assistance for your education.

Do not include any income earned during 2021.

Gross income is the full amount before taxes, Social Security, and other deductions are taken out.

If you are unsure of the amount, make your best guess.

## **B22EPRHSD**

[If B22EPARST in (1 5) and currently attending any institution]
Not including yourself or your parents (or guardians), how many people (for example, brothers or sisters or grandparents) have your parents (or guardians) been supporting financially since July 1, 2020?

[{If B22EPARST = 1} (If your parents are divorced and the parent you lived with more during the past 12 months is remarried, tell us about the number of people that parent and the person he or she is married to, are supporting.)]

[else if B22EPARST in (1 5) and not currently attending any institution] Not including yourself or your parents (or guardians), how many people (for example, brothers or sisters or grandparents) did your parents (or guardians) support financially during the most recent term you attended school in the 2020-2021 school year?

[{If B22EPARST = 1} (If your parents are divorced and the parent you lived with more during the past 12 months is remarried, tell us about the number of people that parent and the person he or she is married to, are supporting.)]

[else if B22EPARST in (2 4) and currently attending any institution]

Not including yourself or your parent (or guardian), how many people (for example, brothers or sisters or grandparents) has your parent (or guardian) been supporting financially since July 1, 2020?

[{If B22EPARST = 2} (Tell us about the parent (or guardian) whom you lived with most during the past 12 months. If you did not live with one parent more than the other, answer about the parent who provided more financial support during the last 12 months, or during the most recent year that you received support from a parent.)]

[else if B22EPARST in (2 4) and not currently attending any institution] Not including yourself or your parent (or guardian), how many people (for example, brothers or sisters or grandparents) did your parent (or guardian) support financially during the most recent term you attended school in the 2020-2021 school year?

[{If B22EPARST = 2} (Tell us about the parent (or guardian) whom you lived with most during the past 12 months. If you did not live with one parent more than the other, answer about the parent who provided more financial support during the last 12 months, or during the most recent year that you received support from a parent.)]

[else if currently attending any institution]

Not including yourself or the parent (or guardian) whom you lived with most in the past 12 months, how many people (for example, brothers or sisters or grandparents) has this parent (or guardian) been supporting financially since July 1, 2020?

(If you did not live with one parent more than the other, answer about the parent who provided more financial support during the last 12 months, or during the most recent year that you received support from a parent.)

## [else]

Not including yourself or the parent (or guardian) whom you lived with most in the past 12 months, how many people (for example, brothers or sisters or grandparents) did this parent (or guardian) support financially during the most recent term you attended school in the 2020-2021 school year?

(If you did not live with one parent more than the other, answer about the parent who provided more financial support during the last 12 months, or during the most recent year that you received support from a parent.) other(s)

**Help Text:** Indicate the number of people your parents (or guardians) financially supported during the most recent term you attended school in the 2020-2021 school year (July 1, 2020 — June 30, 2021).

Include brothers and sisters, grandparents, or anybody else to whom your parents provided financial support. Do not include yourself or your parents in the total.

## **B22EDPNUM**

[If B22EPARST in (1 5) and currently attending any institution]
Not including yourself or your parents (or guardians), how many of the people financially supported by your parents (or guardians) have **attended a college, university, or trade school** since July 1, 2020?

Only include others in your parents' household if they will attend, at least half-time in 2020-2021, a program that leads to a college degree or certificate.

[else if B22EPARST in (1 5) and not currently attending any institution] Not including yourself or your parents (or guardians), how many of the people financially supported by your parents (or guardians) **attended a college, university, or trade school** during the most recent term you attended school in the 2020-2021 school year?

Only include others in your parents' household if they will attend, at least half-time in 2020-2021, a program that leads to a college degree or certificate.

[else if currently attending any institution]

Not including yourself or your parent (or guardian), how many of the people financially supported by your parent (or guardian) have **attended a college, university, or trade school** since July 1, 2020?

Only include others in your parent's household if they will attend, at least half-time in 2020-2021, a program that leads to a college degree or certificate.

# [else]

Not including yourself or your parent (or guardian), how many of the people financially supported by your parent (or guardian) **attended a college, university, or trade school** during the most recent term you attended school in the 2020-2021 school year?

Only include others in your parent's household if they will attend, at least half-time in 2020-2021, a program that leads to a college degree or certificate.

\_\_\_ other(s)

**Help Text:** Indicate the number of people supported financially by your parent(s) (or guardian[s]), who attended a college, university or trade school during the most recent term you attended school in the 2020-2021 school year (July 1, 2020 — June 30, 2021).

Do not include yourself or your parents (or guardians) in the total.

# **B22EREGSUPP (REINTERVIEW)**

Since July 1, 2020, have you regularly given any friends or family who do not live with you more than \$50 per month to help them out?

1 = Yes

0 = No

## **Help Text:**

Please indicate if you have regularly given anyone who does not live with you more than \$50 per month since the beginning of the 2020-2021 academic year.

Do not include one-time or occasional payment(s) made.

Do not include money used to pay back loan(s) given to you or any money used to pay for your own room/board.

### **B22EPARHELP**

[If currently attending any institution]

During the 2020-2021 academic year (July 1, 2020-June 30, 2021), have your parents (or guardians) helped you pay for any of your education or living expenses while you are enrolled in school?

(Tuition and fees or school books are examples of education expenses. Rent and food are examples of living expenses.)

## [else]

During the 2020-2021 academic year (July 1, 2020-June 30, 2021), did your parents (or guardians) help you pay for any of your education or living expenses while you were enrolled in school?

(Tuition and fees or school books are examples of education expenses. Rent and food are examples of living expenses.)

1 = Yes

0 = No

**Help Text:** Indicate whether your parents (or guardians) paid for any education or living expenses while you were enrolled in school in the 2020-2021 school year (July 1, 2020 — June 30, 2021).

Do not include any assistance from your other family members or a spouse.

#### **B22EPARRNG**

[If currently attending any institution]

Is the amount your parents (or guardians) will have contributed toward your education or living expenses in the 2020-2021 academic year. . .

# [else]

Was the amount your parents (or guardians) contributed toward your education or living expenses in the 2020-2021 academic year. . .

1 = \$5,000 or less

2 = More than \$5,000

**Help Text:** Indicate the amount your parents (or guardians) paid for any education or living expenses while you were enrolled in school in the 2020-2021 academic year (July 1, 2020 — June 30, 2021).

Do not include any assistance from your other family members or a spouse.

If you are not sure of the amount, provide your best guess.

Tuition and fees or school books are examples of education expenses. Rent and food are examples of living expenses.

## **B22EPARLOAMT**

[If currently attending any institution] Okay. Is this amount. . .

## [else]

Okay. Was this amount. . .

1 = Less than \$500

2 = \$500 - \$999

3 = \$1,000 - \$1,499

4 = \$1,500 - \$1,999

5 = \$2,000 - \$5,000

**Help Text:** Indicate the amount your parents (or guardians) paid for any education or living expenses while you were enrolled in school in the 2020-2021 academic year (July 1, 2020 — June 30, 2021).

If you are not sure of the amount, provide your best guess.

## **B22EPARHIAMT**

[If currently attending any institution] Okay. Is this amount. . .

# [else]

Okay. Was this amount. . .

1 = \$5,001 - \$9,999

2 = \$10,000 - \$14,999

3 = \$15,000 - \$19,999

4 = \$20,000 - \$24,999

5 = \$25,000 - \$49,999

6 = \$50,000 or more

**Help Text:** Indicate the amount your parents (or guardians) paid for any education or living expenses while you were enrolled in school in the 2020-2021 school year (July 1, 2020 — June 30, 2021).

If you are not sure of the amount, provide your best guess.

#### **B22EFAMHELP**

[If currently attending any institution]

During the 2020-2021 academic year (July 1, 2020 - June 30, 2021), have other family members or friends (not including [{if B22AMARR = 2} your spouse or] your parents or guardians) helped you pay for any of your education or living expenses while you are enrolled in school?

(Tuition and fees or school books are examples of education expenses. Rent and food are examples of living expenses.)

## [else]

In the 2020-2021 academic year (July 1, 2020 - June 30, 2021), did other family members or friends (not including [{if B22AMARR = 2} your spouse or] your parents or guardians) help you pay for any of your education or living expenses while you were enrolled in school?

(Tuition and fees or school books are examples of education expenses. Rent and food are examples of living expenses.)

1 = Yes

0 = No

**Help Text:** Indicate whether any family members or friends paid for any education or living expenses while you were enrolled in school in the 2020-2021 academic year (July 1, 2020 — June 30, 2021).

Do not include any assistance from your parents (or guardians) or a spouse.

## **B22EFAMRNG**

[If currently attending any institution]

Is the amount these family members or friends will have contributed toward your education or living expenses in the 2020-2021 academic year...

# [else]

Was the amount these family members contributed toward your education or living expenses in the 2020-2021 academic year. . .

1 = \$5,000 or less

2 = More than \$5.000

**Help Text:** Indicate the amount your other family members or friends paid for any education or living expenses while you were enrolled in school in the 2020-2021 academic year (July 1, 2020 — June 30, 2021).

Do not include any assistance from your parents (or guardians) or a spouse.

If you are not sure of the amount, provide your best guess.

Tuition and fees or school books are examples of education expenses. Rent and food are examples of living expenses.

## **B22EFAMLOAMT**

[If currently attending any institution] Okay. Is this amount. . .

## [else]

Okay. Was this amount. . .

- 1 = Less than \$500
- 2 = \$500 \$999
- 3 = \$1,000 \$1,499
- 4 = \$1,500 \$1,999
- 5 = \$2,000 \$5,000

**Help Text:** Indicate the amount your other family members or friends paid for any education or living expenses while you were enrolled in school in the 2020-2021 academic year (July 1, 2020 — June 30, 2021).

If you are not sure of the amount, provide your best guess.

#### **B22EFAMHIAMT**

[If currently attending any institution] Okay. Is this amount. . .

#### [else]

Okay. Was this amount. . .

- 1 = \$5,001 \$9,999
- 2 = \$10,000 \$14,999
- 3 = \$15,000 \$19,999
- 4 = \$20,000 \$24,999
- 5 = \$25,000 \$49,999
- 6 = \$50,000 or more

**Help Text:** Indicate the amount your other family members or friends paid for any education or living expenses while you were enrolled in school in the 2020-2021 academic year (July 1, 2020 — June 30, 2021).

If you are not sure of the amount, provide your best guess.

## **B22ENUMCRD (REINTERVIEW)**

Excluding debit or ATM cards, how many credit cards do you have in your own name that are billed to you?

(Only include credit cards for which you pay at least some of the amount owed.)

0 = None

1 = One

2 = More than one

**Help Text:** Credit cards allow cardholders to carry debt from month to month. Examples of credit cards are VISA, Mastercard, Discover, American Express, retail store credit cards, gas cards, etc.

## Do not include:

- Cards that have your name on them but the account has been issued to a parent, spouse, or other relative.
- Credit cards for which you pay none of the amount owed.
- Debit cards or ATM (Automatic Teller Machine) cards. Debit cards are tied directly to a checking or savings account so that the amount charged is taken directly out of the account.
- Company cards that are billed directly to a department within a business or organization.

If you are unsure, provide your best guess.

#### **B22ECARRYBAL**

[If B22ENUMCRD = 1]

Do you usually owe an amount that is carried over on your credit card from month to month?

## [else]

Do you usually owe an amount that is carried over on your credit cards from month to month?

1 = Yes

0 = No

**Help Text:** Usually owing an amount on your credit card(s) means that the total amount charged on your credit card(s) is not usually paid off in full each month.

## **B22ECRDBAL**

[If B22ENUMCRD = 1]

What was the total amount you owed on your credit card according to your last month's statement?



What was the total amount you owed on all your credit cards combined according to your last month's statements?

\$\_\_\_\_\_

**Help Text:** Based on your most recent statements, estimate the total amount that you owed on all credit cards in your name.

Credit cards allow cardholders to carry debt from month to month. Examples of credit cards are balances on VISA, Mastercard, Discover, American Express, retail store credit cards, gas cards, etc.

If you are unsure of the amount, provide your best guess.

Do not include the following amounts on. . .

- Cards that have your name on them but the account has been issued to a parent, spouse, or other relative.
- Credit cards for which you pay none of the amount owed.
- Debit cards or ATM (Automatic Teller Machine) cards. Debit cards are tied directly to a checking or savings account so that the amount charged is taken directly out of the account.
- Company cards that are billed directly to a department within a business or organization.

## **B22ECCPAYMT**

[If B22ENUMCRD = 1]

What was the total amount you paid toward your credit card statement last month?

## [else]

What was the total amount you paid toward all of your credit card statements combined last month?

\$\_\_\_\_

**Help Text:** Estimate the amount that you paid last month on all credit cards that are in your name.

Credit cards allow cardholders to carry debt from month to month. Examples of credit cards are VISA, Mastercard, Discover, American Express, retail store credit cards, gas cards, etc.

If you are unsure of the amount, provide your best guess.

Do not include the following payments or deposits on. . .

- Cards that have your name on them but the account has been issued to a parent, spouse, or other relative.
- Credit cards for which you pay none of the amount owed.
- Debit cards or ATM (Automatic Teller Machine) cards. Debit cards are tied directly to a checking or savings account so that the amount charged is taken directly out of the account.
- Company cards that are billed directly to a department within a business or organization.

## **B22ESCHRES**

[If currently attending primary institution and USERMODE = WEB] Where are you living while attending [primary institution] during the 2020-2021 academic year?

(If you have lived in more than one residence, choose the place where you have lived for the longest period of time.)

[else if currently attending primary institution]

While attending [primary institution] during the 2020-2021 academic year, are you living in college-owned housing, with your parents (or guardians), or off campus?

(If you have lived in more than one residence, choose the place where you have lived for the longest period of time.)

[else if not currently attending primary institution and USERMODE = WEB] Where were you living while attending [primary institution] during the 2020-2021 academic year?

(If you lived in more than one residence, choose the place where you lived for the longest period of time.)

# [else]

While attending [primary institution] during the 2020-2021 academic year, did you live in college-owned housing, with your parents (or guardians), or off campus?

(If you lived in more than one residence, choose the place where you lived for the longest period of time.)

1 = On campus or in college-owned housing (for example, a dorm or a residence hall)

2 = With parents (or guardians)

3 = Off campus (not college-owned housing)

**Help Text:** Indicate where you lived when you last attended school in the 2020-2021 academic year (July 1, 2020 — June 30, 2021). College-owned housing means that your rent is paid to the school, even if that housing is not on the campus of the school.

## **B22EHOME (REINTERVIEW)**

Do you own a home or pay a mortgage on a home?

1 = Yes

0 = No

**Help Text:** Answer Yes if you own a home outright (the home is paid for in full) or purchased the house but you are still making payments on a mortgage. Also answer Yes if you own a house, town house, or condominium. Do not include your parents' home.

### **B22ERNTAMT**

How much (on average) is your monthly [{if B22EHOME = 1} mortgage {else if B22EHOME = 0} rent {else} rent or mortgage] payment where you currently live?

(Please indicate only the amount that you [{if B22AMARR = 2} and your spouse] are responsible for paying. If someone else pays your [{if B22EHOME = 1} mortgage {else if B22EHOME = 0} rent {else} rent or mortgage] on your behalf, please indicate "0.")

\$\_\_\_\_

**Help Text:** Indicate your average monthly rent or mortgage payment.

If you share a residence with other people, indicate only the amount that you are responsible for paying. For example, if you share an apartment with one other person and you share the rent evenly, only report the amount that you pay to cover your half.

If someone else pays your rent or mortgage for you every month, or if you owe nothing on a home you own and have paid for it in full, indicate "0."

Do not include money for any other living expenses, such as food, utilities, transportation, etc. in your answer.

If you are unsure of the amount, provide your best guess.

## **B22ECARLON**

Do you [{if B22AMARR = 2} or your spouse] make loan or lease payments for a car, truck, motorcycle, or other vehicle?

(If someone other than you [{if B22AMARR = 2} or your spouse] makes the payment(s) on your behalf, please answer "No.")

1 = Yes

0 = No

**Help Text:** Indicate whether you make loan or lease payments on a vehicle.

Answer Yes only if the loan or lease is paid by you or, if you are married, by your spouse.

Answer No if payments are made by anyone else, other than a spouse, on your behalf.

## **B22ECARAMT**

How much do you [{if B22AMARR = 2} and your spouse] usually pay in total vehicle loan or lease payments each month?

\$

**Help Text:** Indicate the amount you usually pay for your monthly loan or lease payment(s) for all vehicles (car, truck, motorcycle, etc.) owned by you.

Do not add your car insurance payment to the loan or lease amount. Only indicate the amount you pay for your loan or lease payment.

Please provide the amount paid by you and your spouse only. Do not include payments made by anyone else on your behalf.

### **B22EUNTAX**

[If B22AMARR = 2 and at least one dependent]

At any time during 2018 or 2019, did you, your spouse, or anyone in your household receive benefits from any of the federal programs listed?

[else if at least one dependent]

At any time during 2018 or 2019, did you or anyone in your household receive benefits from any of the federal programs listed?

[else if respondent is older than 23 or B22AMARR = 2] At any time during 2018 or 2019, did you [{if B22AMARR = 2} or your spouse] receive benefits from any of the federal programs listed?

## [else]

At any time during 2018 or 2019, did you, your parents, or anyone in your parents' (or guardians') household receive benefits from any of the federal programs listed?

Medicaid or Supplemental Security Income (SSI)

1 = Yes

0 = No

Supplemental Nutrition Assistance Program (SNAP)

1 = Yes

0 = No

Temporary Assistance for Needy Families (TANF)

1 = Yes

0 = No

Free or Reduced Price School Lunch

1 = Yes

0 = No

Special Supplemental Nutrition Program for Women, Infants, and Children (WIC)

1 = Yes

0 = No

**Help Text:** Answer Yes if you or anyone in your family household received any of the following benefits at any time during 2018 or 2019:

Medicaid provides health coverage to eligible low-income adults, children, pregnant women, elderly adults, and people with disabilities. Medicaid is administered by states according to federal requirements and is funded jointly by states and the federal government.

The Supplemental Security Income (SSI) program pays benefits to disabled adults and children who have limited income and resources. It is designed to help aged, blind, and disabled people who have little or no income and provides cash to meet basic needs for food, clothing, and shelter.

The federal Food Stamp Program was renamed Supplemental Nutrition Assistance Program (SNAP). Some state program names may vary. States typically issue SNAP benefits through electronic benefit transfer (EBT) cards that are used to purchase eligible food in authorized retail food stores, farmers' markets, etc. EBT cards work like debit cards.

TANF (Temporary Assistance for Needy Families) payments provide financial assistance to families with limited resources. The assistance is time-limited (typically a maximum of 60 months). TANF may have a different name in your parents' state.

A Free and Reduced Price School Lunch program, also known as the National School Lunch Program (NSLP), is a federally assisted meal program operating in public and nonprofit private schools and residential child care institutions. It provides nutritionally balanced, low-cost or free lunches to children each school day. Household size and family income are used to determine eligibility for free or reduced price school lunch programs.

WIC (the Special Supplemental Nutrition Program for Women, Infants, and Children) is an assistance program for low-income pregnant women or new mothers, infants, and children up to age 5 who are at nutritional risk. WIC provides nutrition education, supplemental foods, health screenings, and health care referrals.

#### **B22EFIN2000**

How confident are you that you could come up with \$2,000, from any available source, if an unexpected need arose within the next month?

- 1 = I am certain I could come up with the \$2,000
- 2 = I could probably come up with the \$2,000
- 3 = I could probably not come up with the \$2,000
- 4 = I am certain I could not come up with the \$2,000

**Help Text:** If you are unsure of the answer, please provide your best guess.

#### **B22EFIN500**

How confident are you that you could come up with \$500, from any available source, if an unexpected need arose within the next month?

- 1 = I am certain I could come up with the \$500
- 2 = I could probably come up with the \$500
- 3 = I could probably not come up with the \$500
- 4 = I am certain I could not come up with the \$500

**Help Text:** If you are unsure of the answer, please provide your best guess.

### **B22EFIN1YEAR**

For the next few questions, we want to learn more about students' understanding of broad financial concepts.

Imagine that the interest rate on your savings account was 1% per year and inflation was 2% per year. After 1 year, how much would you be able to buy with the money in this account?

- 1 = More than today
- 2 = Exactly the same
- 3 = Less than today

**Help Text:** If you are unsure of the answer, please provide your best guess.

## **B22EFIN5YEAR**

Suppose you had \$100 in a savings account and the interest rate was 2% per year. After 5 years, how much do you think you would have in the account if you left the money to grow?

- 1 = More than \$102
- 2 = Exactly \$102
- 3 = Less than \$102

**Help Text:** If you are unsure of the answer, please provide your best guess.

#### **B22EFINSTOCK**

Do you think that the following statement is true or false?

"Buying a single company stock usually provides a safer return than a stock mutual fund."

- 1 = True
- 2 = False
- -1 = Don't know

Help Text: If you are unsure of the answer, please provide your best guess.

## **B22EFEDACT**

If a borrower is unable to repay their federal student loan, what steps can the government take to collect the debt?

Report that the student debt is past due to the credit bureaus

Garnish wages until the debt, plus any interest and fees, is repaid Retain tax refunds and Social Security payments until the debt, plus any interest and fees, is repaid

None of the above

**Help Text:** If you are unsure of the answer, please provide your best guess.

#### INTBCK

Finally, [{if USERMODE = CATI} I {else} we] have some questions that will help us better understand the unique experiences of students from all backgrounds.

**Help Text:** This is an informational screen only. (Click the "Next" button.)

#### **B22FCITZN**

Are you a U. S. citizen?

- 1 = Yes
- 2 = No Permanent resident, or other eligible noncitizen; hold a temporary resident's card or other eligible noncitizen temporary resident's card
- 3 = No Student visa, in the country on an F1 or F2 visa, or on a J1 or J2 exchange visitor visa
  - 4 = No Other

**Help Text:** Indicate your citizenship status. If you are a U. S. citizen or U. S. national, answer Yes.

If you are a U. S. permanent resident with a Permanent Resident Card (I-551), sometimes called a Green Card, or an eligible noncitizen with an Arrival-Departure Record (I-94), or an eligible noncitizen with a Temporary Resident Card (I-688), select No - Permanent resident, or other eligible noncitizen; hold a temporary resident's card or other eligible noncitizen temporary resident's card.

If you are in the U. S. under any of the following, please select No - Student visa, in the country on an F1 or F2 visa, or on a J1 or J2 exchange visitor visa.

The F-1 Visa (Academic Student) allows an eligible noncitizen to enter the United States as a full-time student at an accredited college, university, seminary, conservatory, academic high school, elementary school, or other academic institution or in a language training program. The eligible noncitizen must be enrolled in a program or course of study that culminates in a degree, diploma, or certificate, and the school must be authorized by the U. S. government to accept international students.

F2 Visa - For a spouse and/or dependent children of a student with an F1 visa to enter the U. S.

The Exchange Visitor (J) nonimmigrant visa category is for individuals approved to participate in work- and study-based exchange visitor programs such as: educators at a U. S. accredited primary or secondary school, Au Pair, or camp counselor. Participants are integral to the success of the program.

J2 Visa - For a spouse and/or dependent children of a person with a J1 visa to enter the U. S.

If none of these categories describe your citizenship status select No - Other.

#### **B22FSX**

These next few questions will help us better understand the experiences of people of all sexual orientations and gender identities.

What sex were you assigned at birth (what the doctor put on your birth certificate)?

1 = Male

2 = Female

**Help Text:** Indicate the sex you were assigned at birth, that is, what the doctor put on your original birth certificate.

### **B22FGENDERID**

What is your gender?

Your gender is how you feel inside and can be the same or different from your biological or birth sex.

Male

Female

Transgender, male-to-female

Transgender, female-to-male

Gendergueer or gender nonconforming

Please describe A different identity Please describe

**Help Text:** This question will help us better understand the experiences of people of all gender identities.

Gender includes gender identity and gender expression. Gender identity means one's inner sense of one's own gender, which may or may not match the sex assigned at birth. Different people choose to express their gender identity differently. For some, gender may be expressed through, for example, dress, grooming, mannerisms, speech patterns, and social interactions. Gender expression usually ranges between masculine and feminine, and some transgender people express their gender consistent with how they identify internally, rather than in accordance with the sex they were assigned at birth.

Transgender: When a person's birth sex and gender do not match, they might think of themselves as transgender.

Gender queer and gender nonconforming: These are terms used to identify people whose gender may not conform to the sex they were assigned at birth. Often these terms may be used by people who identify their gender as something other than "male" or "female." Their gender may fall somewhere between male and female or may fall outside the traditional male/female gender distinctions.

# **B22FLGBTQ**

[If USERMODE = WEB]
Do you think of yourself as. . .

# [else]

Now I will read a list of terms people sometimes use to describe how they think of themselves.

Lesbian or gay, that is, homosexual Straight, that is, heterosexual Bisexual

Another sexual orientation

As I read the list again, please say "yes" when you hear the option that best describes how you think of yourself.

- 2 = Straight, that is, heterosexual
- 1 = Lesbian or gay, that is, homosexual
- 3 = Bisexual
- 4 = Another sexual orientation

Please describe:

-1 = Don't know

Please describe:

**Help Text:** This question will help us better understand the experiences of people of all sexual orientations. Sexual orientation is someone's emotional or physical attraction to the same and/or opposite sex.

#### **B22FACTDUTY**

Are you currently serving on active duty in the U. S. Armed Forces for purposes other than training?

1 = Yes

0 = No

**Help Text:** Answer Yes if you are currently serving in the U. S. Armed Forces or are a National Guard or Reserves enlistee who is on active duty for other than state or training purposes. Answer No if you are a National Guard or Reserves enlistee who is on active duty for state or training purposes.

#### **B22FVET**

Are you a veteran of the U. S. Armed Forces?

1 = Yes

0 = No

**Help Text:** Answer Yes (you are a veteran) if you were released under a condition other than dishonorable, and:

You have engaged in active duty (including basic training) in the U. S. Armed Forces; or

You are a National Guard or Reserves enlistee who was called to active duty for other than state or training purposes; or

You were a cadet or midshipman at one of the service academies.

Also answer Yes if you are not a veteran now, but will be one by June 30, 2021.

Answer No (you are not a veteran) if:

You have never engaged in active duty (including basic training) in the U. S. Armed Forces; or

You are currently an ROTC student or a cadet or midshipman at a service academy; or

You are a National Guard or Reserves enlistee activated only for state or training purpose; or

You were engaged in active duty in the U. S. Armed Forces, but released under dishonorable conditions.

Also answer No if you are currently serving in the U. S. Armed Forces and will continue to serve through June 30, 2021.

### **B22FRESERVE**

Are you currently a member of the Reserve or National Guard for any branch of the U. S. Armed Forces?

The Reserve

1 = Yes

0 = No

**National Guard** 

1 = Yes

0 = No

**Help Text:** Each branch of the military has a Reserve component and the Reserve are under the command of their respective military branch (e.g., Army Reserve are under the command of the Army). Answer Yes if you are currently a member of the Reserve component of any military branch. The National Guard consists of the Army National Guard and the Air Force's Air National Guard. While federally funded, the National Guard is organized and controlled by state. Answer Yes if you are currently a member of the Army National Guard or the Air Force's Air National Guard.

## **B22FVTNEL (REINTERVIEW)**

Did you vote in the November 2020 presidential election?

1 = Yes

0 = No

☐ I am not eligible to participate in presidential elections

**Help Text:** Indicate whether you voted in the last presidential election, either by going to a polling station, by early voting, or by absentee ballot.

## **B22FEVRVT**

Have you ever voted in a national, state, or local election?

1 = Yes

0 = No

**Help Text:** Please indicate if you have ever voted in a national, state, or local election.

Examples of national elections are presidential elections and primary elections.

Examples of state elections are votes for amendments to the state constitution and elections for governor.

Examples of local elections are ballots for your town budgets, school boards, and elections for mayor.

### **B22FREGVT**

Are you registered to vote?

1 = Yes

0 = No

-1 = Don't know

**Help Text:** Indicate whether you are currently registered to vote. Answer "Yes" if you have submitted a voter registration application, usually to the county in which you reside. It does not matter if you have voted in any recent elections, only whether your registration is still active.

Every state except North Dakota requires citizens to register if they want to become voters.

#### B22FACS16A

These next few questions will help us better understand the educational services available for people with disabilities. Are you deaf or do you have serious difficulty hearing?

1 = Yes0 = No

**Help Text:** Answer Yes if you are deaf or if you have a hearing impairment that makes it very difficult to hear what is said in a conversation with another person or very difficult to hear what is said in a telephone or radio broadcast.

#### B22FACS16B

Are you blind or do you have serious difficulty seeing even when wearing glasses?

1 = Yes

0 = No

**Help Text:** Answer Yes if you are blind or if you have a vision impairment that makes it very difficult to do things that other people of the same age do, such as read a newspaper or book, watch television, or drive a car, even while wearing glasses or other corrective lenses.

#### B22FACS17A

Because of a physical, mental, or emotional condition, do you have serious difficulty concentrating, remembering, or making decisions?

1 = Yes

0 = No

**Help Text:** Answer Yes if it is sometimes or always very difficult or impossible to remember or concentrate, if you forget to eat, forget to take medication, if you have Alzheimer's disease or dementia, or if you have a serious learning disability.

## B22FACS17B

Do you have serious difficulty walking or climbing stairs?

1 = Yes

0 = No

**Help Text:** Answer Yes if it is sometimes or always very difficult or impossible to walk three city blocks or to climb a flight of stairs.

#### **B22FMAIN**

What is the main type of condition or impairment that you have?

- 1 = Hearing impairment (for example, deaf or hard of hearing)
- 2 = Blindness or visual impairment that cannot be corrected by wearing glasses
  - 3 = Speech or language impairment
  - 4 = Orthopedic or mobility impairment
  - 5 = Specific learning disability or dyslexia
  - 6 = Attention deficit disorder (ADD)
  - 7 = Health impairment or problem
  - 8 = Mental, emotional or psychiatric condition
  - 9 = Depression
  - 10 = Developmental disability
  - 11 = Brain injury
  - 12 = Other

**Help Text:** From the options provided, indicate which you consider to be your main type of condition or impairment. Select the option that has the most significant effect on your daily activities.

### **B22FPHYSH**

In general, how is your physical health?

- 1 = Excellent
- 2 = Very good
- 3 = Good
- 4 = Fair
- 5 = Poor

**Help Text:** Please describe your general level of physical health. Physical health concerns can include illness and injury to the body.

## **B22FMENTH**

In general, how is your mental health?

- 1 = Excellent
- 2 = Very good
- 3 = Good
- 4 = Fair
- 5 = Poor

**Help Text:** Please describe your general level of mental health. Examples of mental health concerns include depression, anxiety, loss of emotional control and lack of psychological well-being.

#### **B22FHLTHMISS**

In the past 30 days, how often did each of the following health concerns cause you to miss a day of school or work?

Physical health concern

1 = Never

- 2 = A few times
- 3 = About once a week
- 4 = Almost every day
- 5 = Every day

Mental health concern

- 1 = Never
- 2 = A few times
- 3 = About once a week
- 4 = Almost every day
- 5 = Every day

**Help Text:** Physical health concerns can include illness and injury to the body.

Mental health concerns can include depression, anxiety, loss of emotional control and lack of psychological well-being.

## **B22FHFINTRO**

[[{If USERMODE = CATI} I'd {else} We'd] now like to ask a few questions about your food and housing experiences during college. This information will be used to better understand the basic needs of students who started college in the 2018-2019 academic year.

**Help Text:** This is an informational screen only. Click the Next" button.

## **B22FCAMPSAFE**

[If currently attending primary institution]

On a scale from 1 to 5, with 1 being "completely unsafe" and 5 being "completely safe," how unsafe or safe do you feel attending [primary institution]?

[else if before July 1, 2021]

On a scale from 1 to 5, with 1 being "completely unsafe" and 5 being "completely safe," how unsafe or safe did you feel when you last attended [primary institution]? '[else]On a scale from 1 to 5, with 1 being "completely unsafe" and 5 being "completely safe," how unsafe or safe did you feel while attending [primary institution] between July 1, 2020 and June 30, 2021?

- 1 = 1 (Completely unsafe)
- 2 = 2 (Somewhat unsafe)
- 3 = 3 (Neither unsafe nor safe)
- 4 = 4 (Somewhat safe)
- 5 = 5 (Completely safe)

**Help Text:** On a scale from 1 to 5, indicate your level of agreement with the statement in the question. Please think of your attendance at [primary institution] when responding to this question.

### **B22FHOUSEC**

The next few questions are about your housing situation in the past 12 months. In the past 12 months, have you. . .

Been unable to pay or have you underpaid your rent or mortgage?

- 1 = Yes
- 0 = No

Been evicted from your home?

- 1 = Yes
- 0 = No

Received a summons to appear in housing court?

- 1 = Yes
- 0 = No

Not paid the full amount of a gas, oil, or electricity bill?

- 1 = Yes
- 0 = No

Borrowed money from friends or family to help pay bills?

- 1 = Yes
- 0 = No

Had an account default or go into collections?

- 1 = Yes
- 0 = No

Moved in with other people, even for a little while, because of financial problems?

- 1 = Yes
- 0 = No

Lived with others beyond the expected capacity of the house or apartment?

- 1 = Yes
- 0 = No

**Help Text:** Please think about only the last 12 months when responding to this question. If you are unsure, provide your best guess.

### **B22FHSCINC**

In the past 12 months, was there a rent or mortgage increase that made it difficult to pay?

- 1 = Yes
- 0 = No

**Help Text:** Please think about only the last 12 months when responding to this question. If you are unsure, provide your best guess.

## **B22FNUMMOVE**

In the past 12 months, how many times have you moved? (Include all moves, such as moves to or from your permanent address, your parents' [or guardians'] address, different on-campus dormitories, and off-campus housing. Do not include moves due to temporary visits or travel.)

time(s)

**Help Text:** Please think about only the last 12 months when responding to this question. If you are unsure, provide your best guess.

### **B22FNMOVEFU01**

[If iteration = 1]

You just indicated you have moved [B22FNUMMOVE] times in the past 12 months. For your first move, where did you move from and where did you move to?

## [else]

For your [{if iteration = 2} second {else if iteration = 3} third {else if iteration = 4} fourth {else} fifth] move, where did you move to?

Moved from

- 1 = Parents' (or guardians') address or other permanent address
- 2 = On campus college-owned housing (e.g., residence hall, dorm, apartment, suite, Greek housing, etc.)
- 3 = Off campus housing
- 4 = Other housing

Moved to

- 1 = Parents' (or guardians') address or other permanent address
- 2 = On campus college-owned housing (e.g., residence hall, dorm, apartment, suite, Greek housing, etc.)
- 3 = Off campus housing
- 4 = Other housing

**Help Text:** Please think about only the last 12 months when responding to this question. If you are unsure, provide your best guess.

#### **B22FHSCSAFE**

In the past 12 months, did you leave your household because you felt unsafe?

1 = Yes

0 = No

**Help Text:** Please think about only the last 12 months when responding to this question. If you are unsure, provide your best guess.

#### **B22FEVRHOML**

In the last 30 days, have you slept in any of the following places because you had nowhere else to go?

(Do not consider sleeping arrangements while on vacation or business travel.)

A shelter

1 = Yes

0 = No

In a camper

1 = Yes

0 = No

Temporarily staying with a relative, friend, or couch surfing until you find other housing

1 = Yes

0 = No

Temporarily at a hotel or motel without a permanent home to return to

1 = Yes

0 = No

In transitional housing or independent living program

1 = Yes

0 = No

Outdoor location such as street, sidewalk or alley, bus or train stop, campground or woods, park, beach or riverbed, or under a bridge or overpass

1 = Yes

0 = No

In a closed area/space with a roof not meant for human habitation such as abandoned building, car or truck, van, encampment or tent, or unconverted garage, attic, or basement

1 = Yes

0 = No

**Help Text:** Please think about only the last 30 days when responding to this question. Indicate which places you have slept in the last 30 days because you had nowhere else to go. Include places you have slept because of an abusive parent or spouse, even if you would otherwise have a place to live.

## **B22FMEALPLN1**

Did you purchase a school meal plan for the 2020-2021 academic year?

1 = Yes

0 = No

**Help Text:** Please think about only the 2020-2021 academic year when responding to this question. If you are unsure, provide your best guess.

#### **B22FMEALPLN2**

[{If before July 1, 2021} Does {else} Did] your school meal plan for the 2020-2021 academic year cover 11 or more meals a week?

1 = Yes

0 = No

**Help Text:** Please think about only the 2020-2021 academic year when responding to this question. If you are unsure, provide your best guess.

### **B22FUSDAHH**

For these statements, [{if USERMODE = CATI} please tell me {else} please indicate] whether the statement was often true, sometimes true, or never true for you in the last 30 days.

I worried whether my food would run out before I got money to buy more.

- 1 = Often true
- 2 = Sometimes true
- 3 = Never true

The food I bought just didn't last, and I didn't have money to get more.

- 1 = Often true
- 2 = Sometimes true
- 3 = Never true

I couldn't afford to eat balanced meals.

- 1 = Often true
- 2 = Sometimes true
- 3 = Never true

**Help Text:** Please think about only the last 30 days when responding to this question. If you are unsure, please provide your best guess.

## **B22FUSDAAD1**

In the last 30 days, have you ever cut the size of your meals or skipped meals because there wasn't enough money for food?

1 = Yes

0 = No

**Help Text:** Please think about only the last 30 days when responding to this question. If you are unsure, provide your best guess.

## **B22FUSDAAD1A**

In the last 30 days, how many days did this happen?

\_\_\_ days

**Help Text:** Please think about only the last 30 days when responding to this question. If you are unsure, provide your best guess.

#### **B22FUSDAAD2**

In the last 30 days, did you ever eat less than you felt you should because there wasn't enough money for food?

1 = Yes

0 = No

**Help Text:** Please think about only the last 30 days when responding to this question. If you are unsure, provide your best guess.

### **B22FUSDAAD3**

In the last 30 days, were you ever hungry but didn't eat because there wasn't enough money for food?

1 = Yes

0 = No

**Help Text:** Please think about only the last 30 days when responding to this question. If you are unsure, provide your best guess.

## **B22FUSDAAD4**

In the last 30 days, did you lose weight because there wasn't enough money for food?

1 = Yes

0 = No

**Help Text:** Please think about only the last 30 days when responding to this question. If you are unsure, provide your best guess.

#### **B22FUSDAAD5**

In the last 30 days, did you ever not eat for a whole day because there wasn't enough money for food?

1 = Yes

0 = No

**Help Text:** Please think about only the last 30 days when responding to this question. If you are unsure, provide your best guess.

### **B22FUSDAAD5A**

In the last 30 days, how many days did this happen?

\_\_\_ days

**Help Text:** Please think about only the last 30 days when responding to this question. If you are unsure, provide your best guess.

#### **B22FCOVATND**

Now [{if USERMODE = WEB} we {else} I] would like to collect information on how the coronavirus pandemic may have affected your experiences between July 1, 2020 and December 31, 2020.

Did you attend [primary institution] at any time between July 1, 2020 and December 31, 2020? (Consider yourself as attending [primary institution] even if all your courses were online.)

1 = Yes

0 = No

**Help Text:** Please only think about July 1, 2020 through December 31, 2020 when responding to this question. If you are unsure, please provide your best guess.

## **B22FCOVEXPA**

Did you experience any of the following while attending [primary institution] between July 1, 2020 and December 31, 2020] as a result of the coronavirus pandemic?

Some or all of my in-person classes started in-person and moved to online-only instruction

All of my classes started as online-only instruction and remained online Some or all of my classes were cancelled

School breaks were modified (e.g., longer fall break, no fall break, did not return after Thanksgiving, etc.)

Withdrew from [primary institution]

Took a leave of absence from [primary institution]

My study abroad program was cancelled or modified

Received emergency financial assistance from [primary institution]

Another experience at [primary institution] not listed

Please describe

Experienced none of the above

**Help Text:** Please only think about July 1, 2020 through December 31, 2020 when responding to this question. If you are unsure, please provide your best guess.

## **B22FCOVEXPB**

Did you experience any of the following between July 1, 2020 and December 31, 2020 as a result of the coronavirus pandemic?

Lost a job or lost income because of reduced hours (e.g., moved away from job [{if B22FCOVATND = 1} near [primary institution]], non-essential job ended as result of stay-at-home orders, etc.)

Worked more due to an additional job or increased hours (e.g., went from part-time to full-time employment, got a second job, etc.)

Had difficulty accessing food or paying for food

Had difficulty finding safe and stable child care

Had difficulty finding safe and stable housing arrangements

Moved back to my permanent address

Moved to another living situation

Please describe

Another experience not listed

Please describe

Experienced none of the above

**Help Text:** Please only think about July 1, 2020 through December 31, 2020 when responding to this question. If you are unsure, please provide your best guess.

## **B22FCOVRFND**

Did you receive, or do you expect to receive, a full refund, partial refund, or a credit for future enrollment costs from [primary institution] for any of the following due to the coronavirus pandemic between July 1, 2020 and December 31, 2020?

If you are unsure whether you will receive a refund or credit because [primary institution] has not yet provided you with this information, please select "Refund status unknown."

(If the statement does not apply, please select "Not applicable.")

Study abroad program fees separate from or not associated with standard tuition and/or fees

- 1 = Full refund
- 2 = Partial refund
- 3 = Credit for future enrollment costs
- 4 = No refund
- 5 = Refund status unknown
- 6 = Not applicable

Housing (on campus or college-owned)

- 1 = Full refund
- 2 = Partial refund
- 3 = Credit for future enrollment costs
- 4 = No refund
- 5 = Refund status unknown
- 6 = Not applicable

Campus meal plan

- 1 = Full refund
- 2 = Partial refund
- 3 = Credit for future enrollment costs
- 4 = No refund
- 5 = Refund status unknown
- 6 = Not applicable

Tuition and/or fees

- 1 = Full refund
- 2 = Partial refund
- 3 = Credit for future enrollment costs
- 4 = No refund
- 5 = Refund status unknown
- 6 = Not applicable

Received, or expect to receive, a refund or credit from [primary institution] for something else not listed

Please describe

**Help Text:** Please only think about July 1, 2020 through December 31, 2020 when responding to this question. If you are unsure, please provide your best guess.

## **B22FCOVTECH**

To assist with [{if B22FCOVEXPONL = 1} the transition to] online-only instruction due to the coronavirus pandemic between July 1, 2020 and December 31, 2020, did you receive any of the following technology or technical services from [primary institution]?

(If [primary institution] provided the technology or technical service, but you personally did not receive it or use it, please select "Not needed.")
Laptop or tablet

1 = Yes

- 0 = No
- 2 = Not needed

Internet access or internet hotspot

- 1 = Yes
- 0 = No
- 2 = Not needed

Training or learning materials on using new software

- 1 = Yes
- 0 = No
- 2 = Not needed

Free access to digital textbooks

- 1 = Yes
- 0 = No
- 2 = Not needed

Free access to software

- 1 = Yes
- 0 = No
- 2 = Not needed

Received other technology or technical service not listed to assist with online instruction

Please describe

**Help Text:** Please only think about July 1, 2020 through December 31, 2020 when responding to this question. If you are unsure, please provide your best guess.

#### **B22FCOVCOMM**

Thinking only about [primary institution]'s response to the coronavirus pandemic between July 1, 2020 and December 31, 2020, please indicate how much you disagree or agree with the following statements.

[primary institution] provided helpful communication about how the coronavirus pandemic would impact my...

(If the statement does not apply, please select "Not applicable.") Access to coursework

- 1 = 1 (Completely disagree)
- 2 = 2 (Somewhat disagree)
- 3 = 3 (Neither disagree nor agree)
- 4 = 4 (Somewhat agree)
- 5 = 5 (Completely agree)
- 6 = Not applicable

Access to campus facilities (e.g., labs, research, etc.)

- 1 = 1 (Completely disagree)
- 2 = 2 (Somewhat disagree)
- 3 = 3 (Neither disagree nor agree)
- 4 = 4 (Somewhat agree)

- 5 = 5 (Completely agree)
- 6 = Not applicable

Housing (on campus or college-owned)

- 1 = 1 (Completely disagree)
- 2 = 2 (Somewhat disagree)
- 3 = 3 (Neither disagree nor agree)
- 4 = 4 (Somewhat agree)
- 5 = 5 (Completely agree)
- 6 = Not applicable

My [pursued degree] progress (e.g., completion of courses, future enrollment, grades, etc.)

- 1 = 1 (Completely disagree)
- 2 = 2 (Somewhat disagree)
- 3 = 3 (Neither disagree nor agree)
- 4 = 4 (Somewhat agree)
- 5 = 5 (Completely agree)
- 6 = Not applicable

Employment at [primary institution] (including federal work-study, assistantships, etc.)

- 1 = 1 (Completely disagree)
- 2 = 2 (Somewhat disagree)
- 3 = 3 (Neither disagree nor agree)
- 4 = 4 (Somewhat agree)
- 5 = 5 (Completely agree)
- 6 = Not applicable

## Financial aid

- 1 = 1 (Completely disagree)
- 2 = 2 (Somewhat disagree)
- 3 = 3 (Neither disagree nor agree)
- 4 = 4 (Somewhat agree)
- 5 = 5 (Completely agree)
- 6 = Not applicable

**Help Text:** Please only think about July 1, 2020 through December 31, 2020 when responding to this question. If you are unsure, please provide your best guess.

#### **B22FCOVINFO**

As part of the response to the coronavirus pandemic, between July 1, 2020 and December 31, 2020 [primary institution] provided the information I needed to...

(If [primary institution] provided the information, but you personally did not need it, please select "Not needed.")

Access food assistance (e.g., food pantry, vouchers, etc.)

1 = 1 (Completely disagree)

- 2 = 2 (Somewhat disagree)
- 3 = 3 (Neither disagree nor agree)
- 4 = 4 (Somewhat agree)
- 5 = 5 (Completely agree)
- 6 = Not needed

Move off campus or out of college-owned housing

- 1 = 1 (Completely disagree)
- 2 = 2 (Somewhat disagree)
- 3 = 3 (Neither disagree nor agree)
- 4 = 4 (Somewhat agree)
- 5 = 5 (Completely agree)
- 6 = Not needed

Find alternative living arrangements

- 1 = 1 (Completely disagree)
- 2 = 2 (Somewhat disagree)
- 3 = 3 (Neither disagree nor agree)
- 4 = 4 (Somewhat agree)
- 5 = 5 (Completely agree)
- 6 = Not needed

Obtain physical or mental healthcare

- 1 = 1 (Completely disagree)
- 2 = 2 (Somewhat disagree)
- 3 = 3 (Neither disagree nor agree)
- 4 = 4 (Somewhat agree)
- 5 = 5 (Completely agree)
- 6 = Not needed

Access emergency financial assistance from any source

- 1 = 1 (Completely disagree)
- 2 = 2 (Somewhat disagree)
- 3 = 3 (Neither disagree nor agree)
- 4 = 4 (Somewhat agree)
- 5 = 5 (Completely agree)
- 6 = Not needed

**Help Text:** Please only think about July 1, 2020 through December 31, 2020 when responding to this question. If you are unsure, please provide your best guess.

## **B22FCVATND2**

Now [{if USERMODE = WEB} we {else} I] would like to collect information on how the coronavirus pandemic may have affected your experiences between July 1, 2020 and December 31, 2020.

Did you attend any college, university, or trade school at any time between July 1, 2020 and December 31, 2020?

(Consider yourself as attending any institution even if all your courses were online.)

1 = Yes

0 = No **Help Text:** Please only think about July 1, 2020 through

**Help Text:** Please only think about July 1, 2020 through December 31, 2020 when

responding to this question. If you are unsure, please provide your best guess.

## **B22FCVACAD**

We're interested in knowing how your academic plans may have changed as a result of the coronavirus pandemic. Did you do any of the following for your enrollment between July 1, 2020 and December 31, 2020?

Changed the institution where I enrolled

Reduced my enrollment from full-time to part-time

Increased my enrollment from part-time to full-time

Changed my declared or intended major

None of the above

**Help Text:** Please only think about July 1, 2020 through December 31, 2020 when

responding to this question. If you are unsure, please provide your best guess.

#### **B22FCVNOTATND**

Please indicate how much you disagree or agree with the following statement. One means "completely disagree" and five means "completely agree."

My decision to not enroll in any college, university, or trade school between July 1, 2020 and December 31, 2020 was due to the coronavirus pandemic.

- 1 = 1 (Completely disagree)
- 2 = 2 (Somewhat disagree)
- 3 = 3 (Neither disagree nor agree)
- 4 = 4 (Somewhat agree)
- 5 = 5 (Completely agree)

[{Display textbox if B22FCVNOTATND in (4 5)}] Please explain why you decided to not enroll in any college, university, or trade school as a result of the coronavirus pandemic

**Help Text:** Please only think about July 1, 2020 through December 31, 2020 when responding to this question. If you are unsure, please provide your best guess.

## **B22FCVATNDPS**

Did you attend [primary institution] at any time between July 1, 2020 and December 31, 2020? (Consider yourself as attending [primary institution] even if all your courses were online.)

1 = Yes

0 = No

**Help Text:** Please only think about July 1, 2020 through December 31, 2020 when responding to this question. If you are unsure, please provide your best guess.

## **B22FCVEXP2**

The next few questions ask about your experiences during the coronavirus pandemic, specifically while attending [primary institution] between July 1, 2020 and December 31, 2020.

Did you experience any of the following while attending [primary institution] between July 1, 2020 and December 31, 2020 as a result of the coronavirus pandemic?

Some or all of my classes were delivered entirely online (including labs, practicums, etc.)

Some or all of my classes were delivered in a hybrid format (i.e., a mix of both online and in-person instruction)

The academic calendar was modified (e.g., semester started or ended early, no fall break, etc.)

Teachers were less available (e.g., due to reduced or virtual office hours, etc.)

Some or all of my classes modified the grading system (e.g., changed from 4. 00 scale to pass/fail, etc.)

Discussed my funding or payment options with [primary institution]'s financial aid office

Did not live on campus as originally intended

My internship, apprenticeship, student teaching, or clinical placement was modified or cancelled

Another experience not listed

Please describe

Experienced none of the above

**Help Text:** Please only think about July 1, 2020 through December 31, 2020 when responding to this question. If you are unsure, please provide your best guess.

## **B22CVTHINK**

Please indicate how much you disagree or agree with the following statements. One means "completely disagree" and five means "completely agree."

As a result of the coronavirus pandemic, while attending [primary institution] between July 1, 2020 and December 31, 2020...

I was less engaged at [primary institution]

1 = 1 (Completely disagree)

2 = 2 (Somewhat disagree)

3 = 3 (Neither disagree nor agree)

4 = 4 (Somewhat agree)

5 = 5 (Completely agree)

I had fewer interactions with teachers (e.g., due to reduced or virtual office hours, etc.)

- 1 = 1 (Completely disagree)
- 2 = 2 (Somewhat disagree)
- 3 = 3 (Neither disagree nor agree)
- 4 = 4 (Somewhat agree)
- 5 = 5 (Completely agree)

I felt less connected with other students at [primary institution]

- 1 = 1 (Completely disagree)
- 2 = 2 (Somewhat disagree)
- 3 = 3 (Neither disagree nor agree)
- 4 = 4 (Somewhat agree)
- 5 = 5 (Completely agree)

I accessed campus learning resources less (e.g., learning labs, tutoring center, etc.)

- 1 = 1 (Completely disagree)
- 2 = 2 (Somewhat disagree)
- 3 = 3 (Neither disagree nor agree)
- 4 = 4 (Somewhat agree)
- 5 = 5 (Completely agree)

My online-only or hybrid classes were not as effective as in-person classes

- 1 = 1 (Completely disagree)
- 2 = 2 (Somewhat disagree)
- 3 = 3 (Neither disagree nor agree)
- 4 = 4 (Somewhat agree)
- 5 = 5 (Completely agree)

My grades were lower than expected

- 1 = 1 (Completely disagree)
- 2 = 2 (Somewhat disagree)
- 3 = 3 (Neither disagree nor agree)
- 4 = 4 (Somewhat agree)
- 5 = 5 (Completely agree)

I had difficulty focusing on or completing schoolwork (e.g., loud work environment, unreliable internet access, worry or stress related to coronavirus, etc.)

- 1 = 1 (Completely disagree)
- 2 = 2 (Somewhat disagree)
- 3 = 3 (Neither disagree nor agree)
- 4 = 4 (Somewhat agree)
- 5 = 5 (Completely agree)

**Help Text:** Please only think about July 1, 2020 through December 31, 2020 when responding to this question. If you are unsure, please provide your best guess.

### **B22FCVPAY**

Please indicate whether or not you did any of the following to pay for your enrollment at [primary institution] between July 1, 2020 and December 31, 2020 as a result of the coronavirus pandemic.

(If the statement does not apply, please select "Not applicable.") Adjusted my Free Application for Federal Student Aid (FAFSA)

- 1 = Yes
- 0 = No
- 2 = Not applicable

Took out additional federal loans

- 1 = Yes
- 0 = No
- 2 = Not applicable

Took out fewer federal loans

- 1 = Yes
- 0 = No
- 2 = Not applicable

Took out additional private student loans

- 1 = Yes
- 0 = No
- 2 = Not applicable

Took out fewer private student loans

- 1 = Yes
- 0 = No
- 2 = Not applicable

Received money from friends and/or family (e.g., gifts, loans, etc.)

- 1 = Yes
- 0 = No
- 2 = Not applicable

**Help Text:** Please only think about July 1, 2020 through December 31, 2020 when responding to this question. If you are unsure, please provide your best guess.

# **B22FCVPERS**

Thinking only about July 1, 2020 through December 31, 2020, please indicate whether or not you experienced any of the following personal impacts as a result of the coronavirus pandemic.

(If the statement does not apply, please select "Not applicable.") Children or other dependents did not attend day care or child care (e.g., due to facility being closed, facility was open but not comfortable with health risk, etc.)

- 1 = Yes
- 0 = No
- 2 = Not applicable

Children or other dependents had a non-traditional schedule for school (e.g., online learning, rotating days at school and home, etc.)

- 1 = Yes
- 0 = No
- 2 = Not applicable

Had difficulty paying mortgage or rent

- 1 = Yes
- 0 = No
- 2 = Not applicable

Had friend(s) or family member(s) move into my residence

- 1 = Yes
- 0 = No
- 2 = Not applicable

Received emergency financial assistance from any source other than [primary institution]

- 1 = Yes
- 0 = No
- 2 = Not applicable

Accessed food assistance resources (e.g., food pantry, vouchers, etc.)

- 1 = Yes
- 0 = No
- 2 = Not applicable

**Help Text:** Please only think about July 1, 2020 through December 31, 2020 when responding to this question. If you are unsure, please provide your best guess.

## **B22FONLACCES**

Earlier you told [{if USERMODE = CATI} me {else} us] some or all of your courses at [primary institution] were online-only at some point between July 1, 2020 and December 31, 2020 due to the coronavirus pandemic.

Between July 1, 2020 and December 31, 2020, where did you primarily access your online course content? (Course content could include streaming or recorded lectures, readings, discussion forums, etc.)

- 1 = My residence (e.g., on-campus housing or dormitories, off-campus housing, or with parents or guardians, etc.)
- 2 = [Primary institution]'s physical campus at the library or another academic building
- 3 = A non-university library or other public space (e.g., coffee shop, bookstore, etc.)
  - 4 = A friend or family member's home, separate from my residence
  - 5 = Another location
  - Please specify:

**Help Text:** Please only think about July 1, 2020 through December 31, 2020 when responding to this question. If you are unsure, please provide your best guess.

# B22FACSQ11

Between July 1, 2020 and December 31, 2020, did your residence have access to the internet using any of the following?

Cellular data plan for a smartphone or other mobile device

Broadband (high speed) internet service such as cable, fiber optic, or DSL service

Satellite internet service

Dial-up internet service

Some other service

Please specify:

My residence did not have access to the internet

**Help Text:** Please only think about July 1, 2020 through December 31, 2020 when responding to this question. If you are unsure, please provide your best guess.

### **B22FINTPROB**

How often did you have problems (e.g., issues with speed, reliability, buffering, etc.) with the internet connection at your residence when accessing your online course content between July 1, 2020 and December 31. 2020?

- 1 = Never
- 2 = Rarely
- 3 = Sometimes
- 4 = Often
- 5 = Always

**Help Text:** Please only think about July 1, 2020 through December 31, 2020 when responding to this question. If you are unsure, please provide your best guess.

### **B22FINTFINAN**

On a scale from 1 to 5 with 1 being "completely disagree" and 5 being "completely agree," please indicate how much you disagree or agree with the following statement.

Between July 1, 2020 and December 31, 2020, the cost of internet placed a high financial burden on my household.

- 1 = 1 (Completely disagree)
- 2 = 2 (Somewhat disagree)
- 3 = 3 (Neither disagree nor agree)
- 4 = 4 (Somewhat agree)
- 5 = 5 (Completely agree)
- 6 = Not applicable

**Help Text:** Please only think about July 1, 2020 through December 31, 2020 when responding to this question. If you are unsure, please provide your best guess.

### **B22FDEVICE**

Between July 1, 2020 and December 31, 2020, which of following internetenabled devices did you primarily use to complete your online coursework?

- 1 = A laptop or desktop computer
- 2 = A tablet or other portable wireless computer
- 3 = A mobile or cellular device (i.e., smartphone)
- 4 = Something else

Please specify:

6 = I did not have access to an internet-enabled device

**Help Text:** Please only think about July 1, 2020 through December 31, 2020 when responding to this question. If you are unsure, please provide your best guess.

### **B22FDEVSHAR**

Did you share this [B22FDEVICE] with other members in your household between July 1, 2020 and December 31, 2020?

1 = Yes

0 = No

**Help Text:** Please only think about July 1, 2020 through December 31, 2020 when responding to this question. If you are unsure, please provide your best guess.

### **B22FDEVUSE**

Because you shared this [B22FDEVICE], how often were you able to consistently use the [B22FDEVICE] when you needed to access course content and complete coursework?

1 = Never

2 = Rarely

3 = Sometimes

4 = Often

5 = Always

**Help Text:** Please only think about July 1, 2020 through December 31, 2020 when responding to this question. If you are unsure, please provide your best guess.

## **B22FDEVHRDSFT**

Did you have the necessary hardware and software for your [B22FDEVICE] so you could fully participate in class and complete your coursework between July 1, 2020 and December 31, 2020?

Necessary hardware (e.g., webcam, microphone, printer, other accessories, etc.)

1 = Yes

0 = No

Necessary software (e.g., word processor, presentation software, etc.)

1 = Yes

0 = No

**Help Text:** Please only think about July 1, 2020 through December 31, 2020 when responding to this question. If you are unsure, please provide your best guess.

## **B22FDISTRACT**

Between July 1, 2020 and December 31, 2020, did you have access to a physical space free of interruption or distraction at your residence where you could complete your coursework?

1 = Yes

0 = No

**Help Text:** Please only think about July 1, 2020 through December 31, 2020 when responding to this question. If you are unsure, please provide your best guess.

#### **B22FDISACCOM**

Earlier you reported having a physical or mental impairment or condition, and we would like to better understand the educational services made available to you for your online coursework. On a scale from 1 to 5 with 1 being "completely disagree" and 5 being "completely agree," please indicate how much you disagree or agree with the following statements.

Between July 1, 2020 and December 31, 2020, [primary institution] provided appropriate accommodations for my impairment or condition so that I could...

Access required online course content.

1 = 1 (Completely disagree)

2 = 2 (Somewhat disagree)

3 = 3 (Neither disagree nor agree)

4 = 4 (Somewhat agree)

5 = 5 (Completely agree)6 = Did not need accommodations

Complete required online coursework.

1 = 1 (Completely disagree)

2 = 2 (Somewhat disagree)

3 = 3 (Neither disagree nor agree)

4 = 4 (Somewhat agree)

5 = 5 (Completely agree)

6 = Did not need accommodations

**Help Text:** Please only think about July 1, 2020 through December 31, 2020 when responding to this question. If you are unsure, please provide your best guess.

# **B22GLINTRO**

In about three years, we would like to be able to get in touch with you again to see what you're doing and what has changed in your life. To find you then, [{if USERMODE = WEB} we {else} I] need to collect some contact information.

**Help Text:** Any and all contact information you provide will be kept in secure and protected data files, and will be separate from the responses you've already provided in this survey.

Please click the Next button to continue.

### **B22GNAME**

We currently have your name as follows:

(Make any necessary corrections, then click Next.)

First name: Middle name: Last name:

**Help Text:** Verify that your name is correct and make any necessary changes.

#### B22G1ADR

[If currently attending primary institution] What is your permanent address?

Your permanent address is usually your legal residence, such as where you maintain your driver's license or are registered to vote.

(Please provide your address in the textbox. If you are unable to find a match in the results, please select the "Address not listed" option located at the bottom of the listed results.)

# [else]

What was your permanent address when you last attended [primary institution] in the 2020-2021 academic year?

Your permanent address is usually your legal residence, such as where you maintain your driver's license or are registered to vote.

(Please provide your address in the textbox. If you are unable to find a match in the results, please select the "Address not listed" option located at the bottom of the listed results.)

Street Address:
City:
State:
ZIP Code:
Foreign Country:
Foreign State/Province:
Foreign Zip/Postal Code:
Foreign Address:
Foreign City:

□ Please check here if the address is an international address.

**Help Text:** Please provide the information for your address. Verify all spelling.

Your permanent address is usually your legal residence, which is typically defined as the residence where you are registered to vote, where you pay your local and state taxes, and where you maintain your driver's license and car registration.

If you are under 24 years of age, or are dependent on parental support, your legal residence is usually the residence of your parents (or guardian[s]).

If your permanent address is outside the United States, select the displayed checkbox and provide your foreign address.

# **B22GNEWADD2**

Are there any additional addresses where you can be reached?

1 = Yes

0 = No

**Help Text:** Any additional address information you provide will help us to locate you when we conduct the follow-up survey.

## B22G2ADR

[If USERMODE = WEB]

Please provide your address below.

(Please provide your address in the textbox. If you are unable to find a match in the results, please select the "Address not listed" option located at the bottom of the listed results.)

[else]

What is your address?

(Please provide your address in the textbox. If you are unable to find a match in the results, please select the "Address not listed" option located at the bottom of the listed results.)

Street Address:

City:

State:

ZIP Code:

Foreign Country:

Foreign State/Province:

Foreign Zip/Postal Code:

Foreign Address:

Foreign City:

☐ Please check here if the address is an international address.

**Help Text:** Provide the information for your address. Verify all spelling.

This information will help us locate you when we conduct the follow-up survey.

### **B22GEMAIL**

[If USERMODE = WEB]

Please provide an e-mail address you're likely to have when we contact you again in about three years. If you have more than one e-mail address, please provide those as well.

[else]

What is an e-mail address you're likely to have when we contact you again in about three years? If you have more than one e-mail address, please provide those as well.

E-mail Address 1: E-mail Address 2: E-mail Address 3:

E-mail Address 4:

**Help Text:** Verify all spelling of e-mail addresses that you have provided.

## **B22GPHONE**

Please provide the following phone numbers:

Cell Phone: Home Phone: Other Phone:

**Help Text:** Verify all phone numbers that you have provided.

### **B22GTEXT**

In the coming years, we would like to contact you via text message. To which number should we send the messages?

1 = [Cell phone number]

2 = To the following number:

0 = No thanks. I don't want to receive a text message.

**Help Text:** Indicate whether you would like to be sent a text message reminder about the follow-up survey. You can correct the phone number if necessary.

# **B22GPNAME**

[If USERMODE = WEB]

What are the names of your parents (or guardians) living together at the same residence?

If only one parent lives at this residence, leave the second parent name blank. Providing this information is voluntary and will be used to help us locate you when we conduct the follow-up survey.

[else]

What are the names of your parents (or guardians) living together at the same residence?

(If only one parent lives at this residence, leave the second parent name blank. Providing this information is voluntary and will be used to help us locate you when we conduct the follow-up survey.)

```
Parent title:
-9 = - Select Title -
1 = Mr
2 = Mrs.
3 = Miss
4 = Ms.
5 = Dr.
First Name:
Last Name:
Parent title:
-9 = - Select Title -
1 = Mr
2 = Mrs.
3 = Miss
4 = Ms.
5 = Dr.
First Name:
Last Name:
```

# [If USERMODE = WEB]

What are the names of your parents (or guardians) living at a different residence?

If only one parent lives at a different residence, leave the second parent name blank. Providing this information is voluntary and will be used to help us locate you when we conduct the follow-up survey.

# [else]

What are the names of your parents (or guardians) living at a different residence?

(If only one parent lives at a different residence, leave the second parent name blank. Providing this information is voluntary and will be used to help us locate you when we conduct the follow-up survey.)

```
Parent title:
-9 = - Select Title -
1 = Mr.
2 = Mrs.
3 = Miss
4 = Ms.
5 = Dr.
```

First Name:
Last Name:
Parent title:
-9 = - Select Title 1 = Mr.
2 = Mrs.
3 = Miss
4 = Ms.
5 = Dr.
First Name:
Last Name:

**Help Text:** Providing the first and last name of your parents (or guardians) is voluntary. If your parents (or guardians) live together, please list their names together under any parents living together at the same residence. Otherwise, please use the textboxes under any parents living at a different residence to provide parent (or guardian) name(s) as needed.

You may leave any textbox blank if you do not have a parent (or guardian) name to provide.

Next, we will ask you to provide contact information for any parent(s) (or guardians) that you list here. Providing this information is voluntary and will be used to help us locate you when we conduct the follow-up survey.

# **B22GPRPHONE**

Please provide the cell phone number for each parent (or guardian).

[Parent 1] Cell Phone:

[Parent 2] Cell Phone:

[Parent 3] Cell Phone:

[Parent 4] Cell Phone:

**Help Text:** Please provide any cell phone number, including the area code, for your parent(s) (or guardians) listed here.

This information will help us locate you when we conduct the follow-up survey.

### **B22GPREVPADD1**

You previously provided [{if more than one address provided} some addresses. {else} an address.] [{If [parent 1] ne missing and [parent 2] ne missing} Do [parent 1] and [parent 2] {else if [parent 1] ne missing} Does [parent 1] {else if [parent 2] ne missing} Does [parent 2]] also live at:

1 = [Address 1]

2 = [Address 2]

0 = No

**Help Text:** This is a list of all the addresses you have already provided in the survey. If your parents' (or guardians') address is listed here, please select it. If you do not see your parents' address here, answer No, they live at a different address and you will have an opportunity to provide your parents' address next.

This information will help us locate you when we conduct the follow-up survey.

### **B22GP1AD1**

Please provide address information for your parents or guardians who live together at the same address.

(Please provide the address in the textbox. If you are unable to find a match in the results, please select the "Address not listed" option located at the bottom of the listed results. You will have the opportunity to provide address information for other parents (or guardians) who live at a different residence next.)

Street Address:

ZIP Code:

State:

City:

Foreign Country:

☐ Please check here if the address is an international address.

Foreign State/Province:

Foreign Zip/Postal Code:

Foreign Address:

Foreign City:

Home phone:

**Help Text:** Provide information for your parent(s) (or guardian[s]). Verify the spelling of names, and the street and city where they live.

This information will help us locate you when we conduct the follow-up survey.

### **B22GPREVPADD2**

You previously provided [{if more than one address provided} some addresses. {else} an address.] [{If [parent 3] ne missing and [parent 4] ne missing} Do [parent 3] and [parent 4] {else if [parent 3] ne missing} Does [parent 4] also live at:

1 = [Address 1]

2 = [Address 2]

0 = No

**Help Text:** This is a list of all the addresses you have already provided in the survey.

If your parents' (or guardians') address is listed here, please indicate that address here. If you do not see your parents' address here, indicate No, they live at a different address and you will have an opportunity to provide your parents' address next.

This information will help us locate you when we conduct the follow-up survey.

### B22GP2AD2

Please provide address information for your other parent(s) or guardian(s).

(Please provide the address in the textbox. If you are unable to find a match in the results, please select the "Address not listed" option located at the bottom of the listed results.)

**Help Text:** Provide information for your parent(s) (or guardian[s]). Verify the spelling of names, and the street and city where they live.

This information will help us locate you when we conduct the follow-up survey.

## **B22GOTINFO**

Please provide the name, address, and telephone number for someone else [{if B22HMARR = 2}, other than your spouse, {else if B22HMARR = 6}, other than your partner] who will always know how to contact you.

(Provide the address in the textbox. If you are unable to find a match in the results, please select the "Address not listed" option located at the bottom of the listed results. Providing this information is voluntary and will be used to help us locate you when we conduct the follow-up survey.)

```
Title:
-9 = - Select Title -
1 = Mr.
2 = Mrs.
3 = Miss
4 = Ms.
5 = Dr.
Last Name:
```

First Name:
Street Address:
City:
State:
ZIP Code:
Foreign Country:
Cell Phone:
Home Phone:
Foreign State/Province:
Foreign Zip/Postal Code:
Foreign Address:
Foreign City:

□ Please check here if the address is an international address.

**Help Text:** Provide the requested information for your other contact. Please do not provide information for someone with whom you currently live. Verify the spelling of his or her name, street, and city.

Providing this information is voluntary and will be used to help us locate you when we conduct the follow-up survey.

### **B22GSPS**

What is your spouse's full name (including previous last name, if applicable)? First Name:

Last Name:

Previous Last Name:

**Help Text:** Provide your spouse's first name, last name, and previous last name (if applicable). Verify that the spelling is correct.

#### **B22GSSNINF**

What is your Social Security number?

(This information will be kept in secure and protected data files, and will be separate from the responses you have already provided in this survey. All individually identifiable information supplied by individuals or institutions to a federal agency may be used only for statistical purposes and will not be disclosed or used in personally identifiable form for any other purpose, except as required by law [20 U. S. C. § 9573 and 6 U. S. C. §151]. However, giving us your Social Security number is completely voluntary and there is no penalty for not disclosing it.)

(Please enter the number without any dashes.)

**Help Text:** Your Social Security number may be used to:

- collect additional data such as financial aid, student records, and related information from your institution and other sources, such as student loan databases and admissions testing agencies, and
- locate you when we conduct the follow-up survey.

### **INCTYP**

To show our appreciation for completing the survey today, we would like to send you \$[incentive amount], payable by PayPal or check. Please indicate your preferred payment type.

- 1 = PayPal. The \$[incentive amount] PayPal payment will be sent via e-mail within the next few hours.
- 2 = Check. Please allow up to 4 weeks for processing and delivery of the \$[incentive amount] check payment.
- 3 = No, thanks. Decline the incentive.

**Help Text:** You will receive an e-mail from PayPal notifying you of the transfer. If you do not have a PayPal account, you will be prompted to create an account to claim the funds. There is no fee to create a PayPal account or receive funds.

If you do not want to receive the incentive, select No, thanks. I decline the incentive.

# **PAYPAL**

Please provide your e-mail address to receive your PayPal payment.

(Clicking below will process your PayPal payment.)

Some companies deactivate and recycle e-mail accounts after a period of inactivity (i.e., no login activity). Please be sure to provide an e-mail address to an active e-mail account that you can access, so you are able to claim the payment.

**Help Text:** If you do not have a PayPal account, enter your preferred e-mail address. You will receive an e-mail from PayPal notifying you of the transfer and you will be prompted to create an account to claim the funds.

There is no fee to create a PayPal account or to receive funds.

#### INCENT

Please select the address to which you would like the \$[incentive amount] check mailed. Allow 4 weeks for delivery.

- 1 = [Address 1]
- 2 = [Address 2]
- 3 = [Parent address 1]
- 4 = [Parent address 2]
- 5 = [Other address 1]
- 6 = Provide a different address

**Help Text:** Check the address information for the correct spelling of street and city. If the address you would like the incentive check mailed to needs correction, select Provide a different address so we can collect the corrected address on the next screen.

If you would like your incentive check mailed to an address that is not provided, select Provide a different address.

## **INCENTADDR**

[If INCENT = 6 or missing]

Please provide the address to which you would like the \$[incentive amount] check mailed. Allow 4 weeks for delivery.

(Please provide the address in the textbox. If you are unable to find a match in the results, please select the "Address not listed" option located at the bottom of the listed results.)

# [else]

To show our appreciation for completing the survey today, we would like to send you a \$[incentive amount] check. Please provide the address to which you would like the check mailed. Allow 4 weeks for delivery.

(Please provide the address in the textbox. If you are unable to find a match in the results, please select the "Address not listed" option located at the bottom of the listed results.)

First Name:

Last Name:

Address (street address or PO box):

Address Line 2:

City: State:

ZIP code:

☐ Please check here if the address is an international address.

Foreign Address:

Foreign City:

Foreign State/Province:

Foreign Country:

Foreign Zip/Postal Code:

**Help Text:** Provide the requested information for the address to which you would like the incentive check mailed.

Verify the spelling of the street and city.

### **INCENT1**

[If user chooses payment by check]

Thank you for providing your address information. Your check should arrive in about 4 weeks.

[Else if user chooses PayPal and the submission was successful]

Your incentive was successfully submitted. Please check your e-mail for more information.

[Else if user chooses PayPal and the submission was unsuccessful]

There was an issue submitting your incentive via PayPal. We apologize for the inconvenience. We will attempt to resubmit your incentive and will contact you if the problem persists. If you have any questions or concerns, please contact us at XXX-XXXX or xxxxx@rti.org.

[Else]

Thank you.

Instruction for all question wording conditions:

(Click "Next" to complete the survey.)

**Help Text:** Click Next to complete the survey.

REINTSEL

[If USERMODE = WEB]

You have been selected for participation in a quality control survey. We'd like for you to return to this website in a few weeks and go over a small number of your responses. The survey takes about 10 minutes and as a token of our appreciation, you will receive \$5. The purpose of this second, much shorter survey is to determine how well our questions collect reliable information. Please enter your e-mail address and telephone number below. We will contact you when it is time to return for the short survey.

# [else]

You have been selected for participation in a quality control survey. We'd like to call you back in about four weeks and go over a small number of your responses. The survey takes about 10 minutes and as a token of our appreciation, you will receive \$5. The purpose of this second, much shorter survey is to determine how well our questions collect reliable information. What is the best number at which to reach you?

E-mail address
Telephone number
Best day to call
Best time to call
Decline to participate

**Help Text:** We need your assistance to ensure that this survey collects reliable information. By providing the requested information and agreeing to participate in a short quality control survey, you will help us with the reliability of the survey questions.

### **B22GENDB**

If you have any additional comments about your overall experience participating in the BPS survey, please provide them now.

**Help Text:** If you have any questions or concerns, please contact us at XXX-XXX-XXXX or at xxxxx@rti.org.

# **END**

On behalf of the U. S. Department of Education, thank you for your time and cooperation. We greatly appreciate your participation in this study.

**Help Text:** This is an informational screen only. Click the Finish button.