Attachment #1:

Individual Survey

- 1. Where do you live in the region ("your area")? [Drop down with all cities and towns in region]
- 2. What do you like best about the outdoor environment in your area? [Character-limited space to add text]
- 3. What do you think are the biggest problems for the outdoor environment in your area? [Character-limited space to add text]
- 4. How does the outdoor environment impact you and your family's health in your area?
- 1 Very negatively
- 2 Somewhat negatively
- 3 Sometimes negatively/Sometimes positively
- 4 Somewhat positively
- 5 Very positively
- 5. How would you rate the safety of your drinking water?
- 1 Very unsafe
- 2 A little unsafe
- 3 Adequate
- 4 Fairly safe
- 5 Very safe
- 6. How do would you describe the condition of rivers, lakes, and/or beaches in your town?
- 1 Very polluted
- 2 A little polluted
- 3 Adequate
- 4 Fairly clean
- 5 Very clean
- 7. How impacted have you been by flooding in your area?
- 1 Deeply impacted
- 2 Moderately impacted
- 3 Slightly impacted
- 4 Not impacted
- 8. Do you have public access outdoor spaces (e.g., parks, streams, lakes, beaches) within a mile of your area?
- 1 No options
- 2 Very few options
- 3 Moderate options
- 4 Many options


1 - Very poor 2 - Poor 3 - Fair 4 - Good 5 - Very good
 10. How concerned are you about your ability to fish, hunt, or harvest wild resources in your area based on the condition of the outdoor environment? 0 – I don't fish, hunt, or harvest 1 – Not at all concerned 2 – Slightly concerned 3 – Somewhat concerned 4 – Moderately concerned 5 – Extremely concerned
 11. How often do you use public outdoor spaces in your area? 1 – Never 2 – Rarely 3 – Occasionally 4 – A moderate amount 5 – A great deal
 12. How often do you choose to visit outdoor areas outside your local area (that is, in other parts of the state)? 1 – Never 2 – Rarely 3 – Occasionally 4 – Almost every time 5 – Every time
 13. How often do you get to share your perspective to local leaders about the outdoor environment and its impact on your health? 0 – I don't know 1 – Never 2 – Rarely 3 – Sometimes 4 – Very often
14. Please evaluate this statement: "I trust my local leaders to work in the best interest of my family and community."1 - Usually not true2 - Barely true


3 - Occasionally true 4 - Often true 5 - Usually true

9. How would you rate the quality of the outdoor spaces in your area (e.g., cleanliness, safety, natural beauty)?


 15. What values are important to you about your property (rental or owned)? Pick all that apply. Place to live Place to visit Financial asset Pass on to children Preserve natural landscape and setting Other 16. What impact has new land development (e.g., new houses, commercial buildings) had on your area?
 1 - Very negative 2 - Somewhat negative 3 - Sometimes negative/Sometimes positive 4 - Somewhat positive 5 - Very positive
 17. Which special features of your area are important to you to preserve for future residents? Pick all that apply. Homestead/family history Culture, tradition, heritage Wildlife observation and resources Forestry or agricultural use Topographical or geological Stream frontage, ponds, water access, etc. Other
 18. What impact do you feel public art (like murals) have in your community? 1 - Very negative 2 - Somewhat negative 3 - Sometimes negative/Sometimes positive 4 - Somewhat positive 5 - Very positive
 19. Do you feel satisfied with your access and/or your family's access to environmental education and experiences in outdoors? 1 – Not at all satisfied 2 – slightly satisfied 3 – moderately satisfied 4 – Very satisfied 5 – Extremely satisfied
 20. How concerned are you about having to move your residence, get a new job, or change the places you visit based on the condition of the outdoor environment? 1 – Not at all concerned 2 – Slightly concerned 3 – Somewhat concerned 4 – Moderately concerned 5 – Extremely concerned

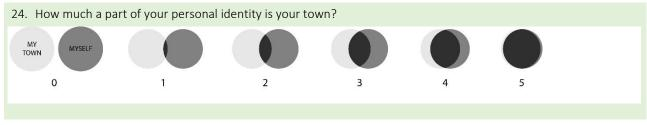
21. How much a part of your personal identity is nature?





23. How much a part of your personal identity is Narragansett Bay?





- 25. How long have you lived in your town?
- 1 0-2 years
- 2 3-5 years
- 3 6-10 years
- 4 10 + years
- 26. How likely are you to continue to live in your town in the next 10 years?
- 1 Extremely unlikely
- 2 Unlikely
- 3 Neutral
- 4 Likely
- 5 Extremely likely
- 27. We would love to hear in your own words: What improvements do you think are most important for the outdoor environment in your area?

[Character-limited space to add text]

28.	We want you	u to stay involved. What would be the best ways for you to continue being involved in representing			
	your family and community's needs in the Narragansett Bay Estuary Program's Vision 2032 planning? (select				
	that apply)				
		Share this survey with my family/peers/co-workers/neighbors.			
		Get updates via this website.			
		Get updates via social media.			
		Talk/email with Narragansett Bay Estuary Program staff.			
 Participate in Vision 2032 meetings (open-to-public and virtually hosted on Zoom). Gather my peers/co-workers/neighbors for a listening session on the topics in this sure 		Participate in Vision 2032 meetings (open-to-public and virtually hosted on Zoom).			
		Gather my peers/co-workers/neighbors for a listening session on the topics in this survey (please			
		inquire directly).			
		Other			
		Other			
		I'm not interested in staying involved.			

Organizational Survey

What is the current geographic focus for your organization? [Map using ArcGIS Survey that enable respondents to identify the geography they serve]				
				[Option to upload a shapefile, if technology supports it]
What topics have been your priority over the last three years? Select all that apply.				
☐ Water quality.	☐ Public health.			
☐ Wastewater/septic.	☐ Farming.			
☐ Stormwater.	☐ Fishing.			
☐ Habitat.	☐ Forestry.			
☐ Wildlife.	☐ Business.			
☐ Climate.	☐ Environmental justice.			
☐ Land use.	☐ Cultural resources.			
☐ Energy.	☐ History/heritage resources.			
Other:	Other:			
What types of work have been your priority over the last three years? Select all that apply.				
☐ Convening.	, □ Data analysis.			
☐ Planning.	, □ Fundraising.			
☐ Engineering.	☐ Economic development.			
☐ Construction.	☐ Community development.			
☐ Project management.	□ Legal.			
☐ Restoration	☐ Advocacy.			
☐ Preservation				
☐ Natural Resource managemen	t. □ Job training.			
☐ Monitoring.	☐ Art.			
☐ Research.	☐ Citizen/volunteer initiatives			
Other:				
What are the higgest shallonges you fee	a in advancing vous mission? Coloct all that apply			
What are the biggest challenges you face in advancing your mission? Select all that apply. ☐ Information/data deficiencies.				
☐ Inadequate solutions to proble	ems.			
☐ Insufficient regulations.				
\square Lack of economic drivers.				
☐ Short staff or internal capacity.				
☐ Not enough funding for programs or projects.				
☐ Lack of public awareness.				
☐ Apathy / behavior change barriers.				
☐ Lack of contact with decision-r				
□ Oth an				

6.	What are five actions related to the broad categories of water quality, wildlife, and quality of life your organizations would like to see over the next ten years that could help advance your mission? [Character-	
	limited space to add text below]	
	a	
	b	
	c	
	d	
	e	
7.		
	☐ I'm not interested in staying involved.	

PRA Burden Statement:

This collection of information is approved by OMB under the Paperwork Reduction Act, 44 U.S.C. 3501 et seq. (OMB Control No. 2010-0042). Responses to this collection of information are voluntary. An agency may not conduct or sponsor, and a person is not required to respond to, a collection of information unless it displays a currently valid OMB control number. The public reporting and recordkeeping burden for this collection of information is estimated to be approximately 15 minutes per response. Send comments on the Agency's need for this information, the accuracy of the provided burden estimates and any suggested methods for minimizing respondent burden to the Regulatory Support Division Director, U.S. Environmental Protection Agency (2821T), 1200 Pennsylvania Ave., NW, Washington, D.C. 20460. Include the OMB control number in any correspondence. Do not send the completed form to this address.

Attachment #2:

Respondent pool for surveys includes those who steward, reside, work, or visit our region, as defined by the following list of towns.

Abington, MA Attleboro, MA Auburn, MA Avon, MA Barrington, RI Bellingham, MA Berkley, MA Blackstone, MA Boylston, MA Bridgewater, MA Bristol, RI Brockton, MA Burrillville, RI Carver, MA Central Falls, RI Coventry, RI Cranston, RI Cumberland, RI Dartmouth, MA Dighton, MA Douglas, MA

East Bridgewater, MA
East Greenwich, RI
East Providence, RI
Easton, MA
Exeter, RI
Fall River, MA
Foster, RI
Foxborough, MA
Franklin, MA

Freetown, MA
Glocester, RI
Grafton, MA
Halifax, MA
Hanson, MA
Holbrook, MA
Holden, MA
Hopedale, MA
Hopkinton, MA, MA
Jamestown, RI
Johnston, RI

Kingston, MA
Lakeville, MA
Leicester, MA
Lincoln, RI
Little Compton, RI
Mansfield, MA
Mendon, MA
Middleborough, MA
Middletown, RI

Millbury, MA
Millville, MA
Narragansett, RI
New Bedford, MA
Newport, RI
Norfolk, MA

Milford, MA

North Attleborough, MA North Kingstown, RI North Providence, RI North Smithfield, RI Northbridge, MA Norton, MA Oxford, MA Pawtucket, RI Paxton, MA Pembroke, MA Plainville, MA Plymouth, MA Plympton, MA Portsmouth, RI Providence, RI Raynham, MA Rehoboth, MA

Rochester, MA

Rockland, MA

Seekonk, MA

Smithfield, RI

Somerset, MA

Shrewsbury, MA

Sharon, MA

Scituate, RI

South Kingstown, RI Stoughton, MA Sutton, MA Swansea, MA Taunton, MA Tiverton, RI Upton, MA Uxbridge, MA Walpole, MA Warren, RI Warwick, RI Webster, MA

West Boylston, MA
West Bridgewater, MA
West Greenwich, RI
West Warwick, RI
Westborough, MA
Westport, MA
Weymouth, MA
Whitman, MA
Woonsocket, RI
Worcester, MA
Wrentham, MA