Notice regarding Section 508 of the Workforce Investment Act of 1998: Section 508 of the Workforce Investment Act of 1998 requires that all U.S. Federal Agencies make their web sites fully accessible to individuals with disabilities. See 29 U.S.C. §794d. While the Trademark Electronic Application System (TEAS) forms do comply with Section 508, the PDF preview of the TEAS forms currently do not meet all standards for web accessibility. If you cannot access a TEAS form preview or have any questions about this notice, please contact the Trademark Assistance Center (TAC) at 1-800-786-9199 (select option#1), Monday-Friday, 8:30 a.m. to 8 p.m., ET.

PTO-1597 Approved for use through xx/xx/20xx. OMB 0651-0055 U.S. Patent and Trademark Office; U.S. DEPARTMENT OF COMMERCE Under the Paperwork Reduction Act of 1995, no persons are required to respond to a collection of information unless it contains a valid OMB control number

Section 7 Request

TEAS - Version 7.6

For more information regarding any of the following questions or topics, either go to <u>HELP</u> or click on the underlined word. You may use the following Section 7 Request form *only* to request:

- Correction of an immaterial error in a registration that was the fault of the USPTO, or which occurred in good faith through the owner/holder of the registration;
- Amendment "for good cause" of a registration; or
- A new registration certificate if a new owner/holder exists.

WARNING: You may not request, using this form, the correction of a USPTO error that would result in a material change to the registration. See <u>TMEP § 1609.10(a)</u> for information on correcting a USPTO error that would materially change the registration. Also, if the original filing basis was Section 66(a), you may **not** use this form to amend any owner/holder information. Changes in ownership must be directed to the International Bureau.

NOTE: Because original and certified copies of certificates of registration are not required for Section 7 requests, owners/holders may use this electronic form without separate submissions. All original and certified copies are scanned into the USPTO database *and then discarded*; accordingly, owners/holders are advised not to submit them.

Please answer all of the questions below to create a Section 7 Request form showing only sections relevant to you. You must answer each question carefully, since the displayed form will correspond directly to the information provided.

TIMEOUT WARNING: You're required to log back in after 30 minutes of inactivity. This ensures the USPTO complies with mandatory federal information security standards and protects user information. After 25 minutes of inactivity, you will be prompted to continue your session. If you do not continue within 5 minutes, the session will end, you will be logged out of your USPTO.gov account, and you will lose any unsaved data in the form. Please have all of your information ready before you start.

Required fields are indicated with an asterisk (*).

STEP 1: You may only use this form if the USPTO system shows that the mark is registered and the registration is currently "active." **STEP 2:** Enter registration number or access saved form:

Registration Number:

(required only if preparing a Section 7 Request for the first time; if you have already saved a form, use the option below) WARNING: Be sure you are entering a registration number and NOT a serial number.

OR

To upload a previously saved form file, first review the TEAS Help instructions for accessing previously saved data and then use the "Browse..." button below to access the form file saved on your computer. WARNING: Failure to follow the TEAS Help instructions will result in the inability to edit your data.

A correction or amendment under Section 7 of the Trademark Act only affects information appearing on the certificate of registration. If the information being corrected or amended is not on the certificate, it is not processed as a correction or amendment under this section.

A request to correct a registration may be submitted to correct immaterial errors on the certificate, whether caused by the owner/holder or the USPTO. A request to amend a registration may be submitted to request

CONTACT:

For general trademark information or help navigating the forms, email <u>TrademarkAssistanceCenter@uspto.gov</u>, or telephone 1-800-786-9199 (press 1).

If you need help resolving **technical glitches**, email <u>TEAS@uspto.gov</u>. Please include in your email your phone number, serial or registration number, and a screenshot of any error message you may have received.

Status Check:

The status of the filing is available in the Trademark Status & Document Retrieval System (TSDR)72 hours after filing.

Instructions:

To file the Section 7 Request form electronically, please complete the following steps:

- 1. Fill out all fields for which information is known. Fields with a * symbol are mandatory for filing purposes and must be completed.
- 2. Sign the response form on the Signature Page. If the desired signatory is not available to sign the application, there are three options available:
 - 1. To electronically forward the Signature Page to the signatory, use the Text Form option on the Signature Page for an electronic signature.
 - 2. To mail or fax to the signatory, use the Handwritten pen-and-ink signature option on the Signature Page for the traditional "pen-and-ink" signature.
 - 3. To electronically save the form, use the Save Form option on the Validation Page.
- 3. Validate the form by selecting the "Continue" button on the Signature Page.
- 4. On the Validation Page, it is critical to confirm that all information is displayed properly immediately before filing, regardless of the appearance of the data at any point earlier in the process.
- 5. Click on the Pay/Submit button at the bottom of the Validation Page. If a fee payment is required, this will allow you to choose from 3 different payment methods: credit card, automated deposit account, or electronic funds transfer. Access the proper screen for payment, and make the appropriate entries. If your transmission is successful, you will receive a SUCCESS! Page.
- 6. An email acknowledging receipt of the submission (a filing receipt) will be sent to the Primary Email Address for Correspondence.

Registration Number

Mark

Owner/Holder Information

Email Address:

Attorney Information

Email Address:

Primary Email Address for Correspondence

Warning: This is the email address currently of record in the USPTO database. If it is not the email address of either the appointed attorney, if any, otherwise the owner, it must be updated.

Secondary Email Address(es) (Courtesy Copies)

Updates to the owner's/holder's and appointed attorney's address(es) can be made within this form. If no attorney is appointed, the owner's/holder's email address is the Primary Email Address for Correspondence.

STEP 3: If preparing a new request form, carefully answer each question below to build the appropriate form.

1. Do you want to <u>amend your mark</u>?

NOTE: While minor changes in the mark are sometimes permitted, any material alteration will NOT be permitted and will result in a refusal being issued on that ground. If submitting a new mark image, it must be in the JPG format (whereas other image attachments may be in either the JPG or PDF format).

NOTE: Effective June 21, 2012, where an amendment involves a change in the mark, a new specimen must be provided for each class of goods/services/collective membership organization in a multiple class registration.

WARNING: If you are proposing an amendment to your mark, you must also consider whether you should request conforming amendments to any other information in the registration affected by the proposed amendment, by answering Question #2, below, as YES.

 \bigcirc \bigcirc No Yes

2. Do you want to correct or change any additional statement(s) about the mark that appear(s) on the registration certificate, e.g., a disclaimer, translation, or claim of a prior registration? [Click link to view full range of possible statements available within this section.]

NOTE: If you wish for any reason to attach a file within this form, you must do so within the "miscellaneous statement" portion of the additional statement section, which allows for both free-entry of text and/or a jpg/pdf attachment.

NOTE: You may use this form to correct a mistake(s) in a registration due to an error by the USPTO or the owner/holder of the registration that does not result in a change that would require republication; e.g., a correction to add a statement that published correctly, but was then inadvertently omitted from the registration certificate, or correction of a typographical error in a statement printed on the registration. *See* TMEP § 1609.10(a) for information on correcting a USPTO error that would materially change the registration.

 \odot \mathbf{O} Yes No

3. Do you need to correct/change an existing classification number; correct/delete items in the identification goods/services/the nature of the collective membership organization; delete a class entirely; and/or correct/modify dates of use?

 \bigcirc Yes No

4. Do you need to correct information pertaining to the basis for filing/registration of the mark?

 \mathbf{O} Yes No

STEP 4: If you have confirmed that the answers to the above questions are correct, click on the "Continue" button.

EXPLANATION OF FILING

NOTE: You must include as part of this filing the background information and detailed facts explaining the reason for this request, namely: (1) whether the request is for a correction, an amendment, or a new certificate due to new ownership; and (2) the exact nature of the requested change, even if data related to that change is provided elsewhere within the form. NOTE: If requesting a correction, within the detailed facts you must either specifically: (1) allege USPTO error; or (2) acknowledge owner/holder error and explain how the error occurred in good faith. The declaration that will appear at the end of this form must be signed if you are requesting an amendment or a correction due to owner/holder error. If requesting a **new certificate**, you must explain the new ownership.

		Owner/Holder Information
Instructions: Update the mailing address, if needed. The	e address entered on this page	e is publicly viewable in the USPTO's <u>TSDR</u> database and is presumed to be the owner's/holder's do
* Name	previously done so; (2) delet use the following format: La	appear in the box above, before filing you must: (1) submit a change of name <u>document/assignment</u> te the name that appears immediately above; and (3) type in the name of the current owner/holder of ast Name, First Name Middle Initial or Name, if applicable. Registrations with Multiple Owners: button above (top) that appears to the left of the words "Select this button to modify the current ow
DBA (doing business as) AKA (also known as) TA (trading as) Formerly		
 <u>Entity Type</u> <u>Individual</u> <u>Corporation</u> 		
 Limited Liability Company Partnership Limited Partnership Joint Venture Sole Proprietorship Trust Estate Other 	State or Country/Region/Jurisdic tion/U.S. Territory of Incorporation	If U.S. Corporation State OR If non-U.S. Corporation Note: You may correct an error or omission in the original listing. However, if the State/Country of should file an assignment document form PTO-1594.
* <u>Mailing Address</u> (Entered address is publicly viewable in the USPTO's <u>TSDR</u> database. This address must be capable of receiving mail and may be your street address, a P.O. box, or a "care of" address.)	5	r entry here, and for all remaining fields within this overall section, to no more than 40 characters (e some words, e.g., St. instead of Street. Failure to do so may result in an undeliverable address, due
Internal Address		
* City	NOTE: You must limit you	r entry here to no more than 22 characters.
* State (Required for U.S. owners/holders only)		Is part of the "City" entry any information related to geographical regions (e.g., provinces) not found and then the geographical region, separated by a comma (e.g., Toronto, Ontario). In most instances, ound, below.

* Country/Region/Jurisdiction/U.S.

lomicile.

ent and recordation form if you have not of the registration. NOTE: If an individual, s: You must follow steps (1)-(3) and wner/holder information."

of Incorporation has actually changed, you

(the storage limit for the USPTO database). e to truncation at the 40 character limit.

nd in the dropdown lists for "States" or , you will then also have to select the country

Territory

* Zip/Postal Code

(Required for U.S. and certain international addresses)

Domicile Address

(Entered address is not publicly viewable in the USPTO's **TSDR** database unless it is the same as the mailing address. If your mailing address is not your domicile, you must enter the number, street, city, state, country or U.S. territory, and if applicable, zip/postal code of your domicile address. In most cases, a P.O. box, "care of" address, or similar variation is not acceptable as a domicile address.)

Phone Number

Fax Number

* Email Address


Confirm that the email address is correc before continuing. The owner email address is not publicly viewable in the USPTO's TSDR database.

United States	-

Uncheck this box if the Domicile Address and mailing address of the applicant owner/holder are NOT the same.



Indicate place you reside and intend to be your principal home (for individual) or your principal place of business (for entity).



The owner/holder is required to provide an email address and keep that address current with the USPTO. If the owner/holder is represented by a U.S.-licensed attorney, only the attorney's email address will be used for correspondence by the USPTO.

NOTE: The owner/holder or the owner's/holder's attorney acknowledges that he or she is solely responsible for receiving USPTO emails. Additionally, the owner/holder or the owner's/holder's attorney is responsible for periodically checking the status of the application/registration using the Trademark Status & Document Retrieval (TSDR) system. USPTO notices and office actions issued in this application/registration can be viewed online using TSDR. The USPTO is not responsible for any failure to receive a USPTO-issued email due to the receiver's security or anti-spam software, or any problems with the receiver's email system

Mark Information

NOTE: While minor changes in the mark are *sometimes* permitted under Section 7, any material alteration of the mark will NOT be permitted and will result in the denial of the request on that ground.

If you have read and understood the above notice, you must check this box before you enter the proposed amended mark.

* Click the appropriate circle to indicate the Mark type:
Standard Characters
Special Form (Stylized and/or Design)
Sound Mark

Use this section if you wish to modify a word(s), letter(s), punctuation, and/or number(s) with **no** design element **and** without claim to any particular font style, size or color.

Add/Modify the <u>Standard Characters</u> mark here: (Note: The entry can be in capital letters, lower case letters, or a combination thereof.)



NOTE: After previewing the USPTO-generated image, if you object to the display of the mark, then you must use "Special Form (Stylized and/or Design)" option. Therein, you could attach your own image file and check a box to claim standard characters. However, the appropriateness of the standard character claim would later be determined as part of the examination of the application. For how the USPTO determines what the display of the entered mark will be, click here.

Click the appropriate circle to indicate the Mark type: 🔍 Standard Characters Special Form (*Stylized and/or Design*) ^O Sound Mark

Click on the "Browse/Choose File" button to select a properly-sized JPG image file (the only accepted format) from your local drive. This image should show the mark exactly as you would wish the mark to appear on your registration certificate, if the mark registers. If you are claiming color, you **must** submit a color image; otherwise, the image must be clear <u>black and white</u>. After the file name appears in the window, click on the "Attach" button to upload the file into the application. A "thumbnail" version of the image will then display directly within the form. WARNING: The image size cannot exceed 5 megabytes per attachment.

Enter any word(s), letter(s), punctuation, and/or number(s) that appear in your mark here:

NOTE: Do **NOT** enter any word(s), letter(s), punctuation, and/or number(s) that do not appear in the attached image file. Leave this space blank if your mark consists only of design elements. The image file **must** include **all** elements of the mark; i.e., if your mark consists of a design and word(s), letter(s), punctuation, and/or number(s), the image file must include all of these elements. Any entry in the literal element field that is not found in the attached image file will **not** be considered part of the mark.

* If claiming color as a feature of the mark, list the colors below, including black, gray and/or white if actual "colors" within the mark (e.g., enter red, white, and blue). Begin the entry with a lower-case, NOT an upper-case, letter. (Entry required for color marks only.)



The color(s)

is/are claimed as a feature of the mark.

 \square

If other than a mark in standard characters and you are NOT claiming color as a feature of the mark, you must: (1) check this box; and (2) remove all data that may appear in the color(s) claimed field, above, even if a statement therein is factually correct; under this scenario, the field must be completely blank. **NOTE**: Check the box *only* if you believe your image is black, and white, yet you received after clicking the "CONTINUE" button an ERROR about color within the mark (perhaps because the image consists of too much grayscale); otherwise, do not check this box, because the attached image was automatically accepted as black and white.

* Enter a complete and accurate description of the entire mark below, being sure to include ALL literal elements and/or design elements that are found in the attached mark image, but NOT including any element not appearing in the image. If a color mark, you must specify the color(s) that are part of the mark, including black, gray and white, and also state the location thereof in the mark image (reference any wording in mark and/or design element(s)), and if a color mark, also include the nature and location of the color; i.e., you should specifically state where each color is located within the mark.

The mark consists of: (do NOT repeat this language)

	4	
		-
	▶	

. (end period is automatic)

NOTE: A description of the mark is required for **ALL** marks that are in a special form (i.e., for *any* mark not in standard characters). You must enter a description even if what the mark represents is immediately clear, e.g., "the letter C." The description must be for the complete mark, and not simply of any design element; i.e., if the mark includes a literal element, that must be referenced here, even if already separately stated in the "literal element" field, above. Also, for any color mark, the description of the mark **must** include the nature and location of the color; i.e., you must specifically state where each color is located within the mark, e.g., "a bird with a red body, blue wings, and yellow beak."

NOTE: Do **NOT** include as part of the description either the words "The mark consists of" or a final period, because that introductory wording and the punctuation will automatically be added after validation; otherwise, the overall description will have improper repetitions. Also, begin the entry with a lower-case, **NOT** an upper-case, letter.

Click the appropriate circle to indicate the Mark type: O		Standard Characters		Special Form (Stylized and/or Design)	•	Sound Mark
---	--	---------------------	--	---------------------------------------	---	------------

Click on the "Browse/Choose File" button to select the sound file (.WAV, .WMA, .MP3, or .AVI file) from your local drive.

Enter any word(s), letter(s), punctuation, and/or number(s) that appear in your mark here:

NOTE: Do **NOT** enter any word(s), letter(s), and/or number(s) that do not appear in the attached image file. Leave this space blank if your mark consists only of design elements. The image file **must** include **all** elements of the mark; i.e., if your mark consists of a design and word(s), letter(s), and/or number(s), the image file must include all of these elements. Any entry in the <u>literal element</u> field that is not found in the attached image file will **not** be considered part of the mark.

* Enter a complete and accurate <u>description</u> of the entire mark below, being sure to include ALL <u>literal elements</u> and/or design elements that are found in the attached mark image, but NOT including any element not appearing in the image. If a color mark, you must specify the color(s) that are part of the mark, including black and white, and also state the location thereof in the mark image. **The mark consists of: (do NOT repeat this language)**



. (end period is automatic)

NOTE: A description of the mark is required for **ALL** marks that are in a special form (i.e., for *any* mark not in standard characters). You must enter a description even if what the mark represents is immediately clear, e.g., "the letter C." The description must be for the complete mark, and not simply of any design element; i.e., if the mark includes a literal element, that must be referenced here, even if already separately stated in the "literal element" field, *above*. Also, for any color mark, the description of the mark **must** include the nature and location of the color; i.e., you must specifically state where each color is located within the mark, *e.g.*, "a bird with a red body, blue wings, and yellow beak."

NOTE: Do **NOT** include as part of the description either the words "The mark consists of" or a final period, because that introductory wording and the punctuation will automatically be added after validation; otherwise, the overall description will have improper repetitions. Also, begin the entry with a lower-case, **NOT** an upper-case, letter.

*<u>Specimen File</u>

The owner/holder of the registration **must** submit a specimen showing use of the proposed mark, as amended, **for each class** in the registration. A specimen is required even if the mark originally registered under Section 44(e), based on a foreign registration. The following statement must be made of record by checking the box:

 \square

The attached specimen was in use in commerce on or before the filing date of this request. The declaration under 37 C.F.R. § 2.20 at the end of this request supporting this use will be signed by the owner/holder

or a person properly authorized to sign on behalf of the owner/holder.

Click on the 'Attach' button to select the file in JPG/PDF format (not exceeding 5 megabytes per attachment) or .WAV, .WMA, .MP3, .MPG, or .AVI format (not exceeding 5 megabytes for sound files or 30 megabytes for motion files). WARNING: Submission of an overall request as a PDF file is NOT permissible; i.e., do not use this section, or any other section, of the form to attach a multiple-page document consisting of arguments, evidence,

WARNING: Submission of an overall request as a PDF file is NOT permissible; i.e., do not use this section, or any other section, of the form to attach a multiple-page doc revised identifications of goods/services/the collective membership organization, additional statements, etc. For complete requirements concerning PDF files, click <u>here</u>.

0 file(s) attached

Check this box if you are mailing a <u>non-traditional specimen</u> using USPS because it meets the qualifications explained in the hyperlink. Sound and motion specimens are not non-traditional and MUST be submitted using this form. Failure to submit a required specimen through TEAS may result in processing delays and additional fees.

Describe each attached specimen and the class that it applies to:

-
\rightarrow

ADDITIONAL INFORMATION REQUIRED FOR WEBPAGE SPECIMENS:

Enter webpage URL(s) and date(s) of access below if it does NOT appear on the attached specimen.

Enter webpage URL(s) and dates(s) of access below if it does NOT appear on the attached specimen. If your <u>specimen</u> consists of a webpage, provide the webpage URL:

If your <u>specimen</u> consists of a webpage, indicate the date you accessed or printed the webpage:

(MM/DD/YYYY)

ADDITIONAL STATEMENT(S)

NOTE: You may use this section to request changes to correct a mistake in a registration due to either USPTO error or owner/holder error if the correction does not result in a change that would require republication. For example, the following may be permitted: a correction to add a statement that appeared as part of the mark at the time of publication but that was inadvertently omitted from the registration certificate or a correction to a typographical error in a statement printed on the registration certificate. *See* <u>TMEP § 1609.10(a)</u> for information on correcting a USPTO error that would materially change the registration.

An amendment to add any statement that did not appear when the mark published is permissible only if the amendment would not materially alter the mark or significant information related to the mark. If republication would be required, the amendment is a material alteration and will not be permitted. To select a statement, enter any required information specific to your mark (or, if no information must be entered, check the box in front of the existing statement to select it). **NOTE:** Although a declaration will automatically appear at the end of this form, you must sign the declaration only if you are requesting an amendment *or a correction due to owner/holder error*.

DISCLAIMER: No claim is made to the exclusive right to use ______ apart from the mark as shown.

- **<u>STIPPLING AS A FEATURE OF THE MARK</u>**: The stippling is a feature of the mark.
- **<u>STIPPLING FOR SHADING</u>**: The stippling is for shading purposes only.

ACTIVE PRIOR REGISTRATION(S): Applicant claims ownership of active prior U.S. Registration Number(s)

NOTE: Entry must not include any commas, and must be 7 numerals long (if necessary, add leading 0's to number, e.g., 0086417).

and others: Check here to indicate there are additional active prior U.S. Registration Number(s).

The English translation of in the mark is

The wording has no meaning in a foreign language.

TRANSLITERATION: (*NOTE*: Not required for *any* standard character marks.)

The non-Latin characters in the mark transliterate to ______, and this means ______ in English.

The non-Latin characters in the mark transliterate to ______ and this has no meaning in a foreign language.

MEANING OR SIGNIFICANCE OF WORDING, LETTER(S), OR NUMERAL(S):

appearing in the mark means or signifies or is a term of art for in the relevant trade or industry or as used in connection with the goods/services/collective membership organization listed in the application.

appearing in the mark has no significance nor is it a term of art in the relevant trade or industry or as used in connection with the goods/services/collective membership organization listed in the application, or any geographical significance.

INDICATE THE NATURE OF THE §2(f) CLAIM OF ACQUIRED DISTINCTIVENESS

□ §2(f) Whole □ §2(f) In Part

NAME(S), PORTRAIT(S), SIGNATURE(S) OF INDIVIDUAL(S):

The name(s), portrait(s), and/or signature(s) shown in the mark identifies , whose consent(s) to register is made of record.

0 file(s) attached

The name(s), portrait(s), and/or signature(s) shown in the mark does not identify a particular living individual.

MISCELLANEOUS STATEMENT: You may also enter here other information if required for the Section 7 Request and no other section of the form is appropriate. If you wish to DELETE a statement that appears on the certificate, you may indicate that here through a specific instruction.



CLASSIFICATION AND LISTING OF GOODS/SERVICES/COLLECTIVE MEMBERSHIP ORGANIZATION

NOTE: You may use this form to request changes to the listing of the goods/services/collective membership organization to: (1) restrict the identification; (2) delete a class entirely; (3) correct obvious typographical errors; or (4) otherwise change the registration in a way that would not require republication of the mark, but never to add to or broaden the goods/services/nature of the collective membership organization in a registration by amendment or correction. Any request to amend or correct the classification must coincide with the current version of the *Nice Agreement Concerning the International Classification of Goods and Services for the Purposes of the Registration of Marks. See* TMEP § 1609.10(a) for information on correcting a USPTO error that would materially change the registration. **WARNING: Registration Subject to Cancellation for Fraudulent Statements**

Statements made in filings to the USPTO must be accurate; inaccuracies could result in the cancellation of a trademark registration. For example, an owner's/holder's lack of use on **all** goods/services for which use is claimed in a post-registration filing with the USPTO could jeopardize the validity of the registration and result in its cancellation.

Enter information for the Class

Original International Class :

*International Class: ⁰⁰¹ • (Enter class number 001- 045, A, B and 200)

*Listing of Goods/Services/Collective Membership Organization [NOTE: Do not enter a class number or letter or any other code in the field below. You must enter only the common commercial name for the specific goods/services/nature of the collective membership organization associated with the mark. Also, do not include any html or other programming code or language that may create links in the listing of goods/recitation of services/description of the collective membership organization. If you wish to delete the class entirely, then remove all displayed wording, and enter the specific wording "DELETE CLASS ENTIRELY"- do not merely leave the field blank]. For more information about acceptable language for the goods/services, see the USPTO's on-line Goods and/or Services Manual.

▲
-

DATES OF USE

NOTE: Amendment or correction may be made to the dates of use. However, the USPTO will not accept any amendment or correction wherein the amended dates of use are later than the dates that would have been accepted when the underlying application was examined prior to registration. .

Date of First Use of Mark Anywhere		(MM/DD/
at least as early as	YYYY)	×
Date of First Use of Mark Commerce		(MM/DD/
at least as early as	YYYY)	×

BASIS FOR FILING/REGISTRATION

NOTE: If the mark published with the correct basis, but the information did not appear on the registration certificate, the omitted basis(es) may be added under Section 7. In all other cases, only minor corrections are permissible; e.g., to correct the foreign registration number or the country that issued the registration, if supported by the record. Where the omission of a basis at publication is due to USPTO error, and is supported by the record, the omitted basis may be added, but not by using this form. Instead, the registration must be restored to pendency and published with the correct information.

Filing Basis Section 44(d), Priority based on foreign filing:

Foreign Application Number	Note: The USPTO database can only store 19 characters for this field. You should adjust your entry if possible, eliminating any unnecessary
	example.
Date of Foreign Filing	(MM/DD/YYYY)
Country/Region/	
Jurisdiction/U.S. Territory of	
Foreign Application	
Filing Basis Section 44(e	e), Based on Foreign Registration:
Thing Dubis Section The	
Foreign Registration Number	Note: The USPTO database can only store 19 characters for this field. You should adjust your entry if possible, eliminating any unnecessary
	example
Foreign Registration Date	(MM/DD/YYYY)
Date Foreign Registration	
Renewed	(MM/DD/YYYY)
(if applicable)	
Expiration Date of Foreign	
Registration	(MM/DD/YYYY)
Country/Region/	

leadings 0s or country abbreviations, for

leadings 0s or country abbreviations, for

Luis listice /IIC Trusterers of	
Jurisdiction/U.S. Territory of Foreign Registration	
	ATTORNEY INFORMATION
* <u>Attorney Name</u>	
<u>Firm Name</u>	
Docket/Reference Number	NOTE: You must limit your entry here to no more than 12 characters.
* Day Mambarship	* Year of Admission SelectYear * U.S. State/Commonwealth/Territory
* <u>Bar Membership</u>	* Membership Number You must enter "N/A" or a membership/registration number if your U.S. state, commonwealth, or territory issues one. This number is no You must limit your entry here to no more than 40 alphanumeric characters.
	* The attorney of record is an active member in good standing of the bar of the highest court of a U.S. state, the District of Columbia
Other Appointed Attorney(s)	
<u>Recognized Canadian</u> <u>Attorney/Agent</u>	
Internal Address	
* <u>Street Address</u>	NOTE: You must limit your entry here, and for all remaining fields within this overall section (except City, see <i>below</i>), to no more than USPTO database). You may need to abbreviate some words, e.g., St. instead of Street. Failure to do so may result in an undeliverable ad limit.
* <u>City</u>	NOTE: You must limit your entry here to no more than 22 characters.
(Required for U.S. attorneys)	Ohio NOTE: You must include as part of the "City" entry any information related to geographical regions (e.g., provinces) not found in the definition of the city and then the geographical region, separated by a comma (e.g., Toronto, Ontario). In most instances, you will then also have region is found, below.
* <u>Country/Region/</u> Jurisdiction/U.S. Territory	United States
* <u>Zip/Postal Code</u> (Required for U.S. and certain international addresses)	
Phone Number	
<u>Fax Number</u>	

ot viewable in TSDR.

ia, or any U.S. Commonwealth or territory.

n 40 characters (the storage limit for the ddress, due to truncation at the 40 character

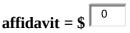
dropdown lists for "States" or "Countries." we to select the country within which the

	The appointed attorney's email address must be provided and kept current with the USPTO.
	* Email Address NOTE: The owner/holder or the owner's/holder's attorney acknowledges that he or she is solely responsible for receiving USPTO emails. A owner's/holder's attorney is responsible for periodically checking the status of the application/registration using the <u>Trademark Status & Downer's/holder</u> 's attorney is not responsible for any fa due to the receiver's security or anti-spam software, or any problems with the receiver's email system.
(1) return	NEW CORRESPONDENCE INFORMATION The changes to the Primary Email Address for Correspondence below, either In to the Owner Information section (if no attorney has been appointed) and enter the change, or The Attorney Information section of the form to enter the change (if an attorney has been appointed).
Name	
	Primary Email Address for Correspondence
	Secondary Email Address(es) (Courtesy Copies)
<u>Email</u>	
<u>Address</u>	Only the Primary Email Address for Correspondence is used for official communication by the USPTO. If an attorney has been appointed, the USPTO will correspondence otherwise the USPTO will correspond with the owner/holder. The owner/holder or the appointed attorney must keep this email address current with the USPTO. NOTE: I understand that (1) a valid email address must be maintained by the owner/holder and the applicant owner's/holder's attorney, if appointed, for correspondence must be submitted via the Trademark Electronic Application System (TEAS).
	FEE INFORMATION
	The fee to amend or correct a registration due to a mistake by the owner/holder of the registration is \$100 per registration.
	Number of Classes x \$250 (per class) for deleting goods and/or services, and/or classes after submission and prior to acceptance of a section 8 af
Amount	TOTAL AMOUNT = \$
	I hereby elect <i>not</i> to submit any fee. I believe no fee is required because I am seeking to correct an immaterial, e.g., clerical, error that was the fault of owner/holder. I understand that the USPTO may, upon later review, require a fee payment.
	SIGNATURE(S)
Click to	choose ONE <u>signature method</u> :
	Sign electronically <u>directly</u> on this response form Email <u>Text Form</u> to second party for electronic signature <u>Handwritten pen-and-i</u>
	ctronically sign this document, enter any alpha/numeric characters (letters/numbers) of your choosing, preceded and followed by the forward slash (/) symbol. Most

. Additionally, the owner/holder or the Document Retrieval (TSDR) system. USPTO failure to receive a USPTO-issued email

spond ONLY with the appointed attorney;

ndence and (2) all official trademark



of the USPTO, rather than the fault of the

<u>d-ink signature</u>

st signatories enter their name between the

DECLARATION SIGNATURE

The undersigned has elected not to submit the signed declaration, believing no supporting declaration is required under the Trademark Rules of Practice. The undersigned acknowledges that the USPTO may, upon later review, require a signed declaration.

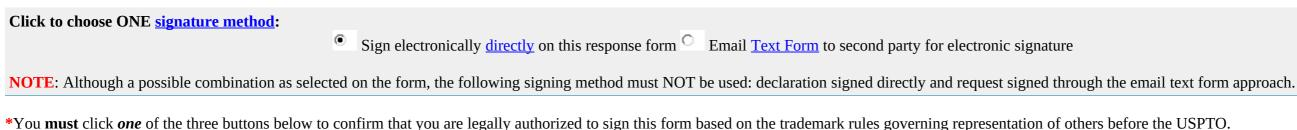
WARNING: A signed declaration IS REQUIRED for a request to amend the registration or a request to correct an owner's/holder's mistake.

NOTE: Only one signature is required, regardless of the number of owners/holders. The person signing for each section may be different, depending on who has the required knowledge to sign.

The signatory being warned that willful false statements and the like are punishable by fine or imprisonment, or both, under 18 U.S.C. § 1001, and that such willful false statements and the like may jeopardize the validity of this submission, declares that all statements made of his/her own knowledge are true and all statements made on information and belief are believed to be true.

* Signature		* Data Signad	
	Examples of acceptable "signatures" include: /john doe/; /jd/; or /123-4567/. NOTE: Must be personally signed by the individual listed in the Signatory's Name field. <u>37 C.F.R. §2.193(a)</u> . The person signing may not enter someone else's signature.	* <u>Date Signed</u>	(MM/DE
* <u>Signatory's Name</u>			
* <u>Signatory's Position</u>			
	Enter appropriate title or nature of relationship to the owner/hold	ler.	
	If the signer is - An individual owner/holder , enter "Owner" or "Holder" as ap - Joint individual owners/holders , enter "Owners" or "Holders" - A business entity authorized signatory, enter official title; e.g., company). - A U.Slicensed attorney , enter "Attorney of record," and if no "Attorney of record, New York Bar member." Also, if the signin not otherwise of record, also include law firm name, e.g., Associ	" as appropriate. , "President" (if a corporation),"General Par t specified in the application or prior comm g attorney is from the same U.S. firm as the	unications, specify at attorney of record, bu
Signatory's Phone Number			

REQUEST SIGNATURE



D/YYYY)

), or "Principal" (if a limited liability

least one state bar admission, e.g., out was not listed in the original filing and is

Check here if you are filing a Declaration of Use of Mark under Section 8; a Combined Declaration of Use of Mark under Sections 8 & 15; or a Combined Declaration of Use of Mark/Application for Renewal of \bigcirc sistration of Mark under Sections 8 & 9 in conjunction with this Section 7 Request.

NOTE: For consistency of examination, it is helpful to know whether both filings should be examined at the same time.

NOTE: If more than one trademark owner/holder, ALL must sign the overall submission.

* <u>Signature</u>		* <u>Date Signed</u>	
	Examples of acceptable "signatures" include: /john doe/; /jd/; or /123-4567/.		
	NOTE: Must be personally signed by the individual listed in		(MM/D
	the Signatory's Name field. <u>37 C.F.R. §2.193(a)</u> . The person		
0	signing may not enter someone else's signature.		
* <u>Signatory's Name</u>			
* Signatory's Position			
	Enter appropriate title or nature of relationship to the owner/holder.		
	If the signer is		
	- An individual owner/holder , enter "Owner" or "Holder" as appropriate.		
	 Joint individual owners/holders, enter "Owners" or "Holders" as appropriate (all must sign this form). A business entity authorized signatory, enter official title; e.g., "President" (if a corporation), "General Partner" (if a partnershi 		
	company).		
	- A U.Slicensed attorney , enter "Attorney of record," and if not specified in the application or prior communications, specify a		
	"Attorney of record, New York Bar member." Also, if the signing attorney is from the same U.S. firm as the attorney of record, I		
	not otherwise of record, also include law firm name, e.g., Associ	ate Attorney, Smith, Jones & Davis, Virginia	a Bar member.
<u>Signatory's Phone Number</u>			

STEP 1: Review the Request data, available below in various formats, by clicking on any of the phrases listed under Request Data. Use the print function within your browser to print these pages for your own records.

NOTE: At the point of final validation, it is critical to confirm that **all** information is displayed properly immediately before filing, *regardless* of the appearance of the data at any point earlier in the process. Note: If you are using the e-signature approach or the handwritten pen-and-ink signature approach, you must click on the final link to access the specific "text form" for that purpose.

STEP 2: If any of the information is incorrect, click on the Go Back to Modify button at the bottom of this page to return to the Request form and make changes.

Note: If you originally selected standard character format, but are not satisfied with USPTO-created image of mark (accessed above):

- 1. Return to the Mark Information Section;
- 2. Select the Stylized/Design format;
- 3. Affix your own JPG file;
- 4. Check the box to claim that the mark is presented in standard character format; and
- 5. Enter the literal element of the mark in the appropriate field.

If you do not have a JPG image file ready at this time, you should

- 1. Save this application, using the Save Form button at the bottom of this page;
- 2. Create your own JPG image file of the mark;"
- 3. Retrieve the saved form; and"
- 4. Continue as per steps 1-5, above."

DD/YYYY)

ip), or "Principal" (if a limited liability

at least one state bar admission, e.g., but was not listed in the original filing and is



STEP 3: If there are no errors and you are ready to file, confirm the **Primary Email Address for Correspondence**, displayed below. To make changes to this email address, use the navigation buttons below to return to the appropriate page in the form and update either the attorney's email address, if appointed, or the applicant owner's/holder's email address. **Courtesy copies** are also permitted and these email address(es) are displayed below. To update these addresses, use the navigation buttons below to return to the Correspondence Information page and enter the changes.

After you submit the form, the USPTO will send an acknowledgment of receipt to the following email address(es):

Primary Email Address for Correspondence

Secondary Email Address(es) (Courtesy Copies)

STEP 4: To download and save the Request, click on the <u>Save Form</u> button at the bottom of this page. The information will be saved to your local drive. To begin the submission process with saved data, you must open a new form, and click on the "Browse/Choose File" button displayed on the initial form wizard page, at "**[OPTIONAL] To access previously-saved data, use the "Browse/Choose File" button below to access the file from your local drive.**" **REMINDER:** Do **NOT** try to open the saved .obj/.xml form directly. You must return to the very first page of the form, as if starting a brand new form, and then use the specific "Browse/Choose File" button on that page to import the saved file. Clicking on the "Continue" button at the bottom of that first page will then properly open the saved version of your form.

STEP 5: Read and check the following:

Important Notice:

Please note that:

(1) If a fee was required, once you submit this form, we will not refund the fee, because it is a processing fee for our substantive review.

(2) All information you submit to the USPTO at any point in the application and/or registration process will become public record, including your name, phone number, email address, and street address. By filing this document, you acknowledge and agree that **YOU HAVE NO RIGHT TO CONFIDENTIALITY** in the information disclosed. The public will be able to view this information in the USPTO's on-line databases and through internet search engines and other on-line databases. This information will remain public even if the application is abandoned or any registration is surrendered, cancelled, or expired. To maintain confidentiality of banking or credit card information, only enter payment information in the secure portion of the site after validating your form. For any information that may be subject to copyright protection, by submitting it to the USPTO, the filer is representing that he or she has the authority to grant, and is granting, the USPTO permission to make the information available in its on-line database and in copies of the application or registration record.

(3) Private companies **not** associated with the USPTO often use trademark application and registration information from the USPTO's databases to <u>mail or email trademark-related solicitations</u> (samples of non-USPTO solicitations included).

If you have read and understand the above notice, please check the box before you click on the **Pay/Submit** button.

STEP 6: If you are ready to file electronically:

Click on the Pay/Submit button at the bottom of this page. NOTE: If a fee payment is required, screens for entering payment information will come up after you have clicked on the Pay/Submit button. After successful entry of payment information, you can complete the submission to the USPTO. A complete transaction will result in a screen that says **SUCCESS!** Within 24 hours, the email acknowledgment will also be sent.

WARNING: Click on the Pay/Submit button ONLY if you are now entirely prepared to complete the Pay/Submit process. After clicking the button, you can **NOT** return to the form, since you will have left the TEAS site entirely. Once in the separate payment site, you **must** complete the Pay/Submit process within **30 minutes**. If you are not prepared to complete the process now, you should select the "Save Form" option to save your form, and then complete the Pay/Submit process later. Or, if you have discovered any error, use the "Go Back to Modify" button to make a correction. If you are not prepared to complete the Pay/Submit process later. Or, if you have discovered any error, use the "Go Back to Modify" button to make a correction. WARNING: Fee payments by credit card may not be made from 2 a.m. to 6 a.m. Sunday, Eastern Time. If you are attempting to file during that specific period, you must use either (1) the deposit account or electronic funds transfer payment method ; or (2) the "Save Form" option to save your form, and then complete the Pay/Submit process later for a credit card payment .

Paperwork Reduction Act Statement

A Federal agency may not conduct or sponsor, and a person is not required to respond to, nor shall a person be subject to a penalty for failure to comply with an information collection subject to the requirements of the Paperwork Reduction Act of 1995, unless the information collection has a valid OMB Control Number. The OMB Control Number for this information collection is 0651-0055. Public burden for this form is estimated to average 35 minutes per response, including the time for reviewing instructions, searching existing data sources, gathering and maintaining the data needed, and completing and reviewing the information collection. Send comments regarding this burden estimate or any other aspect of this information collection, including suggestions for reducing this burden to the Office of the Chief Administrative Officer, United States Patent and Trademark Office, P.O. Box 1450, Alexandria, VA 22313-1450 or email InformationCollection@uspto.gov.

Privacy Act Statement

The USPTO collects this information under authority of 35 U.S.C. 2(b)(2). The information you provide will be used to process your applications and submissions related to trademark registration. The information in this system of records is used to manage name, citizenship, domicile, email address, postal address, and telephone number of the trademark applicant, registrant, and applicant's or registrant's legal or other authorized representative(s), an attorney's law firm or company affiliation and professional licensing information, and other information pertaining to an applicant's or registrant's activities in connection with the applied-for or registered mark. The information is protected from disclosure to third parties in accordance with the Privacy Act. However, routine uses of this information may include disclosure to the following: the public; certain foreign entities, professional organizations or associations, audit or oversight controls; law enforcement; non-federal personnel working for the agency; record and informational inquiries; coordinators of data breach response; litigation actions; Department of Justice; Office of Personnel Management; Congressional inquiries; the National Archives and Records Administration; and Office of Management and Budget. If you do not furnish the requested information, the U.S. Patent and Trademark Office may not be able to process and/or examine your submission, which may result in termination of proceedings or abandonment of the application for trademark registration. The applicable Privacy Act System of Records Notice for this information request is COMMERCE/USPTO-26, Trademarks Application and Registration Records: Federal Register vol. 85 February 18, 2020, p 8847, available at https:// www.govinfo.gov/content/pkg/FR-2020-02-18/pdf/2020-03068.pdf.