

MC&FP PSB-CY System Reports and DASHBOARD Screenshots

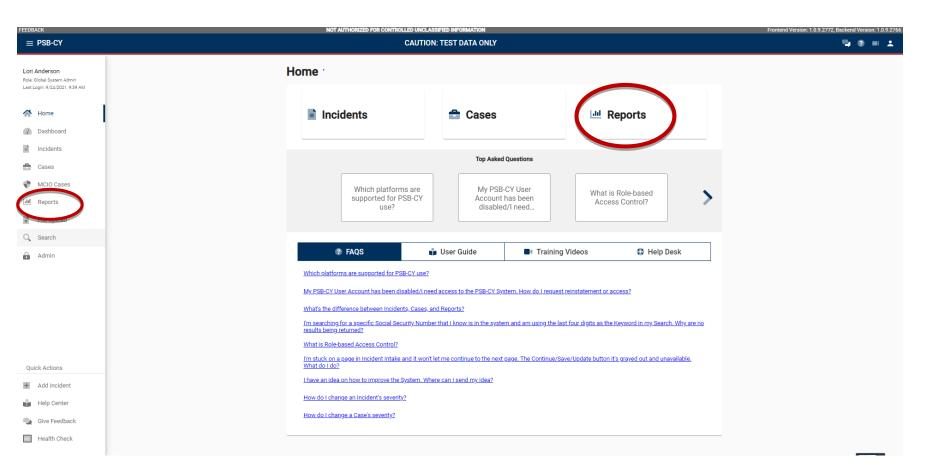
ALL DATA REFLECTED IS FICTITIOUS /NOTIONAL FOR SYSTEM DEVELOPMENT, TESTING AND DEMONSTRATION PURPOSES ONLY



Provided by CYAP to DHRA 24 Sep 21

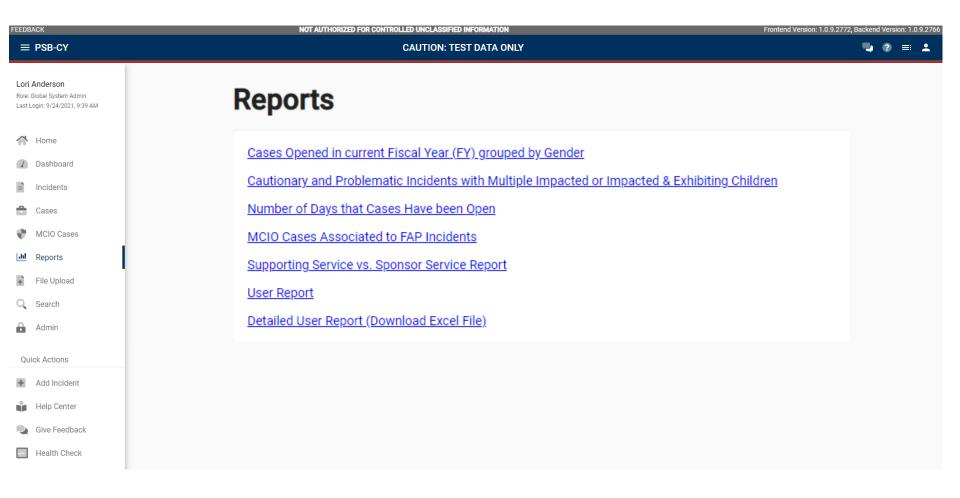


HOME SCREEN





Report Menu





Cases Opened in Current FY by Gender

Reports

Cases Opened in current Fiscal Year (FY) grouped by Gender

Cautionary and Problematic incidents with Multiple Impacted or Impacted & Exhibiting Children

Number of Days that Cases Have been Open

MCIO Cases Associated to FAP Incidents

Supporting Service vs. Sponsor Service Report

User Report

Detailed User Report (Download Excel File)

Reports

Reports > Report: Cases Opened in current Fiscal Year (FY) grouped by Gender

Duration FY Service All Generated Date 9/24/2021 Region All Generated By Lori Anderson Installation All

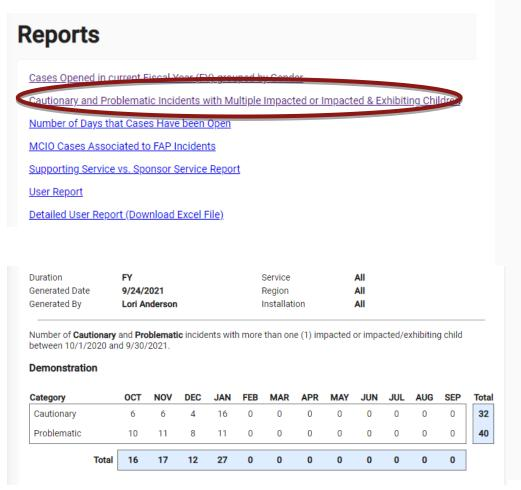
Cases in current Fiscal Year (FY) grouped by Gender and Month between 10/1/2020 and 9/30/2021.


Sex		OCT	NOV	DEC	JAN	FEB	MAR	APR	MAY	JUN	JUL	AUG	SEP	Tot
Male		14	9	11	16	0	0	0	0	0	0	0	1	5
Female		11	16	10	28	0	1	0	0	0	0	1	0	67
Other		9	17	9	20	0	0	0	0	0	0	0	0	5
Unknown		17	12	16	19	0	0	0	0	0	0	0	0	6
	Total	51	54	46	83	0	1	0	0	0	0	1	1	

Cases Opened in current Fiscal Year (FY) grouped by Gender



Cautionary and Problematic Incidents with Multiple Impacted or Impacted & Exhibiting Children







Reports

Reports

Report: Supporting Service vs. Sponsor Service Report

Cases by Supporting Service vs. Sponsor Service

Duration All Data
Generated Date 9/24/2021
Generated By Lori Anderson

Service All Region All

Installation All

Open Cases across all Services broken out by Service of the primary sponsor.

Actions





Report: User Report



Current Service All Duration Generated Date 9/24/2021 All Region Lori Anderson Installation All Generated By

User Account Status by Assigned Location

User Location	Enabled			Within 30 Days of Account Lockout	Disabled
OSD	27	4	4	0	0
US Army	8	0	0	0	0
ID-Sustainment	4	0	0	0	0
Aberdeen Proving Ground	12	0	0	0	0
Adelphi	12	0	0	0	0
Anniston Army Depot	12	0	0	0	0
Detroit Arsenal	12	0	0	0	0
Dugway Proving Ground	12	0	0	0	0
Fort A. P. Hill	12	0	0	0	0
Fort Belvoir	12	0	0	0	0
Fort Detrick	12	0	0	0	0
Fort Meade	12	0	0	0	0
Joint Base Myer-Henderson Hall	12	0	0	0	0
Joint Base San Antonio - Fort Sam Houston	12	0	0	0	0
McAlester Ammo Plant	12	0	0	0	0
Natick	12	0	0	0	0
Picatinny Arsenal	12	0	0	0	0
Pine Bluff Arsenal	12	0	0	0	0
1					

Actions

Print Report



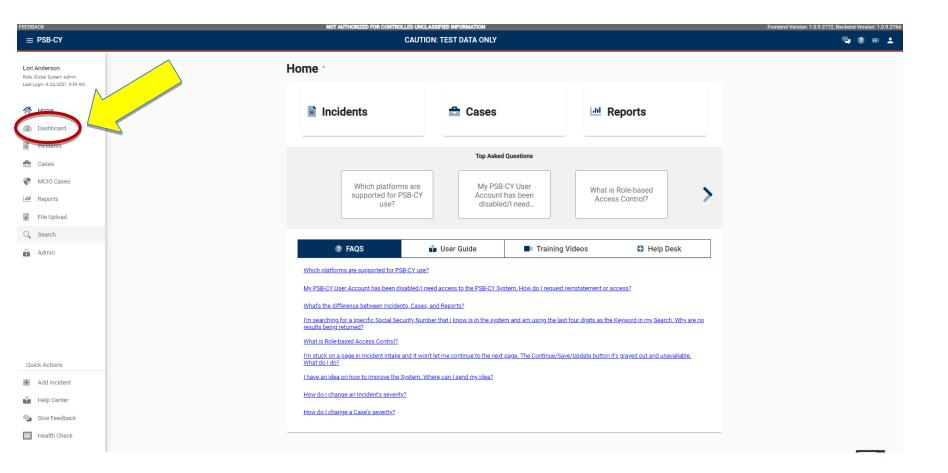


Users

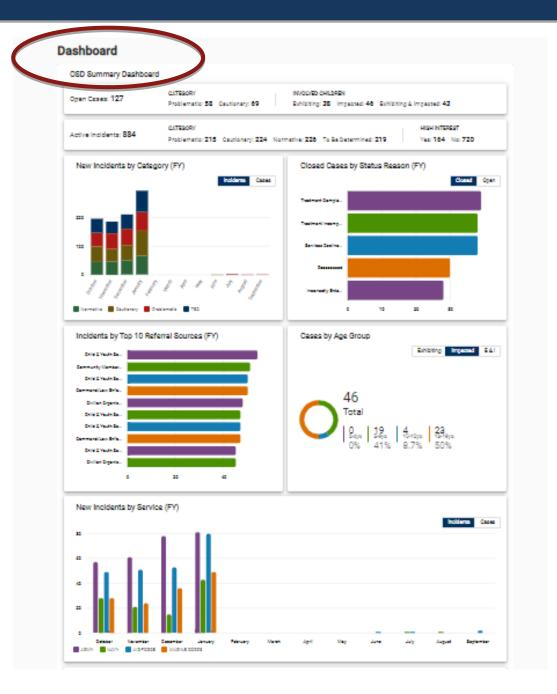
Location	Total User	Total Activ	Total Activ	Total User	Total User
OSD	3371				
US Army	1124	0	0	0	0
ID-Sustain	4	0	0	0	0
ID-Trainin	4	0	0	0	0
ID-Readin	4	0	0	0	0
ID-Pacific	4	0	0	0	0
ID-Europe	4	0	0	0	0
Regional F	4	0	0	0	0
Regional F	4	0	0	0	0
Regional F	4	0	0	0	0
Regional F	4	0	0	0	0
US Navy	1044	0	0	0	0
N68742 -	52	0	0	0	0
NAS Whid	12	0	0	0	0
NAVSTA E	12	0	0	0	0
NAVMAG	12	0	0	0	0
NAVBASE	12	0	0	0	0
N00242 -	124	0	0	0	0
NAVBASE	12	0	0	0	0
NAVBASE	12	0	0	0	0
NAVBASE	12	0	0	0	0



HOME SCREEN









Dashboard

OSD Summary Dashboard

Open Cases: 127

CATEGORY

Problematic: 58 Cautionary: 69

INVOLVED CHILDREN

Exhibiting: 38 Impacted: 46 Exhibiting & Impacted: 43

Active Incidents: 884 CATEGORY
Problematic: 215 Cautionary: 224 Normative: 226 To Be Determined: 219 Yes: 164 No: 720

