Attachment J1. Screenshots of FoodLogger Version of Profile Questionnaire

(To be completed by all household members. PR proxy reports for kids under 11.)

[PROGRAMMER NOTE: IF AGE (FROM INITIAL INTERVIEW) IS LESS THAN 11, FILL [NAME] FROM THE DROPDOWN BOX PR SELECTED]

P0. Thank you for your participation in this important food study. This questionnaire will ask you a few questions for classification purposes. You will earn a \$2 incentive upon completion of this questionnaire.

uii at&t 奈	10:16 AM	◀ 60% 🔲
K Home	Ting	
Thank you for important foo	r your participat d study.	ion in this
	naire will ask yo classification p	
	a \$2 incentive u this questionna	-
< Back		Next >

P1. {Are you/Is NAME} male or female? Tap a choice below.

- 1. Male
- 2. Female

∎ AT&T 奈	10:16 AM	60%
K Home	Ting	
Are you male Tap a choice		
Male		
Female		
< Back		Next >

P3. {Are you/Is NAME} of Hispanic, Latino, or Spanish origin?

- 1. Not of Hispanic, Latino, or Spanish origin
- 2. Mexican, Mexican American, Chicano
- 3. Puerto Rican
- 4. Cuban
- 5. Another Hispanic, Latino or Spanish origin (for example, Salvadoran, Dominican, Colombian, Guatemalan, Spaniard, Ecuadorian, etc.)

Carrier 奈 4:13 PM 71 < Home Bob [P.R.]'s Profile Are you of Hispanic, Latino, or Spanish origin? Not of Hispanic, Latino, or Spanish origin Mexican, Mexican American, Chicano Puerto Rican Cuban Another Hispanic, Latino or Spanish origin (for example, Salvadoran, Dominican, Colombian, Guatemalan, Spaniard, Ecuadorian, etc.) < Back Next >

P4. What is {your/NAME's} race? Please select all that apply.

- 1. White
- 2. Black or African American
- 3. American Indian or Alaska Native
- 4. Asian
- 5. Native Hawaiian or Other Pacific Islander

Carrier 穼	4:13 PM 🦿 🔲
K Home	Bob [P.R.]'s Profile
What is that app	your race? Please select all bly.
	White
	Black or African American
	American Indian or Alaska Native
	Asian
	Native Hawaiian or Other Pacific Islander
< Ba	ck Next >

[IF AGE>=16, ASK P5. ELSE GO TO P7A]

P5. What is the highest level of school {you/NAME} completed or the highest degree you received?

- 1. Less than 1st grade
- 2. 1^{st} to 8^{th} grade
- 3. 9th to 12th grade, no diploma
- 4. High school graduate with diploma or GED
- 5. One or more years of college, no degree
- 6. Associate (2-year) college degree
- 7. Bachelor's degree (e.g., BA, AB, BS)
- 8. Master's or higher degree

11:51 🔊

.... ? **...**,

Home Bob [P.R.]

What is the highest level of school you completed or the highest degree you received?

Less than 1st grade

1st to 8th grade

9th to 12th grade, no diploma

High school graduate with diploma or GED

One or more years of college, no degree

Associate (2-year) college degree

Bachelor's degree (e.g., BA, AB, BS)

Master's or higher degree

< Back

Next >

P7a. In general, would you say {your health/NAME's health} is ...

- 1. Excellent
- 2. Very good
- 3. Good
- 4. Fair
- 5. Poor

III AT&T 奈	11:44 AM Ting's Profile	🖌 81% 🔲
In general, w	ould you say your l	nealth is
Excellent		
Very good		
Good		
Fair		
Poor		
< Back		Next >

[IF AGE>=16, ASK P7B. ELSE GO TO P7C]

P7b. {Do you/Does NAME} smoke cigarettes, cigars, E-cigarettes, or pipes, or chew tobacco?

- 1. Yes
- 2. No

.II AT&T 奈	10:35 AM	58% 🔲
K Home	Ting	
	e cigarettes, cig r pipes, or chew	
Yes		
No		
< Back		Next >

P7c. [IF P1=2 AND AGE>=20, SHOW:] Other than during pregnancy, {have you/has NAME} ever been told by a doctor or other health professional that {you have/NAME has} diabetes or sugar diabetes?

[OTHERWISE, SHOW:] {Have you/Has NAME} ever been told by a doctor or other health professional that {you have/NAME has} diabetes or sugar diabetes?

- 1. Yes
- 2. No
- 3. Don't know

∎ AT&T 奈	10:36 AM	58%
K Home	Ting	
ever been to	uring pregnancy Id by a doctor or that you have dia es?	other health
Yes		
No		
Don't know		
< Back		Next >

[IF AGE>=16, ASK P7D. ELSE GO TO SKIP INSTRUCTION BEFORE P7E]

P7d. {Have you/Has NAME} ever been told by a doctor or other health professional that {you/NAME} had hypertension, also called high blood pressure?

- 1. Yes
- 2. No
- 3. Don't know

📲 AT&T 奈	10:36 AM	58%
K Home	Ting	
other health	er been told by a professional that , also called high	you had
Yes		
No		
Don't know		
< Back		Next >

[IF AGE>=20, ASK P7E. ELSE GO TO SKIP INSTRUCTION BEFORE P8]

P7e. {Have you/Has NAME} ever been told by a doctor or other health professional that {your/NAME's} blood cholesterol level was high?

- 1. Yes
- 2. No
- 3. Don't know

•∎ AT&T 奈	10:36 AM	58% 🔲
K Home	Ting	
Have you ever be other health prof cholesterol level	essional that	
Yes		
No		
Don't know		
< Back		Next >

[IF AGE>=16 THEN ASK P8. ELSE GO TO P16.]

P8. {Have you/Has NAME} ever served on active duty in the U.S. Armed Forces, Reserves, or National Guard?

- 1. Never served in the military
- 2. Only on active duty for training in the Reserves or National Guard
- 3. Now on active duty
- 4. On active duty in the past, but not now

III AT&T 奈	10:36 AM	58%
K Home	Ting	
	er served on activ Forces, Reserves	
Never serve	ed in the military	
	ive duty for train r National Guard	ing in the
Now on act	ive duty	
On active d	luty in the past, b	out not now
< Back		Next >

P9a. The following questions ask about work-related activities last week. By last week, we mean the week beginning on Sunday, [FILL IN: DATE], and ending on Saturday, [FILL IN: DATE].

Did you retire before last week?

- 1. Yes \rightarrow GO TO P9A1
- 2. No \rightarrow GO TO P9B
- 3. Don't know \rightarrow GO TO P9B
- 4. Rather not answer \rightarrow GO TO P9B

9:42 � २ 📼
The following questions ask about work-related activities last week. By last week, we mean the week beginning on Sunday, Aug 1, and ending on Saturday, Aug 7. Did you retire before last week?
Yes
No
Don't know
Rather not answer
< Back Next >

P9A1. Did you retire early because of a disability?

- 1. Yes
- 2. No
- 3. Don't know
- 4. Rather not answer

📲 AT&T 奈	10:41 AM	7 56% 🔲
K Home	Bob [P.R.]	
Did you retir	e early because of	a disability?
Yes		
No		
Don't knov	V	
Rather not	answer	
< Back		Next >

P9B. Do you own a business or a farm?

- 1. Yes
- 2. No
- 3. Don't know
- 4. Rather not answer

9:43 √ < Home Erika	
Do you own a business or a farm?	
Yes	
No	
Don't know	
Rather not answer	
< Back	Next >

P9C. Last week, were you enrolled in school as a full-time or part-time student?

- 1. Full-time
- 2. Part-time
- 3. No
- 4. Don't know
- 5. Rather not answer

∎II AT&T 🗢	1:25 PM	7 79% 🔲
< Home	Ting's Profile	
	ere you enrolled in art-time student?	school as a
Full-time		
Part-time		
No		
Don't know		
Rather not a	answer	
< Back		Next >

P9D. Last week, did you do any work for either pay or profit?

- 1. Yes
- 2. No
- 3. Don't know
- 4. Rather not answer

9:43 🕫	
Home	Erika
Last week, did you or profit?	do any work for either pay
Yes	
No	
Don't know	
Rather not answer	
< Back	Next >

[IF P9D=1 (YES), GO TO P9E. ELSE IF P9D =2 (NO), 3 (DON'T KNOW), 4 (RATHER NOT ANSWER) AND P9A=1 (RETIRED), GO TO P9E. ELSE ASK P9D1]

P9D1. What is the main reason you did not work last week?

- 1. Taking care of house/family
- 2. Disabled
- 3. On layoff (temporary or indefinite)
- 4. Slack work/business conditions
- 5. Waiting for new job to begin
- 6. Vacation/personal days
- 7. Own illness/injury/medical problems
- 8. Child care problems
- 9. Maternity/paternity leave
- 10. Other family/personal obligation
- 11. Labor dispute
- 12. Weather affected job
- 13. School/training
- 14. Civic/military duty
- 15. Other (specify)
- 16. Don't know
- 17. Rather not answer

Carrier 奈	4:16 PM Bob [P.R.]'s Profile	7 🔳	Carrier 奈	4:16 PM Bob [P.R.]'s Profil	4 🔳
C Home			Tiome	505 [F.R.] 3 FIOII	C
What is the last week?	ne main reason you did not v ?	vork	What is the last week?	ne main reason you c ?	lid not work
Taking c	are of house/family		Child ca	re problems	
Disabled	i		Maternit	y/paternity leave	
On layof	f (temporary or indefinite)		Other fa	mily/personal obliga	tion
Slack wo	ork/business conditions	Labor dispute			
Waiting for new job to begin Weather affected job					
Vacation	Vacation/personal days				
Own illne	ess/injury/medical problems		Civic/mi	litary duty	
Child ca	re problems		Other (s	pecify)	
Maternit	Maternity/paternity leave Don't know				
Other fa	milv/personal obligation		Rather n	ot answer	
< Back	Nex	t>	< Back		Next >

P9E. Are you currently looking for a job, either full or part time?

- 1. Yes
- 2. No
- 3. Don't know
- 4. Rather not answer

9:45 ব Home Erika 	
Are you currently looking for a job, ei part time?	ther full or
Yes	
No	
Don't know	
Rather not answer	
< Back	Next >

[IF P9A = 1 (YES) AND P9D = 2 (NO) GO TO P16. ELSE ASK P10]

P10. Did you receive earnings or wages from more than one employer last week?

- 1. Yes, more than one employer \rightarrow GO TO P11
- 2. No, only one employer \rightarrow GO TO P11
- 3. Did not receive any earnings or wages last week \rightarrow SKIP TO P16
- 4. Don't know \rightarrow GO TO P11
- 5. Rather not answer \rightarrow GO TO P11

3:41 🕫		l 🕈 🔳
< Home	Glenn's Profile	
	ve earnings or wages fr bloyer last week?	om more
Yes, more tl	han one employer	
No, only one	e employer	
Did not rece last week	eive any earnings or wag	jes
Don't know		
Rather not a	answer	
< Back		Next >

P11. In total, about how many hours do you normally work and get paid for per week, including paid sick time and paid leave time?

_____ Number of hours

📲 AT&T 穼	10:43 АМ Bob [P.R.]	7 56% 🗩
normally work	t how many hours and get paid for sick time and pa	per week,
Hours:		
	0	
< Back		Next >

[IF P11 = 0, GO TO P16]

P12.

[IF P10=2 (NO), 4 (DON'T KNOW), 5 (RATHER NOT ANSWER), SHOW:] What shift or shifts do you work? Please check all that apply.

[IF P10=1 (YES), SHOW:] What shift or shifts do you work across all your jobs? Please check all that apply.

- 1. Day shift (e.g. morning to early evening)
- 2. Swing shift (e.g. early evening to midnight)
- 3. Night shift (e.g. midnight to morning)
- 4. Varying schedule (not a fixed schedule)

∎II AT&T 奈	10:44 AM	7 56% 🔲
K Home	Bob [P.R.]	
	nift or shifts do you wo ns? Please check all tha	
	Day shift (e.g. mornine early evening)	g to
	Swing shift (e.g. early to midnight)	evening
	Night shift (e.g. midni to morning)	ght
	Varying schedule (not fixed schedule)	a
< Ba	ck	Next >

P13.

[IF P10=2 (NO), 4 (DON'T KNOW), 5 (RATHER NOT ANSWER), SHOW:] On what date did you receive your last paycheck?

[IF P10=1 (YES), SHOW:] On what date did you receive your last paycheck from your primary job?

__/__/ mm/dd/yyyy

•∎ AT&T 奈 く Home	10:44 АМ Bob [P.R.]	7 56% 🗩
On what date paycheck fro	e did you receive yo om your primary job	our last o?
< Back		Next >

P14a. [IF P10=1 (YES): "Across all jobs,"] do you commute to work at least once a week?

- 1. Yes, commute to work at least once a week \rightarrow GO TO P14
- 2. No, work from home or telework every day \rightarrow GO TO P16
- 3. Don't know \rightarrow GO TO P15
- 4. Rather not answer \rightarrow GO TO P15

11:53 🕫		···· 🗢 🔲)
< Home	Bob [P.R.]	
Across all jobs once a week?	s, do you commute t	o work at least
Yes, commu	te to work a least on	ce a week
No, work fro	m home or telework	every day
Don't know		
Rather not a	nswer	
< Back		Next >

P14. [IF P10=2 (NO), 4 (DON'T KNOW), 5 (RATHER NOT ANSWER), SHOW:] How long does it usually take you to get from home to work?

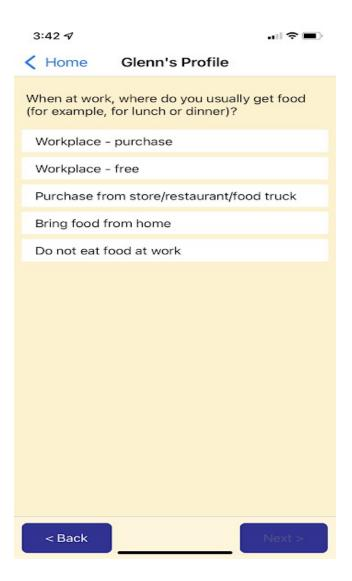
[IF P10=1 (YES), SHOW:] For your main job, how long does it usually take you to get from home to work?

Hours: _____ Minutes: _____

ull AT&T 奈	10:45 АМ Bob [P.R.]	1 55% 🔳
For your ma	in job, how long do get from home to w	
Hours		
	0	
Minutes		
	0	
< Back		Next>

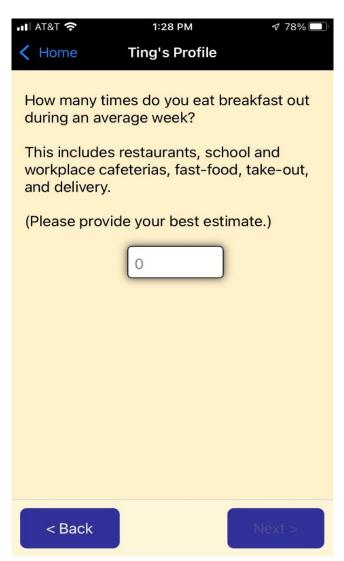
P15. When at work, where do you usually get food (for example, for lunch or dinner)?

- 1. Workplace purchase
- 2. Workplace free
- 3. Purchase from store/restaurant/food truck
- 4. Bring food from home
- 5. Do not eat food at work



P16. How many times {do you/does NAME} eat breakfast out during an average week? This includes restaurants, school and workplace cafeterias, fast-food, take-out, and delivery. (Please provide your best estimate.)

Number: _____



P17. How many times {do you/does NAME} eat lunch out during an average week? This includes restaurants, school and workplace cafeterias, fast-food, take-out, and delivery. (Please provide your best estimate.)

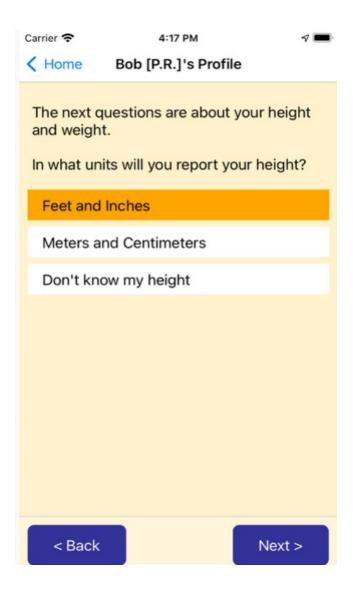
Number: _____ Carrier 穼 4:17 PM 7 < Home Bob [P.R.]'s Profile How many times do you eat lunch out during an average week? This includes restaurants, school and workplace cafeterias, fast-food, take-out, and delivery. (Please provide your best estimate.) < Back

P18. How many times {do you/does NAME} eat dinner out during an average week? This includes restaurants, school and workplace cafeterias, fast-food, take-out, and delivery. (Please provide your best estimate.)

Numb	er:	
Carrier 奈	4:17 PM	9 🔳
< Home	Bob [P.R.]'s Profile	
during an a This includ workplace and delive	times do you eat dinner o average week? des restaurants, school and cafeterias, fast-food, take ry. ovide your best estimate.)	d
< Back	Ne	xt >

P6_UNITS: The next questions are about {your/NAME's} height and weight. In what units will you report {your/NAME's} height?

- 1. Feet and Inches \rightarrow GO TO P6
- 2. Meters and Centimeters \rightarrow GO TO P6
- 3. Don't know {my/NAME's} height \rightarrow SKIP TO P7_UNITS



P6. [IF AGE>=2, SHOW:] How tall {are you/is NAME}?

[IF AGE < 2, SHOW:] How tall is NAME when lying down and measured from head to toe?

____Feet ____Inches

____Meters ___Centimeters

📲 AT&T 奈	10:47 AM	7 54%	•••1 AT&T 奈	10:46 AM	🔊 54% 🔲
K Home	Bob [P.R.]		K Home	Bob [P.R.]	
How tall are y	ou?		How tall are y	vou?	
Meters			Feet		
	0			0	
Centimeters			Inches		
	0			0	
< Back		Next >	< Back		Next >

P7_UNITS: In what units will you report {your/NAME's} weight?

- 1. Pounds (LBS) \rightarrow GO TO P7
- 2. Kilograms (KG) \rightarrow GO TO P7
- 3. Don't know {my/NAME's} weight \rightarrow SKIP TO P7_CAT1

•III AT&T 夺 ✔ Home	10:47 AM Bob [P.R.]	7 54%		
In what unit will you report your weight?				
Pounds (LBS)				
Kilograms (KG)				
Don't know r	ny weight			
< Back		Next >		

P7. How much {do you/does NAME} weigh?

____Pounds

____Kilograms

📲 AT&T 奈	10:47 AM	7 54%	🖬 🛛 AT&T 奈	10:47 AM	√ 54% 🔲
K Home	Bob [P.R.]		K Home	Bob [P.R.]	
How much d	lo you weigh?		How much d	lo you weigh?	
Pounds			Kilograms		
	0			0	
< Back		Next >	< Back		Next >

[IF P6_UNITS=3 (DON'T KNOW) AND P7_UNITS=1 OR 2, THEN CALCULATE BMI AS P7 DIVIDED BY SQUARE OF P6 IF REPORTED IN STANDARD METRICS OR P7 DIVIDED BY SQUARE OF P6 AND TIMES 703 IF REPORTED IN POUNDS AND INCHES.]

IF AGE>17 AND (BMI<18 OR BMI>54), SHOW MESSAGE: "Please go back to verify your height and weight. Thanks!" AND BRING PEOPLE BACK TO P6 AND P7]

[IF AGE>18 AND P7_UNITS=3 (DON'T KNOW) AND P6_UNITS=1 OR 2, ASK P7_CAT1 AND P7_CAT2. ELSE GO TO P19.]

[PROGRAMMER NOTE: FILL IN XX BASED ON HEIGHT REPORTED IN P6. XX IS THE BMI CUTOFF BETWEEN OVERWEIGHT AND OBESITY]

P7_CAT1. {Do you/Does NAME} weigh more or less than [XX]?

- 1. More \rightarrow SKIP TO P19
- 2. Less \rightarrow GO TO P7_CAT2
- 3. Same \rightarrow SKIP TO P19
- 4. Don't know \rightarrow GO TO P7_CAT2

III AT&T 11:31 AM → 49% ■ ✓ Home Ting
Do you weigh more or less than 169lbs?
More
Less
Same
Don't Know
< Back Next >

[PROGRAMMER NOTE: FILL IN YY BASED ON HEIGHT REPORTED IN P6. YY IS THE BMI CUTOFF BETWEEN NORMAL WEIGHT AND OVERWEIGHT.]

P7_CAT2. {Do you/Does NAME} weigh more or less than [YY]?

- 1. More
- 2. Less
- 3. Same
- 4. Don't know

III AT&T 奈	11:31 АМ Ting	⋪ 49%
	more or less th	an 169lbs?
More		
Less		
Same		
Don't Know		
< Back		Next >

P19. In which state {were you/was NAME} born?

0 Not in United States

.∎ AT&T 穼	10:48 AM	☞ 54%		
K Home	Bob [P.R.]			
In which stat	e were you born?	?		
Utah (UT)				
Vermont (V	ΥT)			
Virginia (VA	N)			
Washingtor	ר (WA)			
West Virginia (WV)				
Wisconsin	(WI)			
Wyoming (WY)			
Not in Unite	ed States			
< Back		Next >		

[IF PR, GO TO G1. ELSE GO TO END.]

G1. Does your household rent or own your home?

- 1. Rent
- 2. Own
- 3. Other, do not pay for housing

ull at&t 奈	10:49 AM	7 53% 🔲
K Home	Bob [P.R.]	
Does your ho your home?	ousehold rent or own	
Rent		
Own		
Other, do n	ot pay for housing	
< Back		Next >

[IF G1=3 (OTHER, DO NOT PAY) OR G1=1 (RENT), ASK G3. OTHERWISE GO TO G4]

G3. Is this public housing – that is, is it owned by a local public housing authority or other public agency? Do not include military housing.

- 1. Yes
- 2. No

Image: Image
Is this public housing – that is, is it owned by a local public housing authority or other public agency? Do not include military housing.
Yes
No
< Back Next >

[IF G1=1 (RENT) AND G3=1 (NO), ASK G4. OTHERWISE GO TO G2]

G4. Is your rent subsidized by the Federal, State, or Local government? That is, is the government paying part of the cost? Do not include military housing.

- 1. Yes
- 2. No

∎II AT&T 奈	11:39 AM	7 47%
K Home	Ting	
State, or Local	osidized by the government? T aying part of the housing.	That is, is the
Yes		
No		
< Back		Next >

G2. Does anyone in your household own or lease a vehicle, like a car or truck?

- 1. Yes
- 2. No

Carrier 奈 10:13 AM 7 -< Home Bob [P.R.]'s Profile Does anyone in your household own or lease a vehicle, like a car or truck? Yes No < Back Next >

[IF G2=1 (YES), ASK G5]

G5. How many vehicles does your household own or lease? NUMBER: _____

📲 AT&T 奈	10:49 AM	7 53% 🔲
K Home	Bob [P.R.]	
How man own or le	y vehicles does your ase?	household
	0	
< Bacl	k	Next >

[IF G1=1 (RENT) OR 2 (OWN), ASK G6B. ELSE GO TO G9]

G6B. How frequently does your household pay for [G1=2: mortgage/G1=1: rent]?

Options for Rent	Options for Mortgage
	Every other week
Weekly	Monthly
Every other week	Quarterly
Twice per month	Semiannually
Monthly	Annually
Other	Do not pay mortgage \rightarrow SKIP TO G7A0

Carrier 🗢 10:14 AM	7	••• AT&T 穼	1:30 PM	<i>√</i> 78% 🔲 '
Key Home Bob [P.R.]'s Profile		K Home	Ting's Profile	
How frequently does your househor for rent?	old pay	How frequer for mortgage	ntly does your hou e?	isehold pay
Weekly		Every othe	r week	
Every other week		Monthly		
Twice per month		Quarterly		
Monthly		Semiannua	lly	
Other		Annually		
		Do not pay	mortgage	
< Back	Next >	< Back		Next >

G6A. How much does your household usually pay for [G1=2: mortgage/G1=1: rent] per payment? If you don't usually pay anything, enter 0 below.

\$____.

12:11 /	🗢 🗖	•
K Home	Bob [P.R.]	
How much do mortgage per anything, ente	es your household usually pay fo payment? If you don't usually pa r 0 below. \$ 0.00	r У
< Back	Next >	

[IF G6A=0, GO TO SKIP INSTRUCTION BEFORE G7A0. IF G6A>0 AND G1=2 (OWN), ASK G6A1. ELSE GO TO GO TO SKIP INSTRUCTION BEFORE G7A0]

G6A1. Which of the following are included in this payment? Select all that apply.

- 1. Principal
- 2. Interest
- 3. Property tax
- 4. Homeowner's insurance
- 5. Other expenses

12:11 🗸

.... **?** 🔳

K Home	Bob [P.R.]
--------	------------

Which of the following are included in this payment? Select all that apply.

Principal	
Interest	
Property tax	
Homeowner's insurance	
Other expenses	
< Back	Next >

[IF "HOMEOWNERS INSURANCE" IS CHECKED IN G6A1, GO TO SKIP INSTRUCTIONS BEFORE G8A0. ELSE ASK G7A0]

G7A0. Does your household pay [G1=2: homeowners/G1=1: renters] insurance?

- 1. Yes, paid separately \rightarrow GO TO G7B
- 2. Yes, paid as part of other expenses \rightarrow GO TO SKIP INSTRUCTIONS BEFORE G8A0
- 3. No, does not pay insurance \rightarrow GO TO SKIP INSTRUCTIONS BEFORE G8A0

3:43 🗸

..... 🗢 💼

C Home Glenn's Profile
Does your household pay homeowners insurance?
Yes, paid separately
Yes, paid as part of other expenses
No, does not pay insurance
< Back Next >

G7B. How frequently does your household pay for [G1=2: homeowners/G1=1: renters] insurance?

- 1. Monthly
- 2. Quarterly
- 3. Semiannually
- 4. Annually

Carrier 奈	10:35 AM	7
K Home	Bob [P.R.]'s Profil	e
How freque for homeov Monthly	ently does your hou wners insurance?	isehold pay
Quarterly	1	
Semiannu	ually	
Annually		
< Back		Next >

G7A. How much does your household usually pay for [G1=2: homeowners/G1=1: renters] insurance per payment?

\$	·		
📲 AT&T 穼	2:50 PM	Ø 92% □	
K Home	Ting's Profile		
How much does your household usually pay for homeowners insurance per payment?			
	\$ 1111.0		
< Back		Next >	

[IF "PROPERTY TAX" IS CHECKED IN G6A1 OR G1=1 (RENT) OR 3 (NO HOUSING PAY), GO TO G9. ELSE ASK G8A0]

G8A0. Does your household pay real estate or property tax on your home?

- 1. Yes, paid separately \rightarrow GO TO G8B
- 2. Yes, paid as part of other expenses \rightarrow GO TO G9
- 3. No, no tax payment \rightarrow GO TO G9

uli AT&T 🗢 1:33 PM 🛛 78% 🗖)		
Home Ting's Profile			
Does your household pay real estate or property tax on your home?			
Yes, paid separately			
Yes, paid as part of other expenses			
No, no tax payment			
< Back Next >			

G8B. How frequently does your household pay for real estate or property tax on your home?

- 1. Monthly
- 2. Quarterly
- 3. Semiannually
- 4. Annually

Carrier 奈	10:27 AM	7 🔳		
< Home	Bob [P.R.]'s Profile			
How frequently does your household pay for real estate or property tax on your home?				
Monthly				
Quarterly				
Semiannu	ally			
Annually				
< Back		Next >		

G8A. How much does your household usually pay for real estate or property tax on your home per payment?

\$	_•				
📲 AT&T 奈	2:51 PM	Ø 92% □			
K Home	Ting's Profile				
How much does your household usually pay for real estate or property tax on your home per payment?					
	\$ 0.00]			
< Back		Next >			

G9. Over the past month, has your household had any unusually large and unexpected expenses that affected your spending on food this week?

- 1. Yes
- 2. No

Image: AT&T 1:34 PM √ 77% ■ ✓ Home Ting's Profile
Over the past month, has your household had any unusually large and unexpected expenses that affected your spending on food this week?
Yes
No
< Back Next >

END. Thank you very much for completing this Profile Questionnaire. You've earned a \$2 incentive for your household.

📲 AT&T 奈	11:43 AM	⋪ 46% 🔲,
K Home	Ting	
Profile Que	very much for compl estionnaire. You've ea or your household.	
< Back		Next >