2023 Merit-Based Incentive Payment System (MIPS) Program: Self-Nomination User Guide for Qualified Clinical Data Registries (QCDRs) and Qualified Registries

June 2022



Table of Contents

Introduction	
Purpose	
Background3	
Accessing the Quality Payment Program Website5	
Sign Up for a Quality Payment Program Account5	
Self-Nomination Form Tips15	
Creating a Self-Nomination Form (prospective QCDRs/Qualified Registries)16	
Creating a Self-Nomination Form (existing QCDRs/Qualified Registries not in good standing).19	
Populating the 2023 Self-Nomination Form21	
Populating the 2023 Simplified Self-Nomination Form	
Intermediary Contact Info24	
Intermediary Details	
Qualified Posting Details	
Attestations	
Improvement Activities	
Promoting Interoperability	
MIPS Clinical Quality Measures	
MIPS electronic Clinical Quality Measures	
MIPS Value Pathway (MVP)48	
Data Validation	
Populating Data Validation53	
Benchmarking Capabilities(QCDR ONLY)55	
QCDR Measures (QCDR ONLY)	
Populating QCDR Measures	
Pre-populated Existing QCDR Measures58	
Self-Nominate QCDR Measures59	
Owned QCDR Measures60	
Co-Owned by two or more QCDRs61	
Borrowed QCDR Measures62	
Measure Specification Fields65	



Measure Info Section:	65
Analytics Section:	72
Testing Section:	75
Supporting Documentation Section:	76
QCDR Measure Permission Checklist	80
Submission of the Self-Nomination Form	81
Modifying a Self-Nomination Form	82
Withdrawing a Self-Nomination Form	82
Comments	83
How to View/Add Comment	83
Resources	85
Help with Self-Nomination	85
Help with QCDR Measure Development	85



Introduction

Purpose

The 2023 Self-Nomination User Guide provides prospective Qualified Clinical Data Registries (QCDRs) and Qualified Registries with guidance on how to self-nominate for the 2023 performance period of the Merit-Based Incentive Payment System (MIPS) program. The intent of the guide is to provide entities with step-by-step instructions on the information needed to populate and submit a completed Self-Nomination form for the Centers for Medicare & Medicaid Services (CMS) consideration.

Background

The Self-Nomination form is available through the CMS Quality Payment Program (QPP) website and should be accessed, completed, and submitted by entities seeking to participate in the 2023 MIPS performance period as a QCDR and/or Qualified Registry.

The **<u>QCDR</u>** and **<u>Qualified Registry</u>** Self-Nomination form contains the following tabs (please note, you are required to populate **all** required fields marked with an asterisk (*) and tabs prior to submitting your Self-Nomination form for CMS review):

- **Intermediary Contact Info tab** Intermediaries are required to enter their demographic and contact information.
- Intermediary Details tab Intermediaries are required to enter their participation details.
- Qualified Posting Details tab Intermediaries are required to enter their cost information, services included in cost, last date to accept new clients, reporting information/supported, data collection methods, reporting frameworks, MIPS Value Pathways (MVPs) supported, and performance categories. A qualified posting is developed for the approved QCDRs/Qualified Registries and include organization type, specialties, previous participation in MIPS (if applicable), program status (remedial action taken against the QCDR/Qualified Registry or terminated as a third-party intermediary, if applicable), contact information, last date to accept new clients, virtual groups specialty parameters (if applicable), the approved measures, reporting frameworks/performance categories/MVPs supported, services offered, and costs incurred by clients. All approved QCDRs/Qualified Registries are included in the Qualified Posting that is posted on the <u>CMS QPP Resource Library</u>.
- **Attestations tab** Intermediaries are required to attest that they understand and are able to meet the participation requirements for the 2023 MIPS performance period.
- Improvement Activities tab Intermediaries are required to select the improvement activities supported for the 2023 MIPS performance period. For more information, please see the 2022 MIPS Improvement Activities User Guide.
- **Promoting Interoperability tab** Intermediaries are required to select the Promoting Interoperability objectives and measures supported for the 2023 MIPS performance



period. For the Promoting Interoperability performance category, if the MIPS eligible clinician, group, virtual group, or subgroup¹ is using certified electronic health record technology (CEHRT); the third-party intermediary may be excepted from this requirement if ALL its MIPS eligible clinicians, groups, virtual groups, or subgroups fall under the reweighting policies. Health Information Technology (IT) vendors are required to submit data for at least one category. For more information, please see the <u>2022 MIPS Promoting</u> Interoperability User Guide.

- MIPS Clinical Quality Measure (CQM) tab Intermediaries are required to select the individual MIPS CQMs supported for the 2023 MIPS performance period. QCDRs and Qualified Registries <u>must</u> support at least six quality measures, with at least one outcome measure. If an outcome measure is not available, at least one other high priority measure should be used. Please note, some MIPS CQMs are also available as MIPS electronic clinical quality measures (eCQMs) and should be used as specified. Changes to the measure specifications are not permitted.
- **MIPS electronic Clinical Quality Measure (eCQM) tab** Intermediaries may specify the eCQMs supported for the 2023 MIPS performance period. **Please note**, some MIPS eCQMs are also available as MIPS CQMs and should be used as specified. Changes to the measure specifications are not permitted.
- MIPS Value Pathway (MVP) tab Intermediaries may specify the MVPs supported for the 2023 MIPS performance period. Please note, the list of MVPs reflects what is finalized in the CY 2022 Physician Fee Schedule Final Rule for the QPP. MVP availability is subject to change, based upon what is finalized for inclusion and removal in the CY 2023 Physician Fee Schedule Final Rule for the QPP. In addition, voluntary, opt-ins, and virtual groups are currently excluded from MVP reporting.
- **Data Validation tab** Intermediaries are required to specify the methodology that they will use to validate the data submitted for the 2023 MIPS performance period.

Please refer to the 2023 QCDR Fact Sheet located in the <u>QPP Resource Library</u> for additional information on the QCDR participation requirements. The 2023 QCDR Fact Sheet is included in the 2023 Self-Nomination Toolkit.

Please refer to the 2023 Qualified Registry Fact Sheet located in the <u>QPP Resource Library</u> for additional information on the Qualified Registry participation requirements. The 2023 Qualified Registry Fact Sheet is included in the 2023 Self-Nomination Toolkit.

The <u>QCDR</u> Self-Nomination form contains the following additional tabs (**please note**, you are required to populate all required fields marked with an asterisk (*) and tabs prior to submitting your Self-Nomination form for CMS review):

• **Benchmarking Capabilities tab** (optional) – Allows QCDRs to upload their benchmarking methodology.



¹ Subgroup reporting is not available through traditional MIPS

 QCDR Measures tab (optional) – Allows QCDRs to provide QCDR measures and/or supplemental QCDR measure documentation for consideration for the 2023 performance period. To utilize this QCDR measures tab your intermediary must choose 'Yes' under the "Do you plan to submit QCDR Measures?" question on the Intermediary Details tab to submit your QCDR measures. Please note, QCDRs who plan to submit QCDR measures for CMS consideration, must complete this tab.

To be considered for the 2023 MIPS performance period, prospective QCDRs and/or Qualified Registries will be required to submit their complete Self-Nomination form (inclusive of MIPS quality measures, QCDR measures (QCDRs only), and data validation) by **8 p.m. ET on September 1, 2022**. Intermediaries who intend on participating in MIPS as a QCDR and Qualified Registry <u>must complete and submit a Self-Nomination form for each</u> **intermediary type** for the 2023 MIPS performance period. CMS will only approve the organization for the intermediary type identified within the Self-Nomination form. Applicants will not be able to update or submit their self-nomination after the deadline. CMS will not review late submissions.

Failure to meet participation requirements and/or the falsification of any information provided during self-nomination, may result in remedial action being taken against the QCDR and/or Qualified Registry, or termination as a QCDR and/or Qualified Registry in the current and future program years of MIPS.

CMS will post two qualified postings for the 2023 MIPS performance period, one for approved QCDRs and another for approved Qualified Registries. MIPS eligible clinicians, groups, virtual groups, subgroups, or Alternative Payment Model (APM) Entities, inclusive of voluntary and optin participants may utilize the qualified postings to select a CMS-approved QCDR or Qualified Registry as their method of data submission for MIPS reporting.

Additional resources regarding the 2023 MIPS performance period can be found on the <u>QPP</u> <u>website</u>.

Accessing the Quality Payment Program Website

Sign Up for a Quality Payment Program Account

If you do not have a user account, you must create a user account.

- 1. Review the <u>QPP Access User Guide (zip)</u> that contains these files:
 - a. QPP Access at a Glance Gives an overview of what you need to do to sign in to http://www.qpp.cms.gov and how you will manage access to organizations you want to access to self-nominate.
 - b. Register for a Health Care Quality Information Systems (HCQIS) Access Roles and Profile (HARP) Account - Gives step-by-step instructions with screenshots for



new users (those who have never signed into <u>http://www.qpp.cms.gov</u>) to create an account.

- c. Connect to an Organization Gives step-by-step instructions with screenshots for any user to request authorization for an organization. Follow these steps if you need to self-nominate for an organization that is currently submitting on the QPP website. This includes organizations that qualify for the simplified Self-Nomination form. You may need to connect to the organizations that you need to selfnominate.
- d. Security Officials: Manage Access Gives step-by-step instructions with screenshots for a small group of users (those with a Security Official role) to approve requests to access their organization. Follow these steps if you need to self-nominate for an organization that is currently submitting on the QPP website. This includes organizations that qualify for the simplified Self-Nomination form. You may need to request the Security Official role for the organizations that you need to self-nominate.
- 2. Navigate to the **QPP** website.
- 3. Click on Register.



Home /

QPP Account



Register for QPP

The Quality Payment Program uses the HCOIS Access Roles and Profile (HARP) system for credential management. Learn more about the QPP Access User Guide.



What Happens Next?

You will be redirected to HARP to register. This process could take 5-15 minutes depending on how quickly your data is verified. HARP uses a third party service provided by Experian to verify your identity. This may require your social security number. Learn more about the HARP identity proof process C*

Register with HARP >



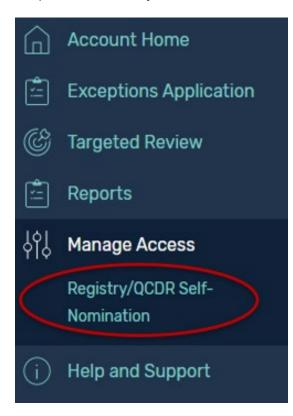
7

- 4. Click on "Register with HARP" to create your account. This process could take 5-15 minutes depending on how quickly your data is verified. HARP uses a third-party service provided by Experian to verify your identity. This may require your social security number. Please select the "Security Official" role.
- 5. If you are self-nominating for a new intermediary that is not currently active on the QPP website, then you are done.
- 6. If you are self-nominating for an existing intermediary that is active on the QPP website, then you will need to connect to that organization and request the "Security Official" role.



	n Account	
1 2 file Information Account Information	3 (4) Remote Proofing Confirm) ation
Profile Information		
Enter your profile information for identity your identity. Already called Experian? En	y proofing. HARP uses Experian to help veri ter Reference Number	fy
Want to retry a previously failed registrat	ion attempt? Retry Remote Proofing	
All fields marked with an asterisk (*) are r	required.	
Legal First Name *	Legal Last Name *	
Middle Name	Date of Birth *	
	mm/dd/yyyy	-
Email Address *	Confirm Email Address *	
Personal Phone Number	Is your address in the United States? *	
Home Address Line 1 *	Home Address Line 2	
City *	State *	
ZIP Code *	ZIP Code Extension	~
Social Security Number *		
Don't want to enter your SSN? Initiate Manual Proofing		
By registering for HARP, you agree to the	Terms & Conditions	
		_
	Next	:→
		3
		THE BO LINE

7. Once you have created an account and logged in, you will land on the **Manage Access** page in the QPP website and will see the "Registry/QCDR Self-Nomination" link to access the Self-Nomination form for QCDRs/Qualified Registries. You will see the organizations that you are connected to listed on the **Manage Access** page. If you are not seeing an existing intermediary that is active on the QPP website that you need to self-nominate, then you will need to click on "Connect to an Organization" and connect to that organization and request the "Security Official" role.



- 8. Log in to the <u>QPP website</u>.
- 9. Select "Sign In."
- 10. Enter your User Identifier (ID) and Password, check the "Yes, I agree" box, and click the "Sign In" button.



Sign in Register

Sign in to QPP

USER ID

User ID

PASSWORD

Password

Show password

Forgot your user id or password? Recover ID or reset password

STATEMENT OF TRUTH

In order to sign in, you must agree to this: I certify to the best of my knowledge that all of the information that will be submitted will be true, accurate, and complete. If I become aware that any submitted information is not true, accurate, and complete, I will correct such information promptly. I understand that the knowing omission, misrepresentation, or falsification of any submitted information may be punished by criminal, civil, or administrative penalties, including fines, civil damages, and/or





Don't have an account? Register

This warning banner provides privacy and security notices consistent with applicable federal laws, directives, and other federal guidance for accessing this Government system, which includes (1) this computer network, (2) all computers connected to this network, and (3) all devices and storage media attached to this network or to a computer on this network.





Two-Factor Authentication

Select a device to verify your account.

SMS: +1 XXX-XXX-9820 Send Code >
ENTER CODE
ex. 123456
Verify >

Change Verification Settings

Please note, you must have the "Security Official" role assigned to access, complete, and submit the Self-Nomination form for your organization(s). If you do not have the "Security Official" role, please submit a request to your organization's "Security Official" via the QPP website. If you are the "Security Official" for your organization, you may add this role to the appropriate staff via the QPP website. Users can request access as a "Security Official" on the **Manage Access** page by clicking the "Connect to another Organization" link. You will be able to identify the QCDRs/Qualified Registries where the "Security Official" role has been approved as they are listed on the **Manage Access** page. The list of organizations that you can self-nominate will match the list of organizations displayed on the **Manage Access** page under the Registry option (QCDR/Qualified Registry entities). If you know the organization that you need to self-nominate is active on the QPP website and it is missing from this list, then you need to follow the steps above to "Connect to an Organization" in the "Security Official" role.

Please note that sharing HARP account credentials with other users is not permitted and is considered a security violation. Each individual user must have their own HARP account to log in to the <u>QPP website</u>. Unauthorized or improper use of this system is prohibited and may result in disciplinary action and/or civil and criminal penalties.



Account Home Exceptions Application Targeted Review	Manage Access
Manage Access Registry reacted Self- Nomination	Connected Organizations
Help and Support	You are not currently connected to any organizations



Connect to Organization

Step 1 of 3

Select Organization Type

O Practice

A representative of a single TIN can request a practice role. The first Security Official will need to provide the PTAN and NPI of a single clinician that is part of that practice.

Individual Clinician

A clinician (not a representative or third party) with NPL SSN and PTAN information for one participating practice (TIN) can request an individual clinician role. With this role, clinicians can review their performance feedback for all their associated practices, virtual groups and APM entities that participated in MIPS. Clinicians cannot manage additional users or view data for any other clinicians.

Alternative Payment Model (APM) Entity

A representative of entities participating in Shared Savings Program, Next Generation, CPC+, CEC, OCM, Maryland Total Cost of Care, BPCI Advanced, Vermont All-payer, and Independence at Home Demonstration can request an APM entity role. The first Security Official may need to provide different data based on model.

Registry A representative of a CMS-ap

entative of a CMS-approved registry can request a registry role. The unit official will need to provide the Vendor ID for the registry.

O Virtual Group

A representative of a CMS-approved virtual group can request a virtual group role. The first Security Official will need to provide the TINs of 2 participating practices.





Quality Payment PROGRAM

Step 2 of 3					
	- wietwy				
Find a R Search for a reg	egistry stry using the registr	ry TIN, the regis	stry's name, o	or the Vendor	ID (e.g.
000456789, ACM	IE registry, or 123450	57)			

Self-Nomination Form Tips

Please consider the following tips as you prepare to self-nominate:

- QCDRs and Qualified Registries must enter and maintain a Health Insurance Portability and Accountable Act (HIPAA) compliant Business Associate Agreement (BAA) with its participating MIPS eligible clinicians, groups, virtual groups, subgroups, or APM Entities, inclusive of voluntary and opt-in participants that provides for receipt of patient-specific data. The BAA must account for the disclosure of quality measure results, numerator and denominator data, and/or patient-specific data on Medicare and non-Medicare patients on behalf of MIPS eligible clinicians, groups, virtual groups, subgroups, or APM Entities, inclusive of voluntary and opt-in participants.
- All prospective QCDRs and Qualified Registries must complete and submit their Self-Nomination form via the <u>QPP website</u>. No other Self-Nomination form submission methods will be accepted.
- Prepare the information needed to complete the Self-Nomination form, measure information and Data Validation in advance of the attempt to self-nominate via the <u>QPP</u> <u>website</u>. Please note, that the system will log you out after 30 minutes of inactivity.
- A third party intermediary's principal place of business and retention of associated CMS data must be within the U.S. Please note, CMS policy prohibits non-U.S. citizens from accessing CMS IT systems.

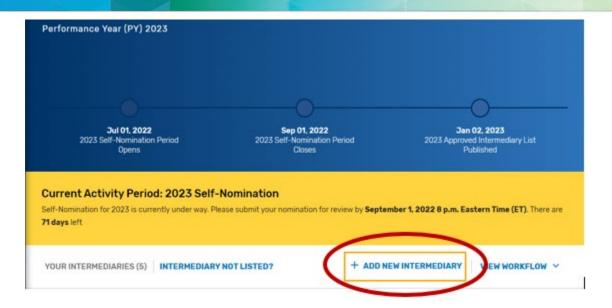


- The time required to complete this information collection is estimated to average twelve hours per Self-Nomination form, including the time to review instructions, search existing data resources, gather the data needed, and complete and review the Self-Nomination form.
- All fields marked with a red asterisk (*) are required.
- You will not be able to successfully submit a self-nomination unless all the required fields of all tabs have been filled out. However, once submitted, you may go back and edit your submission until 8 p.m. ET on September 1, 2022. Do not click "SUBMIT FOR REVIEW" until all the required fields of all tabs have been completed.
- Comment functionality is available in the Self-Nomination tool. It may be used for specifying any updates or informing CMS about any changes that have been applied to the self-nomination or QCDR measures. Refer to "<u>Comments</u>" section of this User Guide for additional information.
- Please contact the MIPS QCDR/Registry Support Team (PIMMS Team) at <u>QCDRVendorSupport@gdit.com or RegistryVendorSupport@gdit.com, if you cannot find</u> your simplified Self-Nomination form instead of creating and submitting a new Self-<u>Nomination form for your organization.</u>
- Please ensure that a member of your organization has a QPP account with the appropriate associated role at all times and that appropriate coverage is in place if the lead self-nomination contact person is out of the office.
- If an error message is generated while in the QPP self-nomination website, you should try refreshing the page and/or clearing your cache.
- If you have questions about the 2023 Self-Nomination form, please contact the QPP Service Center at 1-866-288-8292 or by email at: <u>QPP@cms.hhs.gov</u> (Monday through Friday from 8 a.m. to 8 p.m. ET). To receive assistance more quickly, please consider calling during non-peak hours, before 10 a.m. and after 2 p.m. ET. Customers who are hearing impaired can dial 711 to be connected to a TRS Communications Assistant.

Creating a Self-Nomination Form (prospective QCDRs/Qualified Registries)

- 1. Click "Registry/QCDR Self-Nomination" under Manage Access.
- 2. Click "Add New Intermediary."



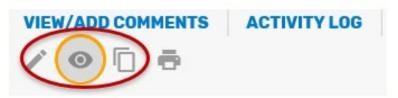


- 3. Enter your intermediary name (to be displayed on Qualified Posting) and indicate your prospective QCDR's or Qualified Registry's intermediary type. Please ensure you have selected the correct intermediary type, as this may affect your application. If you would like to self-nominate to become both a QCDR and Qualified Registry, you must complete an application for each intermediary type.
- 4. Click "Save & Continue."



Create New Intermediary	
	^
Intermediary Name* 📀	
Enter Intermediary Name	
To be displayed on Qualified Posting	
Type* ②	
Qualified Registry	
Qualified Clinical Data Registry (QCDR)	
	Ŧ
CANCEL SAVE SAVE & CONTINUE	D

5. Add 'Watchers' to monitor the status of your Self-Nomination form. This feature allows entities to create a list of users who should receive email notification when comments and/or status changes are provided. **Please note,** make sure the 'watcher(s)' you provide are kept current to prevent delays with your self-nomination.





Manage Watchers 🔊 🗞 Stop watching	
Provide the list of users who should receive email notification when comments are added.	•
Intermediary Watchers (1) ②	l
SN SB 01 SelfN Self-Nomination $ imes $ Add Intermediary Watcher	l
Hit enter/comma after each entry to add multiple	
Reviewer Watchers (1) ②	
Hector Cariello \times Add Reviewer Watcher	l
Hit enter/comma after each entry to add multiple	-
SAVE	

Creating a Self-Nomination Form (existing QCDRs/Qualified Registries not in good standing)

Find your intermediary name in the list on the Intermediary landing page with the Self-Nomination Form "Partially Renewed" status.





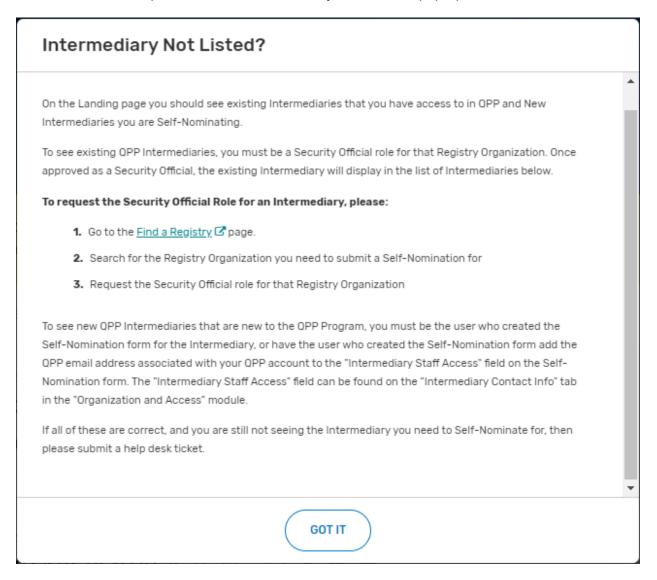
If you are not seeing an intermediary that you know is active on the QPP website, please refer to the Intermediary **Not Listed** link for instructions on how to connect to that organization via the **Manage Access** page.

1. Click on "Intermediary Not Listed" button.

0	
Sep 01, 2022 023 Self-Nomination Period Closes	Jan 02, 2023 2023 Approved Intermediary List Published
	2023 Self-Nomination Period



2. Follow the directions provided in the "Intermediary Not Listed?" pop-up window.



Populating the 2023 Self-Nomination Form

Disclaimer: A majority of the screenshots used in this section of the User Guide were taken from the QCDR Self-Nomination form. Corresponding fields of the Qualified Registry Self-Nomination form may slightly differ.



Please note, the "Populating the 2023 Self-Nomination Form" process should be completed by prospective QCDRs/Qualified Registries or existing QCDRs/Qualified Registries that currently are not in good standing (i.e., have remedial action taken against the intermediary). Existing QCDRs/Qualified Registries in good standing may refer to the "Populating the 2023 Simplified Self-Nomination Form" section of the User Guide for information on self-nominating for the 2023 MIPS performance period. Existing QCDRs/Qualified Registries in good standing and refer to the MIPS QCDR/Registry Support Team (PIMMS Team) at <u>QCDRVendorSupport@gdit.com</u> or <u>RegistryVendorSupport@gdit.com</u> if they cannot find or access the simplified Self-Nomination form instead of submitting a new Self-Nomination form.

All input placed into the form is automatically saved when you move to the next field. If you cannot complete the Self-Nomination form in one session, you may click the "Save & Close" button on the Self-Nomination form and come back to it later.

You may navigate between the Self-Nomination form tabs by clicking the appropriate tab on the left-hand side of the screen or at the bottom of the screen.

023 SELF-NOMINATION ID: 201 VIEW/ADD CO 2023 Test QCDR (0CD) / @		✓ All changes all of SAVE & CLOSE
LF-NOMINATION DETAILS	Technical Email*	
) Intermediary Contact Info	example@email.com	
Intermediary Details	Must be unique from other contact emails	
Qualified Posting Details	Additional Contacts	
nee Not assigned 🧨	Additional Contact Email(s) ③	
	Enter email address(es)	
SUBMIT FOR REVIEW		

Populating the 2023 Simplified Self-Nomination Form

A Simplified Self-Nomination form is available to reduce the burden of self-nomination for those existing QCDRs/Qualified Registries that have previously participated in MIPS and are in **good**



Quality Payment PROGRAM

standing (remedial action has not been taken against the intermediary). A Simplified Self-Nomination form is available **only** for existing QCDRs and Qualified Registries in good standing with minimal changes, and those with substantive changes as described below. Existing QCDRs/Qualified Registries in good standing should contact the MIPS QCDR/Registry Support Team (PIMMS Team) at QCDRVendorSupport@gdit.com and RegistryVendorSupport@gdit.com if they cannot find or access the Simplified Self-Nomination form instead of submitting a new Self-Nomination form.

- QCDR/Qualified Registry with minimal changes existing QCDRs/Qualified Registries in good standing that would like to submit minimal changes to their previously approved Self-Nomination form from the previous year and may submit these changes, and attest to no additional changes from their previously approved QCDR/Qualified Registry Self-Nomination form, for CMS review and consideration during the self-nomination period, from July 1 and September 1. Minimal changes include but are not limited to:
 - Limited changes to the supported performance categories.
 - Adding or removing MIPS quality measures.
 - Reporting frameworks.
 - MVPs supported.
 - Promoting Interoperability measures.
 - o Improvement activities.
 - Adding or updating existing services offered.
 - Cost associated with using the QCDR/Qualified Registry.
- QCDR/Qualified Registry with substantive changes existing QCDRs/Qualified Registries in good standing, may also submit for CMS review and approval, updates to a QCDRs/Qualified Registries data validation, or a change in the organization structure that would impact any aspect of the QCDR/Qualified Registry. Substantive changes impacting the organizational structure should be communicated to CMS as soon as possible. Suggestions for new MIPS quality measures should go through the Annual Call for Measures process and updates to the existing MIPS guality measures should be submitted to the existing measure's steward. QCDRs/Qualified Registries are not allowed to submit or create new MIPS quality measures during self-nomination.

You may begin your 2023 Simplified Self-Nomination form by clicking "Get Started" on the selfnomination landing page. Please note, that existing QCDRs and Qualified Registries that are eligible for the Simplified Self-Nomination form will see a nomination status of "Renewed."

SELF-NOMINATION ID: 2078



Intermediary ID: New Nomination Status: C Renewed (Simplified Form)



Quality Payment PROGRAM

Please note, the new fields in the 2023 Self-Nomination form, fields that are now required or include validation for a specific format (i.e., telephone number), will need to be populated or updated for the Self-Nomination form to pass validation and be successfully submitted.

2022 QPP performance period information will be available for public reporting on Care <u>Compare</u> starting in late 2023. If you have any questions about this, please contact the Care Compare support team at: <u>PhysicianCompare1@westat.com</u>.

Intermediary Contact Info

 Enter the name of your prospective QCDR or Qualified Registry (if different from the intermediary name) and your organization's tax identification number (TIN). The intermediary name will be used as your QCDR or Qualified Registry name for CMS purposes. Please provide if your organization will be participating as both intermediary types (i.e., QCDR/Qualified Registry) for the 2023 MIPS performance period. The "Intermediary Staff Access" field will ONLY be seen if the Self-Nomination form is for a new intermediary. List QPP email addresses for any additional staff at your organization who need to have access to the Self-Nomination form. To access an existing intermediary's Self-Nomination form, additional users must be connected to that organization as a "Security Official" role.



Organization Name* ② Same as Intermediary Name Organization Name Partnerships or Collaborations ③ Partnerships or Collaborations Intermediary Tax Identification Number (TIN)* ③ Organization TIN	Organization and Access	
Organization Name Partnerships or Collaborations ⑦ Partnerships or Collaborations Intermediary Tax Identification Number (TIN)* ⑦	Organization Name* ⑦	
Partnerships or Collaborations ⑦ Partnerships or Collaborations Intermediary Tax Identification Number (TIN)* ⑦	Same as Intermediary Name	
Partnerships or Collaborations	Organization Name	
ntermediary Tax Identification Number (TIN)* ⑦		
	Partnerships or Collaborations	
Organization TIN	Partnerships or Collaborations	
	ntermediary Tax Identification Number (TIN)* ⑦	
Yes No	ntermediary Tax Identification Number (TIN)* ⑦ Organization TIN Self-Nominating as a Qualified Registry and QCDR?* ⑦	
Yes No	ntermediary Tax Identification Number (TIN)* ⑦ Organization TIN Self-Nominating as a Qualified Registry and QCDR?* ⑦	
	ntermediary Tax Identification Number (TIN)* ⑦ Organization TIN Self-Nominating as a Qualified Registry and QCDR?* ⑦ Yes ON	
Yes No Intermediary Staff Access ⑦	ntermediary Tax Identification Number (TIN)* ⑦ Organization TIN Self-Nominating as a Qualified Registry and QCDR?* ⑦ Yes No ntermediary Staff Access ⑦	

2. Enter the mailing address for your prospective QCDR or Qualified Registry.





Intermediary Address* ②					
Address					
Suite (Optional)					
City	State	~	Zip Code		

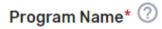
 Enter the prospective QCDR's or Qualified Registry's contact information (i.e., Phone Number and Website). The "Phone Number" field should be populated as (XXX) XXX-XXXX.

Phone Number*		
(XXX) XXX-XXXX	Ext. (Optional)	
Website*		
www.yourwebsite.c	om	

4. Enter information for a program, clinical, and technical contact. Please note, you are required to provide three unique points of contact (POCs) for these three fields. Entering only one POC or different email addresses for the same POC (i.e., the same name is entered for program and clinical contact with two different email addresses) is not acceptable. If you would like to add additional POCs to be included in the email distribution to receive program announcements and support call information (if approved), please add the email address(es) in the "Additional Contacts" field.



Program Contact Info



First and Last Name

Program Phone Number*

(XXX) XXX-XXXX

Ext. (Optional)

Program Email*

example@email.com

Must be unique from other contact emails



Clinical Contact Info

Clinical Name* 🕐

First and Last Name

Clinical Phone Number*

(XXX) XXX-XXXX

Ext. (Optional)

Clinical Email*

example@email.com

Must be unique from other contact emails



Technical Contact Info

Technical Name* 🕐

First and Last Name

Technical Phone Number*

(XXX) XXX-XXXX

Ext. (Optional)

Technical Email*

example@email.com

Must be unique from other contact emails

Additional Contacts

Additional	Contact	Email(s)	(?)
------------	---------	----------	-----

Enter email address(es)

Please note, this contact information will only be used in relation to your potential participation in the program. To ensure notices are received, please have these contacts add the QPP to their safe/approved senders list.

Intermediary Details

- 1. Click the *Intermediary Details* tab.
- 2. Indicate your prospective QCDR's or Qualified Registry's intermediary type. If "Health IT Vendor" or "Other" is selected, please specify.
- 3. Indicate if this is a new or existing QCDR or Qualified Registry that participated under MIPS and Physician Quality Reporting System (PQRS). Select all applicable years your prospective





QCDR or Qualified Registry has participated in MIPS and/or PQRS as a QCDR or Qualified Registry.

SELF-NOMINATION DETAILS	Intermediary Details	* Required
Intermediary Contact Info	Participation Details	
Qualified Posting Details	• Intermediary Type* ⑦	
signee: Not assigned 🧨	Select V	
atus: 🌔 Draft In Progress 🧪	MIPS/PQRS Participation* ⑦	

4. Has your intermediary participated as a QCDR or Qualified Registry during the last two performance periods and submitted any MIPS data on behalf of clinicians, groups, virtual groups, subgroups, or APM Entities, inclusive of voluntary and opt-in participants? Please select Yes or No. If your intermediary chooses "No", your intermediary must populate the selfnomination participation plan section.

> Has your intermediary participated as a QCDR or Qualified Registry during the last two performance periods and submitted any MIPS data on behalf of clinicians, groups, virtual groups, subgroups, or APM entities, inclusive of voluntary and opt-in

participants?* (?

Yes 🔵 No

5. Enter any other aliases or acronyms your prospective QCDR or Qualified Registry currently uses or has used for participation as a QCDR or Qualified Registry in previous program periods.



Alternative Names (Aliases)
Alias* ② Not using an alias
Enter alias name, acronym or abbreviation

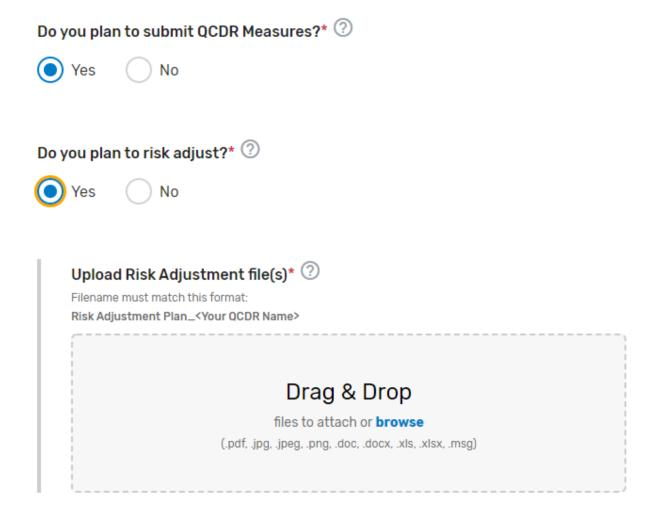
6. Please indicate your prospective QCDR or Qualified Registry's related clinical specialty(ies).

QCDR Details		
QCDR Clinical Specialty(ies)* ⑦		
List specialties separated by commas		

- Does the prospective QCDR plan to submit QCDR measures? Please select Yes or No (QCDRs only). To populate the QCDR Measures tab your intermediary must choose 'Yes' under the "Do you plan to submit QCDR Measures?" question to submit your QCDR measures for CMS consideration.
- 8. Does the prospective QCDR plan to risk adjust the quality measures data that is integrated with the measure specifications? Please select Yes or No (QCDRs only). Upload your Risk Adjustment Plan in the "file uploads" section. **Please note,** do NOT upload the attachment in the comment section.







9. Describe how your prospective QCDR meets the definition of a QCDR. Please note, reiterating CMS's definition of a QCDR does not suffice as justification as to how your prospective QCDR meets the definition. Please describe in detail your prospective QCDR's clinical expertise and quality measure development experience, partnerships or collaborations, patient and/or disease tracking capability, method(s) used to foster quality improvement, and evidence of meeting the identified deficiencies to meet the definition of a QCDR (if applicable) (QCDRs Only).

Please refer to the 2023 QCDR Self-Nomination Fact Sheet for more detailed information on what is required.



Definition of a QCDR

For each of the fields below, please provide as much information as possible. This information will be considered during the Self-Normination form review process. Please note, failure to provide substantial evidence may result in the rejection of your self-normination. Refer to the QCDR Self-Normination Fact Sheet for the given MIPS performance period for more detailed information on what is required.

QCDR Clinical Expertise* ②		
Enter detailed description here		
CDR Quality Measure Development Experience* 💿		
Enter detailed description here		
CDR Partnerships or Collaborations* ⑦		
Enter detailed description here		
CDR Patient and/or Disease Tracking Capability* 💿		
Enter detailed description here		
lethod(s) Used to Foster Quality Improvement* ⑦		
Enter detailed description here		

Qualified Posting Details

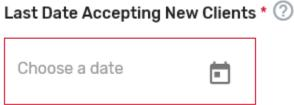
- 1. Click the *Qualified Posting Details* tab.
- 2. Indicate the cost information as well as the type of services your prospective QCDR or Qualified Registry provides. If approved, this information will be included in the prospective QCDR's or Qualified Registry's qualified posting. Please include frequency (monthly, annual, per submission), and if the cost is per provider/practice. Make sure to provide in detail the differences in cost/services in each Self-Nomination form, if you are an intermediary that





selected 'Yes' to self-nominate as both a QCDR and Qualified Registry in the *Intermediary Contact Info* tab.

3. Indicate the latest date your prospective QCDR or Qualified Registry can accept new clients. Please add the date as MM/DD/YYYY. The performance period starts on January 1, 2023, and ends December 31, 2023. As a reminder, data submissions begin January 2, 2024, and end on April 1, 2024.



- Indicate the data collection method(s) your prospective QCDR or Qualified Registry supports, select the performance category(ies) you will be supporting, and which reporting options you will support. If "Other" is selected, please specify the data collection method in the corresponding field. The quality and improvement activities performance categories are grayed out as your prospective QCDR or Qualified Registry must support quality and improvement activities. Please note, QCDRs and Qualified Registries that submit data are REQUIRED to support the quality, Promoting Interoperability and improvement activities performance categories. A third party intermediary could be excepted from Promoting Interoperability if ALL its MIPS eligible clinicians, groups, virtual groups, and/or subgroups, fall under the reweighting policies. For more information, please see the 2022 MIPS Promoting Interoperability User Guide.
- Indicate which reporting frameworks you will support for your MIPS eligible clinicians to participate as individual clinicians, groups, virtual groups, subgroups, or APM Entities, inclusive of voluntary and opt-in participants. QCDRs and Qualified Registries must support MVPs that are relevant to the specialties supported. QCDRs and Qualified Registries may also support the APM Performance Pathway (APP).



Quality Payment PROGRAM

Reporting Information

Data Collection Method(s)* 🕐

Claims
Electronic Health Records
Practice Management Systems
Registry
Web-based Tool
Other
Please select at least one option.

Performance Category(ies) Reported 🕐



Improvement Activities

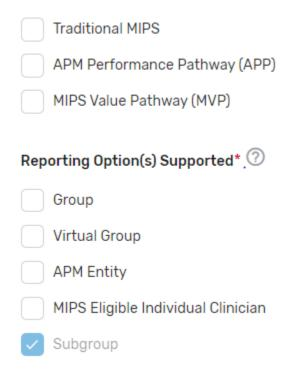


Quality



Quality Payment PROGRAM

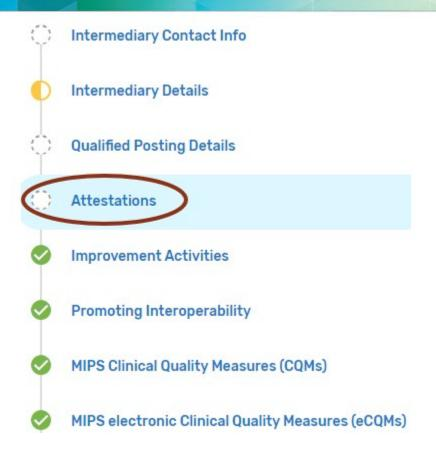
Reporting Framework(s) Supported* 🕐



Attestations

1. Click the *Attestations* tab.





2. Review the "Participation" statement and enter your name to attest that your prospective QCDR or Qualified Registry meets the participation requirements. In addition, please review and answer the self-nomination attestation questions and indicate if your prospective QCDR or Qualified Registry is able to meet these program requirements. **To be considered**, a prospective QCDR or Qualified Registry must attest "Yes" to all the self-nomination attestations.



Self Attestations

I attest that as a QCDR, I will attend and complete training and support sessions in the form and manner, and at the times, specified by the Centers for Medicare & Medicaid Services (CMS). If I cannot attend, I will ensure that my QCDR is represented by another member of my team.*

Yes

I attest that as a QCDR, I have had previous experience collecting and transmitting data through a registry type platform, and can validate the operational feasibility and technical capabilities to support reporting of data for the quality, MIPS Value Pathway (MVP), Promoting Interoperability, and improvement activity performance categories from the start of the performance period.*

) Yes

I certify to the best of my knowledge that all of the submitted information is true, accurate, and complete including the acceptance of data exports directly from an electronic health record (EHR) or other data sources. If I become aware that any submitted information is not true, accurate, and complete, I will correct such information promptly prior to submission, or refrain from submitting it. I understand that the knowing omission, misrepresentation, or falsification of any submitted information may be punished by criminal, civil, or administrative penalties, including fines, civil damages, and/or imprisonment.*

() Yes

I attest that, per the requirements, our intermediary has the ability to randomly request and receive documentation from providers to verify accuracy of data. Your intermediary will provide CMS access to review the Medicare beneficiary data on which 2023 QPP QCDR-based submissions are based or provide to CMS a copy of the actual data (if requested for validation purposes).*

Yes

I attest that I have at least 25 participants by January 1 of the year prior to the applicable performance period. These participants do not need to use the QCDR to report MIPS data to CMS, but they must submit data to the QCDR for quality improvement. Documentation will be provided to CMS upon request. In addition, as a QCDR up and running, and able to accept data from MIPS eligible clinician, group, virtual group, subgroup, or Alternative Payment Model (APM) Entity, inclusive of voluntary and opt-in participants starting on January 1 of the performance period.*

) Yes



I attest that I understand that QCDRs must identify, track, and submit which clinicians are interested in participating in MIPS and have chosen to opt-in or voluntarily participate in MIPS at the time of data submission.*

Yes

I attest that I understand the QCDR qualification criteria and program requirements and will meet all program requirements (such as provide performance feedback at least 4 times a year on all supported performance categories and provide specific feedback to clinicians and groups on how they compare to other clinicians and groups who have submitted data on a given quality (MIPS quality measure and/or QCDR measure). Please note that the performance feedback reports must be provided during the given MIPS performance period and performance period data submission period. If your intermediary cannot provide at least four performance category feedback reports due to receiving data at the end of the performance period, your intermediary must provide sufficient rationale as to why your QCDR would not be able to meet this requirement. Each QCDR would still be required to submit notification to CMS within the reporting period promptly within the month of realization of the impending deficiency to be considered for this exception, as discussed at § 414.1400(b)(3)(iii).*

Yes

I attest that I understand as a QCDR that failure to meet qualification criteria and compliance with program requirements may result in my QCDR having remedial action taken against my QCDR or terminated as an intermediary from MIPS participation in the future.*

Yes

I attest that I understand that an intermediary's principal place of business and retention of associated CMS data must be within the U.S, and by attesting to this statement, our QCDR's principal place of business and retention of associated CMS data is within the U.S.

Yes

I attest that I understand as an intermediary we will agree to provide services for the entire MIPS performance period and applicable data submission period. Prior to discontinuing services to any MIPS eligible clinician, group, virtual group, subgroup, or APM Entity, inclusive of voluntary and opt-in participants during a MIPS performance period, the intermediary must support the transition of such MIPS eligible clinician, group, virtual group, virtual group, subgroup, or APM Entity, inclusive of voluntary and opt-in participants during a MIPS performance period, the intermediary must support the transition of such MIPS eligible clinician, group, virtual group, subgroup, or APM Entity, inclusive of voluntary and opt-in participants to an alternate intermediary, submitter type, or, for any measure on which data has been collected, collection type according to a CMS approved transition plan.*

🔵 Yes



I attest that I understand that QCDRs must identify, track, and submit which clinicians are interested in participating in MIPS and have chosen to opt-in or voluntarily participate in MIPS at the time of data submission.



I attest that I understand the QCDR qualification criteria and program requirements and will meet all program requirements (such as provide performance feedback at least 4 times a year on all supported performance categories and provide specific feedback to clinicians and groups on how they compare to other clinicians who have submitted data on a given quality (MIPS quality measure and/or QCDR measure) measure). Please note that the performance feedback reports must be provided during the given performance period and performance period data submission period. If your organization cannot provide at least four performance category feedback reports due to receiving data at the end of the performance period, your organization must provide sufficient rationale as to why your organization would not be able to meet this requirement. Each QCDR would still be required to submit notification to CMS within the reporting period promptly within the month of realization of the impending deficiency to be considered for this exception, as discussed at § 414.1400(c)(2)(ii).*



I attest that I understand as a QCDR that failure to meet qualification criteria and compliance with program requirements may result in my QCDR having remedial action taken against my QCDR or terminated as a third party intermediary from participation in MIPS in the future.*



I attest that I understand that a third-party intermediary's principal place of business and retention of associated CMS data must be within the U.S, and by attesting to this statement, our QCDR's principal place of business and retention of associated CMS data is within the U.S.*



I attest that I understand as a third-party intermediary we will agree to provide services for the entire performance period and applicable data submission period. Prior to discontinuing services to any MIPS eligible clinician, group, virtual group, APM Entity, voluntary participant, and opt-in participant during a performance period, the third-party intermediary must support the transition of such MIPS eligible clinician, group, virtual group, APM Entity, and opt-in participant to an alternate third-party intermediary, submitter type, or, for any measure on which data has been collected, collection type according to a CMS approved transition plan.*





Quality Payment PROGRAM

I attest that as a QCDR, I will use the validation methods that currently exist for Promoting Interoperability measures and improvement activities to support the reporting of those performance categories.*



I attest the submitted MIPS data includes all-payer data, not just Medicare Part B patients.*

()	Yes

I attest the submitted data will use a CMS-specified secure method for data submission, such as a defined QPP data format. Additional information regarding data submission methodologies can be found in the Developer Tools section of the Resource Section of the QPP website <u>https://qpp.cms.gov/developers</u> .*

Yes

I attest to provide information on our process for data validation for MIPS eligible clinician, group, virtual group, subgroup, or APM Entity, inclusive of voluntary and opt-in participants within our data validation.*

C)	Y	es
~	/		

I attest to execute our 2023 Data Validation and provide CMS the results (i.e., results of the data validation/targeted audits, identifying calculation issues, why they occurred and what was done to remediate.) The execution of the Data Validation strategy, including the identification and correction of those errors to be completed prior to the submission of data for the 2023 MIPS performance period, for all performance categories supported.*

Yes
Submitter Signature* ⊘
First and Last Name

Please note, these attestations include the acceptance of data exports directly from an EHR or other data sources. If you become aware that any submitted information is not true, accurate, and complete, you will correct such issues promptly prior to submission, or refrain from submitting it.

Improvement Activities

1. Click the *Improvements Activities* tab.



Quality Payment PROGRAM

-	Improvement Activities	* Required
Dimprovement Activities		
Promoting Interoperability	Improvement Activities Specifications	
MIPS Clinical Quality Measures (CQMs)		
Assignee: Not assigned	The list of improvement activities below reflects what is finalized in the Calendar Year (CY) 2022 Physician Fee Schedule Final Rule for the Quality Payment Program (QPP). Improvement activity availability is subject to change, based upon what is finalized for inclusion and removal in the CY 2023 Physician Fee Schedule Final Rule for the QPP.	
Status: 🌔 Draft In Progress 🧪	Please note, your intermediary will be provided the opportunity to update your list of improvement activities with your Qualified Posting review once the CY 2023 Physician Fee Schedule Final Rule for the QPP is finalized.	
SUBMIT FOR REVIEW		
WITHDRAW REJECT	Improvement Activities Supported* ⑦ <u>View Activity Description</u> C*	
	All Some	

- 2. You may select "All" or "Some." The list of supported improvement activities will appear if "Some" is selected. For more information, please see the <u>2022 Improvement Activities User</u> <u>Guide.</u>
- 3. You may select each improvement activity you will support from the list of all the improvement activities. A list will display and update after each individual improvement activity is selected. Select "All", instead of selecting each improvement activity from the drop down if you will support all the improvement activities.
- 4. You may remove a selected individual improvement activity by clicking the "X" next to each selected improvement activity or click "Clear all" to remove all the selected improvement activities. In addition, you may use the "Search" function to look-up specific improvement activities.
- 5. To edit your improvement activities, refer to the "<u>Modifying a Self-Nomination</u>" section of this User Guide.

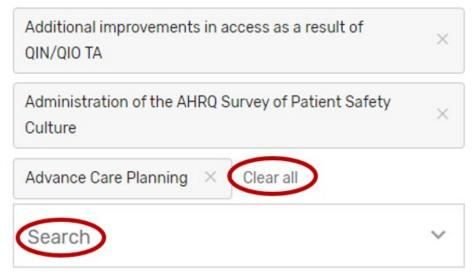




Improvement Activities Supported* ② View Activity Description



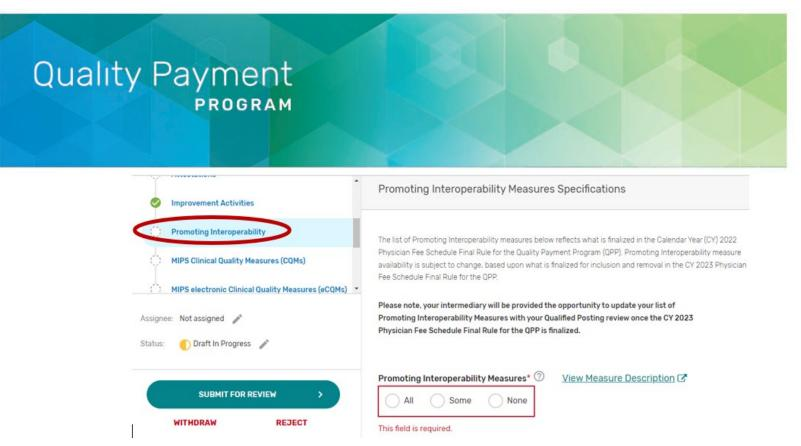
ACTIVITIES SELECTED (3):



Promoting Interoperability

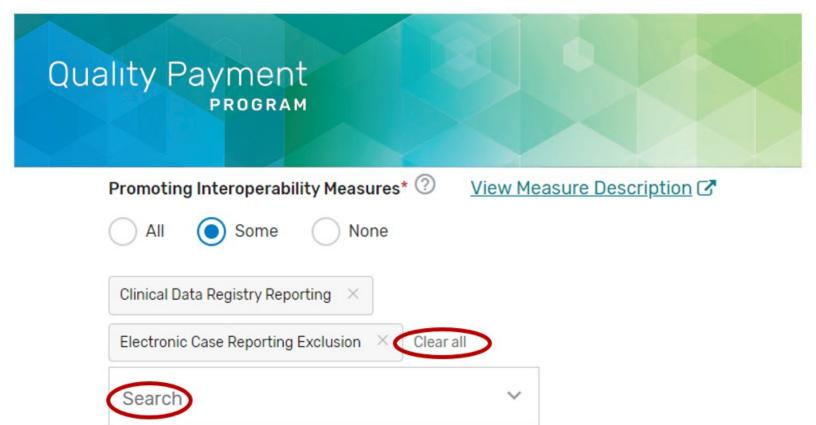
1. Click the *Promoting Interoperability* tab.





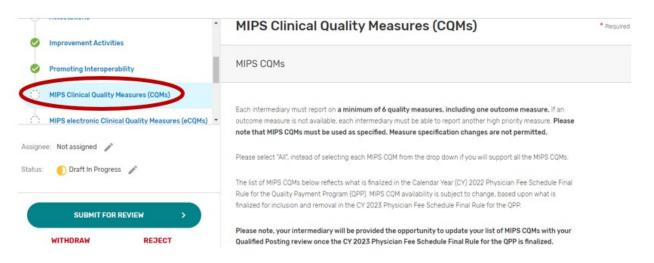
- 2. You may select "All", "Some", or "None." The list of supported Promoting Interoperability objectives and measures will appear if "Some" is selected. Please note, a third party intermediary could be excepted from Promoting Interoperability if ALL its MIPS eligible clinicians, groups, virtual groups, or subgroups fall under the reweighting policies. If you select "None", please make sure you uncheck "Promoting Interoperability" under the Reporting Options section on the *Qualified Posting Details* tab. A field will display for your intermediary to provide an attestation of the exception criteria. For more information, please see the 2022 MIPS Promoting Interoperability User Guide.
- 3. You may select each Promoting Interoperability you will support from the list of all the Promoting Interoperability objectives and measures. Each individual objective or measure selected will show after each objective or measure is selected. Select "All", instead of selecting each Promoting Interoperability objective and measure from the drop down if you will support all the Promoting Interoperability objectives and measures.
- 4. You may remove a selected objective or measure by clicking the "X" next to each selected objective or measure or click "Clear all" to remove all the selected objectives or measures. In addition, you may use the "Search" function to look-up specific objectives or measures.
- To edit your objectives or measures, refer to the "<u>Modifying a Self-Nomination</u>" section of this User Guide.





MIPS Clinical Quality Measures

1. Click the MIPS Clinical Quality Measures (CQMs) tab.



- 2. You may select "All", "Some", or "None." The list of individual MIPS CQMs will appear if "Some" is selected. **Please note** that the MIPS CQM must be used as specified. Measure specification changes are not permitted.
- 3. You may select each MIPS CQM you will support from the list of all the MIPS CQMs. Each MIPS CQM selected will show after each measure is selected. Select "All", instead of selecting each MIPS CQM from the drop down if you will support all the MIPS CQMs.



Quality Payment PROGRAM

- 4. You may remove a selected MIPS CQM by clicking the "X" next to each selected measure or click "Clear all" to remove all the selected measures. In addition, you may use the "Search" function to look-up specific measures.
- 5. To edit your individual MIPS CQMs, refer to the "<u>Modifying a Self-Nomination</u>" section of this User Guide.

MIPS CQMs* 🕐	View Measure Description
All O Sor	me None
Quality ID: 001-Intern	mediate Outcome/High Priority ×
Quality ID: 005 \times	Quality ID: 006 \times
Quality ID: 007 \times	Quality ID: 065-High Priority \times
Quality ID: 066-High	Priority × Clear all
Search	~

MIPS electronic Clinical Quality Measures

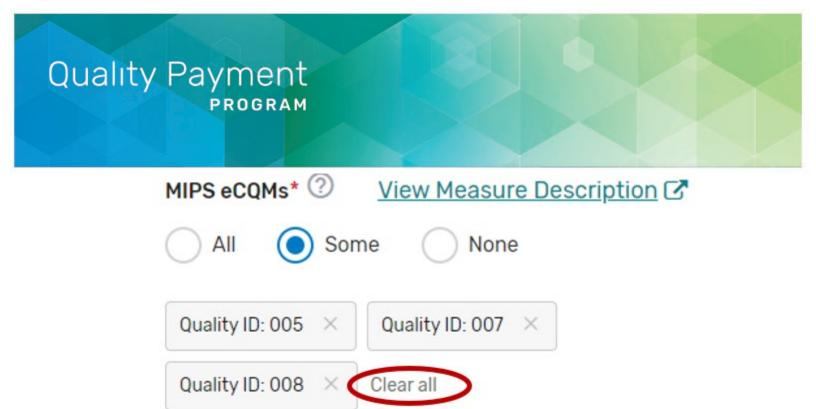
1. Click the MIPS electronic Clinical Quality Measures (eCQMs) tab.



MIPS Clinical Quality Measures (CQMs)	MIPS electronic Clinical Quality Measures (eCQMs)
MIPS electronic Clinical Quality Measures (eCQMs)	
Data Validation	MIPS eCQMs
Benchmarking Capabilities	 CMS requires the use of the Spring 2022 eCQM Specifications, published May 2022 for the 2023 MIPS performance
Assignee: Not assigned 🥜	period and any applicable addenda: <u>https://ecpi.heaithit.gov/ep-ec?ot-tabs_eo=1&vear=2022</u> ? . Please note that MIPS eCQMs must be used as specified. Measure specification changes are not permitted.
Status: 🌔 Draft In Progress 🎤	Please select "All", instead of selecting each MIPS eCQM from the drop down if you will support all the MIPS eCQMs.
SUBMIT FOR REVIEW	The list of eCQMs below reflect what is finalized in the Calendar Year (CY) 2022 Physician Fee Schedule Final Rule for the Quality Payment Program (QPP). eCQM availability is subject to change, based upon what is finalized in the CY 2023 Physician Fee Schedule Final Rule for the QPP.
WITHDRAW REJECT	Please note, your organization will be provided the opportunity to update your list of eCQMs with your Qualified Posting review once the CY 2023 Physician Fee Schedule Final Rule for the QPP is finalized.

- 2. You may select "All", "Some", or "None." The list of individual MIPS eCQMs will appear if "Some" is selected. **Please note**, the MIPS eCQM must be used as specified. Measure specification changes are not permitted.
- 3. You may select each eCQM you will support from the list of all the eCQMs. Each MIPS eCQM selected will show after each measure is selected. Select "All", instead of selecting each MIPS eCQM from the drop down if you will support all the MIPS eCQMs.
- 4. You may remove a selected MIPS eCQM by clicking the "X" next to each selected measure or click "Clear all" to remove all of the selected measures. In addition, you may use the "Search" function to look-up specific measures.
- 5. To edit your individual MIPS CQMs, refer to the "<u>Modifying a Self-Nomination</u>" section of this User Guide.





MIPS Value Pathway (MVP)

Searc

1. Click the MIPS Value Pathway (MVP) tab.

0	Promoting Interoperability	MIPS Value Pathway (MVP)	* Required
S	MIPS Clinical Quality Measures (CQMs) MIPS electronic Clinical Quality Measures (eCQMs)	MIPS Value Pathway (MVP)	
\mathbf{C}	MIPS Value Pathway (MVP)	Beginning with the Calendar Year (CY) 2023 MIPS performance period, QCDRs and Qualified Registries must support MVPs that are applicable to the MVP participants whose behalf they submit MIPS data.	
Ó	Data Validation	Based off historical participation, CMS is aware that some intermediaries (QCDRs and Qualified Registries) supp	oort a
0	Benchmarking Capabilities	single specialty or subspecialty, while others support multiple specialties. Therefore, CMS believes that it is not appropriate to expect that all intermediaries are able to support all MVPs that are implemented in the program. Rather, the intermediaries should identify and support MVPs that are relevant to the clinicians and groups they	
		support. Furthermore, CMS expects that QCDRs and Qualified Registries who support MVPs would support all quality measures and activities, across the quality, Promoting Interoperability, and improvement activity	
	WITHDRAW	performance categories included in the MVP (cost measures and population health measures are calculated by CMS and do not require data submission by an intermediary or a clinician). QCDRs would also be expected to support all QCDR measures within an MVP and should obtain permission to borrow the QCDR measure(s) from it	

2. You may select "All", "Some", or "None." The list of individual MVPs will appear if "Some" is selected. **Please note,** the list of MVPs reflects what is finalized in the CY 2022 Physician Fee Schedule Final Rule for the QPP. MVP availability is subject to change,



based upon what is finalized for inclusion and removal in the CY 2023 Physician Fee Schedule Final Rule for the QPP.

- 3. You may select each MVP you will support from the list of all currently available MVPs. Each MVP selected will show after one is selected. Select "All", instead of selecting each individual MVP from the drop down if you will support all the MVPs. **Please note**, QCDRs are expected to support all QCDR measures within an MVP and should obtain permission to borrow the QCDR measure(s) from the applicable QCDR measure owner(s).
- 4. You may remove a selected MVP by clicking the "X" next to each selected MVP or click "Clear all" to remove all the selected MVPs. In addition, you may use the "Search" function to look-up specific MVPs.
- 5. To edit your individual MVPs, refer to the "Modifying a Self-Nomination" section of this User Guide.





MIPS Value Pathway* ⑦ View MVP Description 🖍
All O Some None
OPTIONS SELECTED (3):
Advancing Care for Heart Disease $~ imes~$
Advancing Rheumatology Patient Care $~ imes$
Support of Positive Experiences with Anesthesia $~ imes$
Clear all
Start typing or select
Select all that apply

Data Validation

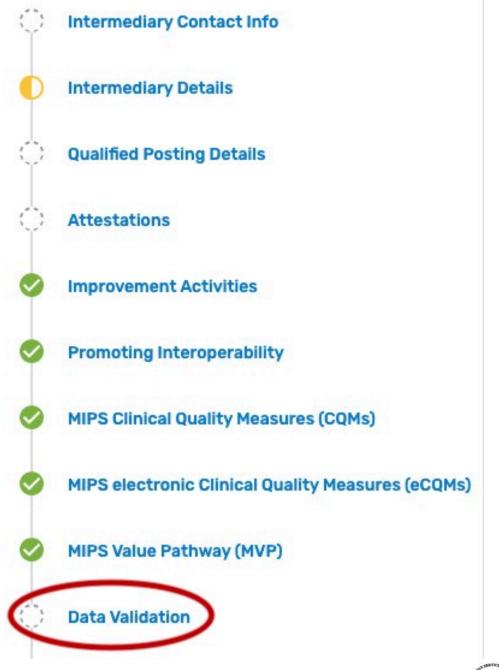
On this tab, you will be asked to specify the methodology your prospective QCDR, or Qualified Registry will use for validating the data being submitted to CMS for traditional MIPS and MVP



reporting. All fields are required to be populated. The data validation strategy must be populated into the pre-formulated fields in the Self-Nomination form. CMS will only review the information populated in the pre-formulated fields for purposes of satisfying the data validation strategy. Please note, execution of your data validation strategy must be completed prior to the 2023 data submission period for all performance categories supported, so errors can be corrected prior to data submission for the 2023 MIPS performance period. All data that is eligible to be submitted for purposes of the MIPS program (traditional MIPS, MVP reporting) should be subject to validation, regardless of whether they are MIPS eligible clinicians, groups, virtual groups, subgroup, or APM Entities, inclusive of voluntary and opt-in participants. Please note, voluntary, opt-ins, and virtual groups are currently excluded from MVP reporting.



SELF-NOMINATION DETAILS





Populating Data Validation

 Describe how your prospective QCDR or Qualified Registry will verify MIPS eligibility for each clinician, group, virtual group, subgroup, or APM Entity, inclusive of voluntary and/or opt-in participant (i.e., verify all participation categories meet the eligibility thresholds).
 Please note, MIPS eligible clinician, group, virtual group, subgroup, or APM Entity, inclusive of voluntary and opt-in participants self-attestation <u>does not</u> suffice.

How will your intermediary verify MIPS eligibility of each clinician/group/virtual group/subgroup/APM entity?* 🕐

Please let us know how you'll verify

 Indicate the method your prospective QCDR or Qualified Registry will use to verify the accuracy of TINs and/or National Provider Identifiers (NPIs) intended for submission (i.e., CMS National Plan and Provider Enumeration System (NPPES), CMS claims, and/or tax documentation). Please note, each MIPS eligible clinician, group, virtual group, subgroup, or APM Entity, inclusive of voluntary and opt-in participants selfattestation <u>does not</u> suffice.

How will your intermediary verify the accuracy of Tax Identification Number-National Provider Identifiers (TIN-NPIs)?* 📀

Please let us know how you'll verify

3. Describe the method your prospective QCDR or Qualified Registry will use to accurately calculate reporting and performance rates (i.e., formulas included in the quality measure specifications).





What method will your intermediary use to calculate reporting and performance rates?* ⑦

Please let us know your method

4. Describe the system your prospective QCDR or Qualified Registry will use to verify that only 2023 versions of MIPS quality measures, QCDR measures, MVPs, improvement activities, and Promoting Interoperability measures are reported for MIPS submission.

Describe the system your intermediary will use to verify that only 2023 versions of measures and activities are reported for MIPS submission.* ②

Please let us know how your organization will verify

5. Describe the process used for completion of the data validation audit of a subset of data prior to the submission to CMS. Periodic examinations may be completed to compare patient record data with submitted data and/or ensure the MIPS measures were accurately reported based on the appropriate measure specifications (that is, accuracy of numerator, denominator, and exclusion criteria). The QCDR/Qualified Registry must provide their sampling methodology that would be used to conduct the audits. The QCDR or Qualified Registry, at a minimum must meet the following sampling methodology to meet participation requirements: Sample 3% of the TIN-NPIs submitted to CMS, with a minimum of 10 TIN-NPIs or a maximum sample of 50 TIN-NPIs. At least 25% of the TIN-NPI's patients (with a minimum sample of 5 patients or a maximum sample of 50 patients) should be reviewed for all measures applicable to the patient. Please note, the data validation audit and targeted audit are not the same audit. See further details in targeted audit section.





Describe the process used for completion of data validation audit.* ⑦

Please let us know your process

6. Describe the process used for completion of a targeted audit if data validation inaccuracies are identified during the data validation audit. **Please note**, targeted audit and data validation audit are not the same type of audit. The targeted audit should include a description of the root cause analysis, how the error was corrected, and the percentage of your total MIPS eligible clinicians, groups, virtual groups, subgroups, or APM Entities, inclusive of voluntary and opt-in participants impacted by the data used for the data validation audit in which the deficiency or data error was identified (i.e., select an additional 3% sample in addition to the MIPS eligible clinicians, groups, virtual groups, virtual groups, subgroups, or APM Entities, inclusive of voluntary and opt-in participants impacted by the identified error). The aspect of the audit that is considered "the detail" is the specific error you are auditing for.

Describe the process of completing a targeted audit.* ⑦

Please let us know your process

Benchmarking Capabilities(QCDR ONLY)

This tab is optional and should ONLY be used by QCDRs if they are submitting QCDR Benchmarking Capabilities for CMS consideration.

 Indicate whether you have benchmarking capability (QCDR only). Upload your benchmarking plan in the "file uploads" section if 'Yes' is selected. Please note, do NOT upload the attachment in the comment section.





Benchmarking Capabilities

Benchmarking Capabilities Specifications

Benchmarking Capability* ⑦ • Yes • No Benchmark Plan* ⑦ Filename must match this format: Benchmarking Methodology_<Your OCDR Name> Drag & Drop files to attach or browse (pdf, jpg. jpeg. png. doc, .docx, .xls, .xlsx, .msg)

QCDR Measures (QCDR ONLY)

This tab is optional and should ONLY be used by QCDRs if they are submitting QCDR measures for CMS consideration.

QCDR measures are required to be submitted using the **QCDR Measures** tab. This tab should ONLY be filled out by QCDRs who meet the definition of a QCDR, are self-nominating as a QCDR for 2023, and wish to self-nominate QCDR measures for CMS consideration.

Each QCDR may self-nominate a maximum of 30 QCDR measures for CMS consideration.

QCDR measures may be approved for 2 years, at CMS discretion, by attaining approval status and meeting QCDR measure considerations and requirements. Upon annual review, CMS may revoke the QCDR measure second year approval, if the QCDR measure is found to be:

- Topped out.
- Duplicative of a more robust measure.
- Reflects outdated clinical guideline.
- The QCDR measure steward is no longer in good standing or participating as a QCDR.



Existing QCDRs (in good standing) will be provided a pre-populated **QCDR Measures** tab which includes their 2022 MIPS performance period approved QCDR measure specifications. The pre-populated QCDR measures (for existing QCDRs in good standing only) will be added to each existing QCDR's respective 2023 Simplified Self-Nomination form in the QPP website. Please note, pre-populated QCDR measures will need to be updated to include information for the new required fields.

In addition, any updates to previously approved QCDR measure specifications from the 2022 MIPS performance period will need to be included in the QCDR measure submission for CMS consideration. Furthermore, QCDRs in good standing may also submit new QCDR measures for CMS consideration for the 2023 MIPS performance period.

In instances where a QCDR believes a low-reported QCDR measure that did not meet benchmarking thresholds is still important and relevant to a specialist's practice, the QCDR may develop and submit a QCDR measure participation plan for CMS consideration. This QCDR measure participation plan must include the QCDR's detailed plans and changes to encourage MIPS eligible clinicians, groups, virtual groups, subgroups, or APM Entities, inclusive of voluntary and opt-in participants to submit data on the low-reported QCDR measure for purposes of the MIPS program.

As examples, a QCDR measure participation plan could include one or more of the following:

- Development of an education and communication plan.
- Update the QCDR measure's specification with changes to encourage broader participation.
- Require reporting on the QCDR measure as a condition of reporting through the QCDR.

Populating QCDR Measures

All fields denoted with an asterisk (*) are required. The *QCDR Measures* tab has built in validation to ensure that all required fields are completed. Please ensure that all fields are checked for grammar and typographical errors. A <u>complete list of fields</u> with instructions can be found at the end of this section.

Select the **QCDR Measures** tab under QCDR Measure Submission to begin the QCDR measure submission process:





QCDR MEASURE SUBMISSION



Pre-populated Existing QCDR Measures

The QCDR measures are pre-populated in the "DRAFTS" section under the **QCDR Measures** tab as part of the Simplified Self-Nomination form process for QCDRs in good standing from the previous MIPS performance period.

To view your pre-populated existing QCDR measures:

- 1. Click on "DRAFTS".
- 2. Click the down arrow in the "Drafts" box, click on the "Edit Details" button of the QCDR measure to be completed.
- Complete all required fields. Please note that required fields will vary depending on the QCDR measure owner status, measure adoption, and new versus existing QCDR measure status.
- 4. When all required fields are completed and ready for CMS submission, click on the "Submit to CMS" button located at the bottom of your screen. If the button is greyed out, please review and complete the missing required fields.



Occurrence **** Concurrence ***** Concurrence ***** Concurrence ******

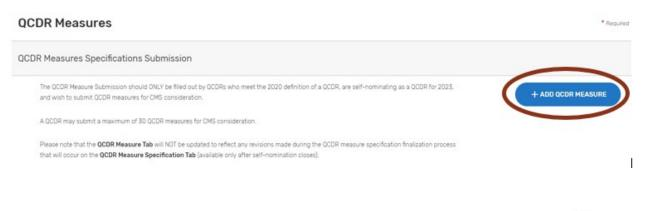
AFTS (1)					(
ewed and Drafts in Progress					
MEASURE ID	MEASURE NAME	STATUS	LAST UPDATED	OWNERSHIP	ACTIONS
TEMP-20233895	Test QCDR Measure	Draft In Progress	Apr 26, 2022	Owned by you	Edit Details

Self-Nominate QCDR Measures

These QCDR measures can be new or existing QCDR measures that the QCDR would like to submit for CMS consideration. This would include existing QCDR measures that did not meet the criteria to be in the pre-populated form (i.e., a QCDR measure borrowed from another QCDR, a QCDR measure that was not approved for the prior year but had previously been in the program).

To submit a QCDR measure for CMS consideration:

1. Click on "+Add QCDR Measure".







2. Indicate the measure owner status. Select "Yes", "No", or "Co-owned by two or more QCDRs" for this field.

ADD New QCDR Measure

Do you ow	n this meas	sure?
· Yes	· No	• Co-owned by two or more QCDRs
		CANCEL

- a. By selecting "Yes", you are attesting that you own or co-own the QCDR measure.
- b. By selecting "No", you are attesting that you do not own or co-own the QCDR measure and currently have written permission from the QCDR measure owner to use the QCDR measure. Please note that the QCDR who owns the QCDR measure must be an active and approved QCDR for the given self-nomination period. CMS/the MIPS QCDR/Registry Support Team (PIMMS Team) will confirm that the appropriate permission has been given by the QCDR measure owner as part of the QCDR measure review process. (During the measure specification process the QCDR measure owner will verify that all QCDRs attesting to borrowing their QCDR measure do in fact have permission. Each QCDR measure owner will be provided with names of other QCDRs that have attested to borrowing their QCDR measure.)
- c. By selecting "Co-owned by two or more QCDRs", you are attesting that you are a co-owner of the QCDR measure.
- d. "Are you the primary steward?" This field needs to be answered "Yes" by the coowner taking primary responsibility for the QCDR measure. The purpose of assigning a primary steward is to aid in determining appropriate measure specifications if there is conflicting information between QCDR measure owners.

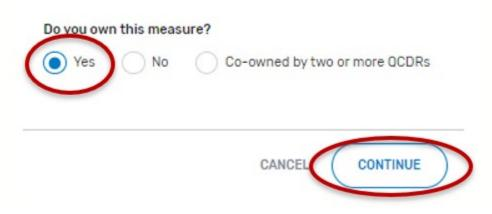
Owned QCDR Measures

- 1. "Do you own this measure?" Select "Yes" and click continue.
- 2. Complete all required fields. Please note that required fields will vary depending on the QCDR measure owner status.
- 3. When all required fields are completed and ready for CMS submission, click on the "Submit to CMS" button located at the bottom of your screen. If the button is greyed out, please review and complete the missing required fields.



Quality Payment PROGRAM

ADD New QCDR Measure



Co-Owned by two or more QCDRs

1. For the field, "Do you own this measure?" Select "Co-owned by two or more QCDRs".

ADD New QCDR Measure

• Yes	🔿 No	Co-owned by two or more QCDR
Has this m	neasure been prev	viously approved by CMS?
Yes	No	

- 2. "Has this measure been previously approved by CMS?", select "Yes" or "No" and then the "Continue" button located at the bottom of your screen.
- 3. If "No" was selected:
 - a. Populate the required fields that are present.
- 4. If "Yes" was selected:
 - a. Type in the "Assigned Measure ID". Any QCDR measure that was approved for the previous MIPS performance period can be entered.
 - b. Click on "Find Measure". If the correct QCDR measure information appears, select the "Continue" button located at the bottom of your screen.



Quality Payment PROGRAM

ADD New QCDR Measure

Do you own this measu	
Yes No	 Co-owned by two or more QCDRs
Has this measure beer	previously approved by CMS?
Yes No	
	-
Assigned Measure ID*	0
AAOW14	FIND MEASURE
Click here Ls to download a	2021 QCDR Measure Specification (XLSX)
	CANCEL

- 5. Complete all required fields. Please note that required fields will vary depending on the QCDR measure owner status.
- 6. When all required fields are completed and ready for CMS submission, click on the "Submit to CMS" button located at the bottom of your screen. If the button is greyed out, please review and complete the missing required fields.

Borrowed QCDR Measures

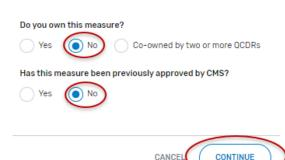
Please note that the QCDR who owns the QCDR measure must be an active and approved QCDR for the given self-nomination period. CMS/the MIPS QCDR/Registry Support Team (PIMMS Team) will confirm that the appropriate permission has been given by the QCDR measure owner as part of the QCDR measure review process.

- 1. Select "No" for "Do you own this measure?".
- 2. "Has this measure been previously approved by CMS?", select "Yes" or "No" and the "Continue" button located at the bottom of your screen.
 - a. If "No" is selected:
 - i. Populate the required fields.
 - 1. When uploading the written permission documentation from the QCDR measure owner to use the QCDR measure, please include the date of the upload in the file name.
 - a. Note: The required fields are limited to fields that a borrowing QCDR needs to complete and differ from the QCDR measure owner. The remaining QCDR measure specifications will be collected from the QCDR measure owner.
 - 2. When all required fields are completed and ready for CMS submission, click on the "Submit to CMS" button located at the



bottom of your screen. If the button is greyed out, please review the submission for missing required fields.

ADD New QCDR Measure

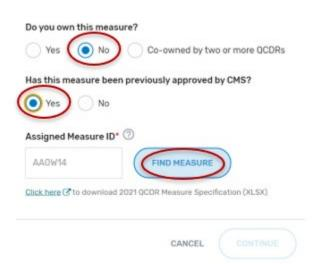


- b. If "Yes" is selected:
 - i. Type in the "Assigned Measure ID" for the given QCDR measure. Any QCDR measure that was approved for the prior MIPS performance period can be entered.
 - ii. Click on "Find Measure". If the correct QCDR measure information appears, select "Continue" located at the bottom of your screen.
 - 1. If an incorrect Assigned Measure ID is entered, you will not be able to continue until an existing Measure ID is entered (no spaces, see example below). Please ensure the QCDR measure you are attempting to locate was approved for the previous MIPS performance period.
 - iii. Populate the required fields.
 - Note: The required fields are limited to fields that a borrowing QCDR needs to complete and differ from the QCDR measure owner. The remaining QCDR measure specifications will be collected from the QCDR measure owner.
 - When all required fields are completed and ready for CMS submission, click on the "Submit to CMS" button located at the bottom of your screen. If the button is greyed out, please review the submission for missing required fields.





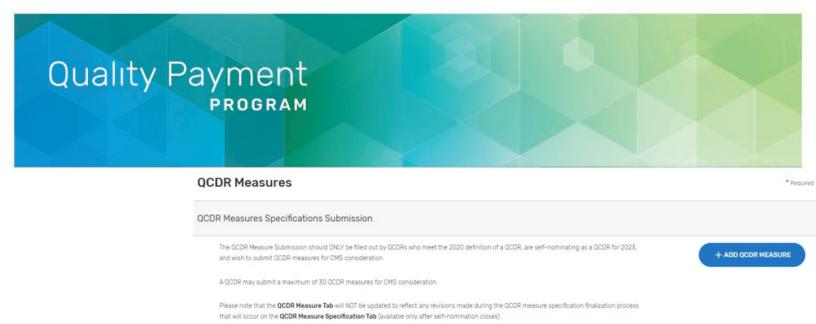
ADD New QCDR Measure



Submitting QCDR Measures for CMS Consideration

Please ensure that all QCDR measures are in the "Submitted to CMS" status before the close of the self-nomination period (8 p.m. ET on September 1). QCDR measures that are in a "Draft", or "Non-active" status will not go through the CMS consideration process for use by the self-nominating QCDR.





omitted to CMS for Review					
MEASURE ID	MEASURE NAME	STATUS	LAST UPDATED	OWNERSHIP	ACTIONS
TEMP-20233895	Test QCDR Measure	Submitted To Cms	Apr 26, 2022	Owned by you	View Details

Measure Specification Fields

The following section provides detailed information on each QCDR measure specification field. Please note that required fields will vary depending on the QCDR measure owner status, measure adoption, and new versus existing QCDR measure's status.

	Add QCDR Measure (New measure as owner)		
Measure Info	Analytics	C Testing	C Supporting Documentation

Measure Info Section:

- **Measure Title*** Provide the measure title, which should begin with a clinical condition of focus, followed by a brief description of action. **Example:** Preventive Care and Screening: Screening for Depression and Follow-Up Plan.
- Measure Description* Describe the measure in full detail. Example: Percentage of
 patients aged 12 years and older screened for depression on the date of the encounter
 using an age-appropriate standardized depression screening tool and if positive, a
 follow-up plan is documented on the date of the positive screen.
- Denominator* Describe the eligible patient population to be counted to meet the measures' inclusion requirements. Example: All patients aged 12 years and older at the



beginning of the measurement period with at least one eligible encounter during the measurement period.

 Numerator* – Provide the clinical action that meets the requirements of the measure.
 Example: Patients screened for depression on the date of the encounter using an ageappropriate standardized tool and, if positive, a follow-up plan is documented on the date of the positive screen.

Measure Info

Measure Title* 🕐

e.g. Appropriate Management of Obstructive Azoospermia

Measure Description* 🕐

e.g. Percentage of patients aged 12 years and older screened for depression on the date of the encounter using an age appropriate standardized depression screening tool AND if positive, a follow-up plan is documented on the date of the positive screen.

Denominator* 🕐

e.g. All patients aged 12 years and older at the beginning of the measurement period with at least one eligible encounter during the measurement period

Numerator* 🕐

e.g. All patients aged 12 years and older at the beginning of the measurement period with at least one eligible encounter during the measurement period

- Denominator Exclusions* Provide a denominator exclusion that would remove the
 patient, procedure, or unit of measurement from the denominator. Enter "N/A" if not
 applicable. Example: Women who had a bilateral mastectomy or who have a history of
 a bilateral mastectomy or for whom there is evidence of a right and a left unilateral
 mastectomy.
- **Denominator Exceptions*** Provide the denominator exception that would allow for the exercise of clinical judgement. Applied after the numerator calculation and only if the numerator conditions are not met. Enter "N/A" if not applicable. **Examples:** Medical Reason(s): Patient is in an urgent or emergent situation where time is of the essence



and to delay treatment would jeopardize the patient's health status. Situations where the patient's functional capacity or motivation to improve may impact the accuracy of results of standardized depression assessment tools. **Example:** Certain court appointed cases or cases of delirium.

Numerator Exclusions* – Provide a numerator exclusion that would remove the patient, procedure, or unit of measurement from the numerator, used only in ratio measures. Applied before the numerator calculation. Enter "N/A" if not applicable.
 Example: If the number of central line blood stream infections per 1,000 catheter days were to exclude infections with a specific bacterium, that bacterium would be listed as a numerator exclusion.

Denominator Exclusions* 🕐

e.g. Women who had a bilateral mastectomy or who have a history of bilateral mastectomy or for whom there is evidence of a right and a left unilateral mastectomy.

Denominator Exceptions* 🕐

e.g. Women who had a bilateral mastectomy or who have a history of bilateral mastectomy or for whom there is evidence of a right and a left unilateral mastectomy.

Numerator Exclusions* 🕐

e.g. If the number of central line blood stream infections per 1000 catheter days were to exclude infections with a specific bacterium, that bacterium would be listed as a numerator exclusion.

- Primary Data Source Used for Abstraction* Select all applicable primary data sources used for the QCDR measure. This may include, but is not limited to, administrative claims data, facility discharge data, chronic condition data warehouse (CCW), claims, CROWNWeb, EHR (enter relevant parts), Hybrid, Inpatient Rehabilitation Facility Patient Assessment Instrument (IRF-PAI), Long-term Care Hospital (LTCH) CARE data set, National Healthcare Safety Network (NHSN), Outcomes and Assessment Information Set (OASIS-C1), paper medical record, Prescription Drug Event Data Elements, Patient-Reported Outcomes Measurement Information System (PROMIS), record review, Registry (enter which Registry), Survey, and/or Other (describe source).
 - If applicable, please enter additional information regarding the data source used – Provide additional information when "EHR", "Registry" and/or "Other" is selected in the text box that appears as needed. You may list additional



data sources used in addition to the primary data source. **Example:** ABC Registry.

Primary Data Source Used For Abstraction* 📀

Start typing or select	~
Administrative claims data	-
Facility discharge data	
Chronic condition data warehouse (CCW)	
Claims	
CROWNWeb	
Primary Data Source Used For Abstraction* ②	•
OPTIONS SELECTED (3): Administrative claims data \times Claims \times Facility discharge data \times Clear all	
Start typing or select	~

Select all that apply

- National Quality Forum (NQF) ID (Identifier) Number (if applicable)
 - Provide the assigned NQF ID number, if the submitted QCDR measure fully aligns with the NQF endorsed version of the measure. If no NQF ID number, enter "0000". Examples: 0418, 0000.

NQF ID Number (Optional) ⑦
e.g. 9999F

- High Priority Measure?* Enter "Yes" or "No" to indicate if the measure is a high priority measure.
- High Priority Type* If "Yes" is selected for "High Priority Measure?", select the 1
 appropriate high priority measure type from the drop-down list.





\sim	Priority Measure?* ⑦ /es No	
н	ligh Priority Type* 🕜	
	Select One	
	Select One	
Mea	Appropriate Use	
Se	Care Coordination	
NOS	Opioid-related	
Se	Outcome	
	Patient Safety	
Care	Patient Experience	

• **Measure Type*** – Select which 1 measure type applies to the QCDR measure from the drop-down list.

Measure Type* 🕐	
Select One	
Select One	
Process	
Outcome	
Intermediate Outcome	
Patient-Reported Outcome-based Performan	
Efficiency and Cost/Resource Use	
Patient Engagement/Experience	
Structure	

• National Quality Strategy (NQS) Domain* – Select which 1 NQS domain applies to the QCDR measure from the drop-down list.





NQS Domain* 🕐		
Select One		
Select One		
Communication and Care Coordination		
Community/Population Health		
Effective Clinical Care		
Efficiency and Cost Reduction		
Patient Safety		
Person and Caregiver Centered Experience a		

• **Care Setting*** – Select all applicable care settings that are included within the QCDR measure. If "Other" is selected, a text box will appear for free text to be entered.

Care Setting* 🕐	
Start typing or select	~
All Settings	^
Ambulatory	- 1
Ambulatory Care: Clinician Office/Clinic	
Ambulatory Care: Hospital	
Ambulatory Care: Urgent Care	
Care Setting* 💿	
OPTIONS SELECTED (3): Ambulatory X Ambulatory Care: Clinician Office/Clinic X Ambulatory Care: Urgent Care X	Clear all
Start typing or select	~
Select all that apply	





• Includes Telehealth?* – Please answer "Yes" or "No" if the QCDR measure's denominator includes services that are able to be provided via telehealth. (Please review the quality action to ensure that it is appropriate via telehealth).

Includes Te	elehealth?* 🕐
Yes	O No

• Which Meaningful Measure Area applies to this measure?* – Select 1 meaningful measure area that best applies to the measure from the drop-down list.

Select One	
Select One	
Admissions and Readmissions to Hospitals	
Appropriate use of Healthcare	pression and an app
Care is Personalized and Aligned with Patient'	
Community Engagement	
End of Life Care according to Preferences	
Equity of Care	
Functional Outcomes	
Healthcare-associated infections	
Management of Chronic Conditions	
Medication Management	
Patient's Experience of Care	ed and submitted*
Patient-Focused Episode of Care	5 6 0
Preventable Healthcare Harm	
Prevention, Treatment, and Management of M	
Preventative Care	50 years) with well-
Risk Adjusted Mortality	
Risk Adjusted Total Cost of Care	

• **Meaningful Measure Area Rationale*** – Provide a rationale for the selected "Meaningful Measure Area" for the QCDR measure. **Example:** This measure identifies patients with depression and an appropriate follow-up treatment plan.





Meaningful Measure Area Rationale* 🕐

e.g. This measure identifies patients with depression and an appropriate follow-up treatment plan.

Analytics Section:

() Measure Info	Analytics	Testing	Supporting Documentation	
Analytics	\bigcirc			

- **Measure Calculation Type*** Indicate the calculation type of QCDR measure. If "Continuous Variable" or Ratio" is chosen, provide a defined range of scores and the topics it describes in the text box that appears. **Example:** 0-250 minutes
 - Inverse Measure This is a measure where a lower calculated performance rate for this type of measure would indicate better clinical care or control. The "Performance Not Met" numerator option for an inverse measure is the representation of the better clinical quality or control. Submitting that numerator option will produce a performance rate that trends closer to 0%, as quality increases.
 - Proportional Measure This is a measure where the score is derived by dividing the number of cases that meet a criterion for quality (the numerator) by the number of eligible cases within a given time frame (the denominator). The numerator cases are a subset of the denominator cases. Example: Percentage of eligible women with a mammogram performed in the last year.
 - Continuous Variable Measure This is a measure where a measure score in which each individual value for the measure can fall anywhere along a continuous scale and can be aggregated using a variety of methods such as the calculation of a mean or median. **Example:** Mean time to thrombolytics which aggregates the time in minutes from a case presenting with chest pain to the time of administration of thrombolytics.
 - CMS encourages QCDRs to construct the numerators to be proportional by establishing an expected benchmark based on guidelines or national performance data. Applying MIPS scoring methodology has proven to be challenging for non-proportional measures because variability in the data points makes decile creation based on a mathematical analysis very unpredictable.
 - Ratio Measure Indicate if the measure is a ratio measure. This is a measure where a score that may have a value of zero or greater that is derived by dividing a count of one type of data by a count of another type of data. The key to the definition of a ratio is that the numerator is not in the

CMS

denominator. **Example:** The number of patients with central lines who develop infection divided by the number of central line days). Rates closer to 1 represent the expected outcome.

- Number of performance rates to be calculated and submitted* Indicate the number of performance rates submitted for the measure.
- **Performance Rate Description(s)** Provide a brief description for each performance rate to be calculated and submitted. This is required for a QCDR measure that has more than 1 performance rate. **Example:** This measure will be calculated with 7 performance rates:
 - Rate 1: Overall Percentage for patients (aged 5-50 years) with well-controlled asthma, without elevated risk of exacerbation
 - Rate 2: Percentage of pediatric patients (aged 5-17 years) with wellcontrolled asthma, without elevated risk of exacerbation
 - Rate 3: Percentage of adult patients (aged 18-50 years) with well-controlled asthma, without elevated risk of exacerbation
 - Rate 4: Asthma well-controlled (submit the most recent specified asthma control tool result) for patients (ages 5 to 17 years) with Asthma.
 - Rate 5: Asthma well-controlled (submit the most recent specified asthma control tool result) for patients (ages 18 to 50 years) with Asthma.
 - Rate 6: Patient not at elevated risk of exacerbation for patients (ages 5 to 17 years) with Asthma
 - Rate 7: Patient not at elevated risk of exacerbation for patients (ages 18 to 50 years) with Asthma

Analytics

Measure Calculation Type* 🕐

Inverse Measure
Proportional Measure

Continuous Variable Measure

-				
ка	tio.	Me	ası	Ire

Number of performance rates to be calculated and submitted* 📀

6 7 8 9 10) 5

Performance Rate Description (Optional) 🕐

e.g. Overall Percentage for patients (aged 5-50 years) with well-controlled asthma, without elevated risk of exacerbation



Indicate an Overall Performance Rate* – Select from the drop-down list which of the submitted rates will represent an overall performance rate for the measure or how an overall performance rate could be calculated based on the data submitted (for example, simple average of the performance rates submitted) or weighted average (sum of the numerators divided by the sum of the denominators), etc. If only 1 performance rate is being submitted, enter "1st Performance Rate".

Indicate an Overall Performance Rate* 💿				
Select One				
Select One				
Weighted Average				
Simple Average				
1st Performance Rate	• ⑦			
2nd Performance Rate				
3rd Performance Rate				
4th Performance Rate	e of propriet			
5th Performance Rate				
óth Performance Rate				
7th Performance Rate				
8th Performance Rate				
9th Performance Rate	ual clinician I			
10th Performance Rate				

- **Risk-Adjusted Status*** Indicate if the measure is risk-adjusted.
 - If risk-adjusted, indicate which score is risk-adjusted* Indicate the score that is risk-adjusted for the measure. If social determinants of health are built into the risk adjustment model, please specify.
- Is the QCDR Measure able to be abstracted?* Please attest the measure elements can be abstracted and are feasible. If borrowing the QCDR measure, it is expected that the ability to abstract the data according to the QCDR measure owner's specifications is confirmed prior to self-nominating the QCDR measure. Withdrawing of the QCDR measure during an active performance period is not acceptable.
- Disclosure: Does this measure require the use of proprietary software, devices, etc.?* – Indicate if the QCDR measure requires use of a proprietary software, device, survey, etc. that a clinician, group, virtual group, or subgroup would have to purchase or pay to utilize.



Quality Payment	
PROGRAM	

	Risk Adjust	ed Status* 🕐			
	Ves	No			
	Is the QCDF	R Measure able to be abs	tracted?* ⑦		
	Ves	No			
	Disclosure:	Does this measure requ	ire the use of proprietary s	software, devices, etc?* 💿	
	Ves	No			
Testing So	ection:				
	O Measure Info	O Analytics	Testing	Supporting Documentation	
Testing			\sim		

Was the QCDR measure tested at the individual clinician level? - Select "Yes" or "No" to indicate if the QCDR measure was tested at the MIPS eligible clinician level.

- Validity Testing Summary* Provide validity testing summary, at a minimum, face validity is required by the QCDR measure owner. For face validity, list the total number of voting members in addition to the percentage that voted in favor of the measure's face validity. If further validity testing was completed, please include the type of validity testing analysis (Correlation, Construct Validity, Gold Standard Comparison, Internal Consistency, Predictive Validity, Structural Validity, etc.), the number included within the testing sample, and any summary/interpretation of your results.
- Feasibility Testing Summary (optional) Provide feasibility testing summary, if available. For a patient reported outcome in performance measurement (PRO-PM) measure, select the data collection format(s). Please include a summary of the extent that the specified data elements are available in electronically defined fields. **Examples** of extent: ALL data elements are in defined fields in administrative claims, ALL data elements are in defined fields in EHRs, ALL data elements are in defined fields in electronic clinical data ([e.g., clinical registry, nursing home minimum data set, or MDS, home health Outcome and Assessment Information Set (OASIS)]), ALL data elements are in defined fields in a combination of electronic sources. SOME data elements are in defined fields in electronic sources, NO data elements are in defined fields in electronic sources, Patient/family-reported information: electronic, Patient/family-reported information: paper.
- **Reliability Testing Summary (optional)** Provide reliability testing summary, if available. Please include type of reliability testing such as Measure Score Reliability. Data Element Reliability, or please note if not available. Include type of reliability testing analysis (Signal



to Noise, Random Split Half Correlation, IRR [Inter-rater reliability], ICC (Intraclass correlation coefficient), Test-Retest, Internal Consistency, or Other), the number included within the testing sample, and any summary/interpretation of your results.

Was the QCDF	R measure tested at the individual clinician level?* 🕐	
Yes (No	
/alidity Testir	ng Summary* 💿	
e.g. Provide	validity testing summary if available	
- easiblity Tes	ting Summary (Optional) ⑦	
	ting Summary (Optional) ⑦	
e.g. Provide		

Supporting Documentation Section:

O Measure Info	Analytics	C: Testing	Supporting Documentation
Supporting Docs			

 Describe Link to Cost Measure/Improvement Activity* – Describe the link between the QCDR measure, cost measure, and an improvement activity. Please document "No



Link Identified" if there is no link to a cost measure or an improvement activity. In cases where a QCDR measure does not have a clear link to a cost measure and an improvement activity, we would consider exceptions if the potential QCDR measure otherwise meets the QCDR measure requirements and considerations.

- Clinical Recommendation Statement* Provide a concise statement regarding the clinical recommendation for this QCDR measure including the current clinical guideline the measure is derived. Please list the type of evidence that was used to support the measure such as clinical guidelines, USPSTF (U.S. Preventive Services Task Force) guidelines, systematic review, empirical data, or define any other type of evidence. Specify the grade of the guidelines/systematic review, if available. Example: Adolescent Recommendation (12-18 years) "The USPSTF recommends screening for MDD in adolescents aged 12 to 18 years. Screening should be implemented with adequate systems in place to ensure accurate diagnosis, effective treatment, and appropriate follow-up (B recommendation)" (Sui, A. and USPSTF, 2016, p. 360).
- Rationale for the QCDR measure* Provide a concise statement regarding the rationale for the QCDR measure. Example: Depression is a serious medical illness associated with higher rates of chronic disease increased health care utilization, and impaired functioning (Pratt, Brody 2014). 2014 U.S. survey data indicate that 2.8 million (11.4%) adolescents aged 12 to 17 had a major depressive episode (MDE) in the past year and that 15.7 million (6.6%) adults aged 18 or older had at least one MDE in the past year, with 10.2 million adults (4.3%) having one MDE with severe impairment in the past year (Center for Behavioral Health Statistics and Quality, 2015).
- Provide measure performance data (# months data collected, average performance rate, performance range, and number of clinicians or groups)* – Please provide the number of months the data was collected, average performance rate, standard deviation, performance range, and the number of eligible clinicians and/or TINs submitting the measure.



PROGRAM

Supporting Docs

Describe Link to Cost Measure/Improvement Activity* 📀

e.g. Describe the link between the OCDR measure, cost measure, and an improvement activity

Clinical Recommendation Statement* ②

e.g. Adolescent Recommendation (12-18 years) "The USPSTF recommends screening for MDD in adolescents aged 12 to 18 years. Screening should be implemented with adequate systems in place to ensure accurate diagnosis, effective treatment, and appropriate follow-up (B recommendation)" (Sui, A. and USPSTF, 2016, p. 360)

Rationale for the QCDR Measure* 🕐

e.g. Depression is a serious medical illness associated with higher rates of chronic disease increased health care utilization, and impaired functioning (Pratt, Brody 2014). 2014 U.S. survey data indicate that 2.8 million (11.4%) adolescents aged 12 to 17 had a major depressive episode (MDE) in the past year and that 15.7 million (6.6%) adults aged 18 or older had at least one MDE in the past year, with 10.2 million adults (4.3%) having one MDE with severe impairment in the past year (Center for Behavioral Health Statistics and Quality, 2015).

Provide measure performance data (# months data collected, average performance rate, performance range, and number of clinicians or groups)* 🕐

e.g. 12 months, Average performance rate 75%, range 52-89%, 112 Clinicians submitting data

- Can the measure be benchmarked against the previous performance period data? Enter "Yes" or "No" to indicate if the benchmark from prior years is able to be used for comparison. If this is an existing measure, an answer is required.
- If applicable, please provide details why the previous benchmark can or cannot be used. Provide details regarding why the previous benchmark can or cannot be used in response to the changes to the existing measure. **Example:** The improvement addition to the numerator will make this measure an Outcome measure and therefore cannot be compared to the measure from last year.
- If applicable, provide the study citation to support performance gap for the **measure** – Provide the study citation for the measure to support the performance gap. Citations should be the most current available or within 5 years. **Example:** Negative outcomes associated with depression make it crucial to screen to identify and treat depression in its early stages. While Primary Care Providers (PCPs) serve as the first line of defense in the detection of depression, studies show that PCPs fail to recognize up to 50% of depressed patients (Borner, 2010, p. 948).
- If applicable, provide a Participation Plan if QCDR measure has low adoption by **clinicians** – If a QCDR measure fails to meet benchmarking thresholds for 2 consecutive performance periods (i.e., the data submitted is insufficient in meeting the case minimum and volume thresholds required for benchmarking), the QCDR may submit a participation plan for CMS consideration if is believed that the measure is important and relevant to a specialist's practice.
 - Participation Plan requirements:



- Detailed plan and methods to encourage eligible clinicians and groups to increase QCDR measure adoption.
- Example: A QCDR measure participation plan could include 1 or more of the following:
 - Development of an education and communication plan
 - Update the QCDR measure's specification with changes to encourage broader participation
 - Require reporting on the QCDR measure as a condition of reporting through the QCDR

Can the measure be benchmarked against the previous performance period data? (Optional) \oslash



If applicable, please provide details why the previous benchmark can or cannot be used. (Optional) 🕐

e.g. The improvement addition to the numerator will make this measure an Outcome measure and therefore cannot be compared to the measure from last year.

If applicable, provide the study citation to support performance gap for the measure (Optional) 💿

e.g. Negative outcomes associated with depression make it crucial to screen in order to identify and treat depression in its early stages. While Primary Care Providers (PCPs) serve as the first line of defense in the detection of depression, studies show that PCPs fail to recognize up to 50% of depressed patients (Borner, 2010, p. 948)

If applicable, provide a Participation Plan if QCDR measure has low adoption by clinicians (Optional) 🕖

e.g. Negative outcomes associated with depression make it crucial to screen in order to identify and treat depression in its early stages. While Primary Care Providers (PCPs) serve as the first line of defense in the detection of depression, studies show that PCPs fail to recognize up to 50% of depressed patients (Borner, 2010, p. 948)

• Please indicate applicable specialty/specialties* – Select 1 or more applicable specialties. Multiple specialties can be selected. If "Other" is selected, please enter free text in the "Other Specialties" text box that appears.

	riease multate applications speciality/specialities.	
	Start typing or select	~
	Other	-
	All Specialties	
	Acute Care	
	Allergy/Immunology	
	Anesthesiology	-
_	· · · · · · · · · · · · · · · · · · ·	

 Preferred measure published clinical category* – Please provide a preferred clinical or specialty category. Please note that if a preferred measure published clinical category is not provided, one will be assigned to the measure by CMS. Example: Diabetes and Substance Use/Management.



Quality Payment PROGRAM

- QCDR Notes Provide any additional notes that would assist in the review or clarification of the QCDR measure.
- If existing measure with changes, please indicate what has changed to the existing measure. (Optional) Please provide information on what changes were made to the existing measure(s).

Preferred measure published clinical category* 🗇				
e.g. Diabetes and Substance Use/Management				
QCDR Notes (Optional) ⑦				
e.g. Enter notes here				
If existing measure with changes, please indicate what has changed to the existing measure. (Optional)				
e.g. Enter changes here				

QCDR Measure Permission Checklist

If a QCDR has been granted permission to use a QCDR measure owned by another active and approved QCDR, the permission must be obtained prior to self-nominating the borrowed QCDR measure for each MIPS performance period. It is expected that the ability to abstract the data according to the QCDR measure owner's specifications is a condition of self-nominating the QCDR measure. Withdrawal of a QCDR measure mid-performance period is not acceptable and may lead to remedial action, up to and including termination. The following is a QCDR measure permission checklist:

- Identify the QCDR measure(s) your QCDR will request for permission to use.
- Contact the QCDR measure owner to request permission to use their QCDR measure(s).
- The QCDR Qualified Posting and QCDR Measure Specifications located on the <u>CMS</u> <u>QPP Resource Library</u> page may be used to identify the appropriate point of contact.
- Obtain written permission from the QCDR measure owner to use their QCDR measure(s).
- Upload the documentation at the time of self-nomination for CMS reference. Please use the "Documentation of Approval from other QCDR" section to upload your supporting documentation.
 - **Note:** CMS does not provide agreement templates and defers to the QCDRs to the appropriate content included in such an agreement.





Submission of the Self-Nomination Form

- 1. Once the required fields of all tabs are completed, the self-nomination status will update to "Draft Complete". **Please note,** you will not be able to successfully submit a Self-Nomination form unless all the required fields, marked with a red asterisk (*), of all tabs have been populated.
- Once the form is filled out in its entirety and all edits are finalized, you will need to click on the "Submit For Review" button to save the entire Self-Nomination form and complete the submission process. The "Submit For Review" button is located at the bottom of the leftside of the page under the Self-Nomination form tabs, or can also be found on the selfnomination landing page.

	SUBMIT FOR REVIEW	>
	WITHDRAW	
SELF-ROMINATION ID. V test1 Vendor ID: New Nomination Status Oraft Compile	TO EDIT HITHDRAW	

- 3. You will receive a confirmation email with your self-nomination number. Please save the email for future reference.
- 4. It is suggested that you export a copy of your approved Self-Nomination form for your records.
- 5. Add 'Watchers' to monitor the status of your Self-Nomination form. This feature allows intermediaries to create a list of users who should receive an email notification when comments are added.





Modifying a Self-Nomination Form

To review or modify your Self-Nomination form, click "EDIT" on the self-nomination landing page. As a reminder, you will not be able to modify your submission after 8 p.m. ET on September 1, 2022.

SELF-NOMINATION ID: 2078



Intermediary ID: New Nomination Status: Draft In Progress (16% complete)



If you have any questions about the 2023 QPP Self-Nomination form, please contact the QPP Service Center at 1-866-288-8292 or by email at: QPP@cms.hhs.gov (Monday through Friday from 8 a.m. to 8 p.m. ET). To receive assistance more quickly, please consider calling during non-peak hours, before 10 a.m. and after 2 p.m. ET. Customers who are hearing impaired can dial 711 to be connected to a TRS Communications Assistant.

Withdrawing a Self-Nomination Form

If you wish to withdraw a Self-Nomination form that has already been submitted, click on the "Withdraw" button - withdrawing the entire Self-Nomination form from consideration to participate in MIPS as a prospective QCDR or Qualified Registry. The "Withdraw" option can be found on the Self-Nomination landing page or within the Self-Nomination form.

SELF-NOMINATION ID: 2078

2023 Test QCDR (QCDR) 🧪 💿 🖶

Intermediary ID: New Nomination Status: O Draft In Progress (16% complete)







SUBMIT FOR	REVIEW	>	
WITHDRAW	REJECT		

Comments

How to View/Add Comment

Please periodically monitor for comments posted, as there are instances where email notifications are delayed or blocked by your email.

1. Click on 'View/Add Comments' to view, respond, or add a comment.

	2023 SELF-NOMINATION ID: 2078 VIEW/ADD 2023 Test QCDR (QCDR) / (ACTIVITY LOG	Guides & Help →
2.	2. Click 'Add Comment.'		
	ADD COMMENT		

3. Please make sure to indicate the correct subject in the 'Select Subject' dropdown that coordinates with the topic. For example, if you are submitting/responding to a comment on your Self-Nomination form choose the 'Self-Nomination' category from the 'Select Subject' dropdown.



1

PROGRAM

Select Subject* ②

General		^
General		
Self-Nomination	÷	
Qualified Posting		
QCDR Measure		
QCDR Measure Specification Posting		

4. When ready to submit your comment, click 'Send.'

Select Subject* ⑦		
Self-Nomination	~	
BIU © I≣ ≣ ⊞ ⊟ Normal ‡		
test		
ATTACH FILES		
Manage Watchers (2)		Internal Only CANCE

5. Once a comment has been submitted, all 'Watchers' will receive an email notification.

New Comment Added

Kati Warren added a comment on QPP Self-Nomination ID: (Qualified Registry) VIEW COMMENT

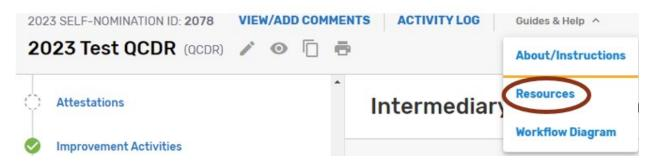


Quality Payment PROGRAM

Resources

Help with Self-Nomination

- Refer to the 2023 QCDR Fact Sheet and 2023 Qualified Registry Fact Sheet located in the <u>QPP Resource Library</u> page. In addition, lists with the criteria used to audit and validate data submitted in each of the MIPS performance categories will be available on the website.
- For assistance with completing the Self-Nomination form, the comment box may be used to ask questions about populating form fields or submitting additional information. Refer to "Comments" section of the User Guide for additional information.
- For additional assistance regarding self-nomination criteria, contact the QPP at 1-866-288-8292 or by email at: <u>QPP@cms.hhs.gov</u> (Monday through Friday from 8 a.m. to 8 p.m. ET). To receive assistance more quickly, please consider calling during non-peak house, before 10 a.m. and after 2 p.m. ET. Customers who are hearing impaired can dial 711 to be connected to a TRS Communications Assistant. To avoid security violations, do not include personal identifying information (PII) or protected health information (PHI), such as Social Security Number or TIN, in email inquiries to the QPP.



Help with QCDR Measure Development

- <u>Blueprint for the CMS Measures Management System</u> Provides a standardized system for developing and maintaining the quality measures used in CMS's various quality initiatives and programs. The primary goal is to provide guidance to measure developers to help them produce high-caliber healthcare quality measures and documents the core set of business processes and decisions criteria when developing, implementing, and maintaining measures.
- <u>Measure Development Plan</u> Is a focused framework to help CMS build and improve quality measures that MIPS eligible clinicians, groups, virtual groups, APM Entities, voluntary participants, and/or opt-in participants could report under the MIPS and as participants in APM Entities (collectively known as the QPP).
- <u>QCDR Measure Development Handbook</u> Provides guidance and suggestions to QCDR measure developers on QCDR measure structure, analytics, and types. As well as a



QCDR measure development checklist, resources for QCDR measure development and definitions used by CMS to communicate QCDR measure review decisions. The QCDR measure development handbook may be found in the Self-Nomination "Resources."

