Institute of Museum and Library Services State Program Reporting Requirements

OMB Control # 3137-0071 Expiration Date: 8/31/2024

Last Updated: X/XX/2022

Table of Contents

State Program Reporting	1
Background	1
How are the IMLS awards to States evaluated?	1
Concepts	3
Projects	3
Focal Areas and Intents	4
Activities	5
Appendix 1: Diagrams of the Data Collection Questions	8
Appendix 2: IMLS State Program Report Data Collection Questions, by Report Type	11
Project Report (each section of report underlined)	11
Activities	15
Administrative Project Report	23
Financial Status Report - Interim	25
Financial Status Report - Final	27
Appendix 3: State Program Report Data Elements	29
Reporting in the State Program Report System	29
State Program Report Complete Data Element Set	30
I. Add a Project	30
II. Project Data Element Sections	30
1.0 General Information	31
2.0 Project Director Information	35
3.0 Grantee Information	36
4.0 Additional Materials	36
5.0 Budget Information	37
6.0 Intent	43
7.0 Activity Information	43
8.0 Instruction Information	45
9.0 Content Information	
10.0 Planning and Evaluation Information	65
11.0 Procurement Information	67
12.0 Partner Information	71
13.0 Beneficiary Information	72
14.0 Locale Information	76

15.0 Activity Outcomes	79
16.0 Project Outcomes	81
17.0 Exemplary	86
18.0 Project Tags	88
III. Administrative Project Data Element Sections	89
1.0 General Information	89
2.0 Budget Information	91
IV. Financial Status Report Data Element Sections	97
1.0 Interim Financial Report	97
2.0 Final Financial Report	106
V. Subaward Information Data Elements Section	111
1.0 General Information	111
VI. Manage Subrecipients Data Element Section	113
1.0 Subrecipient Information	113
VII. State Goals Data Element Section	116
1.0 Add State Goal	116
VIII. State Information Data Element Sections	118
1.0 Agency Information	118
2.0 Chief Officer	120
3.0 Authorized Certifying Official	121
4.0 LSTA Coordinator	122
5.0 Library Development	123
6.0 Fiscal Officer	124
7.0 Other Fiscal Officer 1	125
8.0 Other Fiscal Officer 2	126
IX. User Information Data Element Section	127
1.0 User Information	127
2.0 Subrecipient Information	130
Appendix 4: Project Examples	134
Appendix 5: Focal Areas and Intents	144
Appendix 6: Site Visit Checklist47	

State Program Reporting

Background

The Grants to States program is the largest source of Federal funding support for library services in the U.S. Using a population-based formula, more than \$160 million is distributed among the State Library Administrative Agencies (SLAAs) every year. SLAAs are official agencies charged by law with the extension and development of library services, and they are located in:

- Each of the 50 States of the United States, and the District of Columbia;
- The Territories (the Commonwealth of Puerto Rico, the U.S. Virgin Islands, Guam, American Samoa, and the Commonwealth of the Northern Mariana Islands); and
- The Freely Associated States (the Republic of the Marshall Islands, the Federated States of Micronesia, and the Republic of Palau).

Each year, approximately 1,500 Grants to States projects support the purposes and priorities outlined in the Library Services and Technology Act (LSTA). (See 20 U.S.C. § 9121 et seq.) SLAAs may use the funds to support statewide initiatives and services, and they may also distribute the funds through competitive subawards (subgrants or cooperative agreements) to public, academic, research, school, or special libraries or library consortia (for-profit and Federal libraries are not eligible).

How are the IMLS awards to States evaluated?

Each SLAA must submit a plan that details library services goals for a five-year period. (20 U.S.C. § 9134). SLAAs must also conduct a five-year evaluation of library services based on that plan. These plans and evaluations are the foundation for improving practice and informing policy. Each SLAA receives IMLS funding to support the five-year period through a series of overlapping, two-year grant awards. Each SLAA must file interim and final financial reports and final performance reports for each of these two-year grants. Since 2002, the final performance reporting has been accomplished through IMLS's State Program Reporting (SPR) system. The basis for this reporting in this database was narrative in nature and when combined with the final financial reports, provided a solid picture of how an SLAA spent its two-year award. Unfortunately, the narrative character did not allow for easy analysis, comparison, or evaluation across States and their initiatives.

To improve how we measure the impact of the Federal investment in the Grants to States program, IMLS and SLAAs partnered on a comprehensive planning and evaluation initiative called "Measuring Success." This multi-year effort fundamentally shifted the way in which Grants to States final report information is gathered and shared, and it has improved program accountability, reporting, evaluation, and assessment. The new SPR was developed in phases, in concert with a small group of SLAAs acting as pilots for each phase. Roughly, these phases correspond to framework and question development; descriptive reporting for the two-year award (pilots first, then all states); and finally the incorporation of the performance

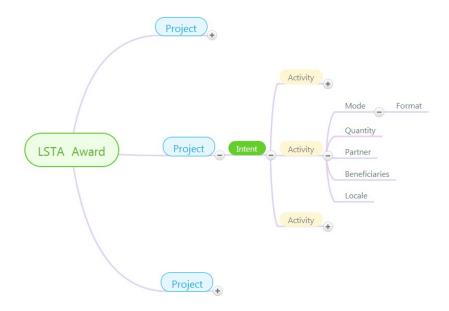
measurement reporting. All phases have been rolled out and are reflected in this documentation. The Measuring Success initiative has driven the development of a new data reporting and analysis system (database) that replaces the older State Program Reporting system. Submissions to the SPR encompass the final performance report, the final financial report, and the interim financial report for each SLAA's two-year award.

Through the Measuring Success initiative, we identified features needed for the new SPR system. The system needs to:

- be flexible and provide easy-to-use tools;
- make the reporting process more consistent so that comparisons and analyses are simplified;
- strengthen the ability to assess these efforts; and
- promote sharing of promising practices.

The new SPR development was guided by a new data reporting and collection framework that balances the need for descriptive information to monitor compliance with award conditions with the need for data on performance measures to assess the impact of the public funds. By gathering project data more consistently, we are better able to compare projects within and across states and demonstrate the impact of public funds on library services. States are also able to share information about their projects both within the library community and with the public at large.

State Program Report Framework for Projects:



Concepts

The SPR system is broken into reporting sections (articulated below in **State Program Report Data Elements**), but the heart of an SLAA's report is in the Project Reporting. As shown in the framework graphic above, an SLAA expends its annual LSTA Award through one or more Projects. Projects are tied to an Intent (intended outcome) and are composed of a set of Activities carried out to achieve the intended outcome. Activities are associated with particular Modes (controlled vocabulary characteristics of an activity) and Formats (controlled vocabulary characteristics of a Mode) that relate to "how" an Activity is carried out. Other components of an Activity provide further details we need to evaluate Projects: Quantity ("how much" or "how many"), Partner, Beneficiaries ("who"), and Locale ("where").

Projects

Project Reporting

Projects are the vehicles for organizing activities that support a State's objective or intended outcome. Within the SPR framework, "intended outcomes" are tracked and linked to Projects via Focal Areas and Intents, as well as within Project Activities. A large portion of the Project reporting is accomplished through controlled vocabulary and controlled responses (binary response or fixed choice) data elements. This allows SLAAs to properly identify and classify projects for consistency of reporting across SLAAs and their subrecipients. Properly identified projects are key to aggregating comparable data that show the impact of IMLS Grants to States funds. (See Background, p. 1.)

What is a Project?

- A Project is a set of discrete and interdependent activities carried out to achieve an intended outcome.
- It contains allocable resources (e.g., dollars spent, people responsible for accomplishing tasks, venue or service location(s), and/or time spent).
- It is associated with a specific Intent (intended outcome or performance goal) to allow for meaningful, standardized recording and analysis.
- It may be conducted as a State Effort (statewide initiative) or as a Subaward.

What is a State Effort?

A State Effort or Statewide project has the entire State's population as potential beneficiaries rather than a specific, and smaller, target audience. State Efforts are usually administered by the SLAA, such as interlibrary loans, summer reading programs, electronic databases, or technology that facilitates local computer use.

Are State Efforts reported as Projects?

Depending on the scope of the State Effort, it may be reported as one Project or as multiple Projects. Generally speaking, a State Effort that supports a single Intent will be reported as one Project, such as when a State Effort supports resource sharing that includes books by mail, cataloging, and circulation. In certain circumstances, State Efforts may be reported as multiple

Projects, such as when a State Effort supports a statewide literacy initiative that includes summer reading, adult conversation circles, and community read events. See **Appendix 4: Project Examples**.

What is a Subaward?

A Subaward is an award provided by a pass-through entity (SLAA) to a subrecipient for the subrecipient to carry out part of a federal (LSTA) award. (See also, 2 C.F.R. § 200.1).

Are Subawards reported as Projects?

In most cases, a Subaward will be reported as one Project. In certain circumstances, a Subaward may be reported as multiple Projects, such as when a Subaward to a regional library system has multiple and disparate intents. Multiple Subawards may also be reported as a single Project, such as when Subawards of \$250 are made to 40 libraries to purchase early learning materials. For additional information, see **Appendix 4: Project Examples**.

Focal Areas and Intents

Focal Areas and Intents are broad conceptual categories used to show how Projects are aligned with priorities and purposes of the IMLS Grants to States (and LSTA) program. Focal Areas and Intents use controlled vocabulary to allow for meaningful reporting, evaluation, comparison, and assessment of States' initiatives. The six Focal Areas below were identified by State Library Administrative Agencies (SLAAs), and they represent the foundation by which the reporting structure is organized. In the SPR system, they are further specified by and inferred from Intents, which are the intended outcomes of an action or set of SLAA activities. Intent reporting helps define the "why" of the Grants to States program. For additional information, see Appendix 5: Focal Areas and Intents.

What are Focal Areas?

Focal Areas are overarching conceptual categories around which the Grants to States Program reporting structure is organized. There are six categories:

- Institutional Capacity;
- Information Access;
- Lifelong Learning;
- Human Services;
- Employment and Economic Development; and
- Civic Engagement.

Focal areas are further specified by associated Intents.

What is an Intent?

An Intent is the objective, intended result or outcome of an action or set of Activities.

- It is applicable at the Project and Activity recording levels.
- There are fourteen specific Intents tied to the Focal Areas in the SPR system (See Appendix 5.)
 - O They may be further described by the assignment of up to two associated subjects.

Activities

What is an Activity?

An Activity is an action or actions through which the Intent of a project is accomplished.

- An Activity accounts for at least 10% of the total amount of resources committed to the project.
- An Activity is further specified by Mode and Format.

Activity	Definition	
Instruction	Involves an interaction for knowledge or skill transfer.	
Content	Involves the acquisition, development, or transfer of information.	
Planning/Evaluation	Involves design, development, or assessment of a project,	
	program, service, operation, resource and/or user group.	
Procurement	nt Involves purchasing facilities, equipment/supplies,	
	hardware/software, or other materials (not content) that support	
	general library infrastructure.	

What is a Mode?

A Mode is a characteristic of an activity. There are multiple Mode choices per Activity.

Activity	Notes on Mode
Instruction	How learning is delivered or experienced.
Content	How information is made accessible.
Planning/Evaluation	When information is collected, analyzed, and/or disseminated.
Procurement	Not applicable.

Activity	Mode	Definition	
Instruction	Program	Formal interaction and active user engagement (e.g., a class on computer skills).	
	Presentation	Formal interaction and passive user engagement (e.g., an author's talk).	
	Consultation	Informal interaction with an individual or group of individuals; the provision of expert advice or reference services to individuals, units, or organizations.	
Content	Acquisition	Selecting, ordering, and receiving materials for library or archival collections by purchase, exchange, or gift, which may include budgeting and negotiating with outside agencies (e.g., publishers, vendors) to obtain resources. May also include procuring software or hardware for the purposes of storing and/or retrieving information or enabling the act of experiencing, manipulating, or	

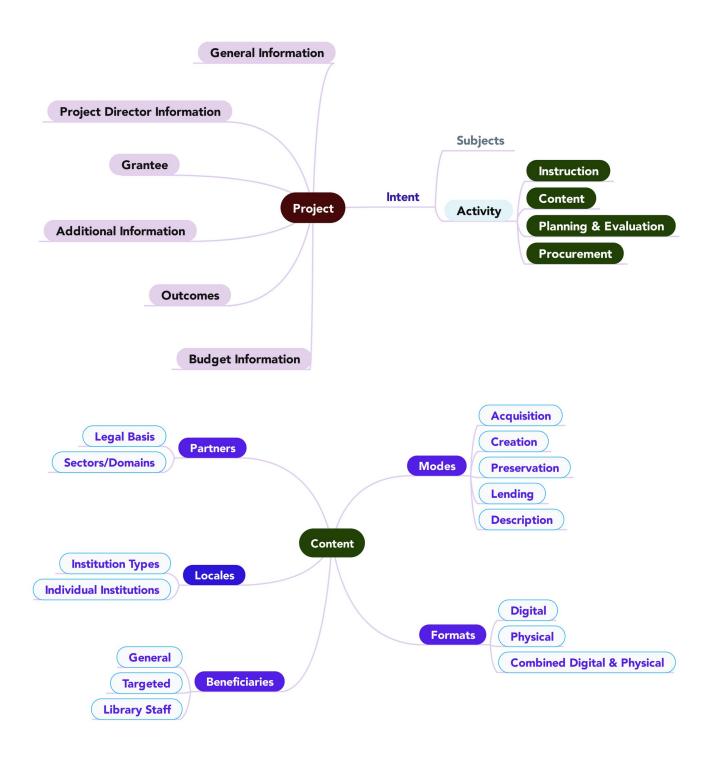
		otherwise interacting with an information resource.	
	Creation	Design or production of an information tool or resource	
		(e.g., digital objects, curricula, manuals). Includes	
		digitization or the process of converting data to digital	
		format for processing by a computer.	
	Description	Apply standardized descriptive information and/or apply	
		such information in a standardized format to items or	
		groups of items in a collection for purposes of	
		intellectual control, organization, and retrieval.	
	Lending	Provision of a library's resources and collections through	
		the circulation of materials (general circulation,	
		reserves). May also refer to the physical or electronic	
		delivery of documents from a library collection to the	
		residence or place of business of a library user, upon	
		request.	
	Preservation	Effort that extends the life or useful life of a living or	
		non-living collection, the individual items or entities	
		included in a collection, or a structure, building, or site	
		by reducing the likelihood or speed of deterioration.	
	Retrospective	Effort that involves historical assessments of the	
Planning &		condition of a project, program, service, operation,	
Evaluation		resource and/or user group.	
	Prospective	Effort that involves assessments of a future condition of	
		a project, program, service, operation, resource, and/or	
		user group.	
Procurement	No mode	Acquiring or leasing facilities; purchasing	
	applicable	equipment/supplies, hardware/software, or other	
		materials (not content) that support general library	
		infrastructure.	

What is a Format?

A Format is a characteristic of a Mode.

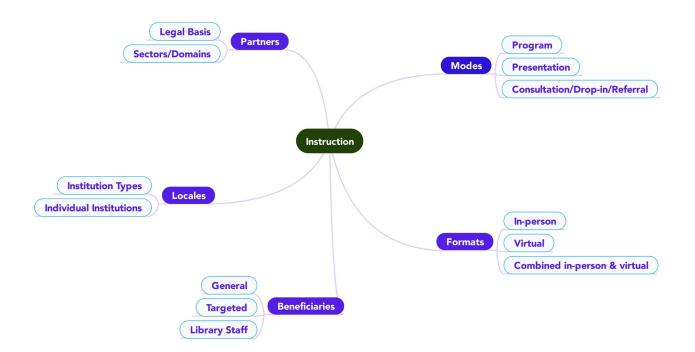
Mode	Format	Definition
Instruction	In-person	Carried out face-to-face.
	Virtual	Delivered via computer, computer network, or mobile device.
	In-person/Virtual	Delivered both in-person and via a computer, computer network, or mobile device.
Content	Physical	Medium in or on which information (data, sound, images, etc.) is stored (e.g., paper, film, magnetic tape or disk, etc.). The medium may be encased in a protective housing made of another material (plastic, metal, etc.).
	Digital	Computer-mediated. The term includes commercial or non-commercial hardware, software, and/or data transfer connections and protocols, systems at any scale, and metadata.

Appendix 1: Diagrams of the Data Collection Questions



Appendix 1: Diagrams of Dat	ta Collection Questions
-----------------------------	-------------------------

Appendix 1: Diagrams of Data Collection Questions



Appendix 2: IMLS State Program Report Data Collection Questions, by Report Type

Project Report (each section of report underlined)

Add a Project Select a Fiscal Year: Add a new project Continue a project from a prior fiscal year Select a Fiscal Year: Select a Project: Copy a project Select a Fiscal Year:
Select a Project:
<u>Project</u>
G2S Project Code: (system assigned)
State:
Fiscal Year:
General Information
Title:
State Project Code:
Start Date:
End Date:
Abstract:
State Goal:
Project Director
Director Name:
Director Phone:
Director Email:
Grantee:
Additional Materials
Attach File (file limit: 40MB)
Enter URL:

Budget Information

	•	^	/ D	•••
Sala	aries	/Wages	/Ber	nefits

LSTA	MATCH-State	MATCH-Other	Total

Description:

Consultant Fees

LSTA	MATCH-State	MATCH-Other	Total

Description:

Travel

LSTA	MATCH-State	MATCH-Other	Total	

Description:

Supplies/Materials

LSTA	MATCH-State	MATCH-Other	Total

Description:

Equipment

LSTA	MATCH-State	MATCH-Other	Total

Description:

Services

LSTA	MATCH-State	MATCH-Other	Total

Description:

Other Operational Expenses

LSTA	MATCH-State	MATCH-Other	Total

Description:

Totals: (system calculated)

	LSTA	MATCH-State	MATCH-Other	Total
Ī				

Intent (select an Intent)
Lifelong Learning
☐ Improve users' formal education
☐ Improve users' general knowledge and skills
Information Access
☐ Improve users' ability to discover information resources.
☐ Improve users' ability to obtain and/or use information resources.
Institutional Capacity
☐ Improve the library workforce
☐ Improve library's physical and technological infrastructure
☐ Improve library operations
Employment & Economic Development
☐ Improve users' ability to use resources and apply information for employment support
☐ Improve users' ability to use and apply business resources
Human Services
☐ Improve users' ability to apply information that furthers their personal, family, or household finances
☐ Improve users' ability to apply information that furthers their personal or family health & wellness
☐ Improve users' ability to apply information that furthers their parenting and family skills
Civic Engagement
☐ Improve users' ability to participate in their community
☐ Improve users' ability to participate in community conversations around topics of concern.
Subject(s) (select up to two)
☐ Arts, Culture & Humanities
☐ Business & Finance
☐ Employment
☐ Personal Finance
☐ Small Business
☐ Civic Affairs
☐ Community Concerns
☐ Government
☐ Education
☐ After-school activities
☐ Curriculum support
□ Environment
☐ General (select only for electronic databases or other data sources)
☐ Health & Wellness
☐ Parenting & Family skills
☐ Personal/Family health & wellness
☐ History
□ Languages
□ Literacy
☐ Adult Literacy
☐ Digital Literacy
☐ Early Literacy
☐ Reading Program (Not Summer Reading)
☐ Summer Reading
☐ Science, Technology, Engineering, & Math (STEM)

Appendix 2: IMLS New State Program Report Data Collection Questions, by Report Type

Activities:

Activity Information

Title:

Abstract:

Intent:

Activity: (select one)	Mode: (select one)	Format: (select one)
☐ Instruction	☐ Program	☐ Virtual
	☐ Presentation/performance	☐ In-person
	☐ Consultation/Drop-in/Referral	☐ Combined in-person & virtual
	☐ Other:	☐ Other:
☐ Content	☐ Acquisition	☐ Digital
	☐ Creation	☐ Physical
	☐ Preservation	☐ Combined digital and physical
	☐ Description	
	Lending	
	☐ Other	
☐ Planning & Evaluation	☐ Prospective	☐ In-house
	☐ Retrospective	☐ Third party
☐ Procurement	N/A	N/A

Quantity Information

If "Activity - Mode" combination = "Instruction - Program":

Session length (minutes):

Number of sessions in program:

Average number in attendance per session:

Number of times program administered:

If "Activity - Mode" combination = "Instruction - Presentation/performance":

Presentation/performance length (minutes):

Number of presentations/performances administered:

Average number in attendance per session:

If "Activity - Mode" combination = "Instruction - Consultation/drop-in/referral":

Total number of consultation/reference transactions:

Average number of consultation/reference transactions per month:

If "Activity - Mode" combination = "Content - Acquisition":

Number of hardware acquired:

Number of software acquired:

Number of licensed databases acquired:

Number of print materials (books & government documents) acquired:

Number of electronic materials acquired:

Number of audio/visual units (audio discs, talking books, other recordings) acquired:

If "Activity - Mode" combination = "Content - Creation":

Number of items digitized:

Number of items digitized and available to the public:

Number of physical items:

Number of open-source applications/software/systems:

Number of proprietary applications/software/systems:

Number of learning resources (e.g. toolkits, guides):

Number of plans/frameworks:

If "Activity - Mode" combination = "Content - Preservation":

Number of items conserved, relocated to protective storage, rehoused, or for which other preservation-appropriate physical action was taken:

Number of items reformatted, migrated, or for which other digital preservation-appropriate action was taken:

Number of preservation plans/frameworks produced/updated (i.e. preservation readiness plans, data management plans):

If "Activity - Mode" combination = "Content - Description":

Number of items made discoverable to the public

Number of collections made discoverable to the public

Number of metadata plans/frameworks produced/updated

If "Activity - Mode" combination = "Content - Lending"

Total number of items circulated:

Average number of items circulated / month:

Total number of ILL transactions:

Average number of ILL transactions / month:

If "Activity" = "Planning & Evaluation":

Number of evaluations and/or plans funded:

Number of funded evaluation and/or plans completed:

If "Activity" = "Procurement":

Number of equipment acquired:

Number of acquired equipment used:

Number of hardware items acquired:

Number of acquired hardware items used:

Number of software items acquired:

Number of acquired software items used:

Number of materials/supplies acquired:

Number of acquired materials/supplies used:

Partner Information Please identify the area(s) in which your partner organization(s) operates: ☐ Libraries ☐ Historical Societies or Organizations ☐ Museums ☐ Archives ☐ Cultural Heritage Organization Multi-type ☐ Preschools ☐ Schools ☐ Adult Education ☐ Human Services Organizations ☐ Other Please identify the legal type of partner organization(s) for this project: ☐ Federal Government ☐ State Government ☐ Local Government (excluding school districts) ☐ School District ☐ Non-Profit ☐ Private Sector ☐ Tribe/Native Hawaiian Organization **Beneficiaries** Is the activity directed at the library workforce (includes volunteers and trustees)? \square Yes \square No If "Yes", skip to "Locale" If "No": Is the activity for a targeted group or for the general population? ☐ General Population ☐ Targeted Group Which best describes the geographic community of the targeted group? ☐ Urban ☐ Suburban □ Rural If "General Population" selected above, skip to "Locale" If "Targeted Group" selected above: Select one or more of the following activity target age groups. ☐ 13-17 years ☐ All Ages ☐ 50-59 years ☐ 0-5 years ☐ 18-25 years ☐ 60-69 years

 \square 70+ years

☐ 6-12 years

☐ 26-49 years

If the activity is directed at those in one or more of the following economic situations, select one or more. □ People who are living below the poverty line □ Unemployed □ Not Applicable
If the activity is directed at ethnic or minority populations, select one or more. ☐ American Indian or Alaska Native ☐ Hispanic or Latino ☐ Asian ☐ Native Hawaiian or other Pacific Islander ☐ Black or African American ☐ Not Applicable
Is the activity directed at families? \square Yes \square No
Is the activity directed at intergenerational groups (does not include families)? $\ \square$ Yes $\ \square$ No
Is the activity directed at immigrants/refugees? $\ \square$ Yes $\ \square$ No
Is the activity directed at those with disabilities? $\ \square$ Yes $\ \square$ No
Is the activity directed at those with limited functional literacy or informational skills? $\ \Box$ Yes $\ \Box$ No
Is the activity directed at groups that fall into a category not already captured? \Box Yes \Box No If Yes, please describe.
Locale Is the activity statewide?
If "Yes": Institution Types (enter #s): Public Libraries: Academic Libraries: SLAA: Consortia: Special Libraries: School Libraries: Other:
If "No": Can you identify specific institutions? □ Yes □ No
If "Yes": Institutions: Name: Address: City: State: Zip:

If "No":							
Instituti	on Types (ente	er #s):					
Public Li	braries:						
Academ	ic Libraries:						
SLAA:							
Consort	ia:						
	_ibraries:						
•	ibraries:						
Other:							
<u>Activit</u>	y Outcomes						
SD = Nu	mher of respo	ndents th	at reported 'Stro	ngly Disagre	عو'		
			it reported 'Disag				
	•		its that reported	-	ree nor Disa	agree'	
		-	it reported 'Agre	_	100 1101 2100	.g. 00	
	-		at reported 'Stro				
			nat did not answe		ion		
		11461116	iat aia iiot aiioii	or the quest			
If "Activ	ity Type – Mod	de" = "Ins	truction – Progra	am" AND "Bo	eneficiary"	= "Targeted	Group" or "General
Populati					,		
Total nu	mber of surve	v respons	ses:				
		,					
I learned	d something by	v particip	ating in this libra	rv activitv.			
	SD:	D:	NA/ND:	A:	SA:	NR:	
	021	1	,		,		
I feel mo	ore confident a	about wh	at I just learned.				
	SD:	D:	NA/ND:	A:	SA:	NR:	
	35.	D.	TO CITE.	71.	371.	TVIC.	
Lintend	to apply what	Liust lear	rned				
Tillelia	SD:	D:	NA/ND:	A:	SA:	NR:	
	30.	υ.	INA/IND.	Α.	JA.	INK.	
l am ma	re alliere of re		and complete provi	idad by tha	libror,		
i aiii iiio			nd services prov		· · · · · ·	ND	1
	SD:	D:	NA/ND:	A:	SA:	NR:	
	191 1 1						
I am mo		1	rary resources a		1		1
	SD:	D:	NA/ND:	A:	SA:	NR:	
If "Activ	ity Type – Mod	de" = "Ins	truction – Progra	am" AND "Bo	eneficiary"	= "Library W	orkforce":
Total nu	mber of surve	y respons	ses:				
I learne			ating in this libra	ry activity.	T		I
	SD:	D:	NA/ND:	A:	SA:	NR:	

Appendix 2: IMLS New State Program Report Data Collection Questions, by Report Type I feel more confident about what I just learned. SD: D: NA/ND: A: SA: NR: I intend to apply what I just learned. D: SD: NA/ND: A: SA: NR: Applying what I learned will help improve library services to the public. SD: NA/ND: D: A: SA: NR: If "Activity Type - Mode" = "Content - Acquisition OR Creation" AND "Beneficiary" = "Library Workforce": Total number of survey responses: I am satisfied that the resource is meeting library needs. SD: D: NA/ND: A: SA: NR: Applying the resource will help improve library services to the public. NA/ND: SD: D: A: SA: NR: If "Activity Type" = "Planning / Evaluation" AND "Beneficiary" = "Library Workforce": I believe the planning and evaluation addresses library needs. D: NA/ND: SA: NR: SD: A: I am satisfied with the extent to which the plan or evaluation addresses library needs. SD: D: NA/ND: A: SA: NR: I believe the information from the plan or evaluation will be applied to address library needs. NA/ND: SD: D: A: SA: NR: **Project Outcomes** List any important outcomes or findings not previously reported.

Please briefly describe importance of these outcomes and findings for future program planning.

Explain one or two of the most significant lessons learned for others wanting to adopt any facets of this project.

Do you anticipate continuing this project after the current reporting period ends? \square Yes \square No

If Yes:

Do you anticipate any change in level of effort in managing this project? \square Yes \square No

If Yes: Explain:

Do you anticipate changing the types of activities and objectives addressed by the project? \Box Yes \Box No
If Yes: Explain:
Was an evaluation conducted for this project? \square Yes \square No
If Yes: Was a final written evaluation report produced? \square Yes \square No
If Yes: Can the final written evaluation report be shared publicly on the IMLS website?
☐ Yes ☐ No
If Yes: Was the evaluation conducted by project staff (either SLAA or a local librar
or by a third-party evaluator? Select the primary individual responsible for
conducting the evaluation. \square Project Staff \square Third-Party
If Yes [continued]: What data collection tools were used for any report outcomes and outputs?
Explain Other: \square Administrative Records Review \square Surveys \square Direct Observation \square Interview
☐ Focus Groups ☐ Participant Observation ☐ Other
If Yes [continued]: Did you collect any media for the data? \Box Photos \Box Videos \Box Audio
If Yes [continued]: What types of methods were used to analyze collected data? \square Statistical Methods \square Qualitative Methods
If Yes [continued]: How were participants (or items) selected? Explain Other: ☐ Randomly – We
selected people (or items) arbitrarily. Systematic Sample - We selected every nth person (or
item). \square Targeted Sample – We selected based on a desired characteristic, e.g. age. \square Census –
We selected everyone (or every item). \square Word of mouth – We asked participants to tell their
community/friends/family and encourage them to participate. $\ \square$ Other
If Yes [continued]: What type of research design did you use to compare the value for any reporte
output or outcome? (Select all that apply; for those that are selected, include a brief narrative
description that summarizes reporting approach.) $\ \square$ No comparison for any reported output or
outcome $\ \square$ Comparison of a reported output or outcome to an assigned target value $\ \square$ Pre-pos
comparison for a reported output or outcome $\ \square$ Comparison for a reported output or outcome $\ \square$
another, non-randomly selected group not participating in project $\ \square$ Comparison for a reported
output or outcome to another randomly selected group not participating in project

Exemplary

Appendix 2: IMLS New State Program Report Data Collection Questions, by Report Type
Exemplary 🗆
Exemplary Narrative:
Project Tags (enter up to three)

Administrative Project Report

(each section of report underlined)

Select a fiscal year:

Title Abstract

Intent: Administer the LSTA Program [prepopulated]

Grantee: [SLAA]
Start Date:
End Date:

Budget Information

Salaries/Wages/Benefits

LSTA	MATCH-State	MATCH-Other	Total

Description:

Consultant Fees

LSTA	MATCH-State	MATCH-Other	Total

Description:

Travel

LSTA	MATCH-State	MATCH-Other	Total

Description:

Supplies/Materials

LSTA	MATCH-State	MATCH-Other	Total

Description:

Equipment

LSTA MATCH-State		MATCH-Other	Total	

Description:

Services

LSTA	MATCH-State	MATCH-Other	Total

Description:

Other Operational Expenses

LSTA MATCH-State		MATCH-Other	Total

Description:

Totals: (system calculated)

LSTA	MATCH-State	MATCH-Other	Total

Financial Status Report - Interim

Federal Agency and Organizational Element to Which Report is Submitted: [prepopulated]
Federal Grant or Other Identifying Number Assigned By Federal Agency:
Recipient Organization (Name and complete address including Zip code): [populated from State Info section
UEI: [populated from State Info section]
EIN: [populated from State Info section]
Recipient Account Number or Identifying Number:
Report Type: Quarterly Semi-Annual Annual Final
Basis of Accounting: Cash Accrual
Project/Grant Period From:
Project/Grant Period To:
Report Period End Date:
<u>Transactions</u>
Federal Cash
Cash Receipts:
Cash Disbursements:
Cash on Hand:
Federal Expenditures and Unobligated Balance
Total Federal Funds Authorized:
Federal share of expenditures:
Federal share of unliquidated obligations:
Total Federal share:
Unobligated balance of Federal funds:
Recipient Share
Total recipient share required:
Recipient share of expenditures:
Remaining recipient share to be provided:
Program Income
Total Federal program income earned:
Program income expended in accordance with the deduction alternative:
Program income expended in accordance with the addition alternative:
Unexpended program income:
Indirect Expenses
Type:
Rate:
Period From:
Period To:
Base:
Amount Charged:
Federal Share:

Totals:

Remarks:

Certification

Name of Authorized Certifying Official: [populated from State Info section upon certification]
Title of Authorized Certifying Official: [populated from State Info section upon certification]
Signature of Authorized Certifying Official: [populated upon certification]
Phone Number of Authorized Certifying Official: [populated from State Info section upon certification]
Email of Authorized Certifying Official: [populated from State Info section upon certification]
Report Status: [system generated]

Date Report Submitted: [populated upon certification]

Financial Status Report - Final

Select a fiscal year:

General Information

Federal Grant or Other Identifying Number Assigned By Federal Agency:

Total Federal Funds Authorized for This Funding Period: [prepopulated]

Recipient Account Number or Identifying Number:

Rep	00	rt	Ba	sis
-----	----	----	----	-----

 \square Cash

☐ Accrual

Funding Grant Period of Performance

Start Date: End Date:

Period Covered by This Report

Start Date: End Date:

Total SLAA funds expended to meet the purposes of LSTA, including the Five-Year-Plan (MOE):

Minimum MOE Required: [prepopulated]

MATCH-State funds expended specifically on the Five-Year Plan: [populated from Projects]

MATCH-Other funds expended specifically on the Five-Year Plan: [populated from Projects]

Total Match: [system calculated]

Minimum Match Required: [system calculated]

All other recipient outlays not previously reported:

Total unliquidated obligations (expected to clear by Dec. 30 or later IMLS-approved date):

Unobligated balance of Federal funds (these funds to be deobligated): [system calculated]

Federal share of net outlays: [system calculated]

LSTA Administrative Costs

Allowed	Actual	Difference
[system calculated]	[populated from Admin Project]	[system calculated]

IMLS-approved date unliquidated obligations are expected to clear:

Name of Authorized Certifying Official: [populated from State Info section upon certification]

Title of Authorized Certifying Official: [populated from State Info section upon certification]

Signature of Authorized Certifying Official: [populated upon certification]

Phone Number of Authorized Certifying Official: [populated from State Info section upon certification]

Email of Authorized Certifying Official: [populated from State Info section upon certification]

Report Status: [system generated]

Date Report Certified: [populated upon certification]

Agency UEI: [populated from State Info section upon certification]

Agency EIN: [populated from State Info section upon certification]

Agency Name: [populated from State Info section upon certification]

Appendix 3: State Program Report Data Elements

Reporting in the State Program Report System

The SPR submission is the final performance report for the award period of performance on a two-year IMLS award to an SLAA. Reporting in the SPR system is broken down into logical sections and sub-sections based on the framework. The State Program Report has three sections:

- Projects
- Administrative Project
- Financial Status Report (including Interim Federal Financial Report)

Each section contains one or more sub-sections; each sub-section contains one or more data elements (question and response). SLAAs are required to complete all the relevant data elements.

The SPR system enables SLAAs to manage other system-required information by providing data elements about:

- Manage Subrecipients
 - O Allows States to add and edit basic information about grantees (either subrecipients or SLAA)
- Subaward Information
 - O Records information about the State's LSTA subaward program applications and awards
- State Goals
 - O Records State Goals from the State's required Five-Year Plan
- State Information
 - O Administrative and Contact Information related to the Annual State Program Report
- Subrecipient Access
 - O Allows States to provide limited Project-level access to subrecipients to complete reports for their unique Project
- User Information
 - O Provides basic information and access control information available to individual users

State Program Report Complete Data Element Set

I. Add a Project

- 1. Fiscal Year
- 2. New, Continue, or Copy

No	Data Element	Data Element	Data Element Definition	Data Element	Requirement	Data Element
	Name	Туре		Notes	Notes	Location
1.	Fiscal Year	Dropdown selection	This is the Fiscal Year of the federal award for which a project is being reported.		Required for submission.	Add Project
2.	New, Continue, or Copy	Radio	Response options are: Add a new project Continue a project from a prior fiscal year Copy a project	Use Continue option to indicate that the project continues from a prior year; use Copy option duplicate a project as a shortcut for data entry.	Required for submission.	Add Project

II. Project Data Element Sections

- 1. General Information
- 2. Project Director
- 3. Grantee
- 4. Additional Materials
- 5. Budget Information
- 6. Intent

Appendix 3: State Program Report Data Elements

- 7. Activities
- 8. Instruction Information
- 9. Content Information
- 10. Planning and Evaluation Information
- 11. Procurement Information
- 12. Partner Information
- 13. Beneficiaries
- 14. Locale
- 15. Activity Outcomes
- 16. Project Outcomes
- 17. Exemplary
- 18. Project Tags

1.0 General Information

Tio Conto	r at rigor intactore	
1.01	Title	Free text entry
1.02	State Project Code	Free text entry
1.03	Start Date	Calendar
1.04	End Date	Calendar
1.05	Abstract	Free text entry
1.06	State Goal	Dropdown selection

No.	Data Element	Data Element Type	Data Element Definition	Data Element Notes	Requirement	Data Element Location
	Name				Notes	
1.01	Title	Free text entry (up to 75 characters)	This is the title of the project.	Avoid jargon and keep the title as short as possible while including salient information. Do not use acronyms. Avoid abbreviations.	Required for submission.	Add Project -> General Information

Appendix 3: State Program Report Data Elements

				When appropriate, include any information on target beneficiaries. Example: Summer Reading for Economically Disadvantaged Youth		
1.02	State Project Code	Free text entry (up to 50 characters)	This is the optional State- assigned identification code for the project.	Example: WD-2013-002	Not required for submission.	Add Project -> General Information
1.03	Start Date	Calendar	This is the start date of the project (month, day, year). It must fall within the two-year year IMLS award period of performance.	For the FY21 IMLS award, a project's start date could be 4/1/2021	Required for submission.	Add Project -> General Information
1.04	End Date	Calendar	This is the end date of the project (month, day year). It must fall within the two-year year IMLS award period of performance.	For the FY21 IMLS award, a project's end date could be 9/30/2022.	Required for submission	Add Project -> General Information

Appendix 3: State Program Report Data Elements

1.05	Abstract	Free text entry (up to 1000 characters)	This is a brief description of the project's purpose, activities, and target beneficiaries, plus any high-level results that are appropriate to highlight. Ideally, it should stand on its own as a narrative summary of the project.	Write for a general audience by avoiding jargon, acronyms, and abbreviations. Also avoid highly technical project details, numerical lists of project goals, and bullets. If possible, state the "who, what, and why" of the project in the first sentence or two. High-level results can be included, but specific outcomes are more appropriate to section I.4 Outcomes. Ideal length is 90-160 words. Example: ABC Express provided early literacy programming to low-income families with children on preschool waiting lists. The project focused on areas such as digital literacy and socialization, to help with reading readiness, emergent literacy, and basic technology skills. Spanish-speaking librarians led weekly discussions with parents and guardians around the topic of early literacy skills. Through these sessions, caregivers learned about concepts and practiced simple activities that they could apply in the home environment. Meanwhile, the children participated in hands-on reading readiness activities that incorporated computers and handheld devices.	Required for submission.	Add Project -> General Information
------	----------	---	---	---	--------------------------	------------------------------------

Appendix 3: State Program Report Data Elements

Through its Find It Now program, the State
library provided statewide access to
electronic resources and trained librarians
in using the databases for research. IMLS
award funds supported a variety of
resources including full-text articles,
abstracts, electronic versions of reference
books, and other formats that allow
academic, school and public libraries to
offer consistent, quality materials to their
patrons. By subscribing to these resources
at the State level, the project represented
significant cost efficiencies. It also ensured
equitable access to quality information
resources throughout the State. With
something for nearly every information
need, this access meant opportunities for
the State's citizens to advance and
enhance their lives as workers, students,
citizens, family members, and lifelong
learners.
Example of what to avoid:
Goals of the project were: 1) Provide TJJLS
customers with a web based SSO portal; 2)
Determine the best TJACK upgrade path;
3) Upgrade TJACK network with Cisco ASA
5520 Firewall, Cisco 2821 Internet Router,
5520 Firewall, Cisco 2821 Internet Router, Cisco Catalyst 2960G LAN Switch, Cisco Catalyst 2960G-8TC Perimeter Switch, Cisco Catalyst 2960G-8TC Internet Switch,

				Systems Integration Cabling (CAT6/CAT7 Wiring); 4) Incorporate RFID tags and inventory wands.		
1.06	State Goal	Dropdown selection	This is a goal established by the SLAA in its Five-Year Plan.	Select the appropriate State goal from the dropdown menu. To add a State goal, visit Account Management -> Add Goals.	Required for submission.	Add Project -> General Information

2.0 Project Director

2.01	Director Name	Free text entry
2.02	Director Phone	Free text entry
2.03	Director Email	Free text entry

No.	Data Element Name	Data Element Type	Data Element Definition	Data Element Notes	Requirement Notes	Data Element Location
2.01	Director Name	Free text entry (up to 50 characters)	This is the legal name of the project director (the main person responsible for carrying out the project).	Avoid using honorifics (i.e. Mr., Mrs.). First name and last name. Example: Julia Alvarez	Required for submission.	Add Project -> Project Director
2.02	Director Phone	Free text entry (up to 10 characters)	This is the work telephone number of the project director including area code. Use dashes for the format.	For example: 865-867-5309 ext. 42	Required for submission.	Add Project -> Project Director
2.03	Director Email	Free text entry (up to 50 characters)	This is the work email address of the project director.	Example: julia@nameoflibrary.org	Required for submission.	Add Project -> Project Director

3.0 Grantee Information

3.01 Grantee Dropdown selection	n
---------------------------------	---

No.	Data Element	Data Element Type	Data Element Definition	Data Element Notes	Requirement	Data Element
	Name				Notes	Location
3.01	Grantee	Dropdown selection	This is the SLAA or a qualified organization (subrecipient) that received a sub-award from the SLAA and carried out	Select the appropriate grantee or subrecipient from the dropdown menu. To add a grantee, visit Account Management -> Manage Grantees.	Required for submission.	Add Project -> Grantee
			the project.			

4.0 Additional Materials

4.01	Attach File: Browse	File import
4.02	Enter URL	Free text entry

No.	Data Element	Data Element Type	Data Element Definition	Data Element Notes	Requirement	Data Element Location
	Name				Notes	
4.01	Attach File (Browse)	File Import	This allows the user to import files related to project.	Maximum file size: 40 Mb. File name cannot include special characters (comma, dollar sign, plus sign, etc.)	Not required for submission.	Add Project -> Additional Materials
4.02	Enter URL	Free text entry	This allows the user to enter the URL for a website related to the project.	URL must include http:// or https://	Not required for submission.	Add Project -> Additional Materials

5.0 Budget Information

		1
5.01	Salaries/Wages/Benefits	Accounting
5.02	Salaries/Wages/Benefits Description	Free text entry
5.03	Consultant Fees	Accounting
5.04	Consultant Fees Description	Free text entry
5.05	Travel	Accounting
5.06	Travel Description	Free text entry
5.07	Supplies/Materials	Accounting
5.08	Supplies/Materials Description	Free text entry
5.09	Equipment	Accounting
5.10	Equipment Description	Free text entry
5.11	Services	Accounting
5.12	Services Description	Free text entry
5.13	Other Operational Expenses	Accounting
5.14	Other Operational Expenses	Free text entry
	Description	

Appendix 3: State Program Report Data Elements

No.	Data Element Name	Data Element Type	Data Element Definition	Data Element Notes	Requirement	Data Element
					Notes	Location
5.01	Salaries/Wages/Benefits	Accounting	This amount includes salaries,	Response options:	Required for	Add Project ->
			wages, and fringe benefits	LSTA: These are LSTA funds.	submission if	Budget Information
			paid to staff directly	NAATOU CU U TI CU U C	LSTA or Match	
			contributing to the project.	MATCH-State: These are State funds	(non-Federal	
				(including in-kind contributions) that are counted toward the total match	share, see 20 U.S.C. 9133(b)(2))	
				required for the IMLS grant award.	funds are	
				required for the living grant award.	allocable to this	
				MATCH-Other: These are local or	budget category.	
				private funds (including in-kind		
				contributions) that are counted toward		
				the total match required for the IMLS		
				grant award.		
5.02	Salaries/Wages/Benefits	Free text entry	This description includes		Required for	Add Project ->
	Description	,	position titles (but not names)		submission if any	Budget Information
	·		and number of FTEs.		amount in 5.01 is	
					greater than 0.	
5.03	Consultant Fees	Accounting	This amount includes all	Costs may include fees, travel,	Required for	Add Project ->
			expenses related to acquiring	accommodation, and support services	submission if	Budget Information
			the services of a consultant for	obtained directly by the consultant.	LSTA or Match	
			a specific activity within the		(non-Federal	
			project.	Response options:	share, see 20	
				LSTA: These are LSTA funds.	U.S.C. § 9133(b)	
					(2)) funds are	
				MATCH-State: These are State funds	allocable to this	
				(including in-kind contributions) that are counted toward the total match	budget category.	
				required for the IMLS grant award.		
				required for the livits grant award.		

Appendix 3: State Program Report Data Elements

5.04	Consultant Fees Description	Free text entry	This description includes the expertise of consultant along	MATCH-Other: These are local or private funds (including in-kind contributions) that are counted toward the total match required for the IMLS grant award. Include consultant's or consultant's firm's name.	Required for submission if	Add Project -> Budget Information
	Description		with actions/contributions to	Tilli S Hallic.	5.03 is greater	budget information
			project.		than 0.	
5.05	Travel	Accounting	This amount includes all airfare, ground transportation, accommodation (lodging), meals, etc. (see 2 C.F.R. § 200.474).	Reported expenses must be related to the project activities and must be incurred by the staff working on the project. Note: For airfare, economy class must be used, unless otherwise allowable by law (see 2 C.F.R. § 200.474). Response options: LSTA: These are LSTA funds.	Required for submission if LSTA or Match (non-Federal share, see 20 U.S.C. § 9133(b) (2)) funds are allocable to this budget category.	Add Project -> Budget Information
				MATCH-State: These are State funds (including in-kind contributions) that are counted toward the total match required for the IMLS grant award. MATCH-Other: These are local or private funds (including in-kind contributions) that are counted toward the total match required for the IMLS		

Appendix 3: State Program Report Data Elements

				grant award.		
5.06	Travel Description	Free text entry	This description includes the		Required for	Add Project ->
			number of travelers and the		submission if	Budget Information
			types of travel expenditures.		5.05 is greater	
					than 0.	
5.07	Supplies/Materials	Accounting	This amount includes all costs	Classify as Supplies/Materials if the	Required for	Add Project ->
			for supplies and materials	acquisition cost per unit is less than the	submission if	Budget Information
			purchased specifically for the	lesser of the capitalization level	LSTA or Match	
			project.	established by the governmental unit	(non-Federal	
				for financial statement purposes, or	share, see 20	
				\$5,000. (See 2 C.F.R. § 200.1	U.S.C. § 9133(b)	
				(Supplies)).	(2)) funds are	
					allocable to this	
				Response options:	budget category.	
				LSTA: These are LSTA funds.		
				MATCH-State: These are State funds		
				(including in-kind contributions) that		
				are counted toward the total match		
				required for the IMLS grant award.		
				MATCH-Other: These are local or		
				private funds (including in-kind		
				contributions) that are counted toward		
				the total match required for the IMLS		
				grant award.		
5.08	Supplies/Materials	Free text entry	This description includes the	Note: Some items, such as program	Required for	Add Project ->
	Description		types and quantities of	supplies can be "bundled." For	submission if	Budget Information
			supplies/materials acquired.	example, 50 early literacy kits, each	5.07 is greater	
				containing five picture books, one	than 0.	
				character puppet, and a tip sheet.		

Appendix 3: State Program Report Data Elements

5.09	Equipment	Accounting	This amount includes all	Classify as Equipment if the acquisition	Required for	Add Project ->
			tangible personal property.	has a useful life of more than one year	submission if	Budget Information
				and a per-unit acquisition cost which	LSTA or Match	
				equals or exceeds the lesser of the	(non-Federal	
				capitalization level established by the	share, see 20	
				non-Federal entity for financial	U.S.C. § 9133(b)	
				statement purposes, or \$5,000. (See 2	(2)) funds are	
				C.F.R. § 200.1 (Equipment))	allocable to this	
					budget category.	
				Response options:		
				LSTA: These are LSTA funds.		
				MATCH-State: These are State funds		
				(including in-kind contributions) that		
				are counted toward the total match		
				required for the grant award.		
				,		
				MATCH-Other: These are local or		
				private funds (including in-kind		
				contributions) that are counted toward		
				the total match required for the grant		
				award.		
5.10	Equipment Description	Free text entry	This description includes the		Required for	Add Project ->
			types and quantities of		submission if	Budget Information
			equipment acquired.		5.09 is greater	
					than 0.	
5.11	Services	Accounting	This amount includes the cost	Response options:	Required for	Add Project ->
			of services provided by a	LSTA: These are LSTA funds.	submission if	Budget Information
			contractor.		LSTA or Match	
				MATCH-State: These are State funds	(non-Federal	
				(including in-kind contributions) that	share, see 20	

Appendix 3: State Program Report Data Elements

				are counted toward the total match required for the IMLS grant award. MATCH-Other: These are local or private funds (including in-kind contributions) that are counted toward the total match required for the grant award.	U.S.C. § 9133(b) (2)) funds are allocable to this budget category.	
5.12	Services Description	Free text entry	This description includes the services provided.	Databases should be described here and names of contractors included.	Required for submission if 5.11 is greater than 0.	Add Project -> Budget Information
5.13	Other Operational Expenses	Accounting	This amount includes any allowable indirect costs.	Response options: LSTA: These are LSTA funds. MATCH-State: These are State funds (including in-kind contributions) that are counted toward the total match required for the IMLS grant award. MATCH-Other: These are local or private funds (including in-kind contributions) that are counted toward the total match required for the IMLS grant award.		Add Project -> Budget Information
5.14	Other Operational Expenses Description	Free text entry	This description includes allowable indirect costs incurred by the grantee.		Required for submission if 5.13 is greater than 0.	Add Project -> Budget Information

6.0 Intent

6.01	Intent	Dropdown selection
6.02	Subject(s)	Checkbox

No.	Data Element Name	Data Element Type	Data Element Definition	Data Element Notes	Requirement Notes	Data Element Location
6.01	Intent	Select entry from dropdown	This is the activity's objective or expected result, chosen from a set of existing options that are related to the selected project focal area.	Only one intent should be selected for each project.	Required for submission.	Add Project -> Add Intent
6.02	Subject(s)	Checkbox	This further describes the project through selection of one or two appropriate subjects.	One or two subjects must be selected.	Required for submission	Add Project -> Add Intent

7.0 Activity Information

7.01	Title	Free text entry
7.02	Abstract	Free text entry
7.03	Intent	Select entry from dropdown
7.04	Activity	Select entry from dropdown

No.	Data Element Name	Data Element Type	Data Element Definition	Data Element Notes	Requirement Notes	Data Element Location
7.01	Title	Free text entry (up to	This is the title of the activity.	Avoid jargon and keep the title as short	Required for	Add Project ->
		75 characters)		as possible while including salient	submission.	Activity Information

Appendix 3: State Program Report Data Elements

				information.		
				Do not use acronyms. Avoid abbreviations and do not punctuate abbreviations.		
				When appropriate, include any information on target beneficiaries. Example: Family storytime train-the-trainer workshops		
7.02	Abstract	Free text entry (up to 1000 characters)	This is a brief description of the activity's purpose, methods, and target beneficiaries, plus any highlevel results that are appropriate to highlight. It could stand on its own as a narrative summary of the activity.	Write for a general audience by avoiding jargon, acronyms, and abbreviations. Also avoid highly technical activity details, numerical lists and bullets. If possible, state the "who, what, and why" of the activity in the first sentence or two. Example:	Required for submission.	Add Project -> Activity Information
				The library hosted a Small Business Resource Center open house to showcase newly purchased materials and encourage small business owners to learn about other resources at the library. As a result of the open house, circulation of the center's resources has increased and the number of small business owners utilizing the library's instructional services has increased.		

7.03	Intent	Select entry from dropdown	This is the activity's objective or expected result, chosen	Example (for the abstract above):	Required for submission.	Add Project -> Activity Information
		aropaowii	from a set of existing options	Improve users' ability to use and apply	Submission.	/ Cervicy information
			that are related to the	business resources (related to:		
			selected project focal area.	Employment & Economic Development		
				focal area)		
7.04	Activity	Select entry from	This is the action(s) taken to	See related sections 8.0 Instruction	Required for	Add Project ->
		dropdown	carry out the intent, such as	Information, 9.0 Content Information,	submission.	Activity Information
			instruction, content, planning	10.0 Planning/Evaluation Information,		
			and evaluation, and	and 11.0 Procurement Information.		
			procurement. It is chosen from			
			a set of existing options.	Example (for the abstract above):		
				Raised public awareness of a library		
				program or service		

8.0 Instruction Information

8.01	Program [Mode]	Dropdown selection
8.02	Program - In-person [Format]	Dropdown selection
8.03	Program – Virtual [Format]	Dropdown selection
8.04	Program – Combined in-person, virtual [Format]	Dropdown selection
8.05	Session length (minutes) [Quantity]	Numeric
8.06	Number of sessions in program [Quantity]	Numeric
8.07	Average number in attendance per session [Quantity]	Numeric
8.08	Number of times program administered [Quantity]	Numeric
8.09	Presentation/Performance [Mode]	Dropdown selection
8.10	Presentation/Performance - In-person [Format]	Dropdown selection

8.11	Presentation/Performance - Virtual [Format]	Dropdown selection
8.12	Presentation/Performance - Combined in person, virtual [Format]	Dropdown selection
8.13	Presentation/performance length (minutes) [Quantity]	Numeric
8.14	Number of presentations/performances administered [Quantity]	Numeric
8.15	Average number in attendance per session [Quantity]	Numeric
8.16	Consultation/Drop-in/Referral [Mode]	Dropdown selection
8.17	Consultation/Drop-in/Referral - In-person [Format]	Dropdown selection
8.18	Consultation/Drop-in/Referral - Virtual [Format]	Dropdown selection
8.19	Consultation/Drop-in/Referral - Combined in-person, virtual [Format]	Dropdown selection
8.20	Total number of consultation/reference transactions [Quantity]	Numeric
8.21	Average number of consultation/reference transactions per month [Quantity]	Numeric

No.	Data Element Name	Data Element Type	Data Element Definition	Data Element Notes	Requirement	Data Element
					Notes	Location
8.01	Program	Dropdown selection	This involves the transfer of	For example, a class on computer		Add Project ->
			knowledge or skills through	skills.		Activity ->
			formal interaction and active			Instruction
			user engagement.			
8.02	Program - In-person	Dropdown selection	This indicates a program that	Example: Computer class		Add Project ->
			was carried out face-to-face.	conducted in library's digital lab		Activity ->
						Instruction
8.03	Program – Virtual	Dropdown selection	This indicates a program that	Example: Computer class		Add Project ->
			was delivered via a computer	conducted via webinar		Activity ->
			or computer network.			Instruction
8.04	Program – Combined in-	Dropdown selection	This indicates a program that	Example: Weeklong in-person		Add Project ->
	person, virtual		was delivered both in-person	institute with two webinar follow-		Activity ->
			and via a computer or	up sessions		Instruction

Appendix 3: State Program Report Data Elements

8.05	Session length (minutes)	Numeric	This is the duration of the session in minutes.	Example: Course on topic X with participants that are in a classroom or logged in to a web-based learning system Example: Three-part workshop on digital media, with each session	Add Project -> Activity ->
			Session in minutes.	scheduled for an hour and a half): 90 minutes	Instruction
8.06	Number of sessions in program	Numeric	This is the number of classes, workshops, seminars, trainings, or clinics within a program.	Example: Three-part workshop on digital media, with each session scheduled for an hour and a half 3 Example: Conversation café that meets weekly throughout the year to help develop English language skills for persons with limited English proficiency: 52	Add Project -> Activity -> Instruction
8.07	Average number in attendance per session	Numeric	This is the total attendance for all sessions divided by the total number of sessions.	Example (three sessions attended by 60, 55, and 48 respectively):	Add Project -> Activity -> Instruction
8.08	Number of times program administered	Numeric	This is the number of times the program was held.	Example: Three-part workshop repeated in fall and spring 2 Example: Conversation café that meets weekly throughout the year	Add Project -> Activity -> Instruction

Appendix 3: State Program Report Data Elements

				to help develop English language skills for persons with limited English proficiency:	
8.09	Presentation/Performance	Dropdown selection	A type of instruction mode involving formal interaction and passive user engagement	Example: Author talk	Add Project -> Activity -> Instruction
8.10	Presentation/Performance – In-person	Dropdown selection	An activity format where a Presentation/Performance is carried out face-to-face.	Example: Author talk in the library	Add Project -> Activity -> Instruction
8.11	Presentation/Performance - Virtual	Dropdown selection	An activity format where a Presentation/Performance is mediated by a computer or computer network.	Example: Author talk via a social media provider	Add Project -> Activity -> Instruction
8.12	Presentation/Performance – Combined in person, virtual	Dropdown selection	An activity format where a Presentation/Performance is delivered both in-person and via a computer or computer network.	Example: Author talk in the library simulcast through a social media provider.	Add Project -> Activity -> Instruction
8.13	Presentation/performance length (minutes)	Numeric	The duration of the Presentation/Performance in minutes	Example: One hour author talk 60 minutes	Add Project -> Activity -> Instruction
8.14	Number of presentations/performances administered	Numeric	The number of times the Presentation/Performance was held	Example: Two different author talks	Add Project -> Activity -> Instruction
8.15	Average number in attendance per session	Numeric	The total attendance for all sessions divided by the total number of sessions.	Example: Two sessions attended by 300 and 200 respectively (if web-based presentation system counts attendees)	Add Project -> Activity -> Instruction

Appendix 3: State Program Report Data Elements

				250	
8.16	Consultation/Drop-in/ Referral	Dropdown selection	A type of instruction involving interaction with an individual or group of individuals (library staff or other professional) who provide expertise or reference services to individuals, units, or organizations.	Example: Weekly resume help hour	Add Project -> Activity -> Instruction
8.17	Consultation/Drop-in/ Referral – In-person	Dropdown selection	An activity format where consultation/drop-in/referral is carried out face-to-face.	Example: Weekly resume help hour in the library	Add Project -> Activity -> Instruction
8.18	Consultation/Drop-in/ Referral – Virtual	Dropdown selection	An activity format where consultation/drop-in/referral is mediated by a computer or computer network.	Example: Weekly resume help hour via telephone or internet.	Add Project -> Activity -> Instruction
8.19	Consultation/Drop-in/ Referral – Combined in- person, virtual	Dropdown selection	An activity format where consultation/drop-in/referral is delivered both in-person and via a computer or computer network.	Example: Weekly resume help hour with staff available for both in-person and telephone or internet consultation	Add Project -> Activity -> Instruction
8.20	Total number of consultation/reference transactions	Numeric	The total number of consultations/reference transactions	Example: Weekly resume help hour had an average of 4 participants each week throughout the year	Add Project -> Activity -> Instruction
8.21	Average number of consultation/reference transactions per month	Numeric	The total number of all consultations/reference transactions divided by the number of months over which	Example: Weekly resume help hour had an average of 4 participants each week throughout the year	Add Project -> Activity -> Instruction

	they occurred.		
		17	

9.0 Content Information

9.01	Acquisition	Dropdown selection
9.02	Acquisition – Physical	Dropdown selection
9.03	Acquisition – Digital	Dropdown selection
9.04	Acquisition – Combined physical and digital	Dropdown selection
9.05	Number of hardware acquired	Numeric
9.06	Number of software acquired	Numeric
9.07	Number of licensed databases acquired	Numeric
9.08	Number of print materials (books and government	Numeric
	documents) acquired	
9.09	Number of electronic materials acquired	Numeric
9.10	Number of audio/visual units acquired	Numeric
9.11	Creation	Dropdown selection
9.12	Creation - Physical	Dropdown selection
9.13	Creation - Digital	Dropdown selection
9.14	Creation – Combined physical and digital	Dropdown selection
9.15	Number of items digitized	Numeric
9.16	Number of items digitized and available to the public	Numeric
9.17	Number of physical items	Numeric
9.18	Number of open-source	Numeric
	applications/software/systems	
9.19	Number of proprietary applications/software/systems	Numeric
9.20	Number of learning resources (e.g. toolkits, guides)	Numeric
9.21	Number of plans/frameworks	Numeric
9.22	Preservation	Dropdown selection

Appendix 3: State Program Report Data Elements

9.23	Preservation - Physical	Dropdown selection
9.24	Preservation - Digital	Dropdown selection
9.25	Preservation – Combined physical and digital	Dropdown selection
9.26	Number of items conserved, relocated to protective storage, rehoused, or for which other preservation-appropriate physical action was taken	Numeric
9.27	Number of items reformatted, migrated, or for which other digital preservation-appropriate action was taken	Numeric
9.28	Number of preservation plans/frameworks produced/updated	Numeric
9.29	Description	Dropdown selection
9.30	Description - Physical	Dropdown selection
9.31	Description – Digital	Dropdown selection
9.32	Description – Combined physical and digital	Dropdown selection
9.33	Number of items made discoverable to the public	Numeric
9.34	Number of collections made discoverable to the public	Numeric
9.35	Number of metadata plans/frameworks produced/updated	Numeric
9.36	Lending	Dropdown selection
9.37	Lending - Physical	Dropdown selection
9.38	Lending – Digital	Dropdown selection
9.39	Lending – Combined physical and digital	Dropdown selection
9.40	Total number of items circulated	Numeric
9.41	Average number of items circulated per month	Numeric
9.42	Total number of ILL transactions	Numeric
9.43	Average number of ILL transactions per month	Numeric

Appendix 3: State Program Report Data Elements

No.	Data Element Name	Data Element Type	Data Element Definition	Data Element Notes	Requirement Notes	Data Element Location
9.01	Acquisition	Dropdown selection	This involves selecting, ordering, and receiving materials for library or archival collections by purchase, exchange, or gift, which may include budgeting and negotiating with outside agencies (e.g., publishers, vendors) to obtain information resources. May also include procuring software or hardware for the purposes of storing and/or retrieving information or enabling the act of experiencing, manipulating, or otherwise interacting with an information resource.	Example: Purchased books		Add Project -> Activity -> Content
9.02	Acquisition – Physical	Dropdown selection	This indicates the purchase, exchange, or receipt (by gift or donation) of physical materials. These may consist of print materials, moving images, sound recordings, photo collections, maps, artwork, and/or microfilm.	Example: Purchased paperbacks		Add Project -> Activity -> Content
9.03	Acquisition – Digital	Dropdown selection	This indicates the purchase, exchange, or receipt (by gift or	Example: Purchased license for e-books		Add Project -> Activity -> Content

Appendix 3: State Program Report Data Elements

			donation) of digital or		
			electronic materials. Include		
			materials held locally and		
			remote materials for which		
			permanent or temporary		
			access rights have been		
			acquired. Electronic materials		
			can be distributed on		
			magnetic tape, computer		
			software, CD-ROM, or other		
			portable digital carrier, and		
			can be accessed via a		
			computer, via access to the		
			Internet, or by using a mobile		
			device. Types of electronic		
			materials include e-books, e-		
			serials (including journals),		
			government documents,		
			scores, maps, or still images in		
			electronic or digital format.		
9.04	Acquisition - Combined	Dropdown selection	This indicates the purchase,	Example: Purchased both	Add Project ->
	physical and digital		exchange, or receipt (by gift or	paperbacks and a license for e-	Activity -> Content
			donation) of physical and	books	
			digital/electronic materials.		
9.05	Number of hardware acquired	Numeric	This is the number of acquired	These are sets of objects or items.	Add Project ->
			mechanical, electrical,	Examples:	Activity -> Content
			electronic, or other physical		
			equipment and machinery	If a library purchased 50 desktop	
			associated with information	computers (each with monitor,	
			systems.	tower, and keyboard), report 50.	

Appendix 3: State Program Report Data Elements

				If a library purchased 5 AWE literacy stations (each with monitor and keyboard), report 5.	
9.06	Number of software acquired	Numeric	This is the number of acquired applications or programs associated with information systems. Includes system programs such as operating systems (OS), database management systems (DBMS), and application designed to process data.	Example: Purchased three licenses for photo editing and six licenses for video editing software 9	Add Project -> Activity -> Content
9.07	Number of licensed databases acquired	Numeric	This is the number of acquired licensed databases. These are large, regularly updated files of digitized or digital information (bibliographic records, abstracts, full-text documents, directory entries, images, statistics, etc.) related to a specific subject or field, consisting of records of uniform format. Database content is typically leased by vendors that provide access to the data, usually through proprietary search software.	Example: Acquired access to ten OCLC databases and twenty Gale databases 30	Add Project -> Activity -> Content
9.08	Number of print materials (books and government documents) acquired	Numeric	This is the number of physical items added to the library's collection(s). Physical items may consist of books, serials,	Example (purchased 340 non-fiction titles and two print titles of the Code of Federal Regulations):	Add Project -> Activity -> Content

Appendix 3: State Program Report Data Elements

			government documents, and any other print resources.	342	
9.09	Number of electronic materials acquired	Numeric	1 -	Record the number of licensed databases acquired in 9.07. Do not include the total number of objects (e.g. articles) in the licensed database. Record the number of computer software acquired in 9.06. Record the number of hardware to support library operations or to link to external networks, including the Internet, in 9.05. Record the number of reference tools created to support access to the library's digital collection in 9.33. Record the number of audio/visual items (downloadable titles) in 9.10.	Add Project -> Activity -> Content
				Example: Purchased access to e- books with number of circulations set at 200	
				200	
				Example: Purchased perpetual	

Appendix 3: State Program Report Data Elements

9.10	Number of audio/visual units (audio discs, talking books, other recordings) acquired	Numeric	This is the number of audio/visual materials acquired. Types of	access to e-books collection of 350 titles 350 Example: Purchased 35 titles 35	Add Project -> Activity -> Content
			audio/visual materials include records, audio discs, talking books, sound recordings, and downloadable titles.		
9.11	Creation	Dropdown selection	This involves the design or production of an information tool or resource (e.g., digital objects, curricula, manuals). Includes digitization or the process of converting data to digital format for processing by a computer.	Example: Digitized manuscripts	Add Project -> Activity -> Content
9.12	Creation – Physical	Dropdown selection	This indicates the design or development of tools, manuals/handbooks, resources. These may consist of print materials.	Example: Created and printed brochure for newly digitized collections Access to these items does not require a computer or mobile device.	Add Project -> Activity -> Content

IMLS State Program Reporting Requirements

Appendix 3: State Program Report Data Elements

9.13	Creation – Digital	Dropdown selection	This indicates the design or development of digital tools, manuals, handbooks, and/or resources. These may consist of web applications, digital repositories, or software tools.	Example: Created a website	Add Project -> Activity -> Content
9.14	Creation – Combined physical and digital	Dropdown selection	This indicates the design or development of tools, manuals, handbooks, and/or resources that are produced in print and digitally.	Example: Created blended learning course content, including syllabus and five online tutorials	Add Project -> Activity -> Content
9.15	Number of items digitized	Numeric	This is the number of physical items converted into digital form.	An item is a "work" e.g. a book, a newspaper, a map, a score, or an album. Example (digitized seven manuscripts of varying page lengths and kept them on internal server for processing):	Add Project -> Activity -> Content
9.16	Number of items digitized and available to the public	Numeric	This is the number of physical items converted into digital form that are accessible to the general public.	Digital items are considered "available to the public" when access to or use of such items does not require intervention by library staff. Example (digitized seven manuscripts of varying page lengths and added them to library catalog): 7	Add Project -> Activity -> Content

Appendix 3: State Program Report Data Elements

9.17	Number of physical items	Numeric	This is the number of physical items developed that provide information on accessing a library program, service, or resource.	An item is a "work" i.e., a library newsletter, an archival finding aid for an archival collection. Example (two finding aids developed for archival collections):	Add Project -> Activity -> Content
9.18	Number of open-source applications/software/systems	Numeric	This is the number of open source items developed or improved.	Example (open-source homework help tool developed):	Add Project -> Activity -> Content
9.19	Number of proprietary applications/software/systems	Numeric	This is the number of proprietary items developed or improved.	Example (proprietary ILS system developed):	Add Project -> Activity -> Content
9.20	Number of learning resources (e.g. toolkits, guides)	Numeric	This is the number of items (physical and/or digital) created to support the development of knowledge, skills or abilities (beyond accessing a program, service, or resource).	Example (quarterly print newsletter or guide distributed to hundreds during the project year): 4	Add Project -> Activity -> Content
9.21	Number of plans/frameworks	Numeric	This is the number of items created that describe a conceptual framework, policy, plan, or a business process.	Only record those plans/frameworks that could be adapted or replicated by another institution. For example, a geopolitical ontology; a regional disaster plan; a statewide strategic plan.	Add Project -> Activity -> Content

Appendix 3: State Program Report Data Elements

9.22	Preservation	Dropdown selection	This involves maintaining	Example: Rehoused an archival	Add Project ->
			materials in an optimal	collection in climate-controlled	Activity -> Content
			condition, either in their	storage	·
			original format or in a form	_	
			more durable, through		
			retention under proper		
			environmental conditions or		
			actions taken after an object		
			or collection item has been		
			damaged to prevent further		
			deterioration. This includes		
			digital preservation or the		
			process of maintaining, in a		
			condition suitable for use,		
			materials produced in digital		
			formats, including		
			preservation of the technical		
			metadata and the continued		
			ability to render or display the		
			content represented or		
			described by the metadata. It		
			may also refer to the practice		
			of digitizing materials		
			originally produced in non-		
			digital formats (print, film,		
			etc.) to prevent permanent		
			loss due to deterioration of		
			the physical medium.		
9.23	Preservation – Physical	Dropdown selection	This indicates the preservation	Example: Fixed a deteriorating book	Add Project ->
			of physical items. These may	binding	Activity -> Content
			consist of print materials,		

Appendix 3: State Program Report Data Elements

9.24	Preservation - Digital	Dropdown selection	moving images, sound recordings, photo collections, maps, artwork, and/or microfilm.	Example: Converted historic videos	Add Droiget
7.24	Preservation - Digital	Dropdown selection	This indicates the preservation of digital items. Digital items can be distributed on magnetic tape, computer software, CD-ROM, or other portable digital carrier, and can be accessed via a computer, via access to the internet, or by using a mobile device.	to more stable digital format	Add Project -> Activity -> Content
9.25	Preservation – Combined physical and digital	Dropdown selection	This involves the preservation of both physical and digital items.	Example: Provided protective sleeves for fragile archival letters after digitizing them	Add Project -> Activity -> Content
9.26	Number of items conserved, relocated to protective storage, rehoused, or for which other preservationappropriate physical action was taken	Numeric	This is the number of physical items that have received conservation or preservation (not digital) treatment.	Example: Rehoused six boxes of archival materials in climate-controlled storage	Add Project -> Activity -> Content
9.27	Number of items reformatted, migrated, or for which other digital preservation- appropriate action was taken	Numeric	This is the number of physical items that have received digital preservation treatment.	Example: Converted twenty historic videos to more stable digital format 20	Add Project -> Activity -> Content
9.28	Number of preservation plans/frameworks produced/updated (e.g.,. preservation readiness plans,	Numeric	This is the number of preservation plans/frameworks developed or improved.	Example: ten libraries developed preservation plans 10	Add Project -> Activity -> Content

Appendix 3: State Program Report Data Elements

	data management plans)				
9.29	Description	Dropdown selection	This involves the application of standardized descriptive information to items or groups of items in a collection for purposes of intellectual control, organization, and retrieval.	Example: Created catalog records for a collection of print titles	Add Project -> Activity -> Content
9.30	Description – Physical	Dropdown selection	This indicates the description of physical items.	Example: Created catalog records for a collection of books	Add Project -> Activity -> Content
9.31	Description – Digital	Dropdown selection	This indicates the description of digital items.	Example: Created metadata for 30 digitized manuscripts	Add Project -> Activity -> Content
9.32	Description – Combined physical and digital	Dropdown selection	This indicates the description of physical and digital items.	Example: Added catalog record for a single print title and created metadata for its digitized copy	Add Project -> Activity -> Content
9.33	Number of items made discoverable to the public	Numeric	This is the total number of items (both physical and digital) made accessible to the general public.	Example: 350 photographs from 6 archival collections were digitized and metadata created for each photograph.	Add Project -> Activity -> Content
9.34	Number of collections made discoverable to the public	Numeric	This is the total number of collections made accessible to the general public.	Example: Seven archival collections composed of 45 archival boxes, for which collection finding aids were created	Add Project -> Activity -> Content
9.35	Number of metadata plans/frameworks produced/updated	Numeric	This is the number of metadata plans/frameworks developed or improved.	Example: Created metadata framework for newly digitized materials	Add Project -> Activity -> Content

Appendix 3: State Program Report Data Elements

				1		
9.36	Lending	Dropdown selection	This involves the provision of a	Example: Loaned 5,715 titles to	Add Project ->	
			library's resources and	patrons	Activity -> Cont	tent
			collections through the	Note: Response will be limited to		
			circulation of materials	either 9.37 or 9.38 or 9.39		
			(general circulation, reserves).	depending upon which method is		
			May also refer to the physical	selected in the dropdown box:		
			or electronic delivery of	Physical (9.37 would be answered),		
			documents from a library	Digital (9.38 would be answered), or		
			collection to the residence or	Combined physical and digital (9.39		
			place of business of a library	would be answered)		
			user, upon request.			
9.37	Lending – Physical	Dropdown selection	This indicates the lending of	Example: Loaned 2,110 print titles	Add Project ->	
			physical items.	to patrons	Activity -> Cont	tent
9.38	Lending – Digital	Dropdown selection	This indicates the lending of	Example: Loaned 3,605 e-book titles	Add Project ->	
			digital items.	to patrons	Activity -> Cont	tent
9.39	Lending – Combined physical	Dropdown selection	This involves the lending of	Example: Loaned 2,110 print and	Add Project ->	
	and digital		both physical and digital	3,605 e-book titles to patrons	Activity -> Cont	tent
			items.			
9.40	Total number of items	Numeric	This is the number of items	Example: Circulated 2,110 print and	Add Project ->	
	circulated		(both physical and digital)	3,605 e-book titles to patrons over	Activity -> Cont	tent
			including renewals charged to	12 months		
			a borrower account for use			
			outside the library facility.	5,715		
9.41	Average number of items	Numeric	This is the median number of	Example: Circulated 2,110 print and	Add Project ->	
	circulated per month		items including renewals	3,605 e-book titles to patrons over	Activity -> Cont	tent
			charged to a borrower account	12 months		
			for use inside or outside the			
			library.	476		
9.42	Total number of ILL	Numeric	This is the number of	Do not include items checked out to	Add Project ->	
	transactions		interlibrary loan transactions	another library.	Activity -> Cont	tent

			charged to a borrower/user account.	Example: Provided 435 print titles through interlibrary loan over 12 months	
9.43	Average number of ILL transactions per month	Numeric	This is the median number of interlibrary loan transactions	Do not include items checked out to another library.	Add Project -> Activity -> Content
			charged to a borrower/user account.	Example: Provided 435 print titles through interlibrary loan over 12 months	

10.0 Planning and Evaluation Information

10.01	Planning/Evaluation	Dropdown selection
10.02	Planning/Evaluation – Prospective	Dropdown selection
10.03	Planning/Evaluation – Prospective – In-house	Dropdown selection
10.04	Planning/Evaluation – Prospective – Third-party	Dropdown selection
10.05	Planning/Evaluation – Retrospective	Dropdown selection
10.06	Planning/Evaluation – Retrospective – In-house	Dropdown selection
10.07	Planning/Evaluation – Retrospective – Third-party	Dropdown selection
10.08	Number of evaluations and/or plans funded	Numeric
10.09	Number of evaluations and/or plans completed	Numeric

No.	Data Element Name	Data Element Type	Data Element Definition	Data Element Notes	Requirement Notes	Data Element Location
10.01	Planning/Evaluation	Dropdown selection	This involves the design, development, or assessment of operations, services, or resources.	Example: Paid an outside evaluator for the State's 5-year evaluation		Add Project -> Activity -> Planning/Evaluation
10.02	Planning/Evaluation – Prospective	Dropdown selection	This indicates an assessment of a future condition of a project, program, service, operation, resource, and/or user group.	Example: Worked on the State's 5- year plan		Add Project -> Activity -> Planning/Evaluation
10.03	Planning/Evaluation – Prospective – In-house	Dropdown selection	This indicates an assessment of a future project, program, service, operation, resource and/or target user group.	Example: LSTA Coordinator worked on the State's 5-year evaluation		Add Project -> Activity -> Planning/Evaluation

Appendix 3: State Program Report Data Elements

10.04	Planning/Evaluation – Prospective – Third-party	Dropdown selection	This indicates an assessment of a future project, program, service, operation, resource and/or target user group completed by a consultant or independent evaluator.	Example: Outside consultant worked on the State's 5-year plan	Add Project -> Activity -> Planning/Evaluation
10.05	Planning/Evaluation – Retrospective	Dropdown selection	This indicates an assessment of a completed project, program, service, operation, resource and/or target user group.	Example: Worked on the State's 5- year evaluation	Add Project -> Activity -> Planning/Evaluation
10.06	Planning/Evaluation – Retrospective – In-house	Dropdown selection	This indicates an assessment of a completed project.	Example: LSTA Coordinator worked on the State's 5-year evaluation	Add Project -> Activity -> Planning/Evaluation
10.07	Planning/Evaluation – Retrospective – Third-party	Dropdown selection	This indicates an assessment of a completed project by a consultant or independent evaluator.	Example: Outside consultant worked on the State's 5-year evaluation	Add Project -> Activity -> Planning/Evaluation
10.08	Number of evaluations and/or plans funded	Numeric	This is the number of evaluations or assessments funded.	Example: LSTA Coordinator worked on the State's 5-year plan	Add Project -> Activity -> Planning/Evaluation
10.09	Number of funded evaluations and/or plans completed	Numeric	This is the number of evaluations or assessments completed by the end of the award period.	Example (Outside consultant worked on the State's 5-year evaluation):	Add Project -> Activity -> Planning/Evaluation

11.0 Procurement Information

Note: 2 C.F.R. part 200 covers property and procurement standards (see 2 C.F.R. §§ 200.310-326). Certain of these standards apply specifically to States (e.g., 2 C.F.R. § 200.313(b)). In some of the examples below, more units were acquired than were actually used for the project. In such instances, the excess (i.e., unused) units (if equipment) should generally not be charged to the IMLS award nor to the Match, or should otherwise be handled in accordance with 2 C.F.R. part 200 and applicable law. If such excess units are supplies, they should be disposed of in accordance with the applicable grant requirements (e.g., 2 C.F.R. § 200.314). Questions concerning any particular excess acquisition should be addressed to IMLS.

11.01	Procurement	Dropdown selection
11.02	Number of equipment acquired	Numeric
11.03	Number of acquired equipment used	Numeric
11.04	Number of hardware items acquired	Numeric
11.05	Number of acquired hardware items used	Numeric
11.06	Number of software items acquired	Numeric
11.07	Number of acquired software items used	Numeric
11.08	Number of materials/supplies acquired	Numeric
11.09	Number of acquired materials/supplies used	Numeric

No.	Data Element Name	Data Element Type	Data Element Definition	Data Element Notes	Requirement	Data Element
					Notes	Location
11.01	Procurement	Dropdown selection	An activity type for purchasing	Example: purchased specialized		Add Project ->
			facilities, equipment/supplies,	scanner		Activity ->
			hardware/software, or other			Procurement
			materials that are not content-			
			related that support general			
			library infrastructure.			

Appendix 3: State Program Report Data Elements

11.02	Number of equipment acquired	Numeric	Number of equipment acquired. Equipment means tangible personal property (including information technology systems) having a useful life of more than one	Example (purchased one specialized scanner): 1	Add Project -> Activity -> Procurement
			year and a per-unit acquisition cost which equals or exceeds the lesser of the capitalization level established by the non-Federal entity for financial		
			statement purposes, or \$5,000. (See 2 C.F.R. § 200.1 (Equipment))		
11.03	Number of acquired equipment used	Numeric		Example (purchased two server systems but only installed and used one): 1	Add Project -> Activity -> Procurement
11.04	Number of hardware items acquired	Numeric	Number of mechanical, electrical, electronic, or other physical equipment and machinery associated with a computer system or necessary for the playback or projection of nonprint media. Basic microcomputer hardware includes a central processing unit (CPU), keyboard, and monitor.	Example (purchased three specialized scanners): 3	Add Project -> Activity -> Procurement
11.05	Number of acquired hardware	Numeric		Example (purchased three	Add Project ->

Appendix 3: State Program Report Data Elements

	items used			specialized scanners but only installed and used two):	Activity -> Procurement
11.06	Number of software items acquired	Numeric	Number of computer programs and their associated documentation. A software product consists of a set of instructions written by a programmer, distinct from the manufactured hardware used to run it. The term includes systems programs such as operating systems (OS), database management systems (DBMS), utilities that control the operation of the computer itself, and application programs designed to process data and accomplish specific tasks for the user	Example (purchased one package of data preservation software): 1	Add Project -> Activity -> Procurement
11.07	Number of acquired software items used	Numeric		Example (purchased two packages of data preservation software, but only installed and used one): 1	Add Project -> Activity -> Procurement
11.08	Number of materials/supplies acquired	Numeric	Number of supplies and materials including computing devices (if the acquisition cost per unit is less than the lesser	Example (purchased 14 boxes of name badges for conference): 14	Add Project -> Activity -> Procurement

			of the capitalization level established by the non-Federal entity for financial statement purposes, or \$5,000) purchased specifically for the project. (See 2 C.F.R. 200.1 (Supplies)).		
11.09	Number of acquired materials/supplies used	Numeric		Example (purchased three boxes of name badges for conference but used two):	Add Project -> Activity -> Procurement

12.0 Partner Information

12.01	Please identify the area(s) in which your partner organization(s) operates.	Checkbox
12.02	Please identify the legal type of the partner organization(s) for this project.	Checkbox

No.	Data Element Name	Data Element Type	Data Element Definition	Data Element Notes	Requirement Notes	Data Element Location
12.01	Please identify the area(s) in which your partner organization(s) operates.	Checkbox	This indicates the sector(s) or domain(s) in which the partner organization(s) operates	Response options are: Libraries Historical Societies or Organizations Museums Archives Cultural Heritage Organization Multi-type Preschools Schools Adult Education Human Service Organizations Other Partnership requires a formal agreement where partner contributes material resources (materials/funds/staff). If there are	Not required for submission.	Add Project -> Activity -> Partner Information
				partners, fill out both partner sections (area and legal type).		
12.02	Please identify the legal type of the partner organization(s) for this project.	Checkbox	This indicates the legal organizational structure of the partner.	Response options are: Federal Government	Not required for submission.	Add Project -> Activity -> Partner Information

Appendix 3: State Program Report Data Elements

		State Government	
		Local Government (excluding school	
		districts)	
		School District	
		Non-profit	
		Private Sector	
		Tribe/Native Hawaiian Organization	
		Partnership requires a formal	
		agreement where partner	
		contributes material resources	
		(materials/funds/staff). If there are	
		partners, fill out both partner	
		sections (area and legal type).	

13.0 Beneficiaries

13.01	Is the activity directed at the library workforce (includes volunteers and trustees)?	Yes/No
13.02	Is the activity for a targeted group or for the general population?	Radio button
13.03	Which best describes the geographic community of the targeted group?	Checkbox
13.04	Select one or more of the following activity target age groups.	Checkbox
13.05	If the activity is directed at those in one or more of the following economic situations, select one or more.	Checkbox
13.06	If the activity is directed at ethnic or minority populations, select one or more	Checkbox
13.07	Is the activity directed at families?	Yes/No
13.08	Is the activity directed at intergenerational groups (does not include families)?	Yes/No
13.09	Is the activity directed at immigrants/refugees?	Yes/No
13.10	Is the activity directed at those with disabilities?	Yes/No
13.11	Is the activity directed at those with limited functional literacy or informational skills?	Yes/No

13.12	Is the activity directed at groups that fall into a category not already captured?	Yes/No
13.13	Category Not Captured Description	Free text entry

No.	Data Element Name	Data Element Type	Data Element Definition	Data Element Notes	Requirement Notes	Data Element Location
13.01	Is the activity directed at the library workforce (includes volunteers and trustees)?	Yes/No	This indicates whether an activity targeted library staff.		Required for submission.	Add Project -> Activity -> Beneficiaries
13.02	Is the activity for a targeted group or for the general population?	Radio	This indicates whether an activity was directed at a specific group or community, or if the activity was designed for general public.	Response options are: Targeted Group General Population		Add Project -> Activity -> Beneficiaries
13.03	Which best describes the geographic community of the targeted group?	Checkbox	This indicates the geographic community of the target beneficiaries.	Response options are: Urban Suburban Rural	Required for submission if 13.02 is "Targeted Group."	Add Project -> Activity -> Beneficiaries
13.04	Select one or more of the following activity target age groups.	Checkbox	This indicates the age(s) of the target beneficiaries.	Response options are: All Ages 0-5 years 6-12 years 13-17 years 18-25 years 26-49 years 50-59 years 60-69 years 70+ years	Required for submission if 13.02 is "Targeted Group."	Add Project -> Activity -> Beneficiaries
13.05	If the activity is directed at those in one or more of the	Checkbox	This indicates the economic situation of the target	Response options are:		Add Project -> Activity ->

Appendix 3: State Program Report Data Elements

	following economic situations,		beneficiaries.	People who are living below the	Beneficiaries
	select one or more.			poverty line	
				Unemployed	
				Not applicable	
13.06	If the activity is directed at	Checkbox	This indicates whether an	Response options are:	Add Project ->
	ethnic or minority		activity targeted a specific		Activity ->
	populations, select one or		population	American Indian or Alaska Native	Beneficiaries
	more			Asian	
				Black or African American	
				Hispanic or Latino	
				Native Hawaiian or other Pacific	
				Islander	
				Not applicable	
13.07	Is the activity directed at	Yes/No	This indicates whether an		Add Project ->
	families?		activity was directed at		Activity ->
			families as a unit.		Beneficiaries
13.08	Is the activity directed at	Yes/No	This indicates whether an		Add Project ->
	intergenerational groups		activity was directed at		Activity ->
	(does not include families)?		individuals of different		Beneficiaries
			generations (not families)		
13.09	Is the activity directed at	Yes/No	This indicates whether an		Add Project ->
	immigrants/refugees?		activity was directed at		Activity ->
			immigrants or refugees.		Beneficiaries
13.10	Is the activity directed at	Yes/No	This indicates whether an		Add Project ->
	those with disabilities?		activity was directed at those		Activity ->
			with disabilities		Beneficiaries
13.11	Is the activity directed at	Yes/No	This indicates whether an		Add Project ->
	those with limited functional		activity was directed at those		Activity ->
	literacy or informational skills?		with limited functional literacy		Beneficiaries
			or informational skills		
13.12	Is the activity directed at	Yes/No	This indicates whether an		Add Project ->

	groups that fall into a category		activity was directed at a	Activity ->
	not already captured?		specific group not previously	Beneficiaries
			identified.	
13.13	Category Not Captured	Free text entry	This describes any other	Add Project ->
	Description		targeted group(s).	Activity ->
				Beneficiaries

IMLS State Program Reporting Requirements

14.0 Locale

14.0 1	Is the activity statewide?	Yes/No
14.0 2	Can you identify specific institutions?	Yes/No
14.0 3	Institution Types – Public Libraries	Numeric
14.0 4	Institution Types – Academic Libraries	Numeric
14.0 5	Institution Types - SLAA	Numeric
14.0 6	Institution Types - Consortia	Numeric
14.0 7	Institution Types - Special Libraries	Numeric
14.0 8	Institution Types – School Libraries	Numeric
14.0 9	Institution Types - Other	Numeric
14.1 0	Institutions - Name	Free text entry
14.1	Institutions - Address	Free text entry
14.1	Institutions - City	Free text entry
14.1 3	Institutions - State	Dropdown
14.1 4	Institutions – Zip	Free text entry

Appendix 3: State Program Report Data Elements

			Data Element Notes	Requirement	Data Element
				Notes	Location
he activity statewide?	Yes/No	This indicates whether the activity was directed at population(s) across the State.			Add Project -> Activity -> Locale
n you identify specific titutions?	Yes/No	This indicates whether individual institutions can be identified.	If "Yes", respond to elements 14.10 through 14.14; if "No", respond to elements 14.03 through 14.09		Add Project -> Activity -> Locale
titution Types - Public raries	Numeric	This indicates the number of Public Libraries involved in the activity.	For Instruction activities, this is the number of libraries that provided or benefitted from the program, presentation, or reference/consultation service. For Instruction – Other activities related to conference attendance, this is the number of libraries represented by library staff at conferences or meetings. For Content – Acquisition activities, this is the number of libraries that received equipment, materials, and/or services. For electronic resources, this is the number of libraries for which access has been acquired under a license/agreement.	Defaults to Zero (0)	Add Project -> Activity -> Locale
n ti	you identify specific tutions? tution Types – Public	you identify specific tutions? Yes/No tution Types – Public Numeric	activity was directed at population(s) across the State. you identify specific tutions? Yes/No This indicates whether individual institutions can be identified. tution Types - Public Arries Author Types - Public Public Libraries involved in the	activity was directed at population(s) across the State. Yes/No This indicates whether individual institutions can be identified. Numeric This indicates the number of Public Libraries involved in the activity. For Instruction - Other activities related to conference attendance, this is the number of libraries represented by library staff at conferences or meetings. For Content - Acquisition activities, this is the number of libraries that received equipment, materials, and/or services. For electronic resources, this is the number of libraries for which access has been acquired under a	activity was directed at population(s) across the State. Yes/No This indicates whether individual institutions can be identified. Numeric This indicates the number of Public Libraries involved in the activity. This indicates the number of Public Libraries involved in the activity. For Instruction activities, this is the number of libraries that provided or benefitted from the program, presentation, or reference/consultation service. For Instruction - Other activities related to conference attendance, this is the number of libraries represented by library staff at conferences or meetings. For Content - Acquisition activities, this is the number of libraries that received equipment, materials, and/or services. For electronic resources, this is the number of libraries for which access has been acquired under a license/agreement.

Appendix 3: State Program Report Data Elements

	this is the number of libraries that
	have developed information
	resources or tools or have digitized
	materials.
	For Content – Description activities,
	this is the number of libraries that
	carried out cataloging or metadata
	creation activities.
	5. 55.5.1. 35.171.155.
	For Content - Preservation
	activities, this is the number of
	libraries that carried out the
	conservation or preservation
	treatment.
	For Content – Lending activities, this
	is the number of libraries that
	circulated materials or provided the
	interlibrary loan service (not the
	number of libraries that received
	materials via interlibrary loan).
	For Planning/Evaluation activities,
	this is the number of libraries that
	carried out an
	assessment/evaluation or
	contracted a third-party evaluator
	to carry out an
	assessment/evaluation.

Appendix 3: State Program Report Data Elements

				For Procurement activities, this is the number of libraries that received equipment and materials.		
14.04	Institution Types – Academic Libraries	Numeric	This indicates the number of Academic Libraries involved in the activity.	See Notes for 14.03	Defaults to Zero (0)	Add Project -> Activity -> Locale
14.05	Institution Types - SLAA	Numeric	This indicates the number of State Library Administrative Agencies involved in the activity.	See Notes for 14.03	Defaults to Zero (0)	Add Project -> Activity -> Locale

14.06	Institution Types - Consortia	Numeric	This indicates the number of	See Notes for 14.03	Defaults to Zero	Add Project ->
			Consortia involved in the		(0)	Activity -> Locale
			activity.			
14.07	Institution Types – Special	Numeric	This indicates the number of	See Notes for 14.03	Defaults to Zero	Add Project ->
	Libraries		Special Libraries involved in		(0)	Activity -> Locale
			the activity.			
14.08	Institution Types - School	Numeric	This indicates the number of	See Notes for 14.03	Defaults to Zero	Add Project ->
	Libraries		School Libraries involved in		(0)	Activity -> Locale
			the activity.			
14.09	Institution Types - Other	Numeric	This indicates the number of	See Notes for 14.03	Defaults to Zero	
			Other institutions involved in		(0)	
			the activity.			
14.10	Institutions – Name	Free text entry	This should be the legal name			Add Project ->
			of each institution.			Activity -> Locale
14.11	Institutions - Address	Free text entry	This indicates the physical			Add Project ->
			address of the institution.			Activity -> Locale
14.12	Institutions – City	Free text entry	This indicates the city in which			Add Project ->
			the institution is located.			Activity -> Locale
14.13	Institutions – State	Dropdown	This indicates the State in			Add Project ->
			which the institution is			Activity -> Locale
			located.			
14.14	Institutions - Zip	Free text entry	This indicates the zip code of			Add Project ->
			the institution's address.			Activity -> Locale

15.0 Activity Outcomes

15.0	Total Survey Responses	Numeric
1		
15.0	SD (Strongly Disagree)	Numeric

Appendix 3: State Program Report Data Elements

2		
15.0	D (Disagree)	Numeric
3		
15.0	NA/ND (Neither Agree	Numeric
4	Nor Disagree)	
15.0	A (Agree)	Numeric
5		
15.0	SA (Strongly Agree)	Numeric
6		
15.0	NR (Non Response)	Numeric
7		

No.	Data Element Name	Data Element Type	Data Element Definition	Data Element Notes	Requirement Notes	Data Element Location
15.01	Total Survey Responses	Numeric	This is the total number of responses to the survey for the activity.		Required for submission for following "Activity – Mode – Beneficiary" combinations:	Add Project -> Activity -> Outcomes
					"Instruction – Program – Public" "Instruction – Program – Workforce" "Content – Acquisition/Creation – Workforce" "Planning & Evaluation – Workforce"	
15.02	SD (Strongly Disagree)	Numeric	This is the number of respondents that reported 'Strongly Disagree' to the statement.			Add Project -> Activity -> Outcomes
15.03	D (Disagree)	Numeric	This is the number of respondents that reported 'Disagree' to the statement.			Add Project -> Activity -> Outcomes
15.04	NA/ND (Neither Agree	Numeric	This is the number of respondents			Add Project ->

	Nor Disagree)		that reported 'Neither Agree nor		Activity ->
			Disagree' to the statement.		Outcomes
15.05	A (Agree)	Numeric	This is the number of respondents		Add Project ->
			that reported 'Agree' to the		Activity ->
			statement.		Outcomes
15.06	SA (Strongly Agree)	Numeric	This is the number of respondents		Add Project ->
			that reported 'Strongly Agree' to		Activity ->
			the statement.		Outcomes
15.07	NR (Non Response)	Numeric	This is the number of respondents		Add Project ->
			that did not answer the question		Activity ->
					Outcomes

16.0 Project Outcomes

16.01	List any important outcomes or findings not previously reported.	Free text entry
16.02	Please briefly describe the importance of these outcomes and findings for future program planning.	Free text entry
16.03	Explain one or two of the most significant lessons learned for others wanting to adopt any facets of this project.	Free text entry
16.04	Do you anticipate continuing this project after the current reporting period ends?	Yes/No
16.05	Do you anticipate any change in level of effort in managing this project? Explain:	Yes/No, Free text entry if Yes
16.06	Do you anticipate changing the types of activities and objectives addressed by the project? Explain:	Yes/No, Free text entry if Yes
16.07	Was an evaluation conducted for this project?	Yes/No
16.08	Was a final written evaluation report produced?	Yes/No
16.09	Can the final written evaluation report be shared publicly on the IMLS website?	Yes/No
16.10	Was the evaluation conducted by project staff (either SLAA or local library) or by a third-party evaluator? Select the primary individual responsible for conducting the evaluation.	Project Staff/Third-Party

16.11	What data collection tools were used for any report outcomes and outputs?	Administrative Records Review/Surveys/Direct
		Observation/Interviews/Focus Groups/Participant Observation/Other
16.12	Did you collect any media for the data?	Photos/Videos/Audio
16.13	What types of methods were used to analyze collected data?	Statistical Methods/Qualitative Methods
16.14	How were participants (or items) selected?	Randomly – We selected people (or items) arbitrarily./ Systematic Sample – We selected every nth person (or item)./ Targeted Sample – We selected based on a desired characteristic, e.g. age./ Census – We selected everyone (or every item)./ Word of mouth – We asked participants to tell their community/friends/family and encourage them to participate./Other
16.15	What type of research design did you use to compare the value for any reported output or outcome? (Select all that apply; for those that are selected, include a brief narrative description that summarizes reporting approach.)	No comparison for any reported output or outcome/ Comparison of a reported output or outcome to an assigned target value/ Pre-post comparison for a reported output or outcome/ Comparison for a reported output or outcome to another, non-randomly selected group not participating in project/ Comparison for a reported output or outcome to another, non-randomly selected group not participating in project

No.	Data Element	Data Element Type	Data Element Definition	Data Element Notes	Requirement	Data Element
	Name				Notes	Location
16.01	' '	Free text entry	This is a brief description of		Not required for	Add Project ->
	outcomes or findings not previously reported.		any findings or outcomes not reported elsewhere in the project report.		submission.	Project Outcomes
16.02	Please briefly describe the importance of these outcomes and findings for	Free text entry	This is a brief description of the importance of these findings.		Not required for submission.	Add Project -> Project Outcomes

Appendix 3: State Program Report Data Elements

	future program planning.					
16.03		Free text entry	This is a brief description of significant lessons learned.		Not required for submission.	Add Project -> Project Outcomes
16.04	Do you anticipate continuing this project after the current reporting period ends?	Yes/No	This indicates if the recipient or subrecipient anticipates providing support and/or resources to continue this project beyond the award period of performance.	System defaults to "No." A project's positive impact often continues to benefit the community after the IMLS or State funding has ended.	Not required for submission. If "No" user skips to 16.07. If "Yes" user answers 16.05 and 16.06.	Add Project -> Project Outcomes
16.05	Do you anticipate any change in level of effort in managing this project?	Yes/No and free text entry	This indicates if the recipient or subrecipient will increase or decrease its support and/or resources for this project	System defaults to "No."	Not required for submission. If "Yes" user is prompted to "Explain" in a free text entry.	Add Project -> Project Outcomes
16.06	Do you anticipate changing the types of activities and objectives	Yes/No and free text entry	This indicates if a continued project's intent, activity type(s), mode(s), format(s), beneficiary type(s), partner(s),	System defaults to "No."	Not required for submission. If "Yes" user is	Add Project -> Project Outcomes

Appendix 3: State Program Report Data Elements

	addressed by the project?		or locale(s) will change.		prompted to "Explain" in a free text entry.	
16.07	Was an evaluation conducted for this project?	Yes/No	This indicates if the recipient or subrecipient conducted an evaluation for the project.	System defaults to "No."	Not required for submission. If "Yes" user answers 16.08.	Add Project -> Project Outcomes
16.08	Was a final written evaluation report produced?	Yes/No	This indicates if the recipient or subrecipient produces a final written evaluation report.	System defaults to "No."	Not required for submission. If "Yes" user answers 16.09.	Add Project -> Project Outcomes
16.09	Can the final written evaluation report be shared publicly on the IMLS website?	Yes/No	This indicates if a written evaluation report is publicly shareable.	System defaults to "No."	Not required for submission. If "Yes" user answers 16.10, 16.11, 16.12, 16.13, 16.14 and 16.15.	Add Project -> Project Outcomes
16.10	Was the evaluation conducted by project staff (either SLAA or	Project Staff/Third-Party	This indicates whether the evaluation was conducted inhouse or by a third-party.		Not required for submission.	Add Project -> Project Outcomes

Appendix 3: State Program Report Data Elements

	local library) or by a third-party				
	evaluator? Select				
	the primary				
	individual				
	responsible for				
	conducting the				
	evaluation.				
16.11	What data	Administrative Records	This indicates the data	Not required for	Add Project ->
	collection tools	Review/Surveys/Direct	collection tools used to gather	submission.	Project Outcomes
	were used for	Observation/Interviews/Focus	evidence.		
	any report	Groups/Participant			
	outcomes and	Observation/Other			
_	outputs?				
16.12	Did you collect	Photos/Videos/Audio	This indicates if specific media	Not required for	Add Project ->
	any media for		were collected for the data.	submission.	Project Outcomes
1 (12	the data?				
16.13	What types of	Statistical	This indicates the analytical	Not required for	Add Project ->
	methods were	Methods/Qualitative	methods for the data.	submission.	Project Outcomes
	used to analyze collected data?	Methods			
16.14	How were	Randomly – We selected	This indicates the method of	Not required for	Add Project ->
10.14	participants (or	people (or items) arbitrarily./	participant (or item) selection.	submission.	Project Outcomes
	items) selected?	Systematic Sample – We	participant (or item) selection:	SUDITIISSIOTI.	Project Outcomes
	items/ selected.	selected every nth person (or			
		item)./ Targeted Sample - We			
		selected based on a desired			
		characteristic, e.g. age./			
		Census - We selected			
		everyone (or every item)./			
		Word of mouth – We asked			

		participants to tell their community/friends/family and encourage them to participate./Other			
16.15	What type of research design	No comparison for any reported output or outcome/	This indicates the type of research design.	Not required for submission.	Add Project -> Project Outcomes
	did you use to	Comparison of a reported	research design.	SUDITIISSIOTI.	Froject Outcomes
	compare the	output or outcome to an		If any types are	
	value for any	assigned target value/ Pre-		selected, user is	
	reported output	post comparison for a		prompted to add	
	or outcome?	reported output or outcome/		details in a free	
	(Select all that	Comparison for a reported		text entry.	
	apply; for those	output or outcome to			
	that are selected,	another, non-randomly			
	include a brief	selected group not			
	narrative	participating in project/			
	description that	Comparison for a reported			
	summarizes	output or outcome to			
	reporting	another, non-randomly			
	approach.)	selected group not			
		participating in project			
		Free text entry			

17.0 Exemplary

17.01	Exemplary	Yes/No
17.02	Exemplary Narrative	Free text entry

Appendix 3: State Program Report Data Elements

No.	Data Element Name	Data Element Type	Data Element Definition	Data Element Notes	Requirement Notes	Data Element Location
17.01	Exemplary	Checkbox	This indicates an exemplary project.	Check the box to indicate an exemplary project. If "Yes" selected, the SLAA considers this project to be worthy of imitation and/or having significant impact.	Not required for submission	Add Project -> Exemplary
17.02	Exemplary Narrative	Free text entry (up to 700 characters)	This is a brief description of the exemplary project's innovation, vision, impact on targeted audience, or service to a new population group.	Example: This project highlights the library's excellent track record in outreach projects to various underserved populations. The program was developed not only with staff expertise, but with substantial community input. The library built relationships with individuals, showed sensitivity to audience needs and followed up and changed plans where needed. It also focused on measuring outcomes for participants. Most libraries have a group of loyal users, however, many have not been engaged beyond traditional Friends activities. With limited resources, this library's staff created networks through established community groups to solicit input, gain feedback and inform community members about library resources and services. It's a model that others can replicate.	Required if "Yes" for 17.01 Exemplary. Not required for submission if 17.01 Exemplary is "No".	Add Project -> Exemplary

18.0 Project Tags

18.01 Project Tags Free text entry

18.01	Project Tags	Free text entry	These are optional text	Up to 3 project tags may be entered, each	Not required for	Add Project ->
			descriptors for the project, not	separated by a comma.	submission	Project Tags
			captured in other narrative			
			text fields.			

III. Administrative Project Data Element Sections

- 1. General Information
- 2. Budget Information

1.0 General Information

1.01	Select a fiscal year	Dropdown selection
1.02	Title	Free text entry
1.03	Abstract	Free text entry
1.04	Intent	Dropdown selection (default)
1.05	Grantee	Free text entry (default)
1.06	State Date	Calendar
1.07	End Date	Calendar

No.	Data Element Name	Data Element Type	Data Element Definition	Data Element Notes	Requirement Notes	Data Element Location
1.01	Select a fiscal year	Dropdown selection	This is the fiscal year associated with this administrative project	Make sure to select the appropriate fiscal year for the project being added or edited. Use the dropdown selection box to choose a successive year when adding a new Administrative Project. Note: Choosing a previous year's report will allow one to View the report but it will not be editable once approved by IMLS.	Required	Administrative Project
1.02	Title	Free text entry	This is the title of the project.	Avoid jargon and keep the title as short as possible while including	Required.	Administrative Project

Appendix 3: State Program Report Data Elements

1.03	Abstract	Free text entry	This is a brief description of the project's purpose and	salient information. Example: Administration of the LSTA Program Write for a general audience by avoiding jargon, acronyms, and	Required for submission.	Administrative Project
			activities. Ideally, it should stand on its own as a narrative summary of the project.	abbreviations. Also avoid highly technical project details, numerical lists of project goals, and bullets. If possible, state the "who, what, and why" of the project in the first sentence or two. High-level results can be included, but specific outcomes are more appropriate to section I.4 Outcomes. Ideal length is 90-160 words.	Submission.	Troject
1.04	Intent	Dropdown selection (default)		Pre-filled and locked with "Administer the LSTA Program"	Required for submission.	Administrative Project
1.05	Grantee	Free text entry.		Defaults to SLAA.	Required for submission.	Administrative Project
1.06	Start Date	Calendar	This is the start date of the project (month, day, year). It must fall within the two-year award period of performance.	For the FY21 grant award, a project's start date could be 4/1/2021	Required for submission.	Administrative Project
1.07	End Date	Calendar	This is the end date of the project (month, day year). It must fall within the two-year award period of performance.	For the FY21 grant award, a project's end date could be 9/30/2022.	Required for submission	Administrative Project

2.0 Budget Information

	1
Salaries/Wages/Benefits	Accounting
Salaries/Wages/Benefits Description	Free text entry
Consultant Fees	Accounting
Consultant Fees Description	Free text entry
Travel	Accounting
Travel Description	Free text entry
Supplies/Materials	Accounting
Supplies/Materials Description	Free text entry
Equipment	Accounting
Equipment Description	Free text entry
Services	Accounting
Services Description	Free text entry
Other Operational Expenses	Accounting
Other Operational Expenses Description	Free text entry
	Salaries/Wages/Benefits Description Consultant Fees Consultant Fees Description Travel Travel Description Supplies/Materials Supplies/Materials Description Equipment Equipment Description Services Services Description Other Operational Expenses Other Operational Expenses

No.	Data Element Name	Data Element Type	Data Element Definition	Data Element Notes	Requirement	Data Element
					Notes	Location
2.01	Salaries/Wages/Benefits	Accounting	This amount includes salaries,	Response options:	Required for	Administrative
			wages, and fringe benefits	LSTA: These are LSTA funds.	submission if	Project -> Budget
			paid to staff involved in the		LSTA or Match	Information
			management, oversight, and	MATCH-State: These are State funds	funds are	
			administration of the LSTA	(including in-kind contributions) that	allocable to this	
			program.	are counted toward the total match	budget category.	
				required for the grant award.	Provide amounts	
					in all applicable	
				MATCH-Other: These are local or	categories.	

Appendix 3: State Program Report Data Elements

2.02	Salaries/Wages/Benefits Description	Free text entry	This description includes position titles (but not names) and number of FTEs.	private funds (including in-kind contributions) that are counted toward the total match required for the grant award. SLAA may provide monetary amounts in one or more columns for all responses in the Budget section.	Required for submission if any amount in 2.01 is greater than 0.	Administrative Project -> Budget Information
2.03	Consultant Fees	Accounting	This amount includes all expenses related to acquiring the services of a consultant for the management, oversight and administration of the LSTA program.	Costs may include fees, travel, accommodation, and support services obtained directly by the consultant. Response options: LSTA: These are LSTA funds. MATCH-State: These are State funds (including in-kind contributions) that are counted toward the total match required for the grant award. MATCH-Other: These are local or private funds (including in-kind contributions) that are counted toward the total match required for the grant award.	Required for submission if LSTA or Match funds are allocable to this budget category. Provide amounts in all applicable categories.	Administrative Project -> Budget Information
2.04	Consultant Fees Description	Free text entry	This description includes the expertise of consultant along with actions/contributions to	Include consultant name.	Required for submission if 2.03 is greater	Administrative Project -> Budget Information

Appendix 3: State Program Report Data Elements

			project.		than 0.	
2.05	Travel	Accounting	This amount includes all airfare, ground transportation, accommodation, meals, etc. (see 2 C.F.R. § 200.474).	Reported expenses must be related to the management, oversight, and administration of the LSTA program. Note: For airfare, economy class must be used unless otherwise allowable by law (see 2 C.F.R. § 200.474). Response options: LSTA: These are LSTA funds. MATCH-State: These are State funds (including in-kind contributions) that are counted toward the total match required for the grant award. MATCH-Other: These are local or private funds (including in-kind contributions) that are counted toward the total match required for the grant award.	Required for submission if LSTA or Match funds are allocable to this budget category. Provide amounts in all applicable categories.	Administrative Project -> Budget Information
2.06	Travel Description	Free text entry	This description includes the number of travelers and the types of travel expenditures.		Required for submission if 2.05 is greater than 0.	Administrative Project -> Budget Information
2.07	Supplies/Materials	Accounting	This amount includes all costs for supplies and materials purchased to support the management, oversight, and administration of the LSTA	Classify as Supplies/Materials if the acquisition cost per unit is less than the lesser of the capitalization level established by the governmental unit for financial statement purposes, or	Required for submission if LSTA or Match funds are allocable to this	Administrative Project -> Budget Information

Appendix 3: State Program Report Data Elements

			program.	\$5,000. (See 2 C.F.R. § 200.1 (Supplies)). Response options: LSTA: These are LSTA funds. MATCH-State: These are State funds (including in-kind contributions) that are counted toward the total match required for the grant award. MATCH-Other: These are local or private funds (including in-kind contributions) that are counted toward the total match required for the grant award.	budget category. Provide amounts in all applicable categories.	
2.08	Supplies/Materials Description	Free text entry	This description includes the types and quantities of supplies/materials acquired.		Required for submission if 2.07 is greater than 0.	Administrative Project -> Budget Information
2.09	Equipment	Accounting	This amount includes all tangible personal property (including information technology systems) that support the management, oversight, and administration of the LSTA program.	Classify as Equipment if the acquisition has a useful life of more than one year and a per-unit acquisition cost which equals or exceeds the lesser of the capitalization level established by the non-Federal entity for financial statement purposes, or \$5,000. (See 2 C.F.R. § 200.1 (Equipment)).	Required for submission if LSTA or Match funds are allocable to this budget category. Provide amounts in all applicable categories.	Administrative Project -> Budget Information

Appendix 3: State Program Report Data Elements

				LSTA: These are LSTA funds. MATCH-State: These are State funds (including in-kind contributions) that are counted toward the total match required for the grant award. MATCH-Other: These are local or private funds (including in-kind contributions) that are counted toward the total match required for the grant award.		
2.10	Equipment Description	Free text entry	This description includes the types and quantities of equipment acquired.		Required for submission if 2.09 is greater than 0.	Administrative Project -> Budget Information
2.11	Services	Accounting	This amount includes the cost of oversight, management, or administrative activities undertaken by a contractor, (including a formal partner) that support the management, oversight, and administration of the LSTA program.	Response options: LSTA: These are LSTA funds. MATCH-State: These are State funds (including in-kind contributions) that are counted toward the total match required for the grant award. MATCH-Other: These are local or private funds (including in-kind contributions) that are counted toward the total match required for the grant award.	Required for submission if LSTA or Match funds are allocable to this budget category. Provide amounts in all applicable categories.	Administrative Project -> Budget Information
2.12	Services Description	Free text entry	This description includes the	Databases should be described here	Required for	Administrative

Appendix 3: State Program Report Data Elements

			services provided.	and names of contractors included.	submission if 2.11 is greater than 0.	Project -> Budget Information
2.13	Other Operational Expenses	Accounting	This amount includes any allowable indirect costs.	Response options: LSTA: These are LSTA funds. MATCH-State: These are State funds (including in-kind contributions) that are counted toward the total match required for the IMLS grant award. MATCH-Other: These are local or private funds (including in-kind contributions) that are counted toward the total match required for the IMLS grant award.		Administrative Project -> Budget Information
2.14	Other Operational Expenses Description	Free text entry	This description includes allowable indirect costs incurred by the grantee.		Required for submission if 2.13 is greater than 0.	Administrative Project -> Budget Information

IV. Financial Status Report Data Element Sections

- 1. Interim Financial Report
- 2. Final Financial Report

1.0 Interim Financial Report

1.01	Federal Agency and Organizational Element to Which Report is Submitted	Fixed
1.02	Federal Grant or Other Identifying Number Assigned By Federal Agency	Free text entry
1.03	Recipient Organization	Fixed text
1.04	UEI	Fixed text
1.05	EIN	Fixed text
1.06	Recipient Account Number or Identifying Number	Free text entry
1.07	Report Type	Radio
1.08	Basis of Accounting	Radio
1.09	Project/Grant Period From	Calendar
1.10	Project/Grant Period To	Calendar
1.11	Reporting Period End Date	Calendar
1.12	Cash Receipts	Accounting
1.13	Cash Disbursements	Accounting
1.14	Cash on Hand	Accounting
1.15	Total Federal Funds Authorized	Accounting
1.16	Federal share of expenditures	Accounting
1.17	Federal share of unliquidated obligations	Accounting
1.18	Total Federal share	Accounting
1.19	Unobligated balance of Federal funds	Accounting
1.20	Total recipient share required	Accounting

Appendix 3: State Program Report Data Elements

1.21	Recipient share of expenditures	Accounting
1.22	Remaining recipient share to be provided	Accounting
1.23	Total Federal program income earned	Accounting
1.24	Program income expended in accordance with the deduction alternative	Accounting
1.25	Program income expended in accordance with the addition alternative	Accounting
1.26	Unexpended program income	Accounting
1.27	Indirect Expense Type	Free text entry
1.28	Indirect Expense Rate	Percentage
1.29	Indirect Expense Period From	Calendar
1.30	Indirect Expense Period To	Calendar
1.31	Base	Accounting
1.32	Amount Charged	Accounting
1.33	Federal Share	Accounting
1.34	Totals	Accounting
1.35	Remarks	Free text entry
1.36	Name and Title of Authorized Certifying Official	Fixed text
1.37	Signature of Authorized Certifying Official	Fixed text
1.38	Telephone	Fixed text
1.39	Email Address	Fixed Text
1.40	Date Report Submitted	Fixed Text

No.	Data Element Name	Data Element Type	Data Element Definition	Data Element Notes	Requirement Notes	Data Element Location
1.01	Federal Agency and Organizational Element to Which Report is Submitted	Fixed	This is the Institute of Museum and Library Services.	System generated.	Required for submission.	Financial Status Report -> Interim
1.02	Federal Grant or Other Identifying Number Assigned	Free text entry	This is the thirteen-digit Federal Award Identification	Number found on the Official Award Notification	Required for submission.	Financial Status Report -> Interim

Appendix 3: State Program Report Data Elements

	By Federal Agency		Number (FAIN) assigned by IMLS.			
1.03	Recipient Organization	Fixed text		System supplied from State Information.		Financial Status Report -> Interim
1.04	UEI	Fixed text	This is the recipient organization's unique identifier, the Unique Entity Identifier (UEI).	System supplied from State Information.	Required for submission.	Financial Status Report -> Interim
1.05	EIN	Fixed text	This is the recipient organization's Employer Identification Number (EIN).	System supplied from State Information.	Required for submission.	Financial Status Report -> Interim
1.06	Recipient Account Number or Identifying Number	Free text entry	This is the account number or any other identifying number assigned by the recipient to the award. This number is for the recipient's use only and is not required by the Federal agency.		Not required for submission.	Financial Status Report -> Interim
1.07	Report Type	Radio	This indicates the type of report by its period of submission.	System default: "Annual"	Required for submission.	Financial Status Report -> Interim
1.08	Basis of Accounting	Radio	This indicates the accounting method used for tracking revenue and expenses.	Response Options are: Cash Accrual	Required for submission.	Financial Status Report -> Interim
1.09	Project/Grant Period From	Calendar	This is the beginning date for the award period of performance.	System default: October 1 of the first year of the award.	Required for submission.	Financial Status Report -> Interim
1.10	Project/Grant Period To	Calendar	This is the ending date for the award period of performance.	System default: September 30 of the second year of the award.	Required for submission.	Financial Status Report -> Interim
1.11	Reporting Period End Date	Calendar	This is the ending date for the	System default: September 30	Required for	Financial Status

Appendix 3: State Program Report Data Elements

			reporting period.	of the first year of the award.	submission.	Report -> Interim
1.12	Cash Receipts	Accounting	This is the cumulative amount		Required for	Financial Status
			of actual cash received from		submission.	Report -> Interim
			the Federal agency as of			
			the reporting period end date			
1.13	Cash Disbursements	Accounting	This is the cumulative amount	Number should match "Federal	Required for	Financial Status
			of Federal fund disbursements	share of expenditures"	submission.	Report -> Interim
			by the grantee (such as			
			cash or checks) as of the			
			reporting period end date.			
			Disbursements are the sum of			
			actual cash disbursements (of			
			Federally authorized funds) for			
			direct charges for			
			goods and services, the			
			amount of indirect expenses			
			charged to the award, and the			
			amount of cash advances and			
			payments (of Federally			
			authorized funds) made to			
			subrecipients and contractors.			
1.14	Cash on Hand	Accounting	This is 1.11 minus 1.12.	System calculation.	Required for	Financial Status
1.14	Cash on Fland	Accounting	11113 13 1.11 11111113 1.12.	System calculation.	submission.	Report -> Interim
1.15	Total Federal Funds	Accounting	This is the amount of the	System generated.	Required for	Financial Status
	Authorized		SLAA's grant award.		submission.	Report -> Interim
1.16	Federal share of expenditures	Accounting	For reports prepared on a cash	Number should match "Cash	Required for	Financial Status
			basis, expenditures are the	Disbursements"	submission.	Report -> Interim
			sum of cash disbursements for			
			direct charges for property			
			and services; the amount of			

Appendix 3: State Program Report Data Elements

					1
			indirect expense charged; and		
			the amount of cash advance		
			payments and payments made		
			to subrecipients. For reports		
			prepared on an accrual basis,		
			expenditures are the sum of		
			cash disbursements for direct		
			charges for property and		
			services; the amount of		
			indirect expense incurred; and		
			the net increase or decrease in		
			the amounts owed by the		
			recipient for (1) goods and		
			other property received; (2)		
			services performed by		
			employees, contractors,		
			subrecipients, and other		
			payees; and (3) programs for		
			which no current services or		
			performance are required. Do		
			not include program income		
			expended in accordance with		
			the deduction alternative,		
			rebates, refunds, or other		
			credits.		
1.17	Federal share of unliquidated	Accounting	Unliquidated obligations on a	 Not required for	Financial Status
	obligations		cash basis are obligations of	submission.	Report -> Interim
			Federally authorized funds		
			which are incurred, but not		
			yet paid as of the end of the		
			reporting period. On		

Appendix 3: State Program Report Data Elements

		+	-1	1		,
			an accrual basis, they are			
			obligations of Federally			
			authorized funds which have			
			been incurred, but for which			
			an expenditure has not yet			
			been recorded, as of the end			
			of the reporting period. Enter			
			the amount of unliquidated			
			obligations of Federally			
			authorized funds. Those			
			obligations include direct and			
			indirect expenses incurred			
			but not yet paid or charged to			
			the award, including amounts			
			due to subrecipients and			
			contractors.			
1.18	Total Federal share	Accounting	The sum of 1.17 and 1.18.	System calculation	Required for	Financial Status
					submission.	Report -> Interim
1.19	Unobligated balance of	Accounting	This is the amount of 1.15	System calculation	Required for	Financial Status
	Federal funds		minus 1.18.		submission.	Report -> Interim
1.20	Total recipient share required	Accounting	This is the minimum match	System calculation.	Required for	Financial Status
			required for the grant award.		submission.	Report -> Interim
1.21	Recipient share of	Accounting	This is the recipient share of		Required for	Financial Status
	expenditures		actual cash disbursements or		submission.	Report -> Interim
			outlays (less any rebates,			
			refunds, or other credits)			
			including payments to			
			subrecipients and contractors.			
			This amount may include the			
			value of allowable third party			
			in-kind contributions and			

Appendix 3: State Program Report Data Elements

			recipient share of program income used to finance the non-Federal share of the project or program.			
1.22	Remaining recipient share to be provided	Accounting	This is the amount of 1.20 minus 1.21.	System calculation.	Required for submission.	Financial Status Report -> Interim
1.23	Total Federal program income earned	Accounting	This is the amount of the Federal share of program income earned. Do not report any program income here that is being allocated as part of the recipient's cost sharing amount included in 1.21.		Not required for submission.	Financial Status Report -> Interim
1.24	Program income expended in accordance with the deduction alternative	Accounting	This is the amount of program income that was used to reduce the Federal share of the total project costs.		Not required for submission.	Financial Status Report -> Interim
1.25	Program income expended in accordance with the addition alternative	Accounting	This is the amount of program income that was added to funds committed to the total project costs and expended to further eligible project or program activities		Not required for submission.	Financial Status Report -> Interim
1.26	Unexpended program income	Accounting	This amount equals the program income that has been earned but not expended, as of the reporting period end date.	System calculation	Not required for submission.	Financial Status Report -> Interim
1.27	Indirect Expense Type	Free text entry	State whether indirect cost rate(s) is Provisional, Predetermined, Final, or	Should be left blank.	Not required for submission.	Financial Status Report -> Interim

Appendix 3: State Program Report Data Elements

			Fixed.			
1.28	Indirect Expense Rate	Percentage	This is the indirect cost rate(s)	Should be left blank.	Not required for	Financial Status
			in effect during the reporting		submission.	Report -> Interim
			period			
1.29	Indirect Expense Period From	Calendar	This is the beginning effective	Should be left blank.	Not required for	Financial Status
			date for the rate(s)		submission.	Report -> Interim
1.30	Indirect Expense Period To	Calendar	This is the ending effective	Should be left blank.	Not required for	Financial Status
			dates for the rate(s)		submission.	Report -> Interim
1.31	Base	Accounting	This is the amount of the base	Should be left blank.	Not required for	Financial Status
			against which the rate(s) was		submission.	Report -> Interim
			applied.			
1.32	Amount Charged	Accounting	This is the amount of indirect	Should be left blank.	Not required for	Financial Status
			costs charged during the time		submission.	Report -> Interim
			period specified.			
1.33	Federal Share	Accounting	This is the Federal share of the	Should be left blank.	Not required for	Financial Status
			amount in 1.32.		submission.	Report -> Interim
1.34	Totals	Accounting		Should be left blank.	Not required for	Financial Status
					submission.	Report -> Interim
1.35	Remarks	Free text entry	Enter any explanations or		Not required for	Financial Status
			additional information		submission.	Report -> Interim
			required by the Federal			
			sponsoring agency including			
			excess cash as stated in 1.14.			
1.36	Name and Title of Authorized	Fixed text		System supplied from State	Required for	Financial Status
	Certifying Official			Information.	submission.	Report -> Interim
1.37	Signature of Authorized	Fixed text	This is the digital signature of	System supplied.	Required for	Financial Status
	Certifying Official		the authorized certifying		submission.	Report -> Interim
			official.			
1.38	Telephone	Fixed text		System supplied from State	Required for	Financial Status
				Information.	submission.	Report -> Interim

1.39	Email Address	Fixed Text		System supplied from State	Required for	Financial Status
				Information.	submission.	Report -> Interim
1.40	Date Report Submitted	Fixed Text	This is the date of certification	System supplied.	Required for	Financial Status
			by the authorized certifying		submission.	Report -> Interim
			official.			

IMLS State Program Reporting Requirements

2.0 Final Financial Report

2.01 Federal Grant or Other Identifying Number Assigned By Federal Agency 2.02 Total Federal Funds Authorized for This Funding Period 2.03 Recipient Account Number or Identifying Number 2.04 Report Basis 2.05 Funding Grant Period of Performance – Start Date 2.06 Funding Grant Period of Performance – End Date 2.07 Period Covered by this Report – Start Date 2.08 Period Covered by this Report – End Date 2.09 Total SLAA funds expended to meet the purposes of LSTA, including the Five-Year-Plan (MOE) 2.10 Minimum MOE Required 2.11 SLAA funds expended specifically on the Five-Year-Plan 2.12 All local or private funds expended on the Five-Year Plan 2.13 Total Match 2.14 Minimum Match Required 2.15 All other recipient outlays not previously reported 2.16 Total unliquidated obligations (expected to clear by Dec. 30 or later IMLS-Accounting 2.17 Unobligated balance of Federal funds (these funds to be deobligated) 3 Accounting 3 Accounting 3 Accounting 3 Instantantantantantantantantantantantantant			
2.03 Recipient Account Number or Identifying Number 2.04 Report Basis 2.05 Funding Grant Period of Performance – Start Date 2.06 Funding Grant Period of Performance – End Date 2.07 Period Covered by this Report – Start Date 2.08 Period Covered by this Report – End Date 2.09 Total SLAA funds expended to meet the purposes of LSTA, including the Five-Year-Plan (MOE) 2.10 Minimum MOE Required 2.11 SLAA funds expended specifically on the Five-Year-Plan 2.12 All local or private funds expended on the Five-Year Plan 2.13 Total Match 2.14 Minimum Match Required 2.15 All other recipient outlays not previously reported 2.16 Total unliquidated obligations (expected to clear by Dec. 30 or later IMLS-Accounting 2.17 Unobligated balance of Federal funds (these funds to be deobligated) 2.18 Federal share of net outlays Accounting	2.01	Federal Grant or Other Identifying Number Assigned By Federal Agency	Free text entry
2.04 Report Basis 2.05 Funding Grant Period of Performance – Start Date 2.06 Funding Grant Period of Performance – End Date 2.07 Period Covered by this Report – Start Date 2.08 Period Covered by this Report – End Date 2.09 Total SLAA funds expended to meet the purposes of LSTA, including the Five-Year-Plan (MOE) 2.10 Minimum MOE Required 2.11 SLAA funds expended specifically on the Five-Year-Plan 2.12 All local or private funds expended on the Five-Year Plan 2.13 Total Match 2.14 Minimum Match Required 2.15 All other recipient outlays not previously reported 2.16 Total unliquidated obligations (expected to clear by Dec. 30 or later IMLS-Accounting 2.18 Federal share of net outlays Accounting Accounting Accounting Accounting	2.02	Total Federal Funds Authorized for This Funding Period	Accounting
2.05 Funding Grant Period of Performance - Start Date 2.06 Funding Grant Period of Performance - End Date 2.07 Period Covered by this Report - Start Date 2.08 Period Covered by this Report - End Date 2.09 Total SLAA funds expended to meet the purposes of LSTA, including the Five-Year-Plan (MOE) 2.10 Minimum MOE Required 2.11 SLAA funds expended specifically on the Five-Year-Plan 2.12 All local or private funds expended on the Five-Year Plan 2.13 Total Match 2.14 Minimum Match Required 2.15 All other recipient outlays not previously reported 2.16 Total unliquidated obligations (expected to clear by Dec. 30 or later IMLS-Accounting 2.17 Unobligated balance of Federal funds (these funds to be deobligated) 2.18 Federal share of net outlays 3 Accounting 4 Calendar Accounting	2.03	Recipient Account Number or Identifying Number	Free text entry
2.06 Funding Grant Period of Performance - End Date 2.07 Period Covered by this Report - Start Date 2.08 Period Covered by this Report - End Date 2.09 Total SLAA funds expended to meet the purposes of LSTA, including the Five-Year-Plan (MOE) 2.10 Minimum MOE Required 2.11 SLAA funds expended specifically on the Five-Year-Plan 2.12 All local or private funds expended on the Five-Year Plan 2.13 Total Match 2.14 Minimum Match Required 2.15 All other recipient outlays not previously reported 2.16 Total unliquidated obligations (expected to clear by Dec. 30 or later IMLS-Accounting 2.17 Unobligated balance of Federal funds (these funds to be deobligated) 2.18 Federal share of net outlays Accounting Accounting Accounting Accounting Accounting	2.04	Report Basis	Radio
2.07 Period Covered by this Report - Start Date 2.08 Period Covered by this Report - End Date 2.09 Total SLAA funds expended to meet the purposes of LSTA, including the Five-Year-Plan (MOE) 2.10 Minimum MOE Required 2.11 SLAA funds expended specifically on the Five-Year-Plan 2.12 All local or private funds expended on the Five-Year Plan 2.13 Total Match 2.14 Minimum Match Required 2.15 All other recipient outlays not previously reported 2.16 Total unliquidated obligations (expected to clear by Dec. 30 or later IMLS-Accounting 2.17 Unobligated balance of Federal funds (these funds to be deobligated) 2.18 Federal share of net outlays Accounting Accounting Accounting Accounting Accounting Accounting Accounting Accounting Accounting	2.05	Funding Grant Period of Performance – Start Date	Calendar
2.08 Period Covered by this Report - End Date 2.09 Total SLAA funds expended to meet the purposes of LSTA, including the Five-Year-Plan (MOE) 2.10 Minimum MOE Required 2.11 SLAA funds expended specifically on the Five-Year-Plan 2.12 All local or private funds expended on the Five-Year Plan 2.13 Total Match 2.14 Minimum Match Required 2.15 All other recipient outlays not previously reported 2.16 Total unliquidated obligations (expected to clear by Dec. 30 or later IMLS-Accounting 2.17 Unobligated balance of Federal funds (these funds to be deobligated) 2.18 Federal share of net outlays Accounting Accounting Accounting Accounting	2.06	Funding Grant Period of Performance – End Date	Calendar
2.09 Total SLAA funds expended to meet the purposes of LSTA, including the Five-Year-Plan (MOE) 2.10 Minimum MOE Required 2.11 SLAA funds expended specifically on the Five-Year-Plan 2.12 All local or private funds expended on the Five-Year Plan 2.13 Total Match 2.14 Minimum Match Required 2.15 All other recipient outlays not previously reported 2.16 Total unliquidated obligations (expected to clear by Dec. 30 or later IMLS-Accounting 2.17 Unobligated balance of Federal funds (these funds to be deobligated) 2.18 Federal share of net outlays Accounting	2.07	Period Covered by this Report - Start Date	Calendar
Year-Plan (MOE) 2.10 Minimum MOE Required Accounting 2.11 SLAA funds expended specifically on the Five-Year-Plan Accounting 2.12 All local or private funds expended on the Five-Year Plan Accounting 2.13 Total Match Accounting 2.14 Minimum Match Required Accounting 2.15 All other recipient outlays not previously reported Accounting 2.16 Total unliquidated obligations (expected to clear by Dec. 30 or later IMLS-Accounting 2.17 Unobligated balance of Federal funds (these funds to be deobligated) Accounting 2.18 Federal share of net outlays Accounting	2.08	Period Covered by this Report - End Date	Calendar
2.11 SLAA funds expended specifically on the Five-Year-Plan Accounting 2.12 All local or private funds expended on the Five-Year Plan Accounting 2.13 Total Match Accounting 2.14 Minimum Match Required Accounting 2.15 All other recipient outlays not previously reported Accounting 2.16 Total unliquidated obligations (expected to clear by Dec. 30 or later IMLS-Accounting 2.17 Unobligated balance of Federal funds (these funds to be deobligated) Accounting 2.18 Federal share of net outlays Accounting	2.09		Accounting
2.12All local or private funds expended on the Five-Year PlanAccounting2.13Total MatchAccounting2.14Minimum Match RequiredAccounting2.15All other recipient outlays not previously reportedAccounting2.16Total unliquidated obligations (expected to clear by Dec. 30 or later IMLS-Accounting2.17Unobligated balance of Federal funds (these funds to be deobligated)Accounting2.18Federal share of net outlaysAccounting	2.10	Minimum MOE Required	Accounting
2.13 Total Match Accounting 2.14 Minimum Match Required Accounting 2.15 All other recipient outlays not previously reported Accounting 2.16 Total unliquidated obligations (expected to clear by Dec. 30 or later IMLS-Accounting 2.17 Unobligated balance of Federal funds (these funds to be deobligated) Accounting 2.18 Federal share of net outlays Accounting	2.11	SLAA funds expended specifically on the Five-Year-Plan	Accounting
2.14 Minimum Match Required Accounting 2.15 All other recipient outlays not previously reported Accounting 2.16 Total unliquidated obligations (expected to clear by Dec. 30 or later IMLS-Accounting 2.17 Unobligated balance of Federal funds (these funds to be deobligated) Accounting 2.18 Federal share of net outlays Accounting	2.12	All local or private funds expended on the Five-Year Plan	Accounting
2.15 All other recipient outlays not previously reported Accounting 2.16 Total unliquidated obligations (expected to clear by Dec. 30 or later IMLS-Accounting 2.17 Unobligated balance of Federal funds (these funds to be deobligated) Accounting 2.18 Federal share of net outlays Accounting	2.13	Total Match	Accounting
2.16 Total unliquidated obligations (expected to clear by Dec. 30 or later IMLS- 2.17 Unobligated balance of Federal funds (these funds to be deobligated) 2.18 Federal share of net outlays Accounting	2.14	Minimum Match Required	Accounting
2.17 Unobligated balance of Federal funds (these funds to be deobligated) 2.18 Federal share of net outlays Accounting	2.15	All other recipient outlays not previously reported	Accounting
2.18 Federal share of net outlays Accounting	2.16	Total unliquidated obligations (expected to clear by Dec. 30 or later IMLS-	Accounting
·	2.17	Unobligated balance of Federal funds (these funds to be deobligated)	Accounting
2.10 LSTA Administration Costs - Allowed	2.18	Federal share of net outlays	Accounting
2.17 LSTA Administration Costs - Allowed Accounting	2.19	LSTA Administration Costs - Allowed	Accounting
2.20 LSTA Administration Costs – Actual Accounting	2.20	LSTA Administration Costs - Actual	Accounting
2.21 LSTA Administration Costs - Difference Accounting	2.21	LSTA Administration Costs - Difference	Accounting
2.22 IMLS-approved date unliquidated obligations are expected to clear Calendar	2.22	IMLS-approved date unliquidated obligations are expected to clear	Calendar

2.23	Name of Authorized Certifying Official	Fixed Text
2.24	Title of Authorized Certifying Official	Fixed Text
2.25	Signature of Authorized Certifying Official	Fixed Text
2.26	Phone Number of Authorized Certifying Official	Fixed Text
2.27	Email of Authorized Certifying Official	Fixed Text
2.28	Report Status	Fixed Text
2.29	Date Report Certified	Calendar
2.30	Agency UEI	Fixed Text
2.31	Agency EIN	Fixed Text
2.32	Agency Name	Fixed Text

No.	Data Element Name	Data Element Type	Data Element Definition	Data Element Notes	Requirement Notes	Data Element Location
2.01	Federal Grant or Other Identifying Number Assigned By Federal Agency	Free text entry	This is the thirteen-digit Federal Award Identification Number (FAIN) assigned by IMLS.	Number found on the Official Award Notification	Required for submission.	Financial Status Report -> Final
2.02	Total Federal Funds Authorized for This Funding Period	Accounting	This is the amount of the SLAA's grant award.	System supplied.	Required for submission.	Financial Status Report -> Final
2.03	Recipient Account Number or Identifying Number	Free text entry	This is the account number or any other identifying number assigned by the recipient to the award. This number is for the recipient's use only and is not required by the Federal agency.			Financial Status Report -> Final

Appendix 3: State Program Report Data Elements

2.04	Report Basis	Radio	This indicates the accounting	Response Options are:	Required for	Financial Status
			method used for tracking	Cash	submission.	Report -> Final
			revenue and expenses.	Accrual		
2.05	Funding Grant Period of	Calendar	This is the start date for the	System default: October 1 of the	Required for	Financial Status
	Performance - Start Date		award period of performance.	first year of the award.	submission.	Report -> Final
2.06	Funding Grant Period of	Calendar	This is the end date for the	System default: September 30 of	Required for	Financial Status
	Performance – End Date		award period of performance.	the second year of the award.	submission.	Report -> Final
2.07	Period Covered by this Report	Calendar	This is the start date for the	System default: October 1 of the	Required for	Financial Status
	- Start Date		award period of performance.	first year of the award.	submission.	Report -> Final
2.08	Period Covered by this Report	Calendar	This is the end date for the	System default: September 30 of	Required for	Financial Status
	- End Date		award period of performance.	the second year of the award.	submission.	Report -> Final
2.09	Total SLAA funds expended to	Accounting	This is the total State funds	Defaults to 0.	Required for	Financial Status
	meet the purposes of LSTA,		appropriated to and expended		submission.	Report -> Final
	including the Five-Year-Plan		by the SLAA to support the			
	(MOE)		purposes of LSTA, including			
			SLAA funds to support the			
			Five-Year Plan. These funds			
			must be in the SLAA's Budget.			
2.10	Minimum MOE Required	Accounting	This is the average MOE	System calculation.		Financial Status
			reported for the three fiscal			Report -> Final
			years prior to the current fiscal			
			year.			
2.11	MATCH-State funds expended	Accounting	These are the State funds that	System supplied from the sum of	Required for	Financial Status
	specifically on the Five-Year		the SLAA expended to	all MATCH-State funds obligated	submission.	Report -> Final
	Plan		specifically support the State's	for Projects including the		
			current Five-Year Plan.	Administrative Project.		
2.12	MATCH-Other funds expended	Accounting	These are funds that local	System supplied from the sum of	Required for	Financial Status
	specifically on the Five-Year		governments, corporations,	all MATCH-Other funds obligated	submission.	Report -> Final
	Plan		and foundations expended to	for Projects including the		
			specifically support the State's	Administrative Project.		
			current Five-Year Plan.			

Appendix 3: State Program Report Data Elements

2.13	Total Match	Accounting	This is the sum of 2.11 and	System calculation. If you are a		Financial Status
			2.12.	Territory, must be at least \$.01		Report -> Final
				for report to successfully		
				validate.		
2.14	Minimum Match Required	Accounting	This is the minimum match	System calculation.	Required for	Financial Status
			required for the grant award.		submission.	Report -> Final
2.15	All other recipient outlays not	Accounting	These are other funds not	Defaults to 0.	Required for	Financial Status
	previously reported		reported in 2.11 and 2.12.		submission.	Report -> Final
2.16	Total unliquidated obligations	Accounting	This is the amount that was	Defaults to 0.	Required for	Financial Status
	(expected to clear by Dec. 30		obligated by Sep. 30 and will		submission.	Report -> Final
	or later IMLS-approved date)		have been liquidated by Dec.			
			30 or later IMLS approved			
			date.			
2.17	Unobligated balance of	Accounting	These are funds that were not	System calculation.		Financial Status
	Federal funds (these funds to		obligated before Sep. 30.			Report -> Final
	be de-obligated)		These are funds that were not			
			spent and will have to be			
			returned to IMLS if drawn			
			down, or will not be requested			
- 10			from IMLS.		- 1.16	
2.18	Federal share of net outlays	Accounting	This is the grant award	System supplied from the sum of	Required for	Financial Status
			amount minus the amount	all LSTA funds obligated for	submission.	Report -> Final
			recorded in 2.16.	Projects including the		
0.40	LCTA A L · · · · · · · ·	A (*	TI:: 40/ CII	Administrative Project.		F: '16' !
2.19	LSTA Administrative Costs -	Accounting	This is 4% of the grant award	System calculation.		Financial Status
	Allowed		that may be expended on			Report -> Final
			administrative costs. (See 20			
2.20	LCTA Advainintus Conta	A	U.S.C. 9132).	Contains assessible different the control	Demoined fee	Figure 1 Chates
2.20	LSTA Administrative Costs -	Accounting	This is the amount expended	System supplied from the sum of	Required for	Financial Status
	Actual		on administrative costs. (See	all LSTA funds reported in the	submission.	Report -> Final
			20 U.S.C. 9132).	Administrative Project.		

Appendix 3: State Program Report Data Elements

2.21	LSTA Administrative Costs – Difference	Accounting	This is 2.19 minus 2.20.	System calculation.	Required for submission.	Financial Status Report -> Final
2.22	IMLS-approved date unliquidated obligations are expected to clear	Calendar	This is the agreed upon date for liquidation of those funds reported in 2.16.		Not required for submission.	Financial Status Report -> Final
2.23	Name of Authorized Certifying Official	Fixed text	This is the name of the authorized certifying official	System supplied from State Information.	Required for submission.	Financial Status Report -> Final
2.24	Title of Authorized Certifying Official	Fixed Text	This is the title of authorized certifying official.	System supplied from State Information.	Required for submission.	Financial Status Report -> Final
2.25	Signature of Authorized Certifying Official	Fixed Text	This is the digital signature of the authorized certifying official.	System supplied.	Required for submission.	Financial Status Report -> Final
2.26	Phone Number of Authorized Certifying Official	Fixed text	This is the phone number of authorized certifying official.	System supplied from State Information.	Required for submission.	Financial Status Report -> Final
2.27	Email of Authorized Certifying Official	Fixed text	This is the email address of authorized certifying official.	System supplied from State Information.	Required for submission.	Financial Status Report -> Final
2.28	Report Status	Fixed Text	This is the system created designation of report status. Available options are draft, certified, and approved.	System supplied.	Required for submission.	Financial Status Report -> Final
2.29	Date Report Certified	Calendar	This is the date of certification by the authorized certifying official.	System supplied.	Required for submission.	Financial Status Report -> Final
2.30	Agency <mark>UEI</mark>	Fixed Text	This is the recipient organization's unique identifier, the Unique Entity Identifier (UEI).	System supplied from State Information.	Required for submission.	Financial Status Report -> Final
2.32	Agency EIN	Fixed Text	This is the Employer Identification Number (EIN),	System supplied from State Information.	Required for submission.	Financial Status Report -> Final

			also known as a Federal Tax Identification Number, and is used to identify a business entity. It is issued by the IRS.			
2.33	Agency Name	Fixed Text	This is the name of Agency for	System supplied from State	Required for	Financial Status
			which the Authorizing	Information.	submission.	Report -> Final
			Certifying Official works.			

V. Subaward Information Data Elements Section

1. General Information

1.0 General Information

1.01	Select a fiscal year	Dropdown selection
1.02	Number of subaward applications	Numeric
1.03	Number of subawards funded	Numeric
1.04	Number of applicants	Numeric
1.05	Number of applicants receiving subawards	Numeric
1.06	Total amount of subaward funds requested	Numeric
1.07	Total amount of subaward funds awarded	Numeric

Appendix 3: State Program Report Data Elements

No.	Data Element Name	Data Element Type	Data Element Definition	Data Element Notes	Requirement Notes	Data Element Location
1.01	Select a fiscal year	Dropdown selection	This is the federal fiscal year associated with the two-year award for the reported information.			Account Management -> Fiscal Year Info
1.02	Number of subaward applications	Numeric	This is the total number of subaward applications submitted to the SLAA.	Defaults to 0.	Required for submission.	Account Management -> Fiscal Year Info
1.03	Number of subaward funded	Numeric	This is the total number of subaward applications funded.	Defaults to 0.	Required for submission.	Account Management -> Fiscal Year Info
1.04	Number of applicants	Numeric	This is the number of institutions that applied for subaward funds.	Defaults to 0.	Required for submission.	Account Management -> Fiscal Year Info
1.05	Number of applicants receiving subawards	Numeric	This is the number of institutions that received subaward funds.	Defaults to 0.	Required for submission.	Account Management -> Fiscal Year Info
1.06	Total amount of subaward funds requested	Numeric	This is the total amount of subaward funds requested by all applicants.	Defaults to 0.		Account Management -> Fiscal Year Info
1.07	Total amount of subaward funds awarded	Numeric	This is the total amount of funds awarded in subawards.	Defaults to 0.	Required for submission.	Account Management -> Fiscal Year Info

IMLS State Program Reporting Requirements

VI. Manage Subrecipients Data Element Section

1. Subrecipient Information

1.0 Subrecipient Information

1.01	Name of Institution	Free text entry
1.02	PLS ID:	Numeric
1.03	IPEDS ID:	Numeric
1.04	CommonCore ID:	Numeric
1.05	Туре	Dropdown selection
1.06	Address 1	Free text entry
1.07	Address 2	Free text entry
1.08	Address 3	Free text entry
1.09	City	Free text entry
1.10	State	Dropdown selection
1.11	Zip	Free text entry
1.12	Project Director	Free text entry
1.13	Email	Free text entry
1.14	Phone	Free text entry
1.15	Fax	Free text entry
1.16	URL	Free text entry

Appendix 3: State Program Report Data Elements

No.	Data Element Name	Data Element Type	Data Element Definition	Data Element Notes	Requirement Notes	Data Element Location
1.01	Name of Institution	Free text entry	This is the legal name of the			Account
			non-Federal entity. Do not use			Management ->
			acronyms. Do not abbreviate			Manage
			the name. Avoid abbreviations			Subrecipients
			at the beginning of the name			
			and do not punctuate			
			abbreviations. For public			
			libraries, use the same name			
			as the one listed in the Public			
			Library Survey.			
1.02	PLS ID:	Numeric	This will be prepopulated by			Account
			IMLS			Management ->
						Manage
						Subrecipients
1.03	IPEDS ID:	Numeric	This will be prepopulated by			Account
			IMLS			Management ->
						Manage
						Subrecipients
1.04	CommonCore ID:	Numeric	This will be prepopulated by			Account
			IMLS			Management ->
						Manage
						Subrecipients
1.05	Туре	Dropdown selection				Account
						Management ->
						Manage
						Subrecipients
1.06	Address 1	Free text entry	This is the street address of			Account
			the non-Federal entity.			Management ->
						Manage

					Subrecipients
1.07	Address 2	Free text entry	Additional line if needed		Account
					Management ->
					Manage
					Subrecipients
1.08	Address 3	Free text entry	Additional line if needed		Account
					Management ->
					Manage
					Subrecipients
1.09	City	Free text entry	This is the city or town where		Account
			the non-Federal entity is		Management ->
			located.		Manage
					Subrecipients
1.10	State	Dropdown selection	Select the State where the		Account
			non-Federal entity is located		Management ->
					Manage
					Subrecipients
1.11	Zip	Free text entry	This is the standard five-digit		Account
			postal zip code for the street		Management ->
			address of the non-Federal		Manage
			entity.		Subrecipients
1.12	Project Director	Free text entry	This is the name of the project		Account
			director		Management ->
					Manage
					Subrecipients
1.13	Email	Free text entry	This is the email address of the	Note: if library does not have email	
			non-Federal entity / library.	address, provide email address for	
				contact person.	
1.14	Phone	Free text entry	This is the telephone number	For example, 865-867-5309 ext. 42	Account
			of the non-Federal entity,		Management ->
			including area code. Use		Manage

			dashes for the format.		Subrecipients
1.15	Fax	Free text entry	This is the fax number of the	For example, 865-867-5301	Account
			non-Federal entity,		Management ->
			including area code. Use		Manage
			dashes for the format.		Subrecipients
1.16	URL	Free text entry	This is the Uniform Resource		Account
			Locator (URL) of the World		Management ->
			Wide Web home page of the		Manage
			non-Federal entity.		Subrecipients

VII. State Goals Data Element Section

1. Add State Goal

1.0 Add State Goal

1.01	Name	Free text entry
1.02	Description	Free text entry
1.03	Fiscal Years	Free text entry
1.04	Goal Status	Radio

No.	Data Element Name	Data Element Type	Data Element Definition	Data Element Notes	Requirement	Data Element
					Notes	Location
1.01	Name	Free text entry	A shortened goal statement.	Will appear in SPR Projects. Goal		Account
				should be described, not just listed		Management ->
				by number (e.g., Goal 1: Learning		State Goals
				Across the Lifecycle)		

1.02	Description	Free text entry	Full text of identified goal from	Will not appear in SPR Projects.	Account
			the State's LSTA Five-Year		Management ->
			Plan.		State Goals
1.03	Fiscal Years	Free text entry	Five-year cycle associated with	Indicate five-year cycle in the	Account
			goal.	following format: 2023-2027	Management ->
					State Goals
1.04	Goal Status	Radio: Active/Inactive	Indicator of goals' currency.	All current goals reflected in the	Account
				State's LSTA Five-Year Plan should	Management ->
				be marked "Active" and all others	State Goals
				"Inactive"	
				Only "Active" goals will appear as	
				options in the SPR Project during	
				data entry.	

IMLS State Program Reporting Requirements

VIII. State Information Data Element Sections

- 1. Agency Information
- 2. Chief Officer
- 3. Authorized Certifying Official
- 4. LSTA Coordinator
- 5. Library Development
- 6. Fiscal Officer
- 7. Other Fiscal Officer 1
- 8. Other Fiscal Officer 2

1.0 Agency Information

1.01	Name of SLAA	Free text entry
1.02	Address	Free text entry
1.03	City	Free text entry
1.04	State	Dropdown selection
1.05	Zip	Free text entry
1.06	<mark>UEI</mark>	Free text entry
1.07	EIN	Free text entry
1.08	Parent Organization	Free text entry

No.	Data Element Name	Data Element Type	Data Element Definition	Data Element Notes	Requirement	Data Element
					Notes	Location
1.01	Name of SLAA	Free text entry	This is the legal name of the			Account
			State Library Administrative			Management ->
			Agency.			State Info

Appendix 3: State Program Report Data Elements

1.02	Address	Free text entry	This is the mailing address of		Account
			the State Library		Management ->
			Administrative Agency.		State Info
1.03	City	Free text entry	This is the city or identified		Account
			postal town of the State		Management ->
			Library Administrative Agency.		State Info
1.04	State	Dropdown selection	This is the State or Territory of		Account
			the State Library		Management ->
			Administrative Agency.		State Info
1.05	Zip	Free text entry	This is the standard five-digit		Account
			postal zip code for the street		Management ->
			address of the State Library		State Info
			Administrative Agency.		
1.06	UEI	Free text entry	This is the recipient	For example, 616672101	Account
			organization's unique		Management ->
			identifier <mark>, the Unique Entity</mark>		State Info
			Identifier (UEI).		
1.07	EIN	Free text entry	This is the Employer	For example, 50-3466865.	Account
			Identification Number (EIN),		Management ->
			also known as a Federal Tax		State Info
			Identification Number, and is		
			used to identify a business		
			entity. It is issued by the IRS.		

IMLS State Program Reporting Requirements

1.08	Parent Organization	Free text entry	This is the State government	Account
			agency or department to	Management ->
			which the SLAA belongs.	State Info

2.0 Chief Officer

2.01	Name	Free text entry
2.02	Title	Free text entry
2.03	Phone	Free text entry
2.04	Fax	Free text entry
2.05	Email	Free text entry

No.	Data Element Name	Data Element Type	Data Element Definition	Data Element Notes	Requirement Notes	Data Element Location
2.01	Name	Free text entry	This is the first and last name of the person most directly associated with managing the State Library Administrative Agency (often called the chief officer).			Account Management -> State Info
2.02	Title	Free text entry	This is the position title.			Account Management -> State Info
2.03	Phone	Free text entry	This is the telephone number of the administrative entity or chief officer, including area code. Use dashes for the format.	For example, 865-867-5309 ext. 42		Account Management -> State Info

2.04	Fax	Free text entry	This is the fax number with	For example, 865-867-5301	Account
			area code and phone number.		Management ->
			Use dashes for the format.		State Info
2.05	Email	Free text entry	This is the work email address		Account
			for the chief officer.		Management ->
					State Info

3.0 Authorized Certifying Official

3.01	Is the Chief Officer also the Authorized State Agency Official? (if No, please fill out the fields below)	Yes/No
3.02	Name	Free text entry
3.03	Title	Free text entry
3.04	Address	Free text entry
3.05	City	Free text entry
3.06	State	Dropdown selection
3.07	Zip	Free text entry
3.08	Phone	Free text entry
3.09	Email	Free text entry

No.	Data Element Name	Data Element Type	Data Element Definition	Data Element Notes	Requirement	Data Element
					Notes	Location
3.01	Is the Chief Officer also the	Yes/No	This indicates if the Chief	If "No" contact information for the		Account
	Authorized State Agency		Officer serves as the	Authorized Certifying Official must		Management ->
	Official? (If No, please fill out		Authorized Certifying Official.	be completed for 3.02-3.09.		State Info
	the fields below.)					

3.02	Name	Free text entry	This is the first and last name		Account
			of the person with the		Management ->
			authority to accept grant		State Info
			funds.		
3.03	Title	Free text entry	This is the position title of the	For example, Director of the	Account
			Authorized Certifying Official.	Department of Education.	Management ->
					State Info
3.04	Address	Free text entry	This is the mailing address of		Account
			the Authorized Certifying		Management ->
			Official.		State Info
3.05	City	Free text entry	This is the city or town of the		Account
			Authorized Certifying Official.		Management ->
					State Info
3.06	State	Dropdown selection	This is the State or Territory of		Account
			the Authorized Certifying		Management ->
			Official.		State Info
3.07	Zip	Free text entry	This is the standard five-digit		Account
			postal zip code for the street		Management ->
			address of the Authorized		State Info
			Certifying Official.		
3.08	Phone	Free text entry	This is the telephone number	For example, 865-867-5309 ext. 42	Account
			of Authorized Certifying		Management ->
			Official including area code.		State Info
			Use dashes for the format.		
3.09	Email	Free text entry	This is the work email address		Account
			of the Authorized Certifying		Management ->
			Official.		State Info

4.0 LSTA Coordinator

4.01 Name Free text ent	ry
-------------------------	----

4.02	Title	Free text entry
4.03	Phone	Free text entry
4.04	Email	Free text entry

No.	Data Element Name	Data Element Type	Data Element Definition	Data Element Notes	Requirement Notes	Data Element Location
4.01	Name	Free text entry	This is the person responsible			Account
			for directly administering the			Management ->
			LSTA program (often called the			State Info
			LSTA coordinator).			
4.02	Title	Free text entry	This is the position title.			Account
						Management ->
						State Info
4.03	Phone	Free text entry	This is the telephone number	For example, 865-867-5309 ext. 42		Account
			of the LSTA coordinator,			Management ->
			including area code. Use			State Info
			dashes for the format.			
4.04	Email	Free text entry	This is the work email address			Account
			of the LSTA coordinator.			Management ->
						State Info

5.0 Library Development

5.01	Name	Free text entry
5.02	Title	Free text entry
5.03	Phone	Free text entry
5.04	Email	Free text entry

No. Data Element Name Data Element Type Data Element Definition Data Element Notes Requirement Data Element	Data Element Notes Requirement Data Element	Data Element Definition	Data Element Type	Data Element Name	No.
---	---	-------------------------	-------------------	-------------------	-----

					Notes	Location
5.01	Name	Free text entry	This is the person responsible			Account
			for all library development			Management ->
			activities at the SLAA.			State Info
5.02	Title	Free text entry	This is the position title.			Account
						Management ->
						State Info
5.03	Phone	Free text entry	This is the telephone number	For example, 865-867-5309 ext. 42		Account
			of the Library Development			Management ->
			officer including area code.			State Info
			Use dashes for the format.			
5.04	Email	Free text entry	This is the work email address			Account
			of the Library Development			Management ->
			officer.			State Info

6.0 Fiscal Officer

6.01	Name	Free text entry
6.02	Title	Free text entry
6.03	Phone	Free text entry
6.04	Email	Free text entry

No.	Data Element Name	Data Element Type	Data Element Definition	Data Element Notes	Requirement	Data Element
					Notes	Location
6.01	Name	Free text entry	This is the person responsible	This individual will also be added to		Account
			for the SLAA's financial	the eGMS Reach system to facilitate		Management ->
			reporting.	payment requests.		State Info
6.02	Title	Free text entry	This is the position title of the			Account

			fiscal officer.		Management -> State Info
6.03	Phone	Free text entry	This is the telephone number of the fiscal officer including area code. Use dashes for the format.	For example, 865-867-5309 ext. 42	Account Management -> State Info
6.04	Email	Free text entry	This is the fiscal officer's email address.		Account Management -> State Info

7.0 Other Fiscal Officer 1

6.01	Name	Free text entry
6.02	Title	Free text entry
6.03	Phone	Free text entry
6.04	Email	Free text entry

No.	Data Element Name	Data Element Type	Data Element Definition	Data Element Notes	Requirement	Data Element
					Notes	Location
6.01	Name	Free text entry	This is an optional, additional	This individual will also be added to		Account
			person responsible for the	the eGMS Reach system to facilitate		Management ->
			SLAA's financial reporting.	payment requests.		State Info
6.02	Title	Free text entry	This is the position title of the			Account
			other fiscal officer.			Management ->
						State Info
6.03	Phone	Free text entry	This is the telephone number	For example, 865-867-5309 ext. 42		Account
			of the other fiscal officer			Management ->
			including area code. Use			State Info

			dashes for the format.		
6.04	Email	Free text entry	This is the other fiscal officer's		Account
			email address.		Management ->
					State Info

8.0 Other Fiscal Officer 2

6.01	Name	Free text entry
6.02	Title	Free text entry
6.03	Phone	Free text entry
6.04	Email	Free text entry

No.	Data Element Name	Data Element Type	Data Element Definition	Data Element Notes	Requirement Notes	Data Element Location
6.01	Name	Free text entry	This is annother optional,	This individual will also be added to		Account
			additional person responsible	the eGMS Reach system to facilitate		Management ->
			for the SLAA's financial	payment requests.		State Info
			reporting.			
6.02	Title	Free text entry	This is the position title of the			Account
			other fiscal officer.			Management ->
						State Info
6.03	Phone	Free text entry	This is the telephone number	For example, 865-867-5309 ext. 42		Account
			of the other fiscal officer			Management ->
			including area code. Use			State Info
			dashes for the format.			
6.04	Email	Free text entry	This is the other fiscal officer's			Account
			email address.			Management ->
						State Info

IX. User Information Data Element Section

1. User Information

1.0 User Information

This is the user-specific information ("user account information") in the State Program Report system.

1.01	First Name	Free text entry				
1.02	Last Name	Free text entry				
1.03 No. 1.04	Title Data Element Name Email	Free text entry Data Element Type Free text entry	Data Element Definition	Data Element Notes	Requirement Notes	Data Element Location
1:051	PhytiName	Free textential entry	This is the user's given name.			Account
1.06	Fax	Free text entry				Management ->
1.07	Address 1	Free text entry				User Info
1.082	Last Name Address 2	Free text entry	This is the user's surname.			Account
1.09	Address 3	Free text entry	-			Management ->
11103	Fitye	Free text entry	This is the user's position title.			User Info Account
1.11	State	Dropdown selection	This is the user's position title.			Management ->
1.12	Zip	Free text entry	7			User Info
1.1194	Eurreint Password	Free textet entry	This is the user's work email			Account
1.14	New Password	Free text entry	address.			Management -> User Info
1,15	Repeat New Password Prione	Free text entry	This is the user's telephone number including area code.	For example, 865-867-5309 ext. 42		Account Management ->
			Use dashes for the format.			User Info
1.06	Fax	Free text entry	This is the user's fax number with area code and phone	For example, 865-867-5301		Account Management ->

Appendix 3: State Program Report Data Elements

			number. Use dashes for the		User Info
			format.		
1.07	Address 1	Free text entry	This is the SLAA's or the user's		Account
			mailing address.		Management ->
					User Info
1.08	Address 2	Free text entry	This is an additional line for		Account
			the SLAA's or user's mailing		Management ->
			address.		User Info
1.09	Address 3	Free text entry	This is an additional line for		Account
			the SLAA's or user's mailing		Management ->
			address.		User Info
1.10	City	Free text entry	This is the city or town of the		Account
			SLAA or the user's office (if		Management ->
			other than the SLAA).		User Info
1.11	State	Dropdown selection	This is the State or Territory of		Account
			the SLAA or the user's office (if		Management ->
			other than the SLAA).		User Info
1.12	Zip	Free text entry	This is the standard five-digit		Account
			postal zip code for the street		Management ->
			address of the SLAA or the		User Info
			user's office (if other than the		
			SLAA).		
1.13	Current Password	Free text entry	If this is a new account, this is	A default password will be assigned	Account
			the default password. When	by IMLS. Users should change their	Management ->
			resetting a password, this is	password once they receive	User Info
			the former user defined	confirmation that an account has	
			password.	been created. Passwords should be	
				at least eight characters long and	
				include one capital letter.	
1.14	New Password	Free text entry	This is the user defined	Passwords can be changed.	Account
			password.		Management ->

					User Info
1.15	Repeat New Password	Free text entry	This is the user defined		Account
			password.		Management ->
					User Info

2.0 Subrecipient Access

This is where one adds a subrecipient user account.

2.01	Email (Username)	Free text entry				
2.02	Title	Free text entry				
2.03 No. 2.04	First Name Data Element Name Last Name	Free text entry Data Element Type Free text entry	Data Element Definition	Data Element Notes	Requirement Notes	Data Element Location
22051	Pଲକ୍ଷାଟ(Username)	Free textertext entry	This is the user's work-based			Account
2.06	Fax	Free text entry	email address.			Management - >
2.07	Address 1	Free text entry				Subrecipient Access
2.08	Address 2	Free text entry				- >Add User
2.02	Title Address 3	Free text entry Free text entry	This is the user's position title.			Account Management - >
2.10	City	Free text entry				Subrecipient Access
2.11	State	Dropdown selection				- >Add User
2 210 3	∄ij⁄st Name	Free textetry entry	This is the user's given name.			Account
2.13	New Password	Free text entry				Management - >
2.14	Repeat New Password	Free text entry				Subrecipient Access
2254	Subrecipient Last Name	Dropdown selection	This is the user's surname.			- >Add User Account
2.16	User Status	Radio	inis is the user's surname.			Management - >
						Subrecipient Access

Appendix 3: State Program Report Data Elements

					- >Add User
2.05	Phone	Free text entry	This is the user's telephone number including area code. Use dashes for the format.	For example, 865-867-5309 ext. 42	Account Management - > Subrecipient Access - >Add User
2.06	Fax	Free text entry	This is the user's fax number with area code and phone number. Use dashes for the format.	For example, 865-867-5301	Account Management - > Subrecipient Access - >Add User
2.07	Address 1	Free text entry	This is the SLAA's or the user's mailing address.		Account Management - > Subrecipient Access - >Add User
2.08	Address 2	Free text entry	This is an additional line for the SLAA's or user's mailing address.		Account Management - > Subrecipient Access - >Add User
2.09	Address 3	Free text entry	This is an additional line for the SLAA's or user's mailing address.		Account Management - > Subrecipient Access - >Add User
2.10	City	Free text entry	This is the city or town of the SLAA or the user's office (if other than the SLAA).		Account Management - > Subrecipient Access - >Add User
2.11	State	Prepopulated	This is the State or Territory or of the SLAA or the user's office (if other than the SLAA).	This is prepopulated based on the state of the SLAA staff member creating this account for the subrecipient.	Account Management - > Subrecipient Access - >Add User
2.12	Zip	Free text entry	This is the standard five-digit postal zip code for the street		Account Management - >

Appendix 3: State Program Report Data Elements

			address of the SLAA or the user's office (if other than the SLAA).		Subrecipient Access - >Add User
2.13	New Password	Free text entry	This is the user defined password.	Passwords can be changed.	Account Management - > Subrecipient Access - >Add User
2.14	Repeat New Password	Free text entry	This is the user defined password.		Account Management - > Subrecipient Access - >Add User
2.15	Subrecipient	Dropdown selection	This is a list of institutions within the State or Territory (subrecipients and SLAA are in the list). Assign the new user to a particular registered institution in the State or Territory.	Institutions are added (registered) in the Manage Grantees area. This controls the User's project edit and view access to this single institution.	Account Management - > Subrecipient Access - >Add User
2.16	User Status	Radio: Active/Inactive	This indicates whether the user has current access to the system.	Subrecipients cannot be removed from the SPR system, only marked "Inactive."	Account Management - > Subrecipient Access - >Add User

Appendix 4: Project Examples

Appendix 5: Focal Areas and Intents