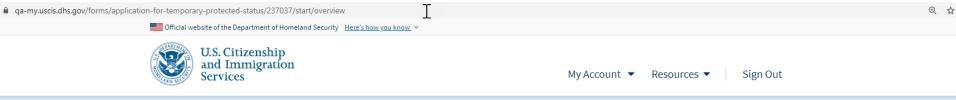


# I-821, Application for Temporary Protected Status

Version: Concurrent Filing with I-765

**United States Citizenship and Immigration Services** 

#### I-821: Application Overview



applicant > tb\_app1@test.com > ac375b57-e510-421b-9723-65b2b4e1f356

## I-821, Application For Temporary Protected Status (TPS)

If you are an eligible national of certain countries that the Secretary of Homeland Security (Secretary) has designated for Temporary Protected Status (TPS) or a person without nationality who last habitually resided in the designated country, then you may apply for TPS by filing Form I-821, Application for Temporary Protected Status. This form is also used if you have TPS and are filing for TPS re-registration.

Do not use Form I-821 to request Consideration Of Deferred Action for Childhood Arrivals (DACA). Form I-821D must be used to request DACA.

Review countries currently designated for TPS.

#### 1 Only certain applicants may apply online

You may submit this form online only if you are an eligible national or habitual resident of Burma, Haiti, Syria, or Venezuela filing an initial application for TPS. All other applicants and re-registrants must submit a paper Form I-821. If you submit online and are not allowed to, your application may be denied.

#### Before You Start Your Application

#### **■** Eligibility

You may file Form I-821 online only if you are an eligible national of Burma, Haiti, Syria, or Venezuela or an individual without nationality who last habitually resided in Burma, Haiti, Syria or Venezuela filing an initial application for TPS. All other TPS applicants and re-registrants must submit a paper Form I-821. All other applicants and re-registrants must submit a paper Form I-821.

To be eligible for TPS, you must be admissible to the United States as an immigrant

#### I-821: Start Application

a-my.uscis.dhs.gov/forms/application-for-temporary-protected-status/236610/start/start-application

Official website of the Department of Homeland Security Here's how you know.



My Account ▼ Resources ▼ Sign Out

applicant > tb\_app1@test.com > ac375b57-e510-421b-9723-65b2b4e1f356

### Completing Your Form Online

#### Filing online

Submitting your application online is the same as mailing in a completed paper form. They both gather the same information.

#### A Complete the Getting Started section first

You should answer all questions in the Getting Started section first so we can best customize the rest of your online form experience.

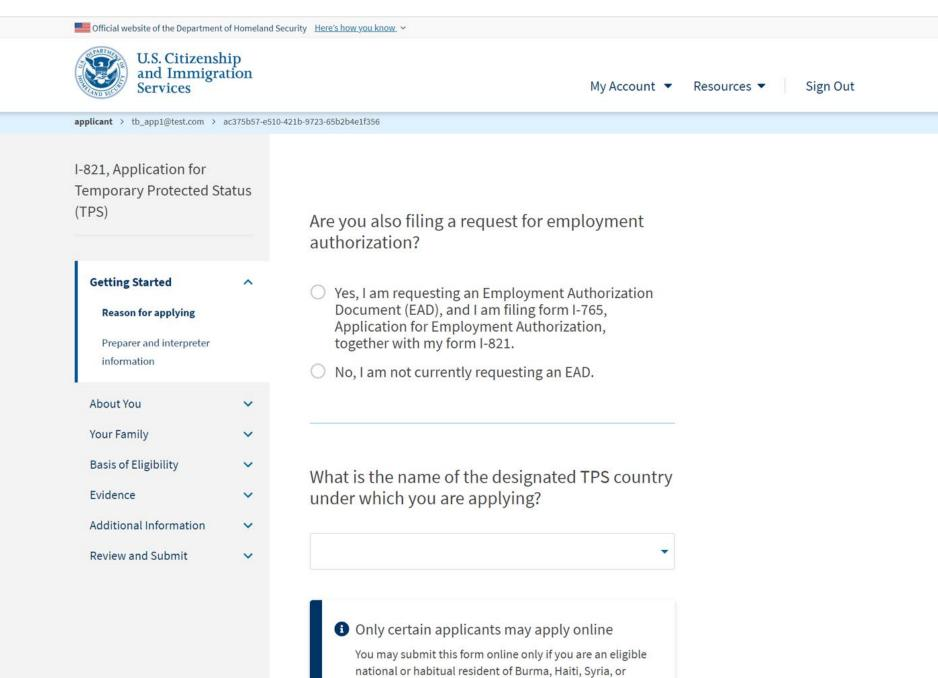
#### ☑ Provide as many responses as you can

You should provide as many responses as you can. Incomplete fields or sections and missing information can slow down the process after you submit your form.

#### ■ We will automatically save your responses

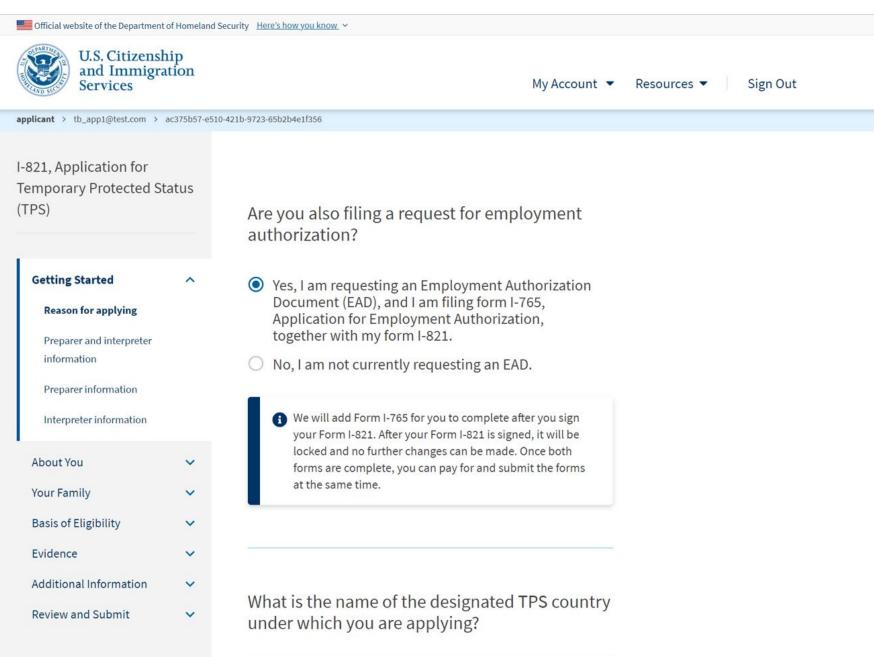
We will automatically save your information when you select next to go to a new page or navigate to another section of the form. We will save your information for 30 days from today, or from the last time you worked on the form.

#### I-821: Getting Started – Reason for applying

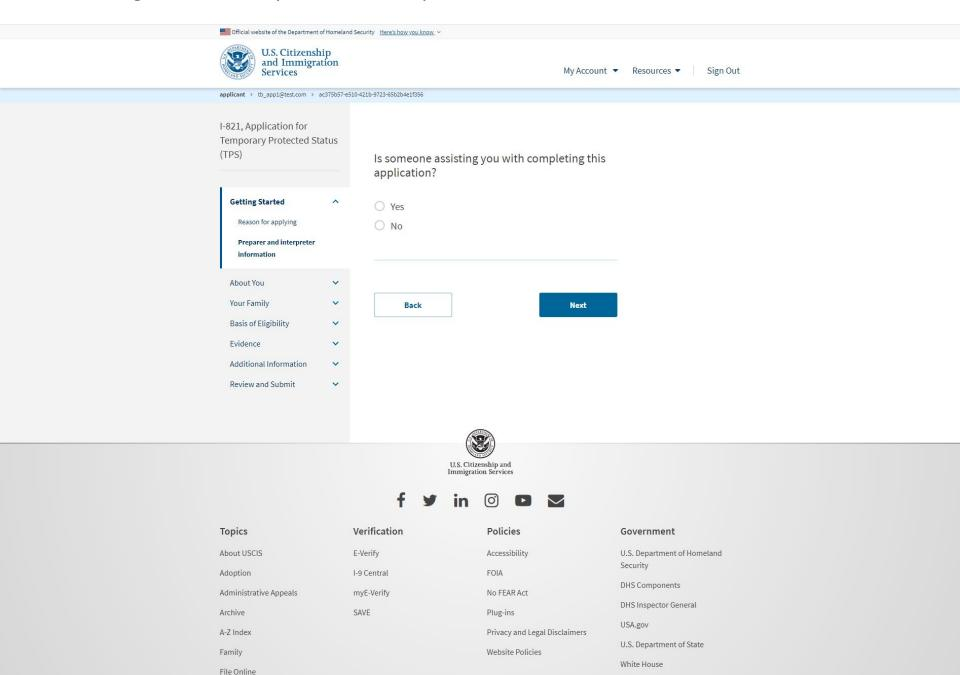


#### I-821: Getting Started – Reason for applying (also filing I-765)

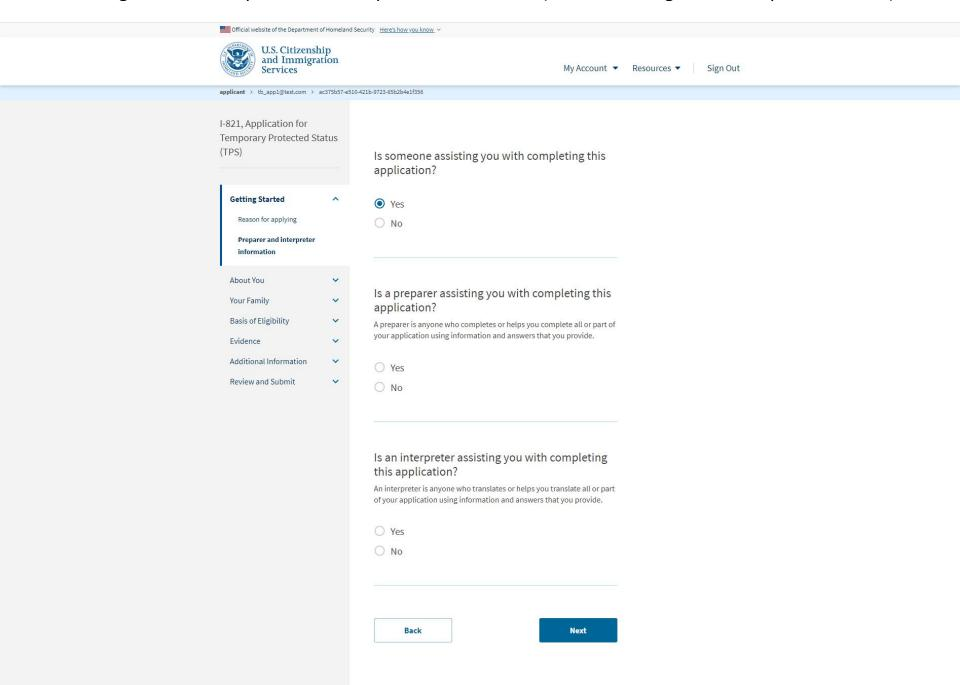
Venezuela



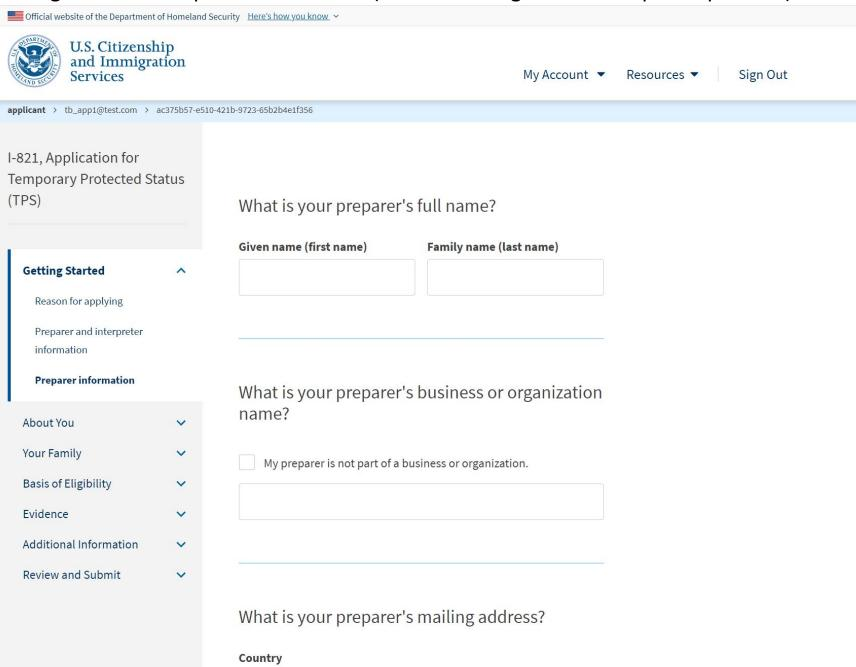
#### I-821: Getting Started – Preparer and interpreter information



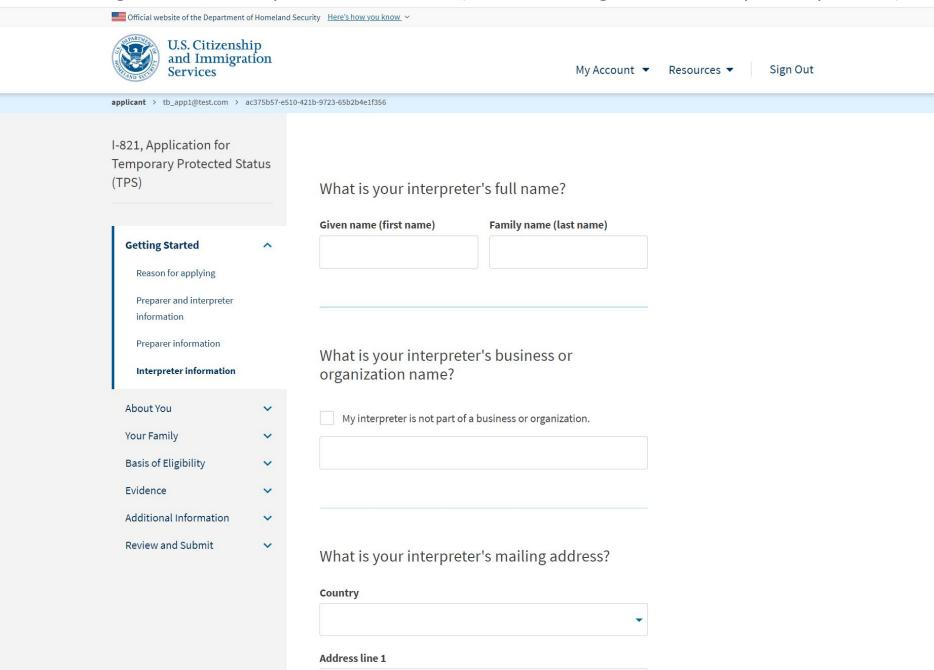
#### I-821: Getting Started – Preparer and interpreter information (Once selecting 'Yes' from previous slide)



#### I-821: Getting Started – Preparer information (Once selecting "Yes" to Preparer question)



#### I-821: Getting Started – Interpreter information (Once selecting "Yes" to Interpreter question)



#### I-821: About You – Your name






My Account ▼ Resources ▼ Sign Out

**applicant** > tb\_app1@test.com > ac375b57-e510-421b-9723-65b2b4e1f356





| About You                    | ^ |
|------------------------------|---|
| Your name                    |   |
| Your contact information     |   |
| When and where you were born |   |
| Describe yourself            |   |
| Where you have lived         |   |
| Your immigration information | ~ |
| Immigration status           |   |
| Other information            |   |

Your Family

Evidence

Basis of Eligibility

#### What is your current legal name?

Your current legal name is the name on your birth certificate, unless it changed after birth by a legal action such as marriage or court order. Do not provide any nicknames here.

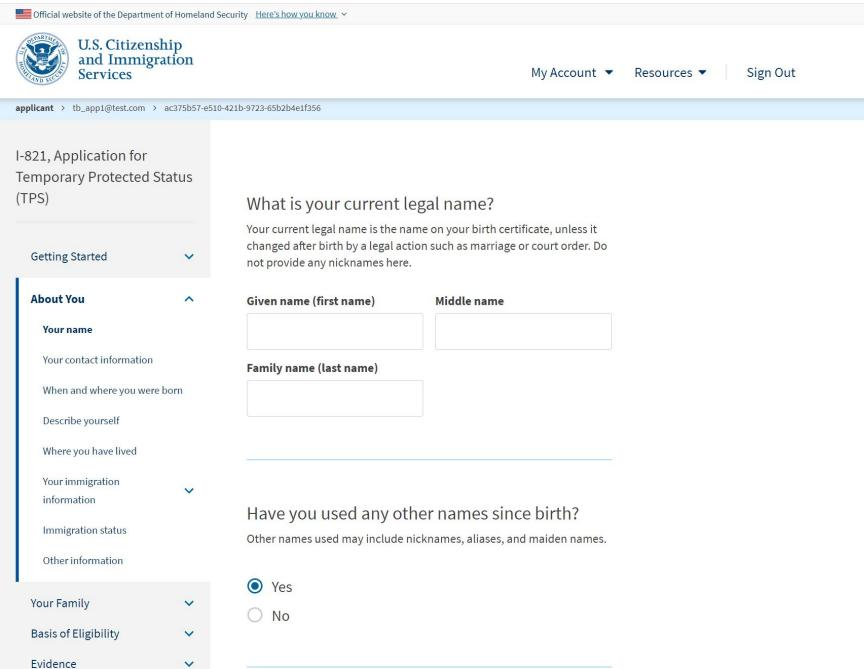
| Given name (first name)  | Middle name |
|--------------------------|-------------|
| Family name (last name)  |             |
| running name (tase name) |             |
|                          |             |
|                          |             |

#### Have you used any other names since birth?

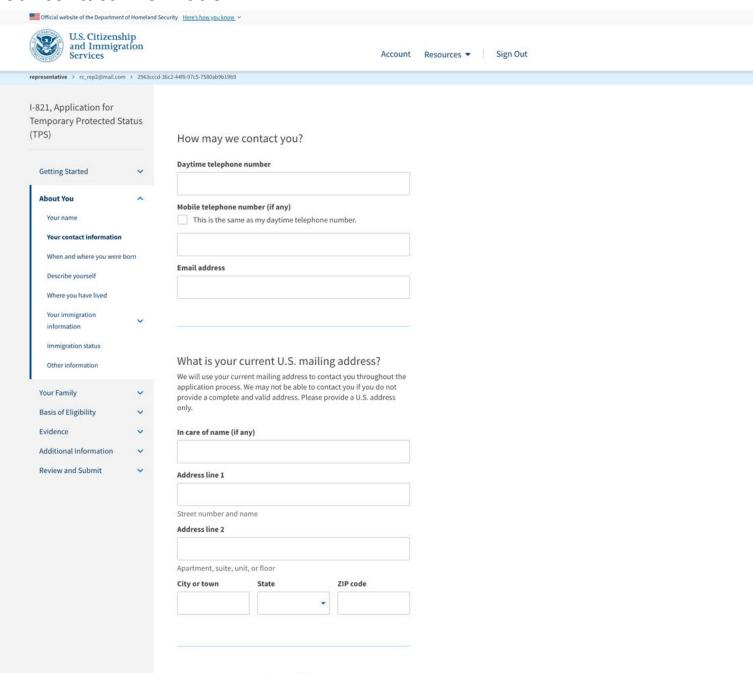
Other names used may include nicknames, aliases, and maiden names.

- O Yes
- O No

#### I-821: About You – Your name (if user selects 'Yes' for other names)

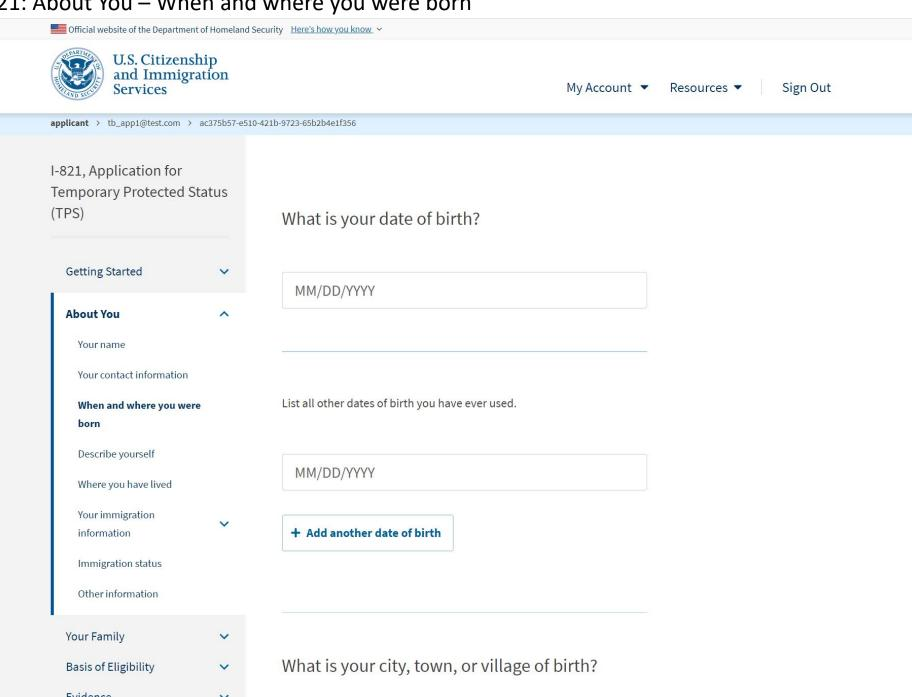


#### I-821: About You – Your contact information

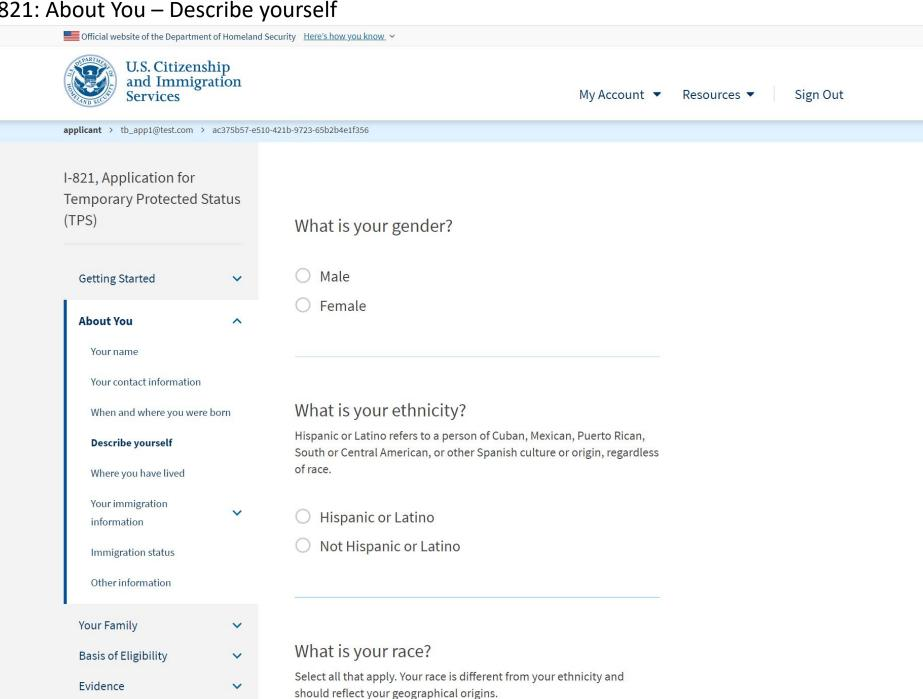


Is your current mailing address the same as

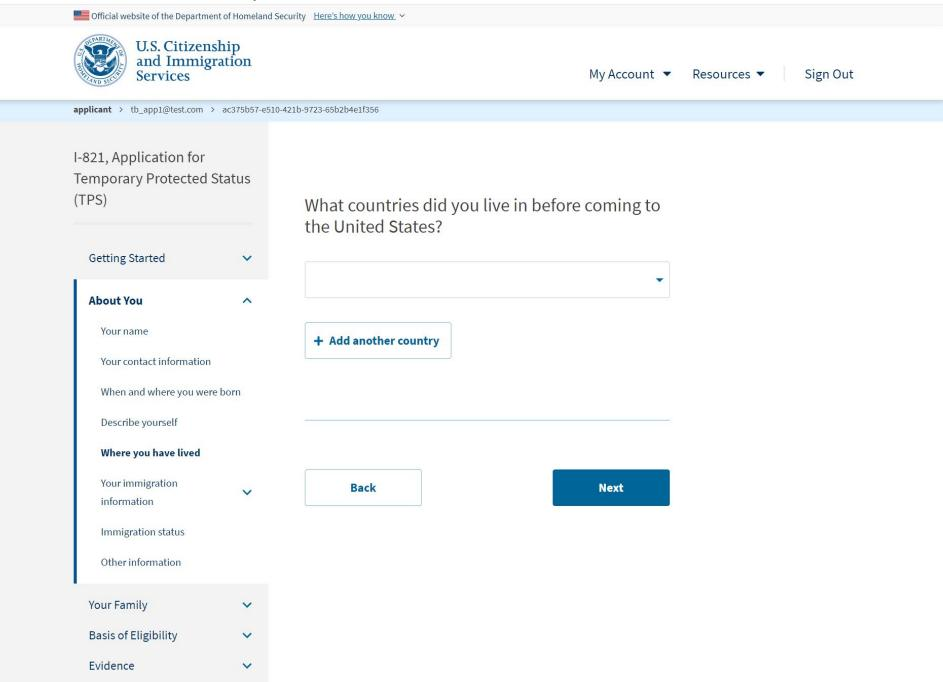
#### I-821: About You – When and where you were born



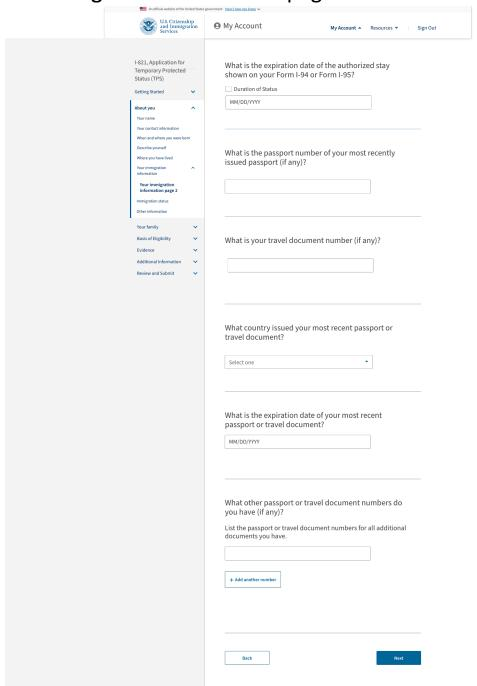
#### I-821: About You – Describe yourself



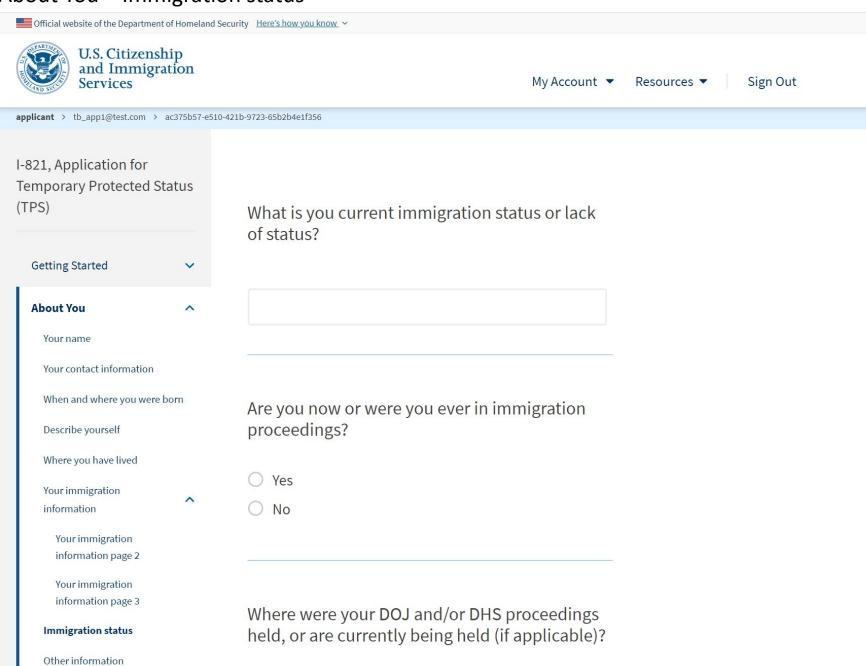
#### I-821: About You – Where you have lived



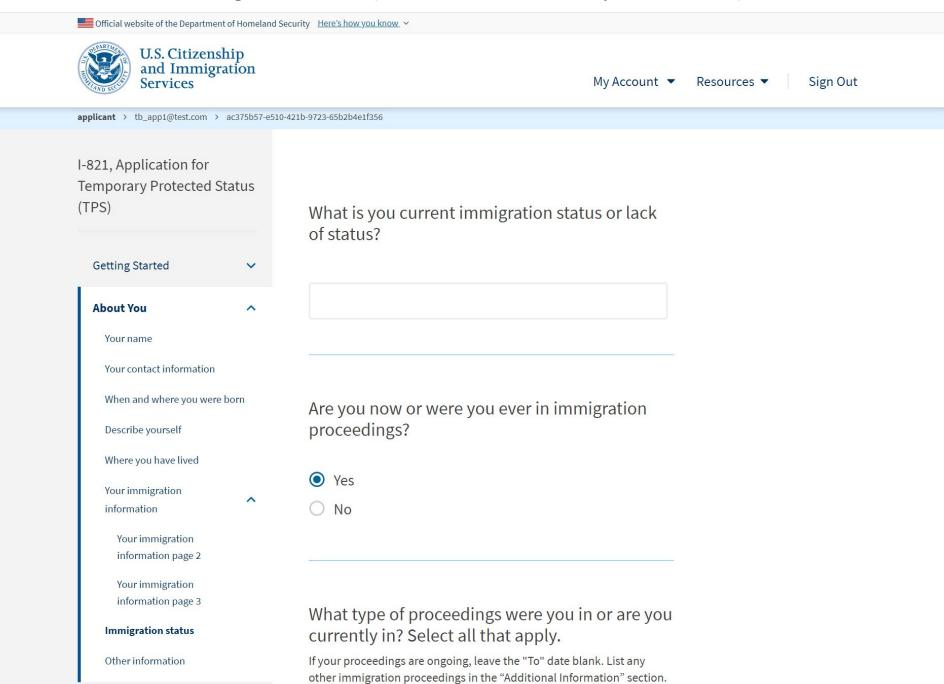
#### I-821: About You – Your immigration information page 2



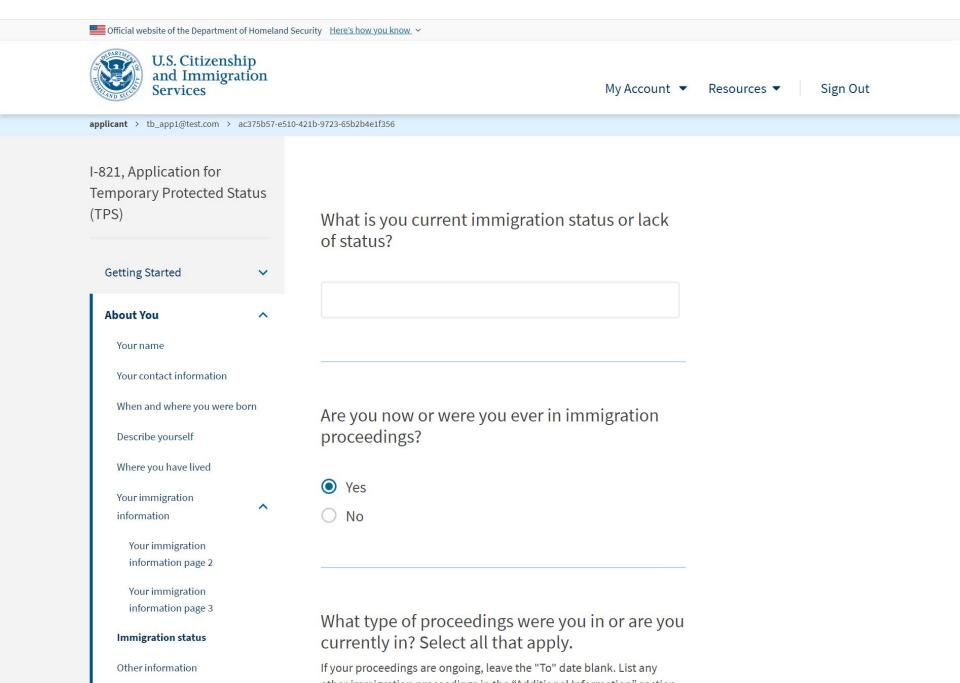
#### I-821: About You – Immigration status



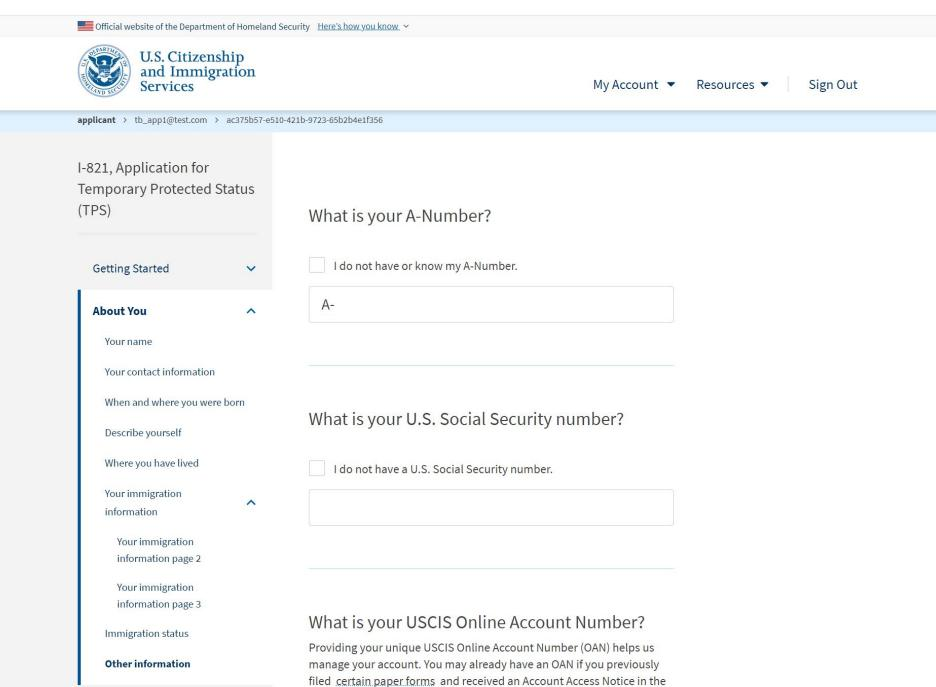
#### I-821: About You – Immigration status (User selects 'Yes' from previous slide)



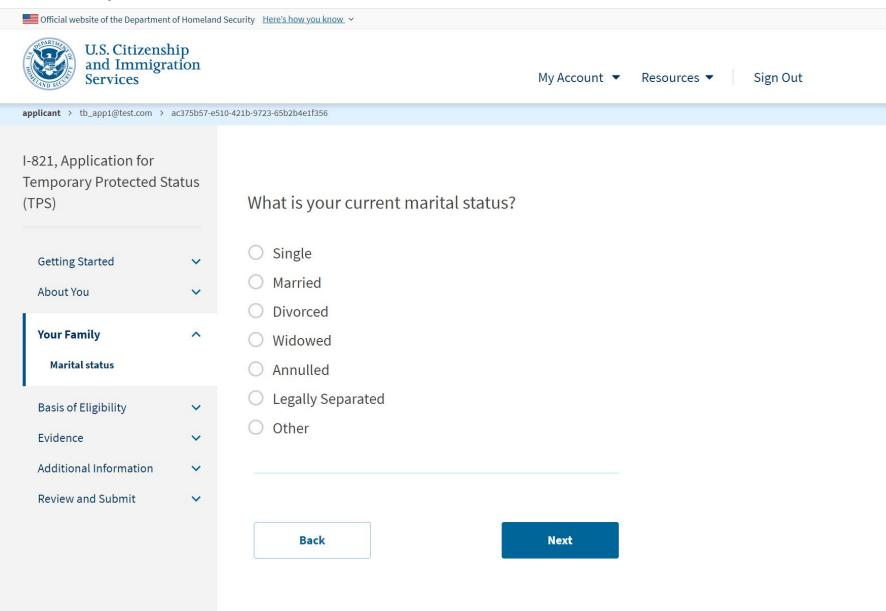
#### I-821: About You – Immigration status (User selects 3<sup>rd</sup> checkbox)



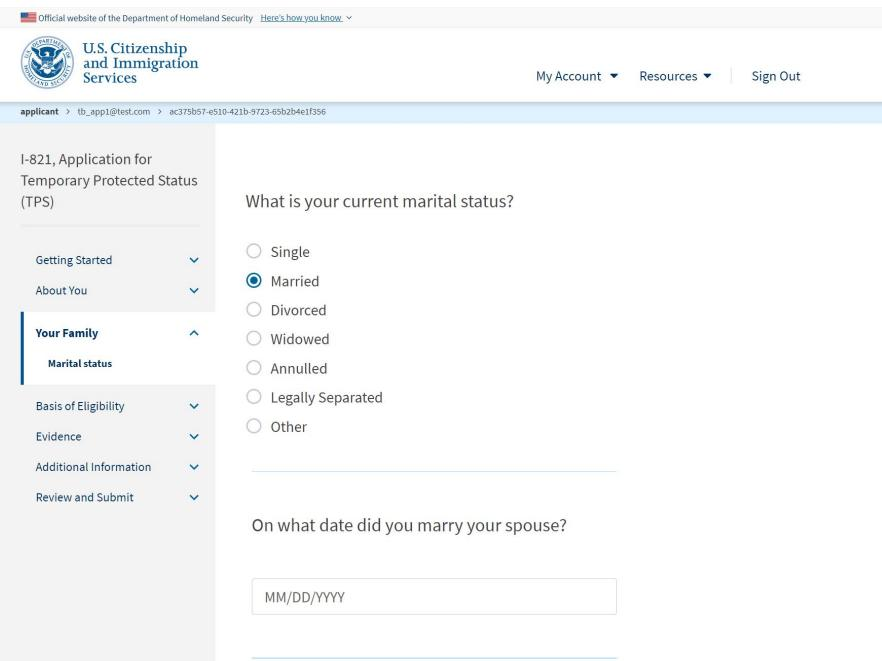
#### I-821: About You – Other information



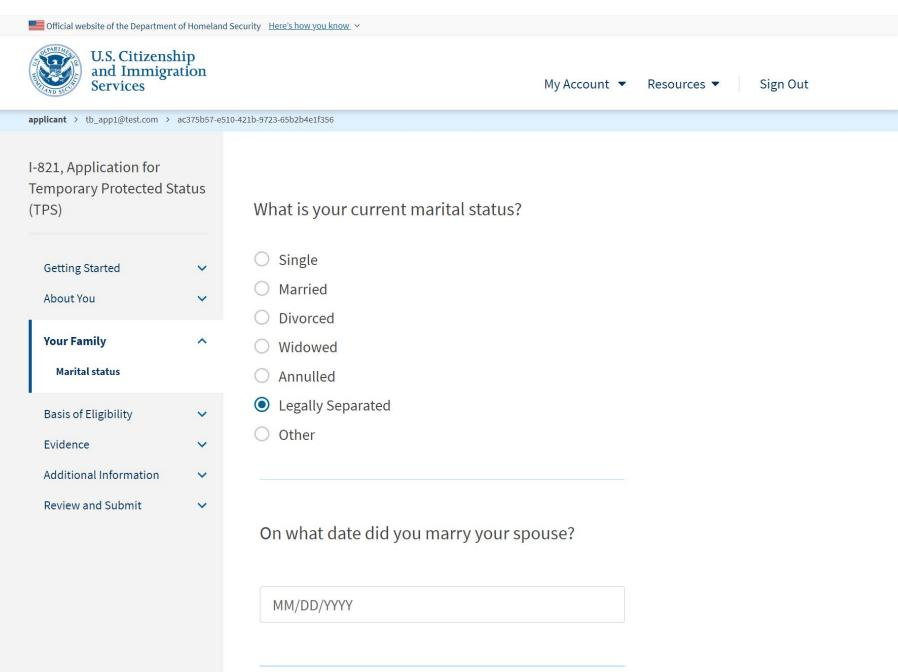
#### I-821: Your Family – Martial status



#### I-821: Your Family – Martial status (if user selects 'Married')



#### I-821: Your Family – Martial status (if user selects 'Legally Separated')



#### I-821: Basis of Eligibility – Immigration eligibility

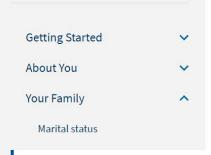




My Account ▼ Resources ▼ Sign Out


**applicant** > tb\_app1@test.com > ac375b57-e510-421b-9723-65b2b4e1f356





To be eligible for TPS, you must be admissible as an immigrant to the United States, with certain exceptions. The questions below and your responses to these questions will help USCIS determine if you are eligible for TPS.

If any of the questions apply to you, please provide information about the events, including the places and dates of occurrence. Provide a full explanation of the circumstances related to the specific event. If you need additional space to respond to a question, use the "Additional Information" section.



Are you now the guardian of, and are you accompanying, another individual who has been found to be inadmissible and who has been certified by a medical examiner to be helpless due to sickness, physical or mental disability, or infancy?

- O Ye
- O No

#### I-821: Basis of Eligibility – Immigration eligibility (if user selects 'Yes' from previous slide)

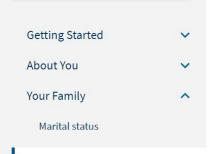


My Account ▼ Resources ▼ Sign Out

**applicant** > tb\_app1@test.com > ac375b57-e510-421b-9723-65b2b4e1f356




Services



To be eligible for TPS, you must be admissible as an immigrant to the United States, with certain exceptions. The questions below and your responses to these questions will help USCIS determine if you are eligible for TPS.

If any of the questions apply to you, please provide information about the events, including the places and dates of occurrence. Provide a full explanation of the circumstances related to the specific event. If you need additional space to respond to a question, use the "Additional Information" section.



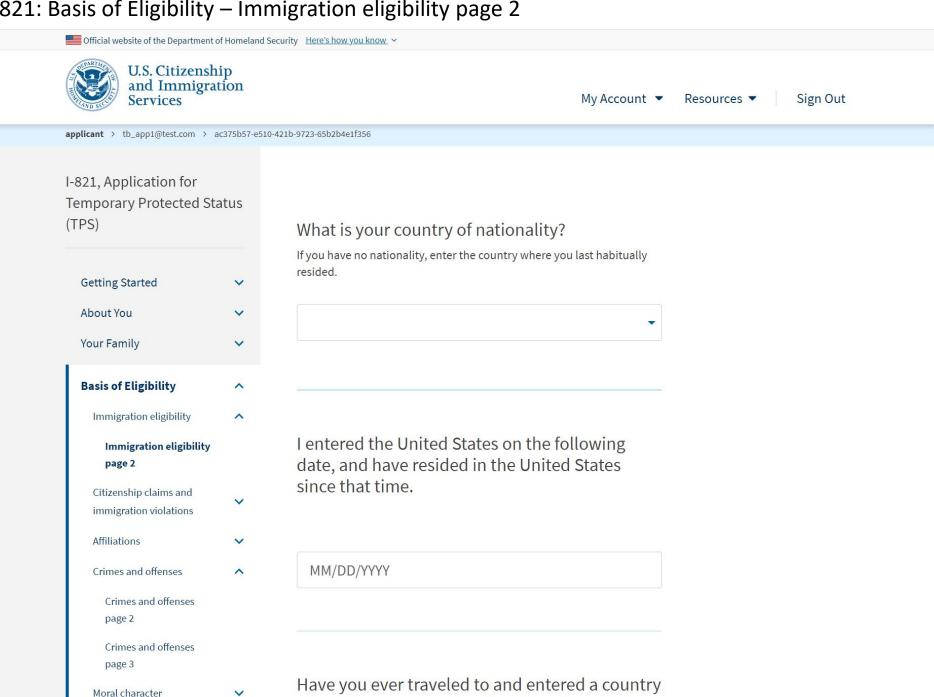
Are you now the guardian of, and are you accompanying, another individual who has been found to be inadmissible and who has been certified by a medical examiner to be helpless due to sickness, physical or mental disability, or infancy?



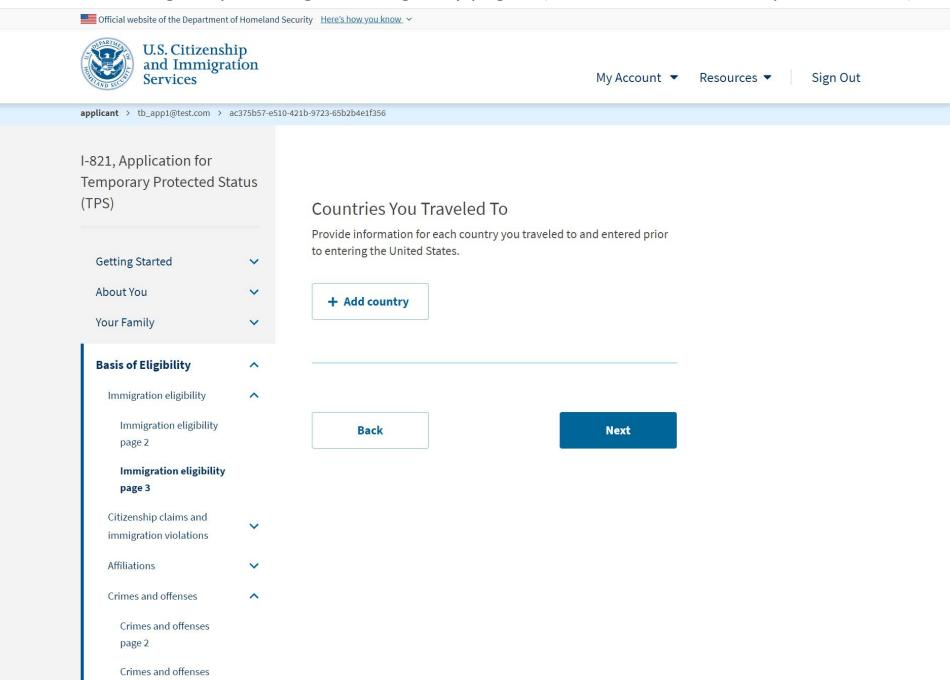
0 110

Provide an explanation.

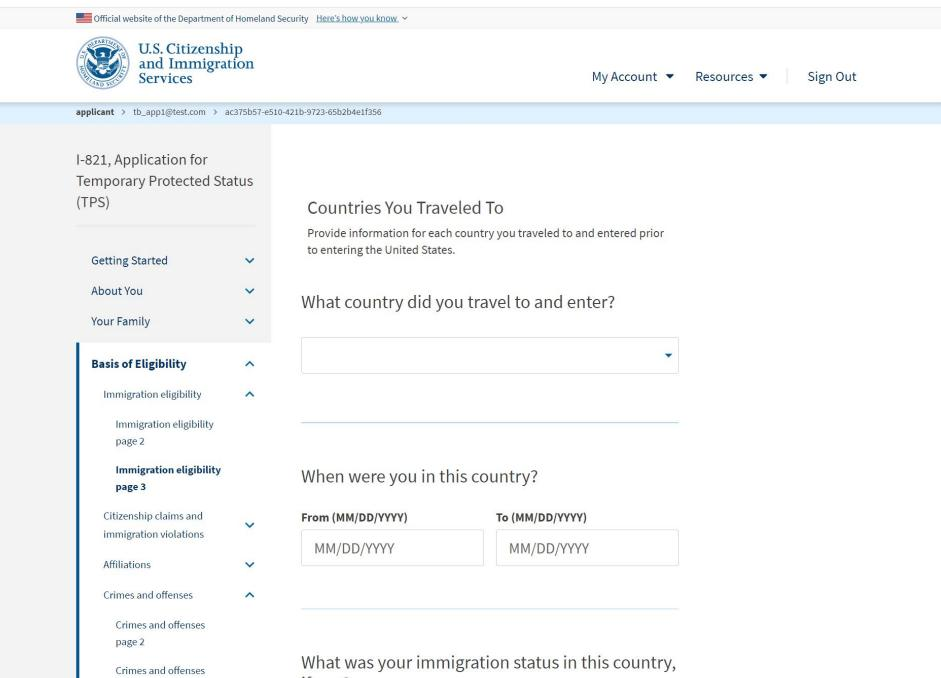
#### I-821: Basis of Eligibility – Immigration eligibility page 2



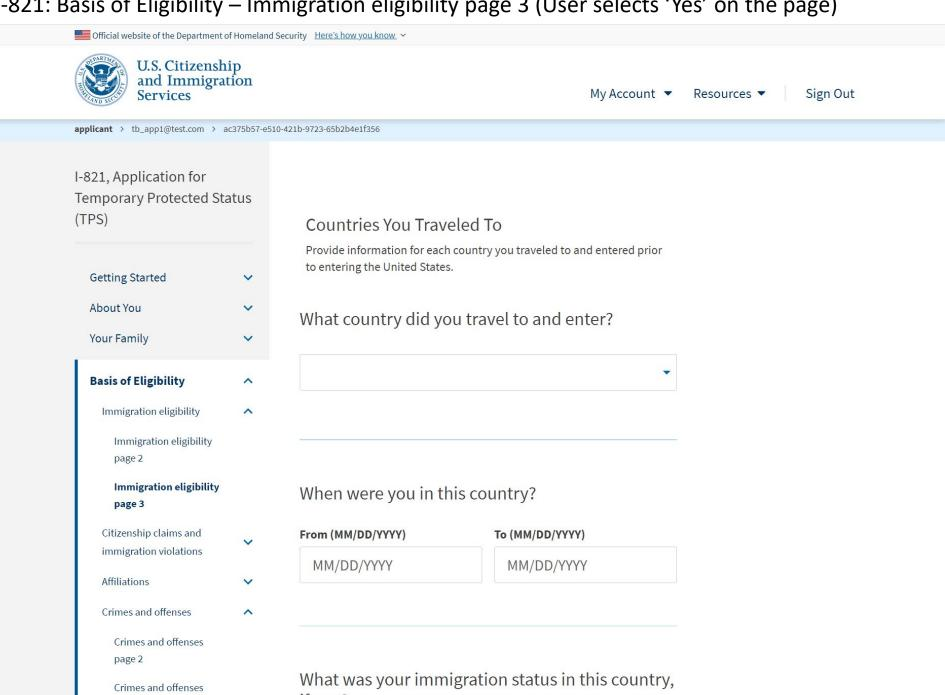
#### I-821: Basis of Eligibility – Immigration eligibility page 3 (User selects 'Yes' from previous slide)



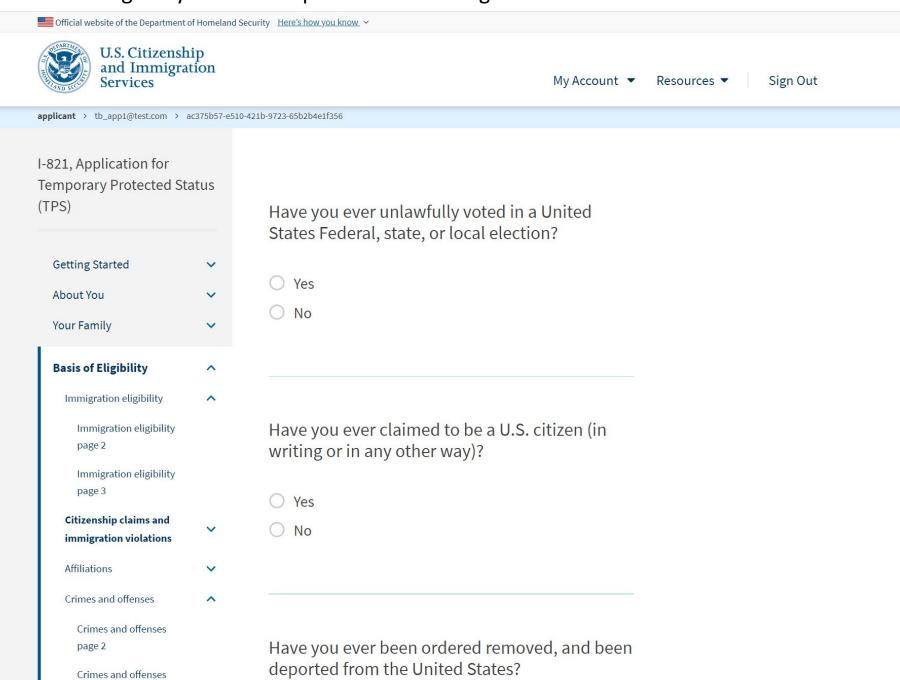
#### I-821: Basis of Eligibility – Immigration eligibility page 3 (User adds a country)



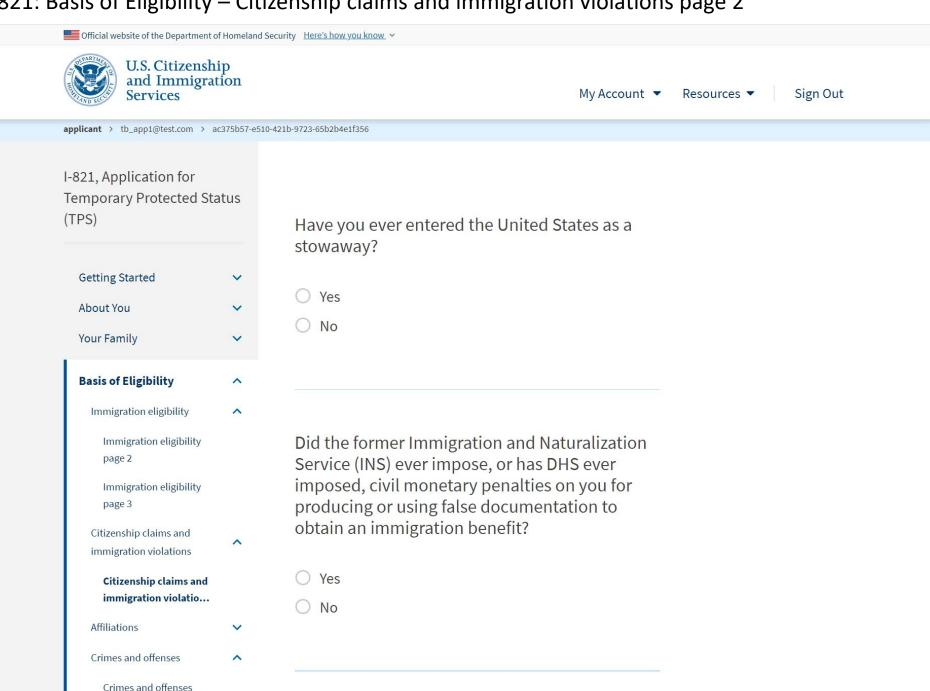
#### I-821: Basis of Eligibility – Immigration eligibility page 3 (User selects 'Yes' on the page)



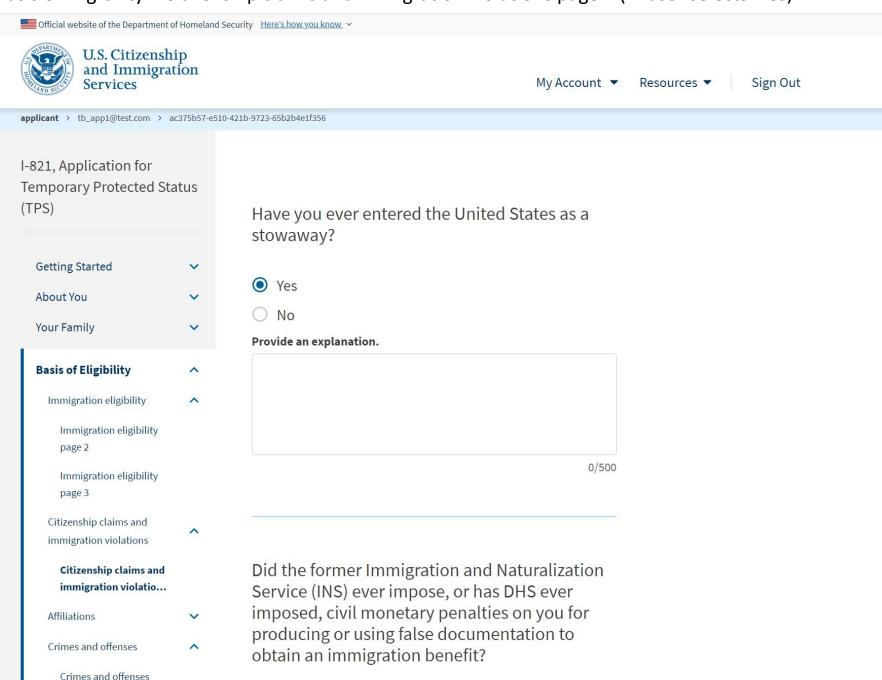
#### I-821: Basis of Eligibility – Citizenship claims and immigration violations



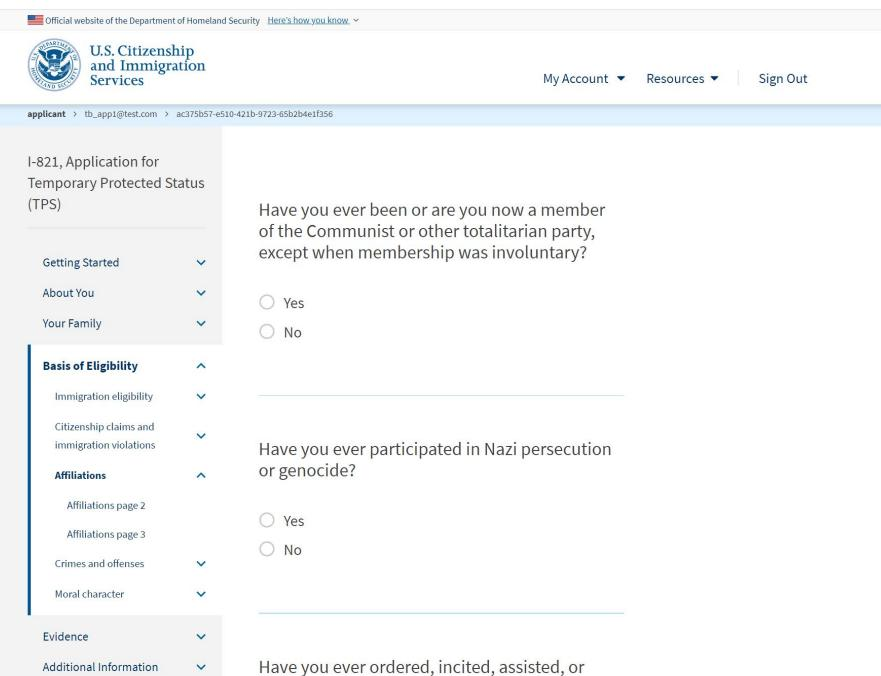
#### I-821: Basis of Eligibility – Citizenship claims and immigration violations page 2



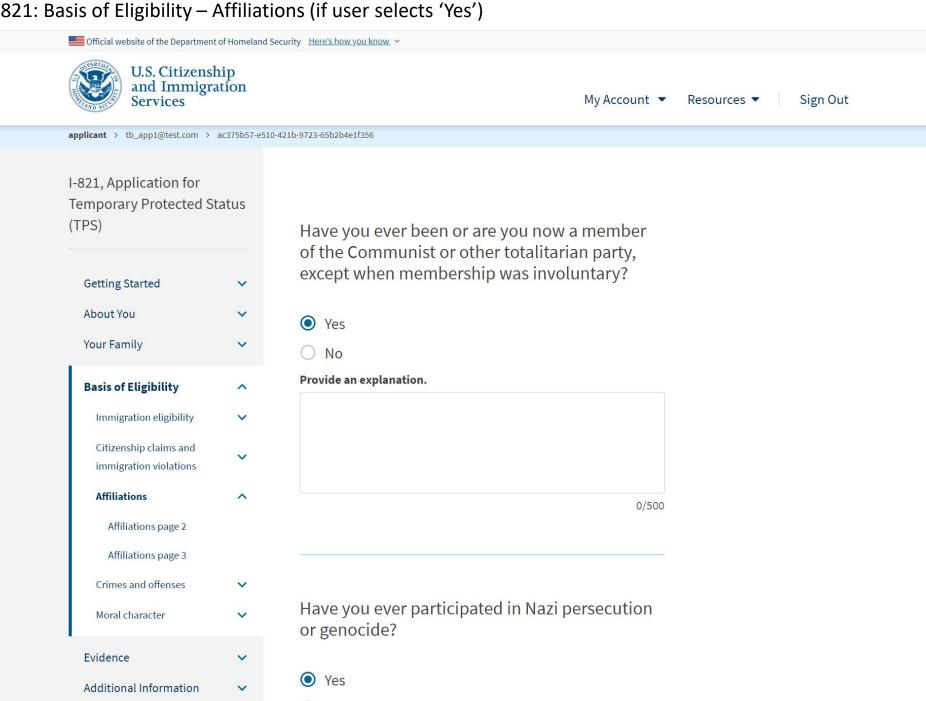
#### I-821: Basis of Eligibility – Citizenship claims and immigration violations page 2 (if user selects 'Yes)



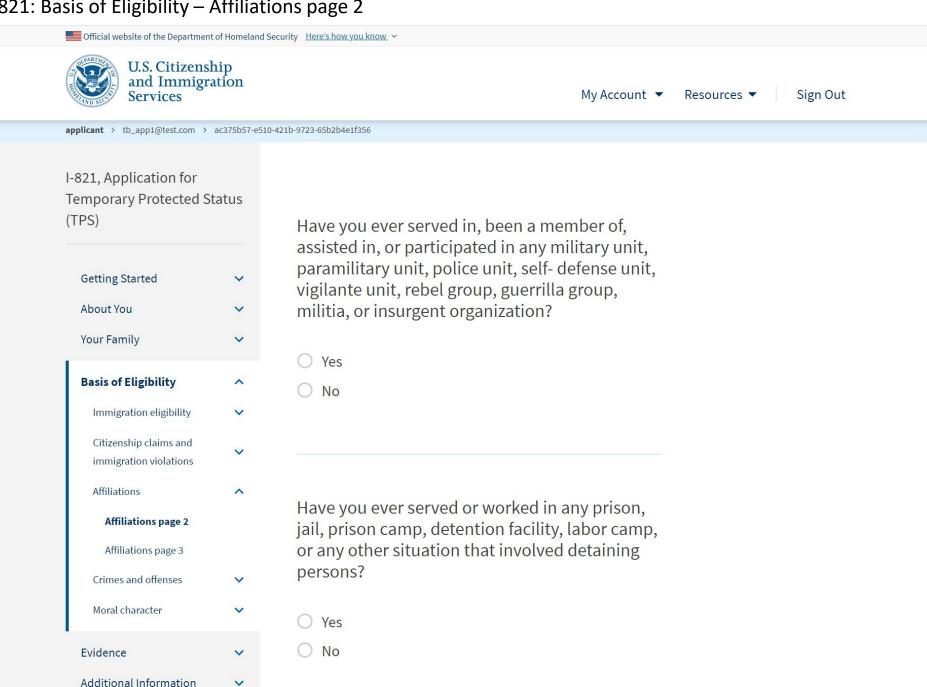
#### I-821: Basis of Eligibility – Affiliations



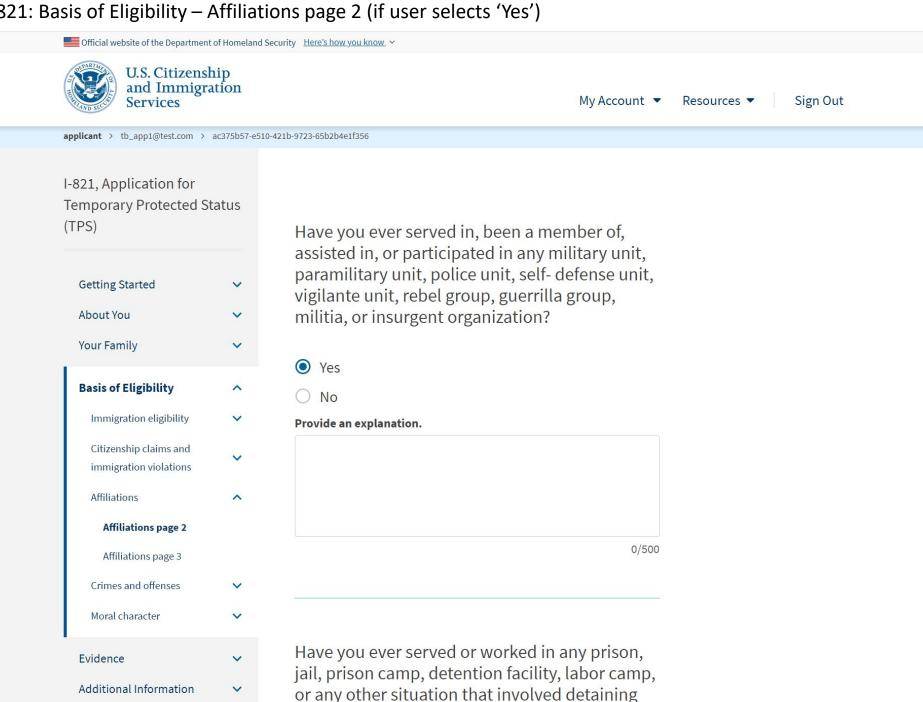
#### I-821: Basis of Eligibility – Affiliations (if user selects 'Yes')



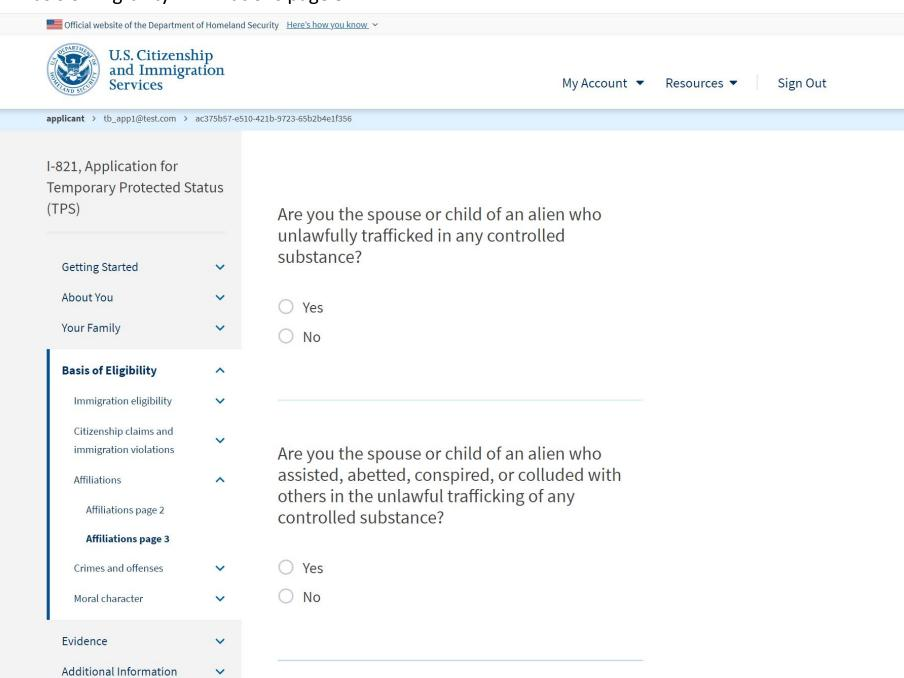
#### I-821: Basis of Eligibility – Affiliations page 2



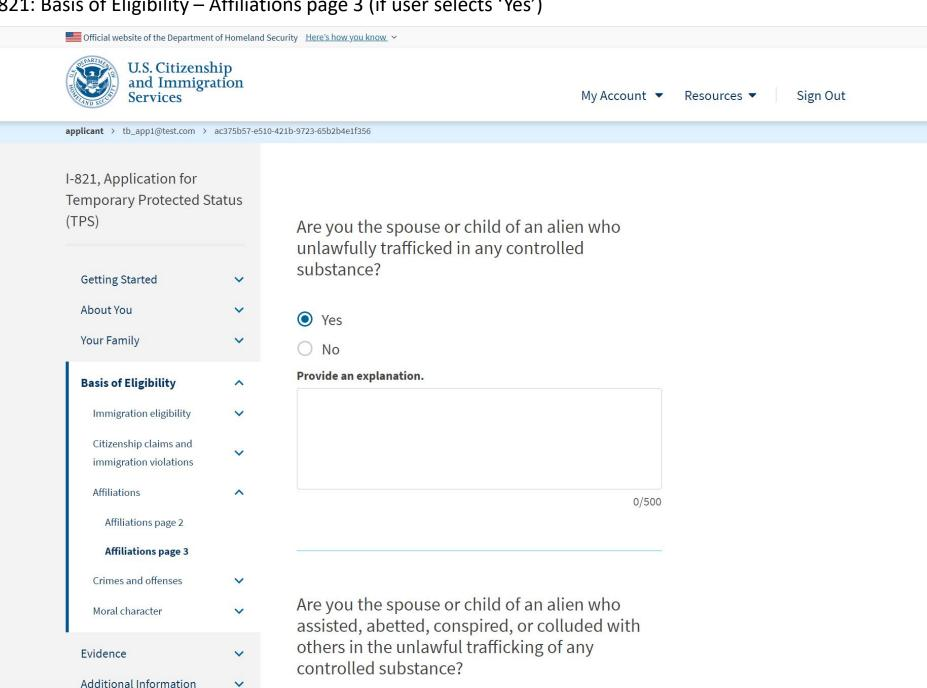
#### I-821: Basis of Eligibility – Affiliations page 2 (if user selects 'Yes')



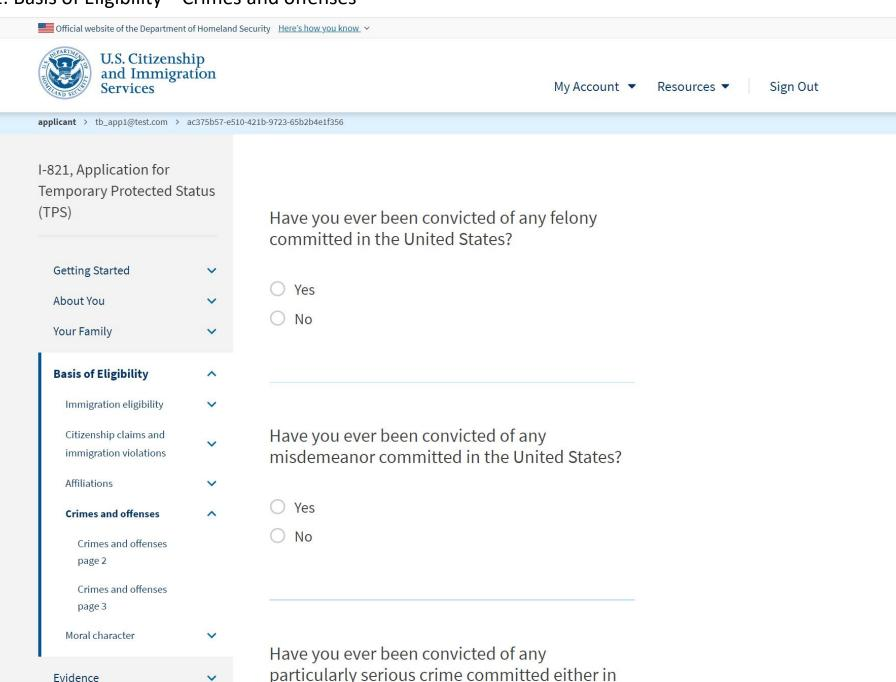
# I-821: Basis of Eligibility – Affiliations page 3



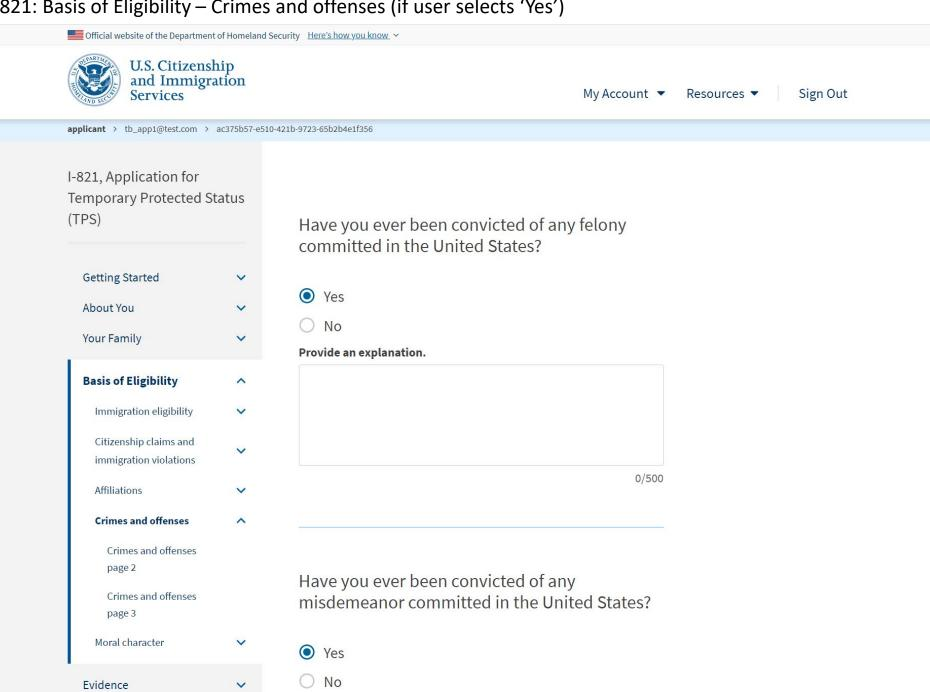
# I-821: Basis of Eligibility – Affiliations page 3 (if user selects 'Yes')



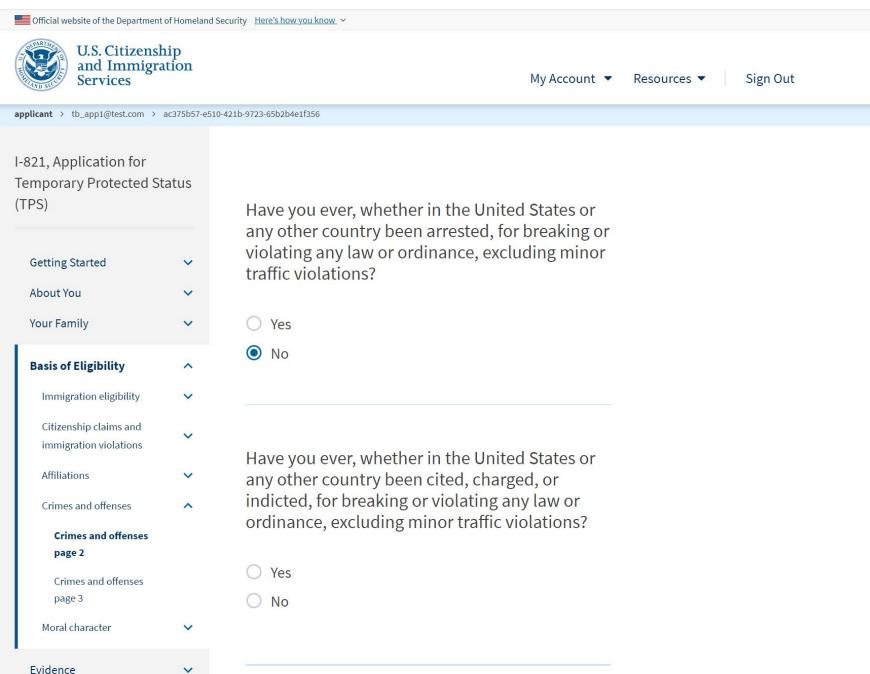
# I-821: Basis of Eligibility – Crimes and offenses



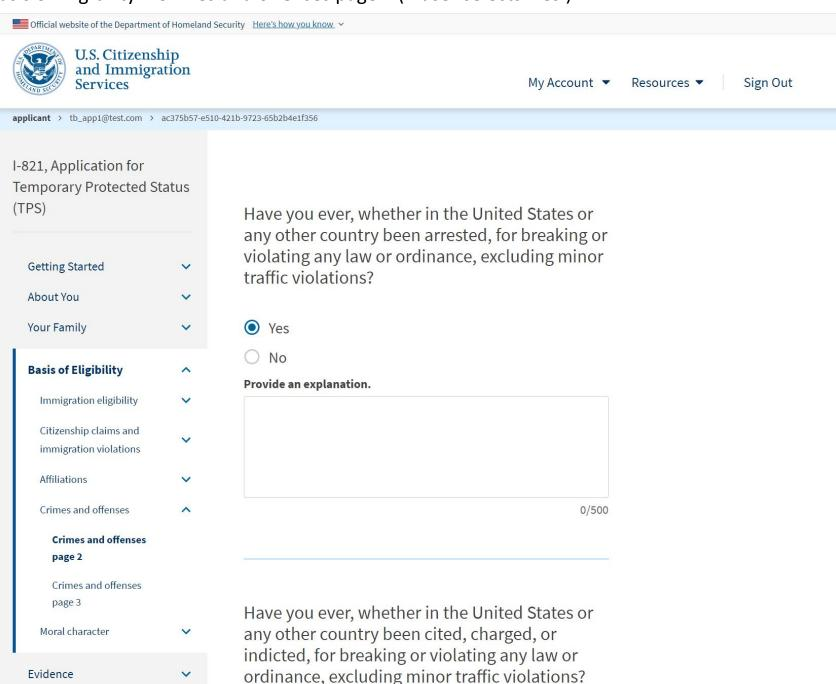
# I-821: Basis of Eligibility – Crimes and offenses (if user selects 'Yes')



# I-821: Basis of Eligibility – Crimes and offenses page 2

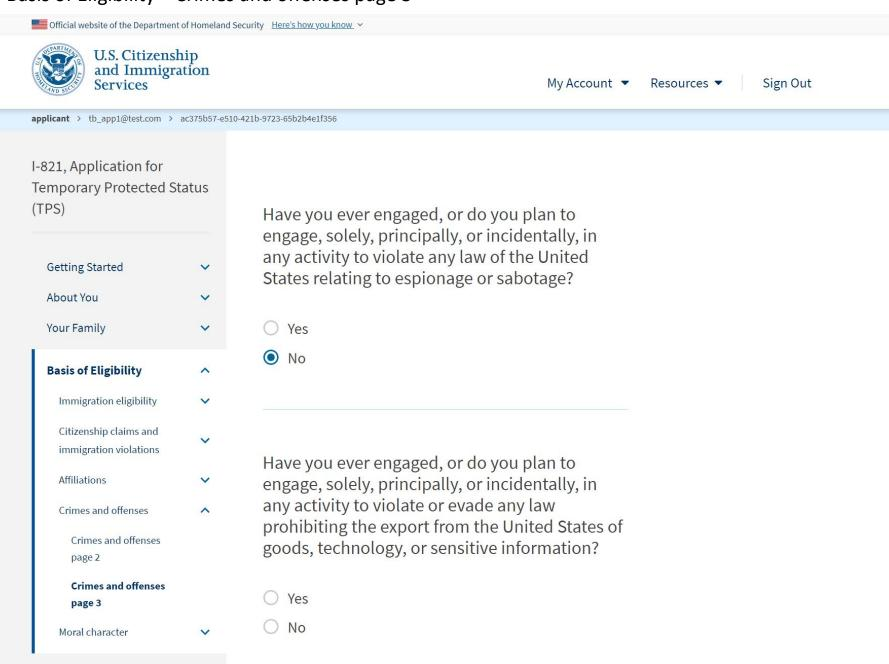


# I-821: Basis of Eligibility – Crimes and offenses page 2 (if user selects 'Yes')

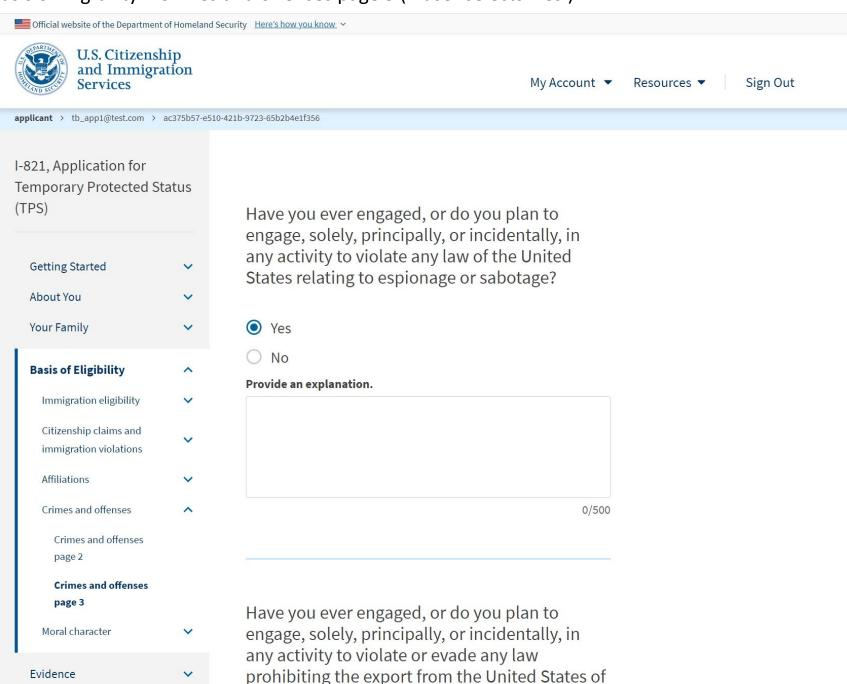


# I-821: Basis of Eligibility – Crimes and offenses page 3

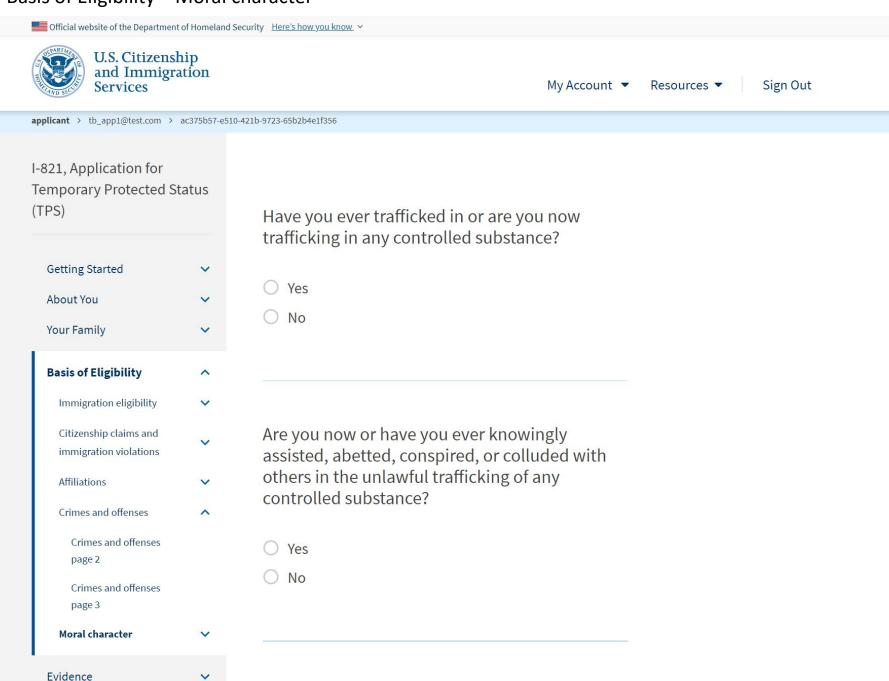
Evidence



# I-821: Basis of Eligibility – Crimes and offenses page 3 (if user selects 'Yes')

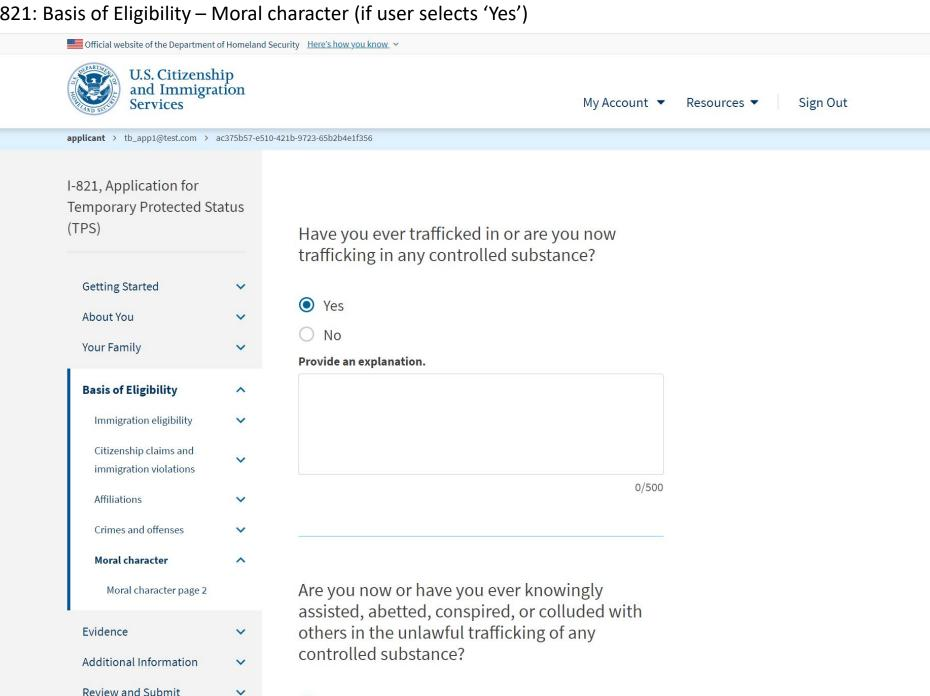


# I-821: Basis of Eligibility – Moral character

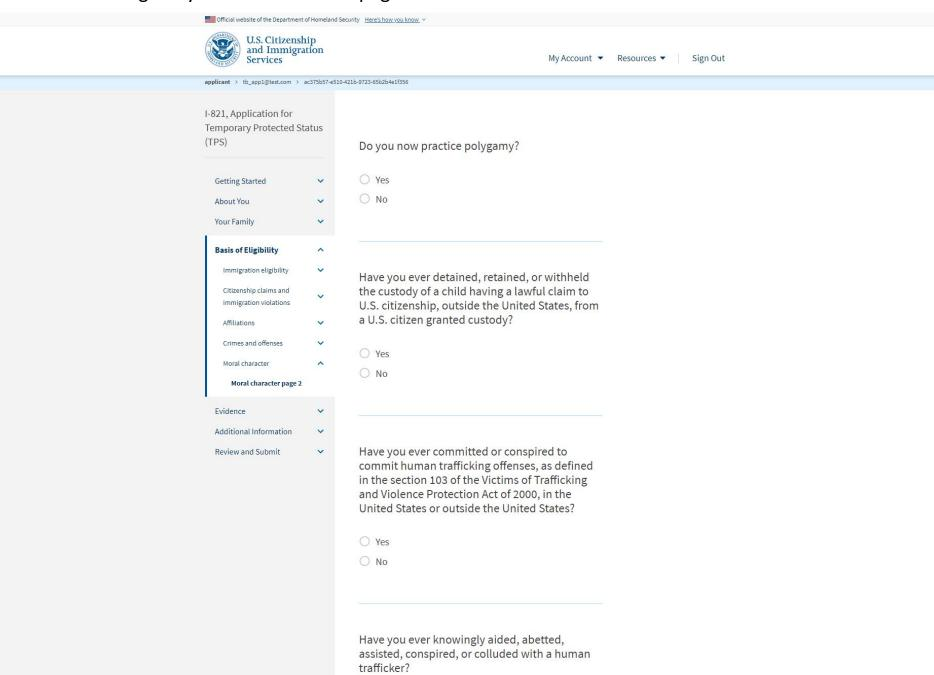


# I-821: Basis of Eligibility – Moral character (if user selects 'Yes')

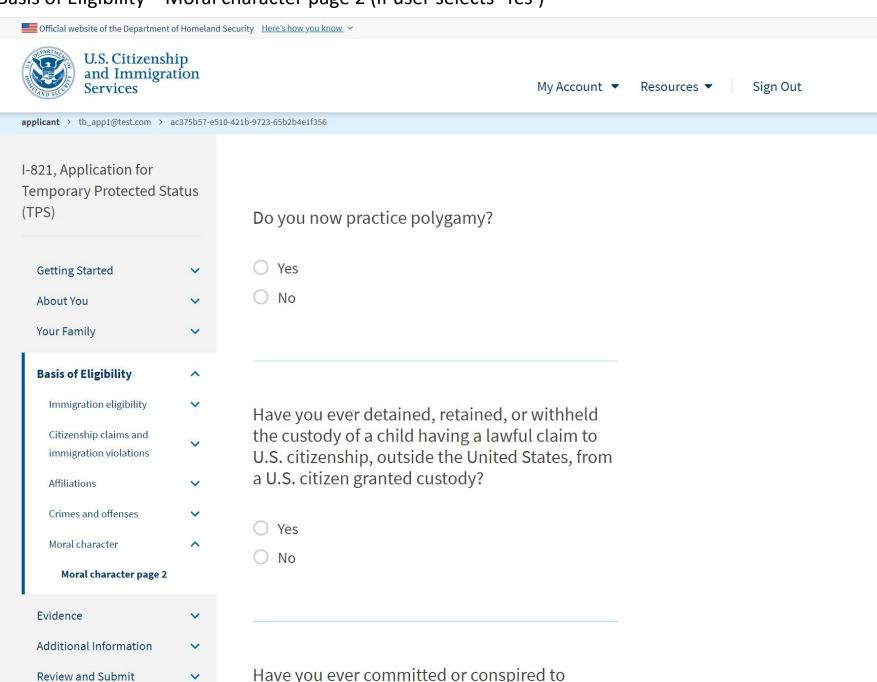
(A) Voc



#### I-821: Basis of Eligibility – Moral character page 2



# I-821: Basis of Eligibility – Moral character page 2 (if user selects 'Yes')



# I-821:Evidence – Proof of identity and nationality

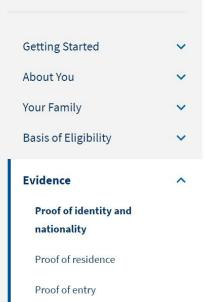
Official website of the Department of Homeland Security Here's how you know.



My Account ▼ Resources ▼ Sign Out

**applicant** > tb\_app1@test.com > ac375b57-e510-421b-9723-65b2b4e1f356

#### I-821, Application for Temporary Protected Status (TPS)



# Additional Information Review and Submit

Criminal history

#### **Proof Of Identity And Nationality**

Upload proof of your identity and nationality. Examples of documents you may submit include copies of your:

- Passport (cover to cover);
- Birth certificate accompanied by photo identification; or
- Any national identity document from your country of origin that includes your photo and/or fingerprint.

#### File requirements

- · Clear and readable
- · Accepted file formats: JPG, JPEG, PDF, TIF, or TIFF
- · No encrypted or password-protected files
- If your documents are in a foreign language, upload a full English translation and the translator's certification with each original document.
- Accepted characters: English letters, numbers, spaces, periods, hyphens, underscores, and parentheses
- Maximum size: 6MB per file

Choose or drop files here to upload

#### I-821:Evidence – Proof of Residence

Official website of the Department of Homeland Security Here's how you know



My Account ▼ Resources ▼ Sign Out

applicant > tb\_app1@test.com > ac375b57-e510-421b-9723-65b2b4e1f356







# Additional Information

Review and Submit

#### Proof Of Residence

Upload proof of your continuous residence in the United States. Examples of documents you may submit include copies of your:

- Employment records (for example, pay stubs; Form W-2, Wage and Tax Statement; certification of the filing of Federal income tax returns; state verification of the filing of state income tax returns; letters from employers; or, if you are self-employed, letters from banks and other firms with which you have done business.)

NOTE: In all of these documents, your name and the name of the employer or other interested organization must appear on the form or letter, as well as relevant dates. Letters from employers must be in affidavit form and the employer must also sign and attest to the affidavit under penalty of perjury. Such letters must include:

- (1) Your address at the time of employment;
- (2) Exact periods of employment;
- (3) Periods of layoff; and
- (4) Duties with the company.

If the employment records are unavailable, submit an affidavit explaining why you cannot obtain these records. Your employer must sign and attest to the affidavit under penalty of perjury.

- Rent receipts, utility bills (for example, gas, electric and phone), and receipts or letters from companies showing the dates during which you received service.
- School records (for example, letters, and report cards) from the schools that you or your children have attended in the United States, showing the names of the schools and periods of school attendance.
- Hospital or medical records concerning treatment or hospitalization of you or your children, showing the name of the medical facility or physician, and the dates

# I-821:Evidence – Proof of entry





My Account ▼ Resources ▼ Sign Out

**applicant** > tb\_app1@test.com > ac375b57-e510-421b-9723-65b2b4e1f356

#### I-821, Application for Temporary Protected Status (TPS)



# Additional Information Review and Submit

Criminal history

#### **Proof Of Entry**

Upload proof of your date of entry into the United States. Examples of documents you may submit include copies of your:

- Passport (cover to cover);
- Form I-94, Arrival-Departure Record; or
- Any documents outlined under Proof of residence on the previous page.

#### File requirements

- Clear and readable
- · Accepted file formats: JPG, JPEG, PDF, TIF, or TIFF
- · No encrypted or password-protected files
- If your documents are in a foreign language, upload a full English translation and the translator's certification with each original document.
- Accepted characters: English letters, numbers, spaces, periods, hyphens, underscores, and parentheses
- Maximum size: 6MB per file

Choose or drop files here to upload

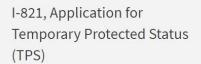
# I-821:Evidence – Criminal history

Official website of the Department of Homeland Security Here's how you know.



My Account ▼ Resources ▼ Sign Out

**applicant** > tb\_app1@test.com > ac375b57-e510-421b-9723-65b2b4e1f356









Additional Information

#### **Criminal History**

attorney may have retained.

If you were ever arrested, charged, and/or convicted for a criminal offense, you will need to provide court disposition records. Upload a certified copy of all arrest reports, court dispositions, sentencing documents, and any other relevant documents. You may also include any mitigating evidence concerning the circumstances of your arrests or convictions that you would like USCIS to consider if you have been arrested or convicted of a crime. If you were placed on probation, you must provide evidence to show that you completed your probationary period.

You do not need to submit documentation for traffic fines and incidents (unless the traffic fines or incidents were alcohol- or drug-related) that did not involve an actual arrest if the penalty was only a fine of less than \$500 or points on your driver's license. However, if you were arrested for any traffic offense, provide disposition documentation, so USCIS can properly assess whether your conviction may relate to your TPS eligibility.

If official documents are not available to you, you must establish that the documents are not available to you or your designated representative. If you claim that a record is not available because of a "confidentiality" law or other reason, please submit:

(1) A copy of your petition or motion to the court or other custodian of the record seeking permission to obtain a copy to submit with your application; and (2) A copy of the court's or custodian's order denying permission, if possible. If you show that you cannot obtain a copy of the official record, you can submit any secondary evidence that might be available, such as copies that you or your

If you cannot obtain primary or secondary evidence, you must provide at least one written statement. Each written statement must:

- (1) Be from a named individual who has personal knowledge to the proceeding;
- (2) Explain the source of the individual's personal knowledge;
- (2) Describe the matrice of the matrice and the matrice of the mat

#### I-821: Additional Information – Additional information

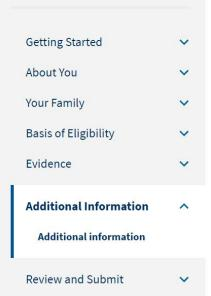




My Account ▼ Resources ▼ Sign Out

**applicant** > tb\_app1@test.com > ac375b57-e510-421b-9723-65b2b4e1f356





#### Additional Information

If you need to provide any additional information for any of your answers to the questions in this form, enter it into the space below. You should include the questions that you are referencing.

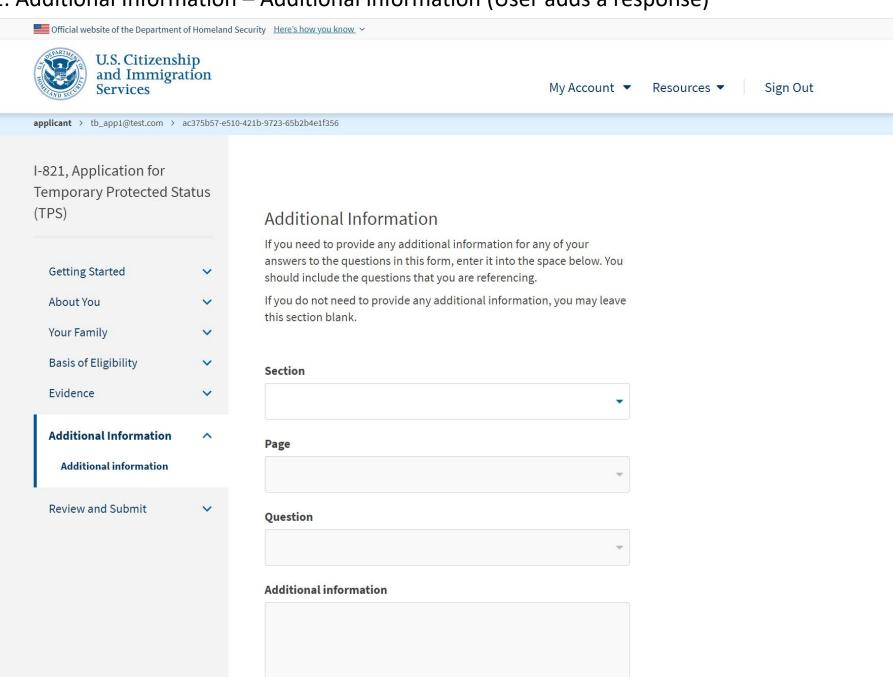
If you do not need to provide any additional information, you may leave this section blank.



Back Next



# I-821: Additional Information – Additional information (User adds a response)



# I-821: Review and Submit – Review your application (with hard stop)

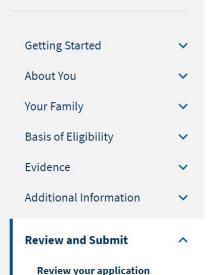




My Account ▼ Resources ▼ Sign Out

**applicant** > tb\_app1@test.com > ac375b57-e510-421b-9723-65b2b4e1f356





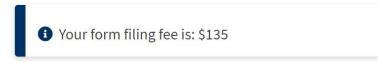
#### Check your application before you submit

We will review your application to check for accuracy and completeness before you submit it.

We encourage you to provide as many responses as you can throughout the application, to the best of your knowledge. Missing information can slow down the review process after you submit your application.

You can return to this page to review your application as many times as you want before you submit it.

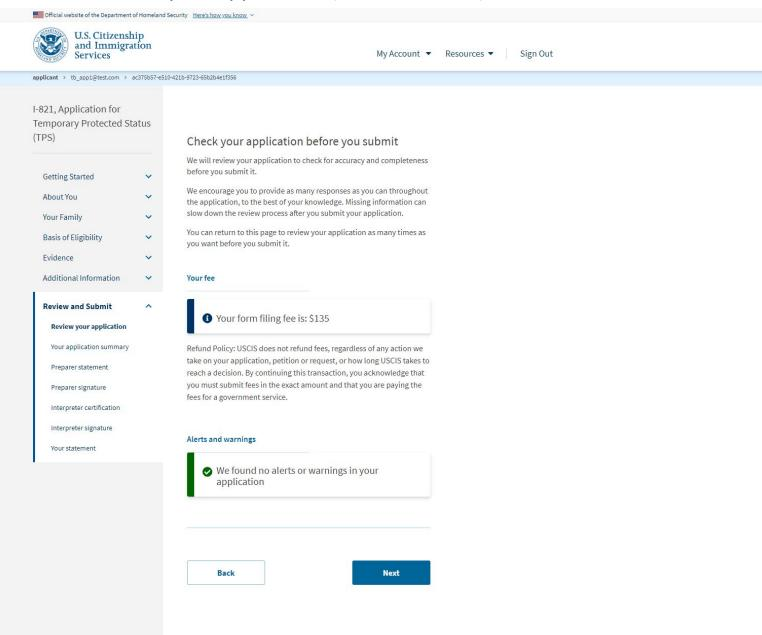
#### Your fee



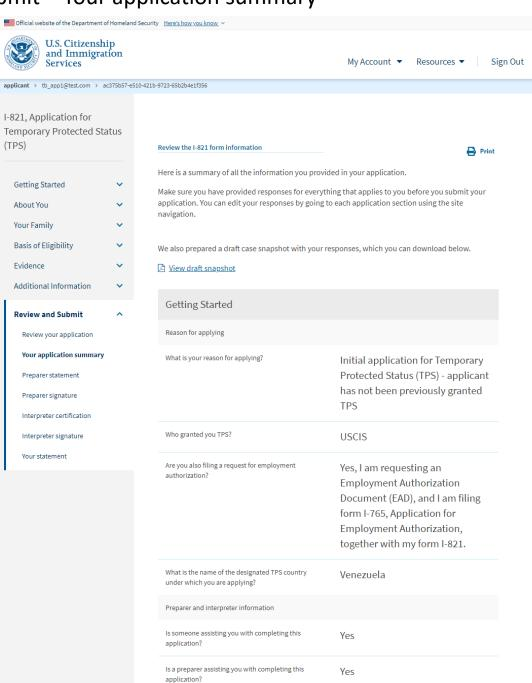
Refund Policy: USCIS does not refund fees, regardless of any action we take on your application, petition or request, or how long USCIS takes to reach a decision. By continuing this transaction, you acknowledge that you must submit fees in the exact amount and that you are paying the fees for a government service.

Alerts and warnings

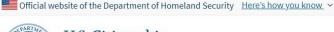
# I-821: Review and Submit – Review your application (without errors)



# I-821: Review and Submit – Your application summary



# I-821: Review and Submit – Preparer statement

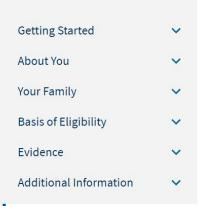




My Account ▼ Resources ▼ Sign Out

applicant > tb\_app1@test.com > ac375b57-e510-421b-9723-65b2b4e1f356

#### I-821, Application for Temporary Protected Status (TPS)





#### Preparer's statement

Your preparer must read the statements below and select the statement that applies to him or her.

If your preparer is an attorney or accredited representative whose representation extends beyond preparation of this application, he or she may be obliged to submit a completed Notice of Entry of Appearance as Attorney or Accredited Representative (G-28) with your application.

- I am not an attorney or accredited representative but have prepared this application on behalf of the applicant and with the applicant's consent.
- I am an attorney or accredited representative and my representation of the applicant in this case does not extend beyond the preparation of this application.
- I am an attorney or accredited representative and my representation of the applicant in this case extends beyond the preparation of this application.

Preparer's certification and signature

# I-821: Review and Submit – Preparer signature

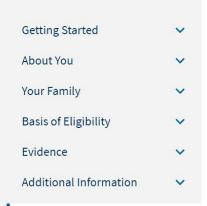




My Account ▼ Resources ▼ Sign Out

applicant > tb\_app1@test.com > ac375b57-e510-421b-9723-65b2b4e1f356







#### Preparer's signature upload

Scan and upload your preparer's completed signature page below.

#### File requirements

- Clear and readable
- Accepted file formats: JPG, JPEG, PDF, TIF, or TIFF
- · No encrypted or password-protected files
- If your documents are in a foreign language, upload a full English translation and the translator's certification with each original document.
- Accepted characters: English letters, numbers, spaces, periods, hyphens, underscores, and parentheses
- · Maximum size: 6MB per file

Choose or drop files here to upload

Back

Next

# I-821: Review and Submit – Interpreter certification

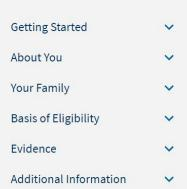




My Account ▼ Resources ▼ Sign Out

applicant > tb\_app1@test.com > ac375b57-e510-421b-9723-65b2b4e1f356

#### I-821, Application for Temporary Protected Status (TPS)





#### Interpreter's certification and signature

Your interpreter must read and agree to the certification below.



I certify, under penalty of perjury, that: I am fluent in English and the language provided in the Getting Started section of this application, and I have read to this applicant in the identified language every question and instruction on this application and his or her answer to every question. The applicant informed me that he or she understands every instruction, question, and answer on the application, including the **Applicant's Certification**, and has verified the accuracy of every answer.

As the applicant's interpreter, you must sign on paper and provide your signature page to the applicant. Follow these steps:

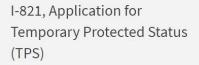
# I-821: Review and Submit – Interpreter signature





My Account ▼ Resources ▼ Sign Out

applicant > tb\_app1@test.com > ac375b57-e510-421b-9723-65b2b4e1f356







#### Interpreter's certification and signature

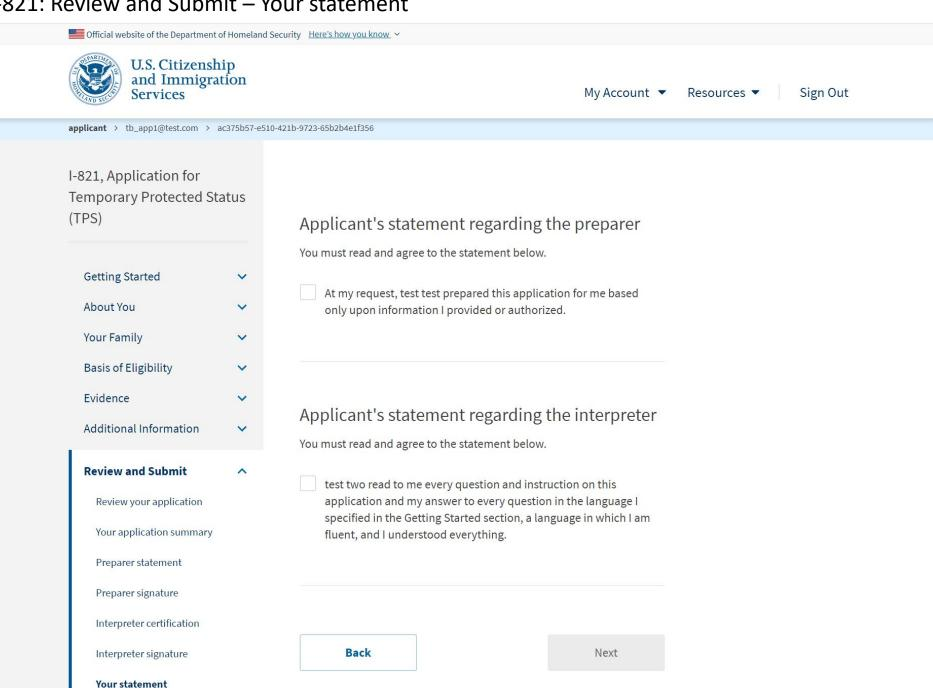
Your interpreter must read and agree to the certification below.



I certify, under penalty of perjury, that: I am fluent in English and the language provided in the Getting Started section of this application, and I have read to this applicant in the identified language every question and instruction on this application and his or her answer to every question. The applicant informed me that he or she understands every instruction, question, and answer on the application, including the **Applicant's Certification**, and has verified the accuracy of every answer.

As the applicant's interpreter, you must sign on paper and provide your signature page to the applicant. Follow these steps:

#### I-821: Review and Submit – Your statement



# I-821: Review and Submit – Your signature

Official website of the Department of Homeland Security Here's how you know



My Account ▼ Resources ▼ Sign Out

**applicant** > tb\_app1@test.com > ac375b57-e510-421b-9723-65b2b4e1f356

#### I-821, Application for Temporary Protected Status (TPS)



# Review and Submit Review your application Your application summary Preparer statement Preparer signature Interpreter certification Interpreter signature Your statement

#### **Applicant Certification**

You must read and agree to the certification below. If you knowingly and willfully falsify or conceal a material fact or submit a false document with your application, we can deny your application and may deny any other immigration benefit. You may also face criminal prosecution and penalties provided by the law.



Copies of any documents I have submitted are exact photocopies of unaltered, original documents, and I understand that USCIS may require that I submit original documents to USCIS at a later date. Furthermore, I authorize the release of any information from any of my records that USCIS may need to determine my eligibility for the immigration benefit I seek.

I further authorize release of information contained in this application, in supporting documents, and in my USCIS records to other entities and persons where necessary for the administration and enforcement of U.S. immigration laws.

# I-821: Review and Submit – Your signature (User selects the checkbox)

Official website of the Department of Homeland Security Here's how you know



I-821, Application for Temporary Protected Status (TPS)





#### **Applicant Certification**

You must read and agree to the certification below. If you knowingly and willfully falsify or conceal a material fact or submit a false document with your application, we can deny your application and may deny any other immigration benefit. You may also face criminal prosecution and penalties provided by the law.



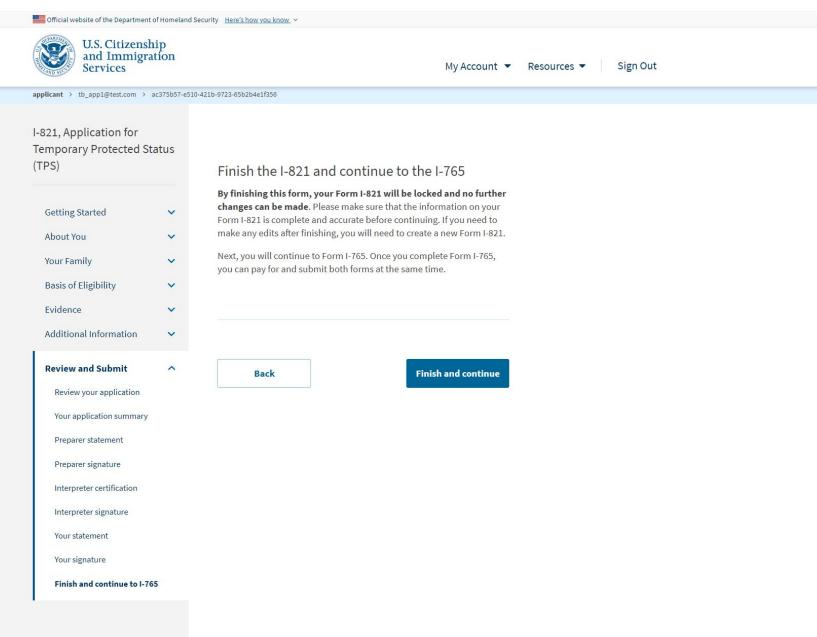
Copies of any documents I have submitted are exact photocopies of unaltered, original documents, and I understand that USCIS may require that I submit original documents to USCIS at a later date. Furthermore, I authorize the release of any information from any of my records that USCIS may need to determine my eligibility for the immigration benefit I seek.

I further authorize release of information contained in this application, in supporting documents, and in my USCIS records to other entities and persons where necessary for the administration and enforcement of U.S. immigration laws.

I understand that USCIS may require me to appear for an appointment to take my biometrics (fingerprints, photograph, and/or signature) and, at that time, I will be required to sign an oath reaffirming that:

1) I reviewed and provided or authorized all of the information in my application;

#### I-821: Review and Submit – Finish the I-821 and continue to the I-765



# I-765: Application Overview

Official website of the Department of Homeland Security Here's how you know



My Account ▼ F

Resources <

Sign Out

applicant > tb\_app1@test.com > ac375b57-e510-421b-9723-65b2b4e1f356

# I-765, Application For Employment Authorization

Certain foreign nationals who are in the United States may file Form I-765, Application for Employment Authorization, to request employment authorization and an Employment Authorization Document (EAD). Other foreign nationals whose immigration status authorizes them to work in the United States without restrictions may also use Form I-765 to apply for an EAD that shows such authorization.

Foreign nationals may also apply for a Social Security number and card on Form I-765.

If you are a lawful permanent resident, a conditional permanent resident, or a nonimmigrant only authorized for employment with a specific employer under 8 CFR 274a.12(b), do not use Form I-765.

Learn more about employment authorization.



#### Before You Start Your Application

#### **Eligibility**

You may apply online if you're eligibility category is:

- (c)(3)(A) F-1 student, pre-completion OPT;
- (c)(3)(B) F-1 student, post-completion OPT;
- (c)(3)(C) F-1 student, 24-month extension for STEM students (students holding a

# I-765: Start Application

Official website of the Department of Homeland Security Here's how you know



My Account ▼ Resources ▼ Sign Out

applicant > tb\_app1@test.com > ac375b57-e510-421b-9723-65b2b4e1f356

# Completing Your Form Online

# Filing online

Submitting your application online is the same as mailing in a completed paper form. They both gather the same information.

# ♣ Complete the Getting Started section first

You should answer all questions in the Getting Started section first so we can best customize the rest of your online form experience.

# ✓ Provide as many responses as you can

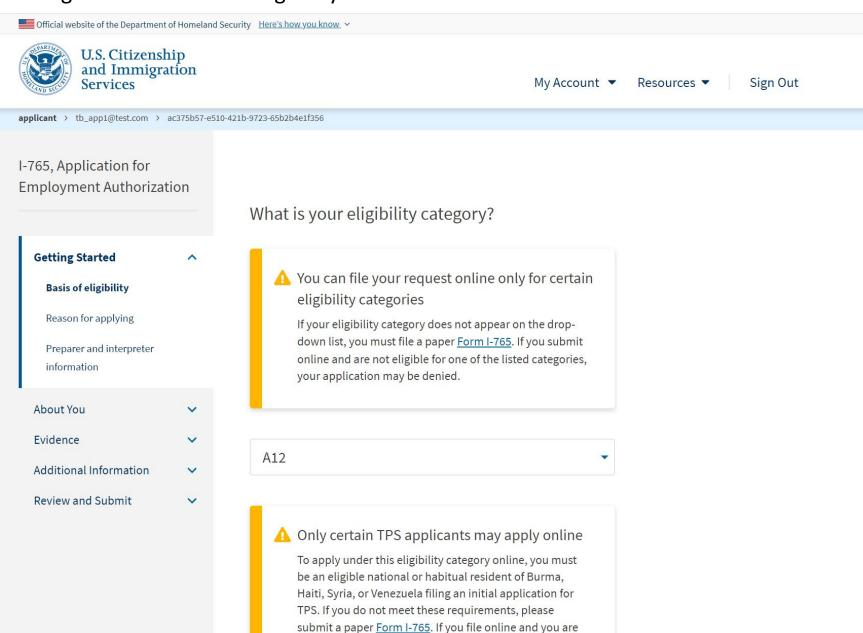
You should provide as many responses as you can. Incomplete fields or sections and missing information can slow down the process after you submit your form.

# ■ We will automatically save your responses

We will automatically save your information when you select next to go to a new page or navigate to another section of the form. We will save your information for 30 days from today, or from the last time you worked on the form.

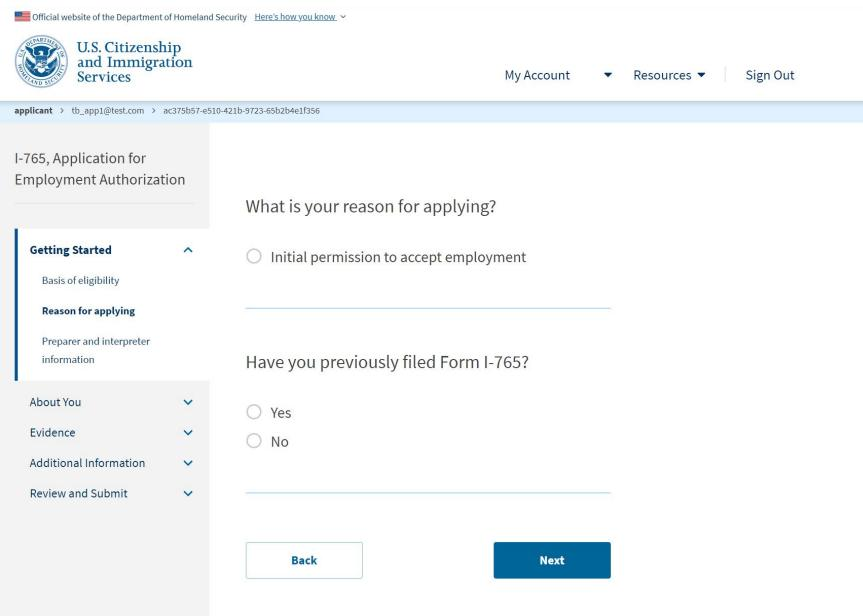
# User Completes I-765

# I-765: Getting Started – Basis of eligibility

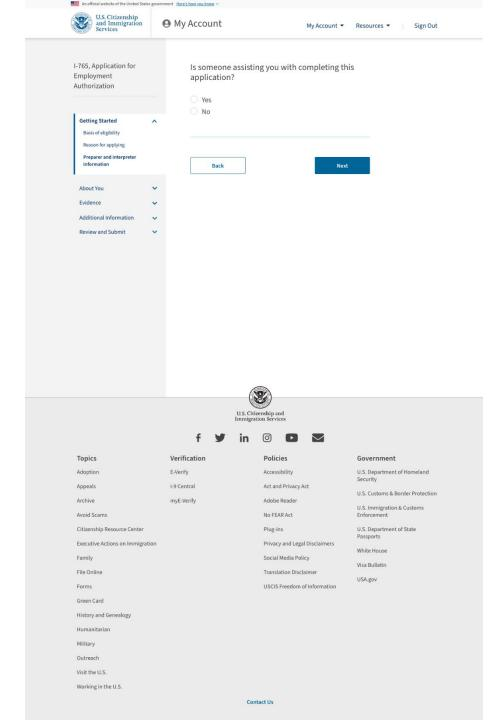


not allowed to, we may deny your application.

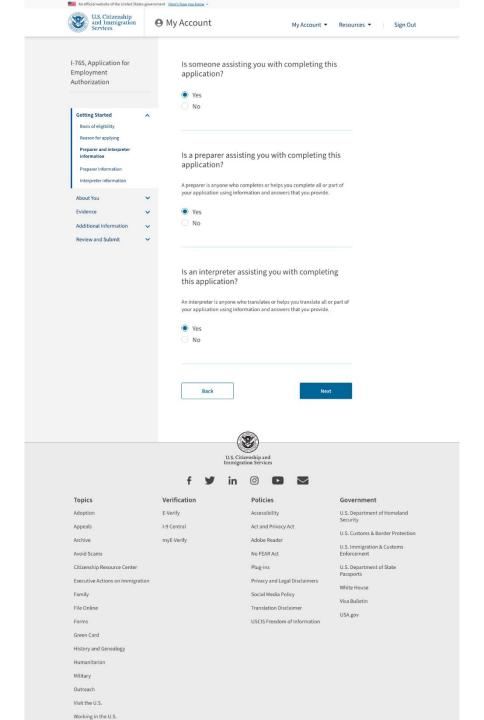
# I-765: Getting Started – Reason for applying



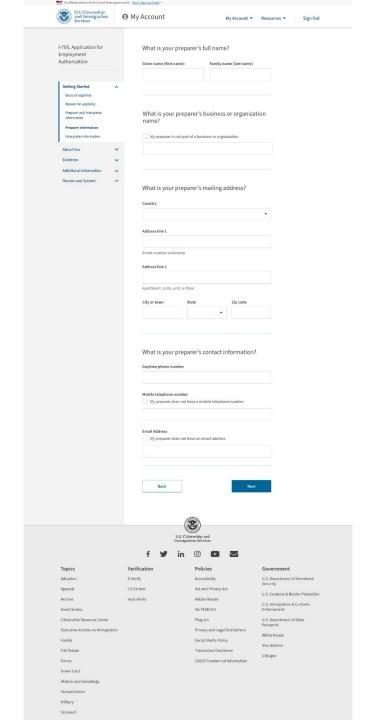
# I-765: Getting Started



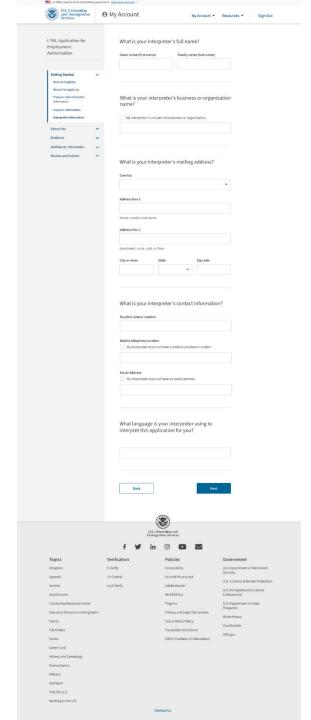
# I-765: Getting Started



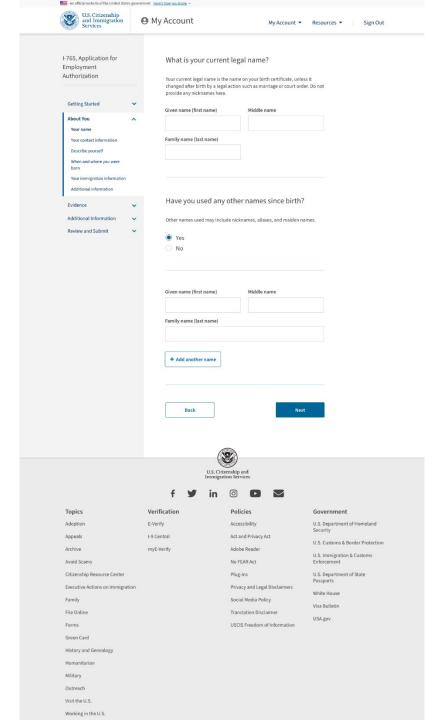
# I-765: Getting Started



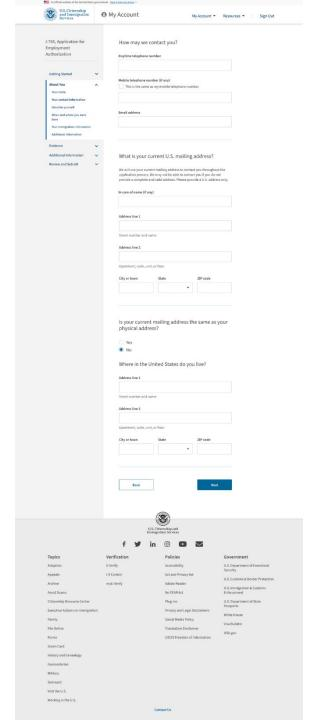
# I-765: Getting Started



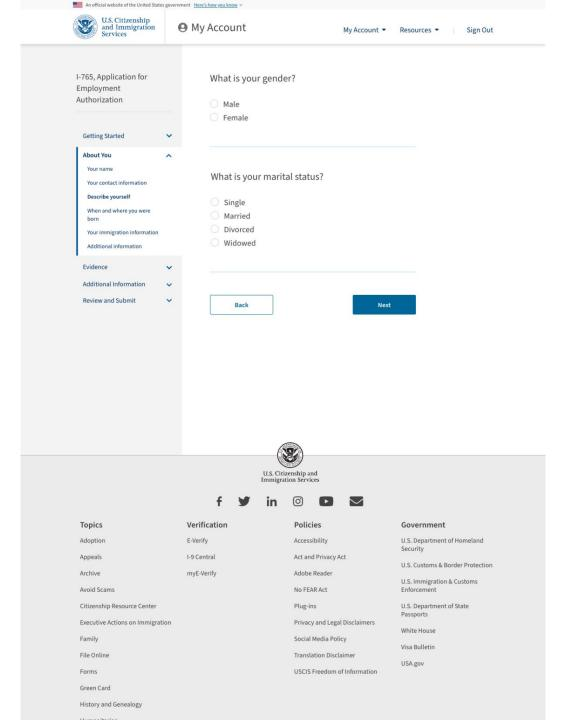
## I-765: About You



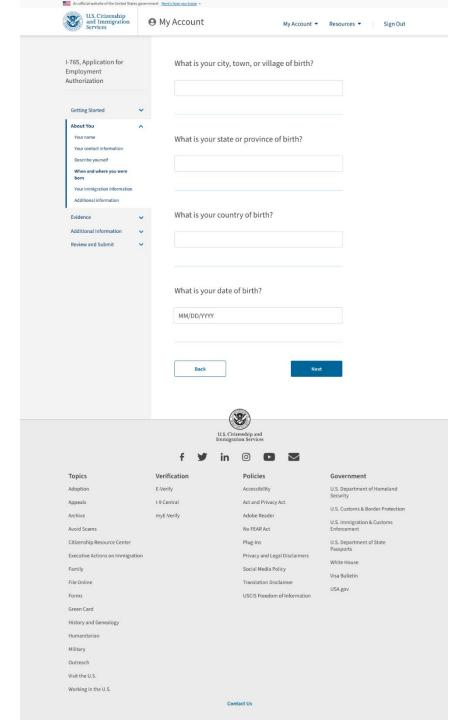
# I-765 : About You



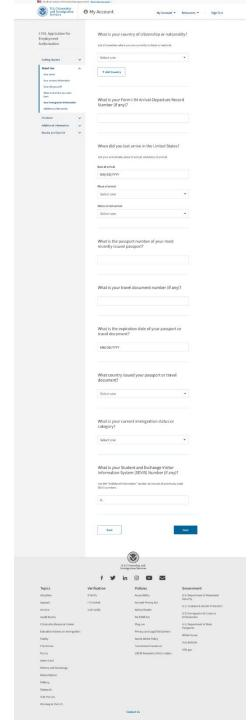
## I-765: About You



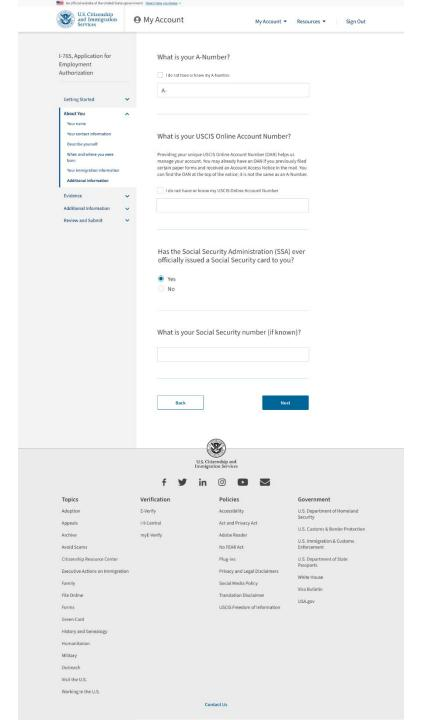
## I-765: About You



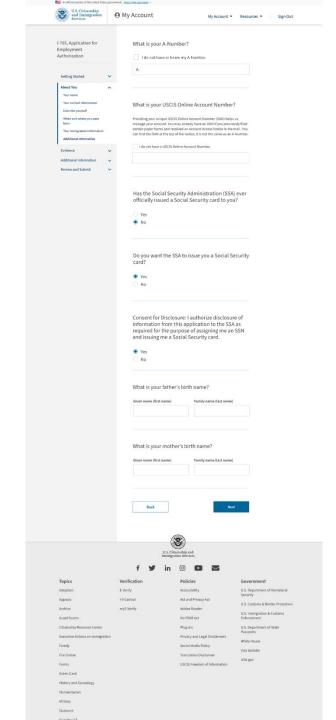
# I-765 : About You



## I-765: About You



# I-765 : About You



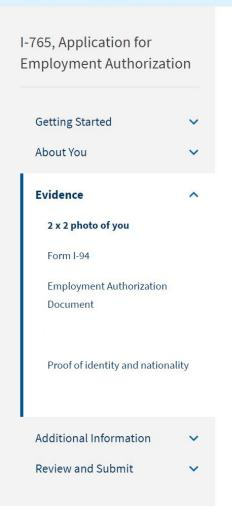
# I-765: Evidence – 2 x 2 photo of you





My Account ▼ Resources ▼ Sign Out

applicant > tb\_app1@test.com > ac375b57-e510-421b-9723-65b2b4e1f356



#### 2 X 2 Photo Of You

Upload a recent color photograph of yourself that measures 2 inches by 2 inches, with your face measuring 1 inch to 1 3/8 inch from your chin to the top of your head. Your eyes should be between 1 1/8 inch and 1 3/8 inch from the bottom of the photo.

Make sure your whole face is visible, you are facing the camera directly, and the background is white or off-white. Your head must be bare, unless contrary to your religious beliefs.

If you need help understanding the photo requirements or want to resize, rotate, or crop your photo, you can use to the Department of State's <u>photo composition tools</u>. Please note that we cannot approve your application without your photos.

#### File requirements

- · Clear and readable
- Accepted file formats: JPG, JPEG, or PNG
- · No encrypted or password-protected files
- If your documents are in a foreign language, upload a full English translation and the translator's certification with each original document.
- Accepted characters: English letters, numbers, spaces, periods, hyphens, underscores, and parentheses
- Maximum size: 6MB per file

Choose or drop files here to upload

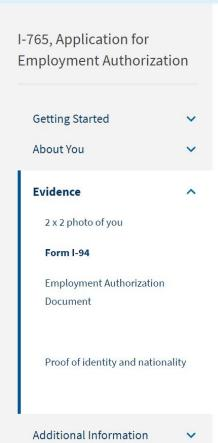
#### I-765: Evidence – Form I-94





My Account ▼ Resources ▼ Sign Out

**applicant** > tb\_app1@test.com > ac375b57-e510-421b-9723-65b2b4e1f356



Review and Submit

#### I-94, Arrival And Departure Record

Upload a copy of one of the following:

- Your Form I-94, Arrival-Departure Record (front and back);
- A printout of your electronic Form I-94; or
- Your passport or other travel document.

If you were admitted to the United States by CBP at an airport or seaport after April 30, 2013, CBP may have issued you an electronic Form I-94 instead of a paper Form I-94. You may visit the CBP website to obtain a paper version of an electronic Form I-94. CBP does not charge a fee for this service. Some travelers admitted to the United States at a land border, airport, or seaport, after April 30, 2013, with a passport or travel document, who were issued a paper Form I-94 by CBP, may also be able to obtain a replacement Form I-94 from the CBP website without charge.

If your Form I-94 cannot be obtained from the CBP website, it may be obtained by filing Form I-102, Application for Replacement/Initial Nonimmigrant Arrival-Departure Record, with USCIS. USCIS does charge a fee for this service.

#### File requirements

- · Clear and readable
- Accepted file formats: JPG, JPEG, PDF, TIF, or TIFF
- · No encrypted or password-protected files
- If your documents are in a foreign language, upload a full English translation and the translator's certification with each original document.
- Accepted characters: English letters, numbers, spaces, periods, hyphens, underscores, and parentheses
- Maximum size: 6MB per file

# I-765: Evidence – Employment Authorization Document





My Account ▼ Resources ▼ Sign Out

applicant > tb\_app1@test.com > ac375b57-e510-421b-9723-65b2b4e1f356



# Employment Authorization Document Or Government ID

Upload a copy of your last Employment Authorization document (EAD) (front and back). If you were not previously issued an EAD, you must upload a copy of a government-issued identity document (such as a passport) showing your picture, name, and date of birth; a birth certificate with photo ID; a visa issued by a foreign consulate; or a national ID document with photo and/or fingerprint. The identity document photocopy must clearly show your facial features and contain your biographical information.

#### File requirements

- · Clear and readable
- · Accepted file formats: JPG, JPEG, PDF, TIF, or TIFF
- · No encrypted or password-protected files
- If your documents are in a foreign language, upload a full English translation and the translator's certification with each original document.
- Accepted characters: English letters, numbers, spaces, periods, hyphens, underscores, and parentheses
- Maximum size: 6MB per file

Choose or drop files here to upload

# I-765: Evidence – Proof of identity and nationality





My Account ▼ Resources ▼ Sign Out

applicant > tb\_app1@test.com > ac375b57-e510-421b-9723-65b2b4e1f356



#### **Proof Of Identity And Nationality**

Upload proof of your identity and nationality. Examples of documents you may submit include copies of your:

- Passport(cover to cover);
- · Birth certificate accompanied by photo identification; or
- Any national identity document from your country of origin that includes your photo and/ or fingerprint.

#### File requirements

- · Clear and readable
- · Accepted file formats: JPG, JPEG, PDF, TIF, or TIFF
- · No encrypted or password-protected files
- If your documents are in a foreign language, upload a full English translation and the translator's certification with each original document.
- Accepted characters: English letters, numbers, spaces, periods, hyphens, underscores, and parentheses
- Maximum size: 6MB per file

Choose or drop files here to upload

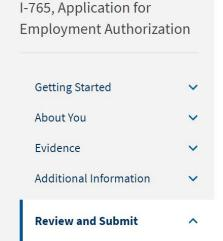
# I-765: Review and Submit – Review your application (with hard stop)





My Account ▼ Resources ▼ Sign Out

applicant > tb\_app1@test.com > ac375b57-e510-421b-9723-65b2b4e1f356



Review your application

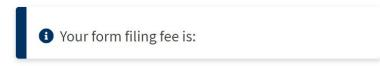
#### Check your application before you submit

We will review your application to check for accuracy and completeness before you submit it.

We encourage you to provide as many responses as you can throughout the application, to the best of your knowledge. Missing information can slow down the review process after you submit your application.

You can return to this page to review your application as many times as you want before you submit it.

#### Your fee



Refund Policy: USCIS does not refund fees, regardless of any action we take on your application, petition or request, or how long USCIS takes to reach a decision. By continuing this transaction, you acknowledge that you must submit fees in the exact amount and that you are paying the fees for a government service.

Alerts and warnings

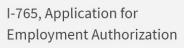
# I-765: Review and Submit – Review your application (without errors)

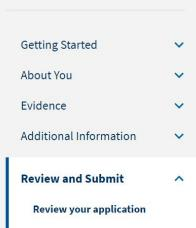




My Account ▼ Resources ▼ Sign Out

**applicant** > tb\_app1@test.com > ac375b57-e510-421b-9723-65b2b4e1f356





Your application summary

Your statement

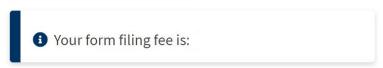
#### Check your application before you submit

We will review your application to check for accuracy and completeness before you submit it.

We encourage you to provide as many responses as you can throughout the application, to the best of your knowledge. Missing information can slow down the review process after you submit your application.

You can return to this page to review your application as many times as you want before you submit it.

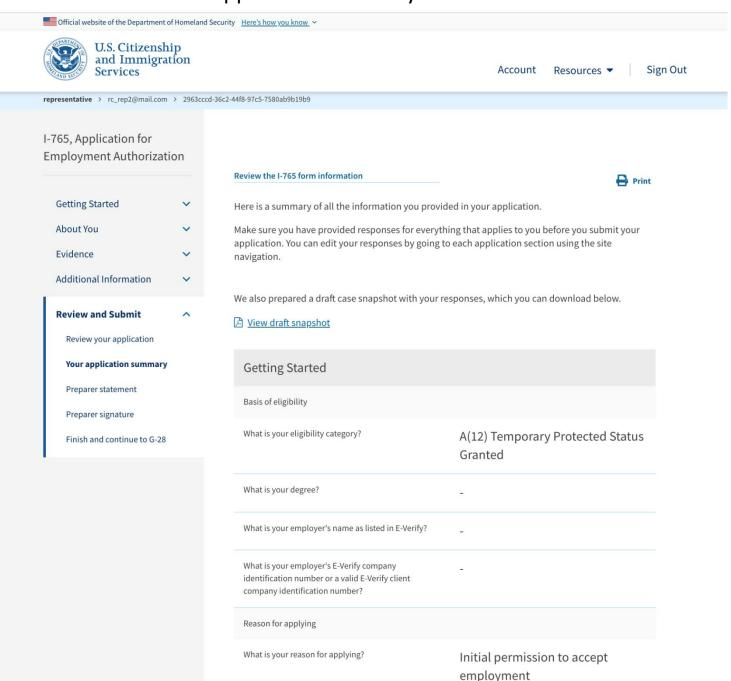
#### Your fee



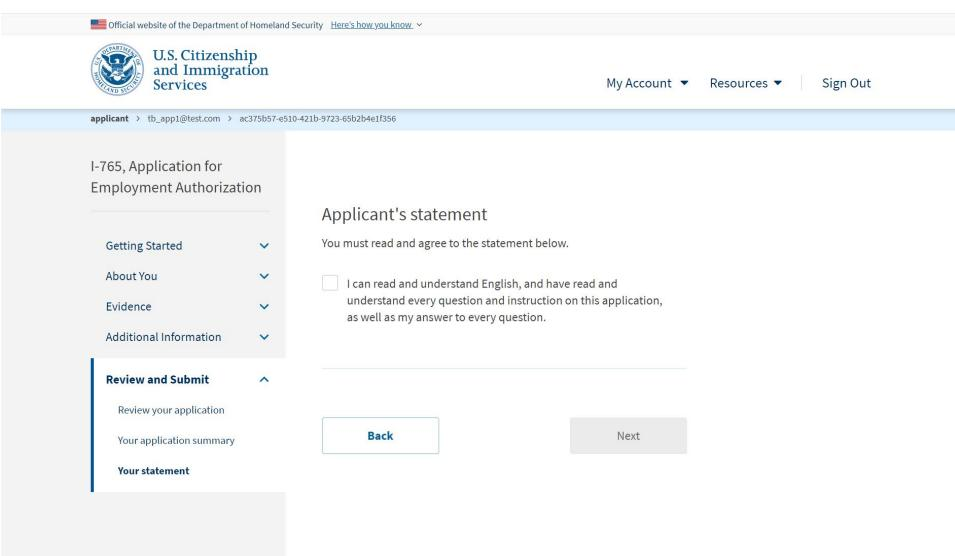
Refund Policy: USCIS does not refund fees, regardless of any action we take on your application, petition or request, or how long USCIS takes to reach a decision. By continuing this transaction, you acknowledge that you must submit fees in the exact amount and that you are paying the fees for a government service.

Alerts and warnings

# I-765: Review and Submit – Your application summary



## I-765: Review and Submit – Your statement





# I-765: Review and Submit – Your signature



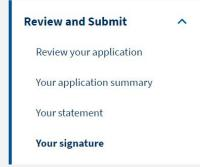


My Account ▼ Resources ▼ Sign Out

**applicant** > tb\_app1@test.com > ac375b57-e510-421b-9723-65b2b4e1f356

## I-765, Application for Employment Authorization





### Applicant's Declaration and Certification

You must read and agree to the certification below. If you knowingly and willfully falsify or conceal a material fact or submit a false document with your application, we can deny your application and may deny any other immigration benefit. You may also face criminal prosecution and penalties provided by the law.



Copies of any documents I have submitted are exact photocopies of unaltered, original documents, and I understand that USCIS may require that I submit original documents to USCIS at a later date. Furthermore, I authorize the release of any information from any and all of my records that USCIS may need to determine my eligibility for the immigration benefit that I seek.

I furthermore authorize release of information contained in this application, in supporting documents, and in my USCIS records, to other entities and persons where necessary for the administration and enforcement of U.S. immigration law.

# I-765: Review and Submit – Pay and submit

Official website of the Department of Homeland Security Here's how you know



My Account ▼ Resources ▼ Sign Out

**applicant** > tb\_app1@test.com > ac375b57-e510-421b-9723-65b2b4e1f356

#### Pay for and submit your applications

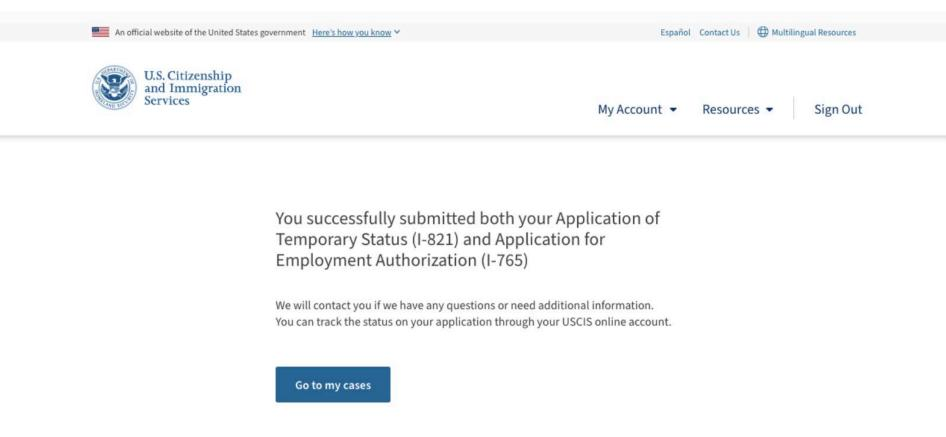
The final step to submit your Form I-821, Application for Temporary Protected Status (TPS) and Form I-765, Application for Employment Authorization is to pay the required fee.

| Category                       | Amount |
|--------------------------------|--------|
| Form I-821                     |        |
| Form I-765                     |        |
| Biometrics                     |        |
| Your total application fee is: |        |
|                                |        |

Refund Policy: By continuing this transaction, you agree that you are paying for a government service and that the filing fee, biometric services fee and all related financial transactions are final and not refundable, regardless of any action USCIS takes on an application, petition or request, or how long USCIS takes to reach a decision. You must submit all fees in the exact amounts.

Pay.gov flow (outside myUSCIS UI)

# Concurrent Filing: Confirmation – Payment successful





# Concurrent Filing: Confirmation – Payment unsuccessful

Official website of the Department of Homeland Security Here's how you know



My Account ▼ Resources ▼ Sign Out

applicant > tb\_app1@test.com > ac375b57-e510-421b-9723-65b2b4e1f356

You did not submit your Application for Temporary Status (I-821) or Application for Employment Authorization (I-765)

Your payment failed or was canceled before it could be processed on Pay.gov.

You can try again now to sign and submit your petition or save your petition and exit. We will save your petition for 30 days from when you started it.

Sign and submit

