NATIONAL CENTER FOR EDUCATION STATISTICS NATIONAL ASSESSMENT OF EDUCATIONAL PROGRESS

National Assessment of Educational Progress (NAEP) 2024

Appendix J3
2024 School Questionnaires

OMB# 1850-0928 v.29



March 2023

Appendix J3 provides the school survey questionnaires that will be administered in 2024. Grades 4 and 8 Core, Math, Reading, and Charter School questionnaires were previously approved in 2022 (OMB# 1850-0928 v.28), and any changes to the items from the 2022 administration are reflected in summary tables. Additionally, grade 8 Science and grade 12 Core, Math, and Reading were previously approved in 2019 (OMB# 1850-0928 v.15), and any changes to the items from the 2019 administration are reflected in summary tables.

Updates to the school survey questionnaires, including new COVID-19 SQs, will be available in this document in Amendment #2 by May 2023. Draft NIES questionnaires will be included in Amendment #2 and final questionnaires will be in Amendment #3 (July 2023). Note that all login screens and paper booklet covers contained in this document will be updated with the most current OMB clearance expiration date before administration.

Table of Contents

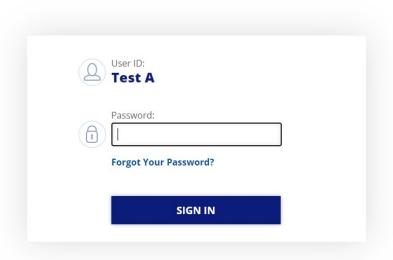
School Questionnaires

School Administrator Questionnaire Login Screen	
Sample School Questionnaire Booklet Covers	2
Appendix J3-1: Operational Grade 4 (Core)	
Appendix J3-2: Operational Grade 8 (Core)	14
Appendix J3-3: Summary of Changes Operational Grade 12 (Core)	23
Appendix J3-4: Operational Grade 12 (Core)	24
Appendix J3-4: Operational Grade 4 (Mathematics)	32
Appendix J3-5: Operational Grade 8 (Mathematics)	38
Appendix J3-6: Operational Grade 12 (Mathematics)	42
Appendix J3-7: Operational Grade 4 (Reading)	48
Appendix J3-8: Operational Grade 8 (Reading)	52
Appendix J3-9: Operational Grade 12 (Reading)	50
Appendix J3-10: Operational Grade 8 (Science)	60
Appendix J3-11: Operational Grade 4, 8, and 12 Charter School	64

School Administrator Questionnaire Login Screen



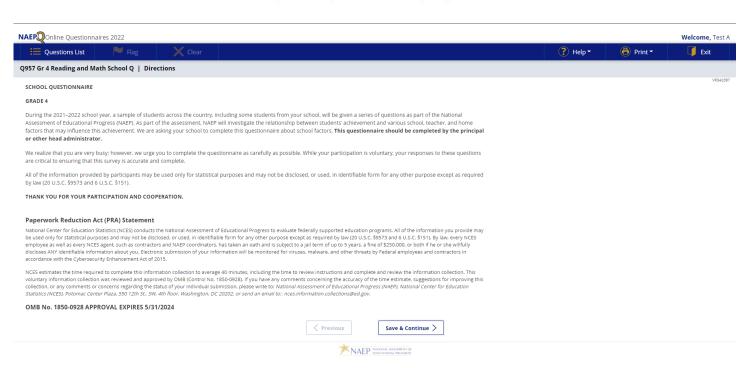





When you have finished or if you need to stop before finishing, please LOG OUT of the survey system by clicking "Exit" and CLOSE ALL browser windows or screens to keep your responses secure.

For example, if you used Chrome or Safari to open the survey, make sure no Chrome or Safari windows or screens are open after you end the survey.

Not closing all browsers may allow someone else to see your responses.



Sample School Questionnaire Booklet Covers



2022 Grade 4

School Questionnaire

Q-957

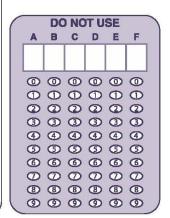
Directions For School Staff

To complete this questionnaire:

Use a number 2 pencil.

- Answer each question to the best of your ability.
- Return the questionnaire to your NAEP school coordinator by ___/ ___.

	SCHO	001 #	
		VL II	
	_		



National Center for Education Statistics (NCES) conducts the National Assessment of Educational Progress to evaluate federally supported education programs. All of the Information you provide may be used only for statistical purposes and may not be disclosed, or used, in identificate form for any other purpose except as required by law (20 U.S.C, §5973 and 6 U.S.C, §151), By law, every NCES employee as well as every NCES agent, such as contractors and NAEP coordinators, has taken an oath and is subject to a fall term of up to 5 years, a fine of \$250,000, or both if he or she willfully discloses ANY identifiable information about you. Electronic aubmission of your information will be monitored for viruses, malware, and other threats by Federal employees and contractors in accordance with the Cybersecurity Enhancement Act of 2015. PLACE LABEL HERE

NCES estimates the time required to complete this information collection to average 40 minutes, including the time to review instructions and complete and review the information collection. This Including the time to review instructions and complete and review the information collection. This voluntary information collection was reviewed and approved by OMB (Control No. 1850-0828), if you have any comments concerning the accuracy of the time estimate, suggestions for improving this collection, or any comments or concerns regarding the status of your individual submission, please write to: National Assessment of Educational Progress (NAEP), National Center for Education Statistics (NCES), Potomac Center Plaza, 550 12th St., SW, 4th floor, Washington, DC 20202, or send an email to: nces. information. collections@ed.gov.

OMB No. 1850-0928. APPROVAL EDPIRES 6/31/2024

202643-001:321 Printed in the USA by Pearson ISD35059

1.	W na	it grades are taught in your school? Select all squares that apply.	
	(A)	Pre-kindergarten	
	(B)	Kindergarten	
	0	1st grade	
	Φ	2nd grade	
	(D)	3rd grade	
	(D)	4th grade	
	0	5th grade	
	0	6th grade	
	Θ	7th grade	
	0	8th grade	
	(8)	9th grade	
	0	10th grade	
	0	11th grade	
	0	12th grade	
			VH860697
2.	Can	your school be described by any of the following? Select all squares that apply.	
	₪	Elementary school	
	₿	Middle or junior high school	
	0	Secondary school	
	Φ	Regular school with a magnet program	
	(E)	A magnet school or a school with a special program emphasis, e.g., science/mathematics school, performing arts school, talented/gifted school, foreign language immersion school	1
	Ð	Special education school: primarily serves students with disabilities	
	©	Alternative school: offers a curriculum designed to provide alternative or nontraditional education, not clearly categorized as regular, special, or vocational education $\frac{1}{2}$	
	⊕	Private independent school	

Private religiously affiliated school

© Charter school administered by local school district

Independent charter school

3.		ase identify the organization(s) listed below to which your school is most closely affiliated. Select squares that apply.	
	(A)	American Association of Christian Schools	
	(13)	Association of Christian Schools International	
	0	Christian Schools International	
	0	National Association of Episcopal Schools	
	(D)	National Association of Independent Schools	
	(D)	National Catholic Educational Association	
	©	National Society of Hebrew Day Schools	
	0	The Association of Boarding Schools	
	Φ	Not affiliated with any organization	
			VH253912
4.	Wh	at is the current enrollment in your school?	
	П		
	Ш		
_	Of	de de deste competito con lled in competito de la legación de la l	VH240208
5.		the students currently enrolled in your school, what percentage has been identified as ited-English proficient?	
	(A)	0%	
	®	1–5%	
	0	6–10%	
	0	11–25%	
	(26–50%	
	Ð	51-75%	
	0	76–90%	
	0	Over 90%	
			VH253923
6.	App	proximately what percentage of fourth-graders in your school is new this year?	
		%	

7.	Abo	out what percentage of this year's fourth-graders was held back and is repeating fourth grade?	
	(A)	0%	
	(B)	1-2%	
	0	3–5%	
	0	6–10%	
	(E)	More than 10%	
			VH240209
8.		t school year, approximately what percentage of students at your school enrolled after the first of school?	
	(A)	0%	
	(B)	1–3%	
	0	4–6%	
	0	7–10%	
	(D)	11–20%	
	(D)	Over 20%	
			VH240210
9.		t school year, approximately what percentage of students at your school left before the end of school year?	
	(A)	0%	
	(B)	1–3%	
	0	4-6%	
	0	7–10%	
	(D)	11–20%	
	(D)	Over 20%	
			VH240212
10.		out what percentage of your teachers is absent on an average day? (Include all absences in culating this rate.)	
	(A)	0–2%	
	(B)	3–5%	
	0	6–10%	
	0	More than 10%	

			VH240215
11.	Doe	es your school participate in the National School Lunch Program?	
	(4)	Yes	
	(13)	No	
			VH240216
12.	Ho	w does the school operate the program?	
	(4)		
	(B)	All students in school receive free lunch under special provisions (e.g., Provision 2 or 3).	
			VH240218
13.	Du	ring this school year, about what percentage of students in your school was eligible to receive	
		ee or reduced-price lunch through the National School Lunch Program?	
	(4)	0%	
	1	1–5%	
	0	6–10%	
	0	11-25%	
	(E)	26–34%	
	(D)	35–50%	
	(6)	51-75%	
	0	76–99%	
	Θ	100%	
			VH240219
14.	Doe	s your school receive Title I funding? (Title I is a federally funded program that provides	
	edu	cational services, such as remedial reading or remedial math, to children who live in areas a high concentrations of low-income families.)	
	₪	No	
	ⅎ	Yes, our school receives funds, which are targeted to eligible students.	
	0	Yes, our school receives funds, which are used for schoolwide purposes.	

15. Approximately what percentage of students in your school receives the following services? Select one circle in each row. Students who receive more than one service should be counted for each service they receive. Please report the percentage of students who receive each of the following services as of the day you respond to this questionnaire.

	None	1-5%	6–10%	11–25%	26-50%	51-75%	76-90%	Over 90%	
a. Targeted Title I services	0	8	0	0	Θ	Ð	0	Θ	VH241931
b. Gifted and talented program	8	®	0	Θ	Θ	Ð	0	Θ	VH241922
c. English-as-a- second-language (not in a bilingual education program)	0	®	0	Θ	©	©	0	•	VH241924
d. Special education	0	®	0	0	Ð	©	0	Θ	VH241925

VH240220

- 16. During a typical week of school, what is the total number of regularly scheduled volunteers, including parents, working in the school? Include only volunteers physically in the school building.
 - **(A)** ()
 - ® 1-5
 - © 6-10
 - @ 11-15
 - © 16-25
 - D More than 25

VH241938

17. Approximately what percentage of students in your school have parents or guardians who do each of the following activities? Select one circle in each row.

	Not applicable	0-10%	11-25%	26-50%	Over 50%	
a. Volunteer regularly to help in the classroom or another part of the school (Include only volunteers physically in the school building.)	0	(9)	0	0	©	VH241940
b. Attend teacher-parent conferences	8	8	0	Θ	©	VH241939

18. For all teacher counts entered in this item:

INCLUDE these types of teachers:

- Regular
- Special area or resource teachers (e.g., special education, Title I, art, music, physical education)
- Long-term substitute teachers

INCLUDE these types of teachers:

- · Itinerant teachers who teach part-time at this school
- Employees reported in other items of this section if they also have a part-time teaching assignment at this school

DO NOT INCLUDE:

- Student teachers
- Short-term substitute teachers
- Teachers who teach ONLY pre-kindergarten or adult education

Around the first of October, how many TEACHERS held full-time or part-time positions or assignments in this school? *If none, mark (0) in the boxes.*a. Full-time

	Full-time teachers
b. Part-time	
	Part-time teachers

VH547401

- 19. Does your school, district, or diocese offer tenure to teachers?
 - Yes
 - ® No

- 20. In this school year, which of the following types of computers or other digital devices are available in your school or distributed by the school for student use? Select all squares that apply.
 - Desktop computers
 - Laptop computers (including Chromebooks)
 - Tablets (for example, Surface Pro, iPad, Kindle Fire)

21.	Wh	at is the average age of the desktop computers in your school?	
	(4)	Up to 2 years old	
	(B)	More than 2 years but less than 4 years old	
	0	More than 4 years but less than 6 years old	
	0	6 years old or more	
	(I don't know.	
			VH860699
22	I	and asked where are dealthy assessment available for students to work? Select all	VH300099
22.		your school, where are desktop computers available for students to work? Select all ares that apply.	
	(A)	In some classrooms	
	®	In all classrooms	
	0	In a media center	
	0	In a computer lab	
	1	In the school library	
	(D)	The school distributed desktop computers to students doing distance learning.	
			VH587118
23.		at is the total number of laptop computers (including Chromebooks) available for dents in your school? Enter the number of laptop computers.	
	П	ППП	
	ш		
24	1171		VH587129
24.		at is the average age of the laptop computers (including Chromebooks) in your school?	
		Up to 2 years old	
		More than 2 years but less than 4 years old	
		More than 4 years but less than 6 years old	
	0	6 years old or more	
	(I)	I don't know.	

25. In your school, where are laptop computer students to work? Select all squares th		
 In some classrooms 		
⑤ In all classrooms		
© In a media center		
In a computer lab		
In the school library		
① On mobile carts		
© The school distributed laptop com	puters to students doing distance learning.	
		VH311502
26. What is the total number of tablets (for ex-	ample, Surface Pro, iPad, Kindle Fire) available	
for students in your school? Enter the		
ПППП		
		VH587138
27. What is the average age of the tablets (for school?	example, Surface Pro, iPad, Kindle Fire) in your	
Out to 2 years old		
More than 2 years but less than 4 years.	years old	
O More than 4 years but less than 6	years old	
6 years old or more		
I don't know.		
MARK THE CONTROL OF T	The control of the second of the control of the con	VH860793
28. In your school, where are tablets (for example students to work? Select all squares the squares that the squares the squares that the s	mple, Surface Pro, iPad, Kindle Fire) available for nat apply.	
 In some classrooms 		
In all classrooms		
In a media center		
In a computer lab		
In the school library		
① On mobile carts		
© The school distributed tablets to	students doing distance learning.	

- 29. In your school, is there a wireless Internet connection that students can use for schoolwork?
 - Yes, everywhere or almost everywhere in the school.
 - Yes, in some areas of the school.
 - O No

Appendix J3-2: Operational Grade 8 (Core)

1.	Wha	at grades are taught in your school? Select all squares that apply.	
	(A)	Pre-kindergarten	
	®	Kindergarten	
	0	1st grade	
	0	2nd grade	
	(D)	3rd grade	
	Ð	4th grade	
	©	5th grade	
	(H)	6th grade	
	Φ	7th grade	
	0	8th grade	
	(1)	9th grade	
	0	10th grade	
	(8)	11th grade	
	1	12th grade	
			VH860697
2.	Car	your school be described by any of the following? Select all squares that apply.	
	(4)	Elementary school	
	(B)	Middle or junior high school	
	0	Secondary school	
	0	Regular school with a magnet program	
	(A magnet school or a school with a special program emphasis, e.g., science/s school, performing arts school, talented/gifted school, foreign language imm	
	1	Special education school: primarily serves students with disabilities	
	©	Alternative school: offers a curriculum designed to provide alternative or nontraditional education, not clearly categorized as regular, special, or vocational education	
	\oplus	Private independent school	
	Φ	Private religiously affiliated school	
	0	Independent charter school	
	(1)	Charter school administered by local school district	

3.		ase identify the organization(s) listed below to which your school is most closely affiliated. Select squares that apply.	
	(4)	American Association of Christian Schools	
	(13)	Association of Christian Schools International	
	0	Christian Schools International	
	0	National Association of Episcopal Schools	
	(National Association of Independent Schools	
	(D)	National Catholic Educational Association	
	0	National Society of Hebrew Day Schools	
	\oplus	The Association of Boarding Schools	
	Θ	Not affiliated with any organization	
			VH253912
4.	Wh	at is the current enrollment in your school?	
	П		
	Ц		
			VH240208
5.		the students currently enrolled in your school, what percentage has been identified as ited-English proficient?	
	(1)	0%	
	(1)	1–5%	
	0	6–10%	
	0	11–25%	
	(26–50%	
	(D)	51–75%	
	0	76–90%	
	0	Over 90%	
			VH253943
6.	App	proximately what percentage of eighth-graders in your school is new this year?	
	Ш	L 1 %	

			VH240214
7.	Abo	out what percentage of this year's eighth-graders was held back and is repeating eighth grade?	
	(A)	0%	
	(B)	1–2%	
	0	3–5%	
	Ф	6–10%	
	(D)	More than 10%	
			VH240209
8.		t school year, approximately what percentage of students at your school enrolled after the first of school?	
	(A)	0%	
	(B)	1–3%	
	0	4-6%	
	0	7–10%	
	(D)	11–20%	
	(D)	Over 20%	
			VH240210
9.		t school year, approximately what percentage of students at your school left before the end of school year?	
	(4)	0%	
	®	1–3%	
	0	4-6%	
	0	7–10%	
	(D)	11–20%	
	1	Over 20%	
10.		out what percentage of your teachers is absent on an average day? (Include all absences in culating this rate.)	VH240212
	(A)	0–2%	
	(13)	3–5%	
	0	6–10%	
	0	More than 10%	

			VH240215
11.	Doe	s your school participate in the National School Lunch Program?	
	(A)	Yes	
	(B)	No	
			VH240216
12.	Hov	v does the school operate the program?	
	(4)	Student eligibility is determined individually, and eligible students receive free or reduced-price lunch.	
	(B)	All students in school receive free lunch under special provisions (e.g., Provision 2 or 3).	
			VH240218
13.		ing this school year, about what percentage of students in your school was eligible to receive see or reduced-price lunch through the National School Lunch Program?	
	(A)	0%	
	(B)	1–5%	
	0	6–10%	
	0	11–25%	
	(D)	26–34%	
	(D)	35–50%	
	(G)	51–75%	
	0	76–99%	
	Θ	100%	
			VH240219
14.	edu	es your school receive Title I funding? (Title I is a federally funded program that provides cational services, such as remedial reading or remedial math, to children who live in areas a high concentrations of low-income families.)	
	₪	No	
	®	Yes, our school receives funds, which are targeted to eligible students.	
	0	Yes, our school receives funds, which are used for schoolwide purposes.	

15. Approximately what percentage of students in your school receives the following services? Select one circle in each row. Students who receive more than one service should be counted for each service they receive. Please report the percentage of students who receive each of the following services as of the day you respond to this questionnaire.

	None	1-5%	6–10%	11–25%	26-50%	51-75%	76-90%	Over 90%	
a. Targeted Title I services	8	8	0	0	(9	Ð	0	Θ	VH241931
b. Gifted and talented program	8	(8)	0	Θ	Θ	(F)	0	⊕	VH241922
c. English-as-a- second-language (not in a bilingual education program)	8	(8)	0	0	©	©	0	⊕	VH241924
d. Special education	®	®	0	0	Œ	Ð	0	⊕	VH241925

VH240220

- 16. During a typical week of school, what is the total number of regularly scheduled volunteers, including parents, working in the school? Include only volunteers physically in the school building.
 - **a** 0
 - ® 1-5
 - © 6-10
 - @ 11-15
 - D 16-25
 - D More than 25

VH241938

17. Approximately what percentage of students in your school have parents or guardians who do each of the following activities? Select one circle in each row.

	Not applicable	0–10%	11–25%	26-50%	Over 50%	
a. Volunteer regularly to help in the classroom or another part of the school (Include only volunteers physically in the school building.)	Θ	(9)	0	Θ	Θ	VH241940
b. Attend teacher-parent conferences	8	(8)	0	0	Œ	VH241939

18. For all teacher counts entered in this item:

INCLUDE these types of teachers:

- Regular
- Special area or resource teachers (e.g., special education, Title I, art, music, physical education)
- Long-term substitute teachers

INCLUDE these types of teachers:

- · Itinerant teachers who teach part-time at this school
- Employees reported in other items of this section if they also have a part-time teaching assignment at this school

DO NOT INCLUDE:

- Student teachers
- Short-term substitute teachers
- Teachers who teach ONLY pre-kindergarten or adult education

Around the first of October, how many TEACHERS held full-time or part-time positions or assignments in this school? *If none, mark (0) in the boxes.*a. Full-time

______ Full-time teachers

b. Part-time
Part-time teachers

VH547401

- 19. Does your school, district, or diocese offer tenure to teachers?
 - Yes

 Yes

 Output

 Description

 Output

 Description

 Output

 Description

 Output

 Description

 Description

 Output

 Description

 De
 - ® No

- 20. In this school year, which of the following types of computers or other digital devices are available in your school or distributed by the school for student use? Select all squares that apply.
 - Desktop computers
 - Laptop computers (including Chromebooks)
 - Tablets (for example, Surface Pro, iPad, Kindle Fire)

21.	. What is the average age of the desktop computers in your school?	
	⊕ Up to 2 years old	
	® More than 2 years but less than 4 years old	
	More than 4 years but less than 6 years old	
	6 years old or more	
	① I don't know.	
22		VH860699
22.	In your school, where are desktop computers available for students to work? Select all squares that apply.	
	In all classrooms	
	© In a media center	
	In a computer lab	
	In the school library	
	The school distributed desktop computers to students doing distance learning.	
		VH587118
23.	What is the total number of laptop computers (including Chromebooks) available for students in your school? Enter the number of laptop computers.	
		VH587129
24.	What is the average age of the laptop computers (including Chromebooks) in your school?	
	♥ Up to 2 years old	
	More than 2 years but less than 4 years old	
	© More than 4 years but less than 6 years old	
	6 years old or more	
	© I don't know.	

25.	In your school, where are laptop computers (including Chromebooks) available for students to work? Select all squares that apply.	
	In all classrooms	
	O In a media center	
	In a computer lab	
	① In the school library	
	On mobile carts	
	© The school distributed laptop computers to students doing distance learning.	
		VH311502
26.	What is the total number of tablets (for example, Surface Pro, iPad, Kindle Fire) available for students in your school? Enter the number of tablets.	
		VH587138
27.	What is the average age of the tablets (for example, Surface Pro, iPad, Kindle Fire) in your school?	
	♥ Up to 2 years old	
	More than 2 years but less than 4 years old	
	More than 4 years but less than 6 years old	
	6 years old or more	
	D I don't know.	
		VH860793
28.	In your school, where are tablets (for example, Surface Pro, iPad, Kindle Fire) available for students to work? Select all squares that apply.	
	In some classrooms	
	In all classrooms	
	© In a media center	
	In the school library	
	① On mobile carts	
	The school distributed tablets to students doing distance learning.	

- 29. In your school, is there a wireless Internet connection that students can use for schoolwork?
 - Yes, everywhere or almost everywhere in the school.
 - ® Yes, in some areas of the school.
 - © No

Appendix J3-3: Summary of Changes Operational Grade 12 (Core)

2024 Operational Grade 12 Core School							
Previous Item	2024 Item	D/A/ Rational R/NC +					
1. What is your sex?	N/A	D This Item was dropped so Grade 12 matches Grades 4 and 8, which were administ red in 2022.					

Appendix J3-4: Operational Grade 12 (Core)

1.	Wha	at grades are taught in your school? Select all squares that apply.	
	(A)	Pre-kindergarten	
	(B)	Kindergarten	
	0	1st grade	
	0	2nd grade	
	(D)	3rd grade	
	Ð	4th grade	
	0	5th grade	
	0	6th grade	
	Φ	7th grade	
	0	8th grade	
	(1)	9th grade	
	0	10th grade	
	(1)	11th grade	
	1	12th grade	
			VH860697
2.	Car	your school be described by any of the following? Select all squares that apply.	
	(4)	Elementary school	
	(B)	Middle or junior high school	
	0	Secondary school	
	0	Regular school with a magnet program	
	(A magnet school or a school with a special program emphasis, e.g., science/s school, performing arts school, talented/gifted school, foreign language imm	
	1	Special education school: primarily serves students with disabilities	
	©	Alternative school: offers a curriculum designed to provide alternative or nontraditional education, not clearly categorized as regular, special, or vocational education	
	Θ	Private independent school	
	Φ	Private religiously affiliated school	
	0	Independent charter school	
	(1)	Charter school administered by local school district	

ase identify the organization(s) listed below to which your school is most closely affiliated. Select squares that apply.	
American Association of Christian Schools	
Association of Christian Schools International	
Christian Schools International	
National Association of Episcopal Schools	
National Association of Independent Schools	
National Catholic Educational Association	
National Society of Hebrew Day Schools	
The Association of Boarding Schools	
Not affiliated with any organization	
	VH253912
nat is the current enrollment in your school?	
	VH240208
the students currently enrolled in your school, what percentage has been identified as ited-English proficient?	
0%	
1–5%	
6–10%	
11–25%	
26–50%	
51–75%	
76–90%	
Over 90%	
	VH253948
pproximately what percentage of twelfth-graders in your school is new this year?	
1	

			VH240209
7		st school year, approximately what percentage of students at your school rolled after the first day of school?	
	(8)	0%	
	1	1–3%	
	0	4-6%	
	0	7–10%	
	(D)	11–20%	
	(D)	Over 20%	
			VH240210
8		st school year, approximately what percentage of students at your school left fore the end of the school year?	
	(3)	0%	
	1	1–3%	
	0	4–6%	
	0	7–10%	
	1	11–20%	
	(D)	Over 20%	
9.		out what percentage of your teachers is absent on an average day? (Include all sences in calculating this rate.)	VH240212
	(3)	0–2%	
	1	3–5%	
	0	6–10%	
	0	More than 10%	
			VH240215
10.	Do	es your school participate in the National School Lunch Program?	VH240215
		Yes	
	1	No	

- 11. How does the school operate the program?
 - Student eligibility is determined individually, and eligible students receive free or reduced-price lunch.
 - All students in school receive free lunch under special provisions (e.g., Provision 2 or 3).

VH240218

- 12. During this school year, about what percentage of students in your school was eligible to receive a free or reduced-price lunch through the National School Lunch Program?

 - T 1-5%
 - © 6-10%
 - @ 11-25%
 - © 26-34%
 - © 35-50%
 - © 51-75%
 - T6-99%
 - ① 100%

- 13. Does your school receive Title I funding? (Title I is a federally funded program that provides educational services, such as remedial reading or remedial math, to children who live in areas with high concentrations of low-income families.)
 - Ø Nα
 - Tes, our school receives funds, which are targeted to eligible students.
 - O Yes, our school receives funds, which are used for schoolwide purposes.

14. Approximately what percentage of students in your school receives the following services? Select one circle in each row. Students who receive more than one service should be counted for each service they receive. Please report the percentage of students who receive each of the following services as of the day you respond to this questionnaire.

	None	1–5%	6–10%	11–25%	26–50%	51-75%	76–90%	Over 90%	
a. Targeted Title I services	8	0	0	0	Ð	Θ	9	Θ	VH241931
b. Gifted and talented program	8	Θ	0	0	Ð	Θ	6	⊖	VH241922
c. English-as-a- second-language (not in a bilingual education program)	8	Θ	0	0	Θ	θ	9	⊕	VH241924
d. Special education	0	(0	0	Ð	Ф	9	Θ	VH241925

ne students in last year's graduating class, approximately what percentage is

15. Of the students in last year's graduating class, approximately what percentage is doing each of the following? Select one circle in each row.

		0-5%	6–10%	11-25%	26-50%	51-75%	Over 75%	I don't know.	9
a.	Attending a two-year college	0	0	0	0	Ф	θ	0	VH241933
b.	Attending a four-year college	0	0	0	0	Ф	Ф	0	VH241935
C.	Attending a vocational-technical or business school	0	Φ	0	0	Θ	θ	0	VH241934
d.	Working for pay	0	0	0	Ф	0	Ð	©	VH241937
e.	Serving in the military (excluding ROTC and military academies)	0	Φ	Q	0	Θ	θ	0	VH241936

VH741199

16. Does your school offer any of the following services to students on a regular basis? Select one circle in each row.

	Yes	No	
a. Career and technical education workshops	8	0	VH741200
b. Career counseling services or programs	0	0	VH741201
c. Job placement services	8	Θ	VH741202
d. Career days or job fairs	8	Θ	VH741203
e. Career or employment readiness workshops	0	0	VH741204

- 17. During a typical week of school, what is the total number of regularly scheduled volunteers, including parents, working in the school?
 - **®** 0
 - D 1-5
 - O 6-10
 - @ 11-15
 - D 16-25
 - D More than 25

VH241938

18. Approximately what percentage of students in your school have parents or guardians who do each of the following activities? Select one circle in each row.

	Not applicable	0–10%	11–25%	26–50%	Over 50%	
Volunteer regularly to help in the classroom or another part of the school	8	Φ	0	0	Θ	VH241940
 Attend teacher–parent conferences 	0	Φ	0	0	Ф	VH241939

19. 19.

For all teacher counts entered in this item:

INCLUDE these types of teachers:

- Regular
- Special area or resource teachers (e.g., special education, Title I, art, music, physical education)
- Long-term substitute teachers

INCLUDE these types of teachers:

- Itinerant teachers who teach part-time at this school
- Employees reported in other items of this section if they also have a part-time teaching assignment at this school

DO NOT INCLUDE:

- Student teachers
- Short-term substitute teachers
- Teachers who teach ONLY pre-kindergarten or adult education
- Around the first of October, how many TEACHERS held full-time or part-time positions or assignments in this school? If none, mark (0) in the boxes.
 Full time

	Full-time teachers
b. Part-time	
	Part-time teachers

VH547401

- 20. Does your school, district, or diocese offer tenure to teachers?
 - Yes
 - D No

- 21. In this school year, which of the following types of computers or other digital devices are available in your school for student use? Select all squares that apply.
 - Desktop computers
 - Laptop computers (including Chromebooks)
 - Tablets (for example, Surface Pro, iPad, Kindle Fire)

		VH587116
22.	What is the average age of the desktop computers in your school?	
	Dp to 2 years old	
	More than 2 years but less than 4 years old	
	O More than 4 years but less than 6 years old	
	6 years old or more	
	D I don't know.	
		VH860699
23.	In your school, where are desktop computers available for students to work? Select all squares that apply.	
	In some classrooms	
	① In all classrooms	
	O In a media center	
	① In a computer lab	
	In the school library	
		VH587118
24.	What is the total number of laptop computers (including Chromebooks) available	
	for students in your school? Enter the number of laptop computers.	
		VH587129
25.	What is the average age of the laptop computers (including Chromebooks) in your school?	
	◆ Up to 2 years old	
	More than 2 years but less than 4 years old	
	O More than 4 years but less than 6 years old	
	6 years old or more	
	① I don't know.	

		VH860700
-	26. In your school, where are laptop computers (including Chromebooks) available for students to work? Select all squares that apply.	
	In some classrooms	
	In all classrooms	
	© In a media center	
	In a computer lab	
	In the school library	
	On mobile carts	
2	27. What is the total number of tablets (for example, Surface Pro, iPad, Kindle Fire) available for students in your school? Enter the number of tablets.	VH311502
	28. What is the average age of the tablets (for example, Surface Pro, iPad, Kindle Fire) in your school?	VHS87138
	Dup to 2 years old	
	More than 2 years but less than 4 years old	
	More than 4 years but less than 6 years old	
	6 years old or more	
	© I don't know.	
		VH860793
	29. In your school, where are tablets (for example, Surface Pro, iPad, Kindle Fire) available for students to work? Select all squares that apply.	
	In all classrooms	
	© In a media center	
	① In a computer lab	
	In the school library	
	On mobile carts	

- 30. In your school, is there a wireless Internet connection that students can use for schoolwork?
 - Yes, everywhere or almost everywhere in the school.
 - Tes, in some areas of the school.
 - O No

Appendix J3-4: Operational Grade 4 (Mathematics)

1.	In your school, are fourth-grade students from different classes typically grouped for mathematics instruction by achievement levels (so that some instruction groups are higher in average mathematics achievement levels than others)?	
	No	
2	In your school, how often are fourth-grade students' mathematics placements	VH270871
	evaluated?	
	Once a year	
	Once a marking period (semester, trimester)	
	More than once a marking period (semester, trimester)	
	Students are not grouped by achievement level.	
3.	This year, how many fourth-grade teachers are teaching mathematics in your school? Enter the number of teachers.	VH591761
		VH240068
4.	Is there a mathematics coach available (full- or part-time) to fourth-grade teachers at your school?	
	Yes, available full-time to fourth-grade teachers	
	Yes, available part-time to fourth-grade teachers	
	© No	

VH240915

5. To what extent are each of the following a responsibility of the mathematics coach(es) available to fourth-grade teachers at your school? Select one circle in each row.

		Not at all	Small extent	Moderate extent	Large extent	
a.	Provide support or assistance about mathematics content	0	θ	0	0	VH240916
b.	Provide support or assistance about the teaching of mathematics to individual teachers	0	θ	0	0	VH240917
c.	Conduct professional development about mathematics or the teaching of mathematics for groups of teachers	Θ	θ	0	Θ	VH240918

VH240905

6. At each of the following grades, how much emphasis does your school's mathematics curriculum place on instructing students in algebraic concepts, such as patterns and writing number sentences? Select one circle in each row.

	Not taught	No emphasis	Little emphasis	Moderate emphasis		Grade not in school	
a. Third grade	0	Φ	0	0	Ө	(Ē)	VH240906
b. Fourth grade	8	0	0	0	Ө	Ð	VH240909
c. Fifth grade	®	0	0	Θ	Θ	Ð	VH240908
d. Sixth grade	®	Φ	0	0	Θ	Ð	VH240907

To what extent is your school's mathematics program structured according to the following resources? Select one circle in each row.

	Not at all	Small extent	Moderate extent	Large extent	
District curriculum standards or curriculum guides	0	Θ	0	0	VH240921
 State curriculum standards or frameworks 	8	Θ	0	0	VH240920
c. In-school curriculum frameworks and standards for learning	0	θ	0	0	VH240923

VH240931

8. To what extent does your school's fourth-grade mathematics curriculum focus on preparation for the following types of assessments? Select **one** circle in each row.

	Not at all	Small extent	Moderate extent	Large extent	
a. District assessments	0	Φ	0	0	VH240934
b. State assessments	0	Θ	0	0	VH240935
c. School assessments (e.g., quizzes or tests created by teachers)	0	0	0	0	VH240933

In this school year, did your school offer any of the following activities? Select one circle in each row.

	Yes	No	
a. Mathematics competitions	8	Θ	VH270637
b. Chess clubs	8	Θ	VH270638
c. Programming classes	8	Θ	VH270640
d. Mathematics clubs	8	Θ	VH270641
e. Teacher-led tutoring sessions in mathematics for groups of students	0	0	VH270643
f. Family mathematics night	Ø	0	VH270645

Appendix J3-5: Operational Grade 8 (Mathematics)

VH591775 1. In your school, approximately what percentage of eighth-grade students enroll in more than one mathematics class in a year (including summer school or two-block classes) for remediation or to catch up a grade level? Do not include students who receive additional mathematics instruction as part of special education or because of IEP provisions. @ 0-10% @ 11-20% © 21-30% @ 31-40% D 41-50% More than 50% VH220533 2. This year, how many teachers are teaching mathematics in your school? Enter the number of teachers. VH811923 3. In this school year, what percentage of students have gone to other schools (a neighboring middle school, high school, or college) to receive mathematics instruction? @ 0% D 1-5% © 6-10% @ 11-20% © 21-30% D 31-40% @ 41-50%

More than 50%

4. Below are some sentences about students who may have to go to other schools for mathematics instruction. Please indicate which statements apply to your students. Select one circle in each row.

	Yes	No	
 There are students in my school who take high school mathematics classes. 	0	0	VH270660
 My school provides credit for students who take high school or college mathematics classes. 	0	Θ	VH270661
c. Students at my school who take high school mathematics classes also take the same tests as high school students taking the same course.	0	Θ	VH270663
d. There are algebra classes offered in my school that are equivalent to algebra classes offered at the high schools in my district.	0	Φ	VH270664

- 5. Is there a mathematics coach available (full- or part-time) to eighth-grade teachers at your school?
 - Yes, available full-time to eighth-grade teachers
 - Tes, available part-time to eighth-grade teachers
 - © No

6. To what extent are each of the following a responsibility of the mathematics coach(es) available to eighth-grade teachers at your school? Select one circle in each row.

	Not at all	Small extent	Moderate extent	Large extent	
Provide support or assistance about mathematics content	0	Θ	0	0	VH240964
b. Provide support or assistance about the teaching of mathematics to individual teachers	0	θ	0	Θ	VH240966
c. Conduct professional development about mathematics or the teaching of mathematics for groups of teachers	0	θ	0	Θ	VH240965

7. To what extent is your school's mathematics program structured according to the following resources? Select one circle in each row.

	Not at all	Small extent	Moderate extent	Large extent	
a. District curriculum standards or curriculum guides	0	θ	0	0	VH240921
b. State curriculum standards or frameworks	8	Θ	0	0	VH240920
c. In-school curriculum frameworks and standards for learning	0	θ	0	0	VH240923

8. To what extent does your school's eighth-grade mathematics curriculum focus on preparation for the following types of assessments? Select **one** circle in each row.

	Not at all	Small extent	Moderate extent	Large extent	
a. District assessments	0	Φ	0	0	VH240970
b. State assessments	0	0	0	0	VH240971
 School assessments (e.g., quizzes or tests created by teachers) 	0	0	0	0	VH240969

VH270634

In this school year, did your school offer any of the following activities? Select one circle in each row.

	Yes	No	
a. Mathematics competitions	0	Ф	VH270637
b. Chess clubs	0	Φ	VH270638
c. Programming classes	0	Φ	VH270640
d. Mathematics clubs	0	Φ	VH270641
e. Teacher-led tutoring sessions in mathematics for groups of students	0	Φ	VH270643
f. Family mathematics night	0	Φ	VH270645

Appendix J3-6: Operational Grade 12 (Mathematics)

VH240077

- 1. Beginning with ninth grade, how many years (or Carnegie-unit equivalents) of course work in mathematics does your school or district require for graduation?
 - Less than two years
 - Two years
 - O Three years
 - D Four years
 - (D) More than four years

Are courses of at least one semester in length taught in your school in each of the following subjects? Select one circle in each row.

	Yes	No	
a. Pre-calculus or introductory analysis	8	0	VH241006
b. Integrated mathematics 3 (third year of a multi-year course)	0	•	VH241017
c. Integrated mathematics 4 (fourth year of a multi-year course)	0	0	VH241018
d. Trigonometry	0	0	VH240991
e. International Baccalaureate® (IB) Mathematics	0	•	VH241008
f. Advanced Placement (AP®) Calculus AB	0	0	VH241009
g. Advanced Placement (AP) Calculus BC	0	0	VH241010
h. Calculus (other than Advanced Placement [AP] Calculus)	0	0	VH241007
i. Advanced Placement (AP) Statistics	0	0	VH241011
j. Probability and/or statistics (other than Advanced Placement [AP] Statistics)	0	0	VH241012
k. Advanced Placement (AP) Computer Science Principles	0	•	VH887721
l. Advanced Placement (AP) Computer Science A	0	0	VH796763
m. Computer science (other than Advanced Placement [AP] Computer Science)	0	0	VH241016

Which of the following mathematics courses are required for high school graduation? Select one circle in each row.

	Yes	No	
a. Algebra I	0	9	VH241022
b. Geometry	0	0	VH241023
c. Algebra II	0	0	VH241024
d. Statistics/Probability	0	0	VH241025
e. Integrated mathematics 1 (first year of a multi-year course)	0	0	VH241032
f. Integrated mathematics 2 (second year of a multi-year course)	0	Θ	VH241033
g. Integrated mathematics 3 (third year of a multi-year course)	0	Θ	VH241034
h. Integrated mathematics 4 (fourth year of a multi-year course)	0	0	VH241028
i. Other mathematics course (Please specify):	0	0	VH241031

- 4. Does your school offer online mathematics courses for credit?
 - Yes
 - No

- 5. In your school, approximately what percentage of twelfth-grade students enroll in more than one mathematics class in a year (including summer school or two-block classes) for remediation or to catch up a grade level? Do not include students who receive additional mathematics instruction as part of special education or because of IEP provisions.
 - 0-10%
 - ® 11-20%
 - © 21-30%
 - © 31-40%
 - 41–50%
 - More than 50%

	n this school year, what pero neighboring high school or co				ı	
Q	0 0%					
	D 1-5%					
	D 6-10%					
	D 11-20%					
d	D 21-30%					
	D 31-40%					
	D 41-50%					
	More than 50%					
	This year, how many teacher number of teachers.	rs are teaching n	mathematics in y	your school? Ent	ter the	VH270533
a	s there a mathematics coach it your school? D Yes, available full-time to			twelfth-grade te	achers	VH240080
Q	D Yes, available part-time to	o twelfth-grade t	teachers			
0	D No					
9.	9. To what extent are each of the following a responsibility of the mathematics coach(es) available to twelfth-grade teachers at your school? Select one circle in each row.					
		Not at all	Small extent	Moderate extent	Large extent	
	Provide support or assistance about mathematics content	0	Θ	0	0	VH241044
	Provide support or assistance about the teaching of mathematics to individual teachers	0	Θ	0	0	VH241046
	Conduct professional development about mathematics or the teaching of mathematics for groups of teachers	Θ	θ	Θ	0	VH241045

10. To what extent is your school's mathematics program structured according to the following resources? Select one circle in each row.

	Not at all	Small extent	Moderate extent	Large extent	
a. District curriculum standards or curriculum guides	0	Θ	0	0	VH240921
b. State curriculum standards or frameworks	0	θ	0	0	VH240920
c. In-school curriculum frameworks and standards for learning	0	Θ	0	0	VH240923

11. To what extent does your school's twelfth-grade mathematics curriculum focus on preparation for the following types of assessments? Select one circle in each row.

	Not at all	Small extent	Moderate extent	Large extent	
a. District assessments	⊗	00	0	0	VH733487
b. State assessments	0	Θ	0	0	VH733486
c. School assessments (e.g., quizzes or tests created by teachers)	0	0	0	0	VH733485

12. Approximately what percentage of students in this year's graduating class has enrolled in a distance learning course for the following subjects? Select one circle in each row. (Distance learning courses are defined for this survey as credit-granting courses in which the teacher and student are in different locations. They can be delivered via audio, video, or Internet or other computer technologies. They may originate from your school or another entity.)

		Not offered	0%	1–5%	6–10%	11–25%	26–50%	51–75%	Over 75%	
	English/ language arts	0	θ	0	0	Ð	Ө	0	₿	VH860443
b. :	Mathematics	0	Θ	0	0	Ð	Ө	0	Θ	VH860444
C.	Social studies	8	0	0	0	Ð	Ф	0	Θ	VH860445
d.	Science	8	θ	0	0	Ð	Ð	0	Θ	VH860450
	Computer science	0	Θ	0	0	Ф	Ө	0	⊕	VH860447
	Foreign languages	0	Θ	0	0	Ð	Θ	0	⊕	VH860448
	Career and technical/ vocational	0	Θ	0	0	Ð	Ө	0	8	VH860449

VH241070

13. Approximately what percentage of students in this year's graduating class has enrolled in a mathematics academic course for dual credit taught at the following locations? Select one circle in each row.

(Dual credit is defined for this survey as a course or program where high school students can earn both high school and postsecondary credits for the same courses. Postsecondary institutions include public and private 2- or 4-year colleges or universities, community colleges, and technical or vocational schools. The dual credit options must either be legislated by your state or have an articulated or formal written agreement between your school and a postsecondary institution. Do NOT include Advanced Placement and International Baccalaureate® courses.)

	0%	1–5%	6–10%	11–25%	26–50%	51-75%	Over 75%	
On your high school campus	8	9	0	0	Θ	Ө	0	VH241071
b. On a postsecondary campus	8	Θ	0	0	Θ	Θ	6	VH241072
c. Through distance learning	8	Θ	0	0	Θ	θ	9	VH241074

1241077

VH270634

14. Approximately what percentage of students in this year's graduating class has enrolled in a career and technical/vocational course for dual credit taught at the following locations? Select one circle in each row.

(Dual credit is defined for this survey as a course or program where high school students can earn both high school and postsecondary credits for the same courses. Postsecondary institutions include public and private 2- or 4-year colleges or universities, community colleges, and technical or vocational schools. The dual credit options must either be legislated by your state or have an articulated or formal written agreement between your school and a postsecondary institution. Do NOT include Advanced Placement and International Baccalaureate® courses.)

	0%	1–5%	6–10%	11-25%	26-50%	51-75%	Over 75%	
On your high school campus	8	Θ	0	0	Θ	Θ	9	VH241078
b. On a postsecondary campus	8	Θ	0	0	Θ	Θ	0	VH241079
c. On a career and technical/ vocational school campus	8	θ	0	0	Θ	θ	<u>©</u>	VH859714
d. Through distance learning	8	Θ	0	0	Θ	Θ	0	VH241080

15. In this school year, did your school offer any of the following activities? Select one circle in each row.

	Yes	No	
a. Peer tutoring in mathematics	0	Φ	VH270636
b. Mathematics competitions	0	0	VH270637
c. Chess clubs	0	0	VH270638
d. Programming classes	0	Φ	VH270640
e. Mathematics clubs	0	Φ	VH270641
f. Teacher-led tutoring sessions in mathematics for groups of students	Ø	Φ	VH270643

Appendix J3-7: Operational Grade 4 (Reading)

٧	N	ŧ	2	Δ	٥	п	э	

- 1. Is there a reading specialist available (full- or part-time) to fourth-grade students at your school?
 - Yes, available full-time to fourth-grade students
 - D Yes, available part-time to fourth-grade students
 - O No

2. To what extent are each of the following a responsibility of the reading specialist(s) available to fourth-grade students at your school? Select one circle in each row.

VH240562

		Not at all	Small extent	Moderate extent	Large extent	
a.	Provide one-on-one help to students with various reading strategies (e.g., basic comprehension, making inferences, building vocabulary)	0	θ	9	0	VH845246
b.	Provide one-on-one help to students at various achievement levels	0	Θ	9	0	VH259935

- 3. Is there a literacy coach available (full- or part-time) to fourth-grade teachers at your school?
 - Yes, available full-time to fourth-grade teachers
 - D Yes, available part-time to fourth-grade teachers
 - O No

4. To what extent are each of the following a responsibility of the literacy coach(es) available to fourth-grade teachers at your school? Select one circle in each row.

	Not at all	Small extent	Moderate extent	Large extent	
a. Provide assistance/support to individual teachers about English/language arts content or the teaching of English/language arts	0	θ	9	0	VH2.40567
b. Conduct professional development for groups of teachers about English/ language arts content or the teaching of English/ language arts	0	θ	0	0	VH240566

VH240605

To what extent is your school's English/language arts program structured according to the following resources? Select one circle in each row.

	Not at all	Small extent	Moderate extent	Large extent	
District curriculum standards or curriculum guides	0	Θ	9	0	VH240607
 State curriculum standards or frameworks 	∞	Ф	0	0	VH240606
c. In-school curriculum frameworks and standards for learning	0	Ф	0	0	VH240609

6. To what extent does your school's fourth-grade English/language arts curriculum focus on preparation for the following types of assessments? Select one circle in each row.

	Not at all	Small extent	Moderate extent	Large extent	
a. District assessments	8	Θ	0	0	VH335509
b. State assessments	8	Θ	0	0	VH335508
c. School assessments (e.g., quizzes or tests created by teachers)	8	Θ	0	0	VH586820

VH335488

7. In addition to English/language arts teachers, does your school have the following personnel to assist with English/language arts class instruction for fourth-grade students with disabilities (SD)? Select one circle in each row.

	Yes	No	
Special Education teachers (and related service providers)	0	0	VH335489
b. Reading specialists or literacy coaches	0	0	VH335490
c. Speech pathologists	8	0	VH335494
d. Paraprofessionals or teacher aides who are trained to work with students with disabilities	0	θ	VH335492
e. Paraprofessionals or teacher aides who are not trained to work with students with disabilities	0	θ	VH335491
f. Parent volunteers	0	0	VH335493

8. In addition to English/language arts teachers, does your school have the following personnel to assist with English/language arts class instruction for fourth-grade English-language learners (ELLs)? Select one circle in each row.

	Yes	No	
a. Certified ELL/bilingual education teachers	8	0	VH846130
b. Reading specialists or literacy coaches	0	0	VH846127
c. Speech pathologists	0	0	VH846128
d. Paraprofessionals or teacher aides who are trained to work with students who are ELLs	0	θ	VH846132
e. Parent volunteers	0	0	VH846131

9. How much is your school's ability to provide instruction affected by a lack of the following resources? Select one circle in each row.

	Not at all	A little	Some	A lot	
Teachers with a specialization in English/ language arts	0	0	0	0	VH260138
b. Computer software for English/language arts instruction	0	Θ	0	0	VH260140
c. Library books	00	Φ	0	0	VH260142

Appendix J3-8: Operational Grade 8 (Reading)

٩.	MI.	r	2	A	n	n	п	п

- Is there a reading specialist available (full- or part-time) to eighth-grade students at your school?
 - Tes, available full-time to eighth-grade students
 - Tes, available part-time to eighth-grade students
 - O No

2. To what extent are each of the following a responsibility of the reading specialist(s) available to eighth-grade students at your school? Select one circle in each row.

VH240599

	Not at all	Small extent	Moderate extent	Large extent	
Provide one-on-one help t students with various reading strategies (e.g., basic comprehension, making inferences, building vocabulary)	3	θ	Θ	0	VH562871
Provide one-on-one help t students at various achievement levels	©	Φ	9	0	VH259963

- 3. Is there a literacy coach available (full- or part-time) to eighth-grade teachers at your school?
 - Yes, available full-time to eighth-grade teachers
 - D Yes, available part-time to eighth-grade teachers
 - O No

4. To what extent are each of the following a responsibility of the literacy coach(es) available to eighth-grade teachers at your school? Select one circle in each row.

	Not at all	Small extent	Moderate extent	Large extent	
 Provide assistance/support to individual teachers about English/language arts content or the teaching of English/language arts 	0	θ	0	0	VH240604
 Conduct professional development for groups of teachers about English/ language arts content or the teaching of English/ language arts 	⊗	θ	0	0	VH240603

VH240605

To what extent is your school's English/language arts program structured according to the following resources? Select one circle in each row.

		Not at all	Small extent	Moderate extent	Large extent	
a.	District curriculum standards or curriculum guides	0	Φ	0	0	VH240607
Ъ.	State curriculum standards or frameworks	0	Ф	0	0	VH240606
c.	In-school curriculum frameworks and standards for learning	0	Φ	0	0	VH240609

6. To what extent does your school's eighth-grade English/language arts curriculum focus on preparation for the following types of assessments? Select one circle in each row.

	Not at all	Small extent	Moderate extent	Large extent	
a. District assessments	8	Θ	9	0	VH240618
b. State assessments	0	0	0	0	VH240619
c. School assessments (e.g., quizzes or tests created by teachers)	0	0	0	0	VH240617

VH240620

7. In addition to English/language arts teachers, does your school have the following personnel to assist with English/language arts class instruction for eighth-grade students with disabilities (SD)? Select one circle in each row.

	Yes	No	
Special Education teachers (and related service providers)	©	Φ	VH240621
b. Reading specialists or literacy coaches	®	Φ	VH240622
c. Speech pathologists	0	0	VH240623
d. Paraprofessionals or teacher aides who are trained to work with students with disabilities	0	Ф	VH240624
e. Paraprofessionals or teacher aides who are not trained to work with students with disabilities	0	Ф	VH240627
f. Parent volunteers	⊗	0	VH240626

8. In addition to English/language arts teachers, does your school have the following personnel to assist with English/language arts class instruction for eighth-grade English-language learners (ELLs)? Select one circle in each row.

	Yes	No	
a. Certified ELL/bilingual education teachers	0	Φ	VH562377
b. Reading specialists or literacy coaches	0	Φ	VH562374
c. Speech pathologists	0	Φ	VH562375
d. Paraprofessionals or teacher aides who are trained to work with students who are ELLs	0	Ф	VH858637
e. Parent volunteers	0	Ф	VH562378

9. How much is your school's ability to provide instruction affected by a lack of the following resources? Select one circle in each row.

	Not at all	A little	Some	A lot	
Teachers with a specialization in English/ language arts	0	Ф	0	Ф	VH260138
 Computer software for English/language arts instruction 	8	Θ	0	0	VH260140
c. Library books	00	(1)	0	0	VH260142

Appendix J3-9: Operational Grade 12 (Reading)

VH240024

VH240714

- 1. Is there a reading specialist available (full- or part-time) to twelfth-grade students at your school?
 - Yes, available full-time to twelfth-grade students
 - Tes, available part-time to twelfth-grade students
 - O No

2. To what extent are each of the following a responsibility of the reading specialist(s) available to twelfth-grade students at your school? Select one circle in each row.

	Not at all	Small extent	Moderate extent	Large extent	
Provide one-on-one help to students with various reading strategies (e.g., basic comprehension, making inferences, building vocabulary)	®	Ф	0	Ф	VH240715
b. Provide one-on-one help to students at various achievement levels	0	Φ	0	Φ.	VH240716

VH240025

- 3. Is there a literacy coach available (full- or part-time) to twelfth-grade teachers at your school?
 - Yes, available full-time to twelfth-grade teachers
 - Tes, available part-time to twelfth-grade teachers
 - O No

4. To what extent are each of the following a responsibility of the literacy coach(es) available to twelfth-grade teachers at your school? Select one circle in each row.

		Not at all	Small extent	Moderate extent	Large extent	
a.	Provide assistance/support to individual teachers about English/language arts content or the teaching of English/language arts	Θ	θ	Θ	Θ	VH240720
b.	Conduct professional development for groups of teachers about English/ language arts content or the teaching of English/ language arts	Θ	Θ	Θ	Θ	VH240719

5. To what extent is your school's English/language arts program structured according to the following resources? Select one circle in each row.

	Not at all	Small extent	Moderate extent	Large extent	
a. District curriculum standards or curriculum guides	0	Θ	0	0	VH240607
b. State curriculum standards or frameworks	8	Θ	0	0	VH240606
c. In-school curriculum frameworks and standards for learning	0	Θ	0	0	VH240609

VH240721

6. To what extent does your school's twelfth-grade English/language arts curriculum focus on preparation for the following types of assessments? Select one circle in each row.

	Not at all	Small extent	Moderate extent	Large extent	
a. District assessments	0	Φ	0	0	VH240724
b. State assessments	0	Φ	0	0	VH240725
c. School assessments (e.g., quizzes or tests created by teachers)	0	0	0	0	VH240723

7. In addition to English/language arts teachers, does your school have the following personnel to assist with English/language arts class instruction for twelfth-grade students with disabilities (SD)? Select one circle in each row.

	Yes	No	
Special Education teachers (and related service providers)	0	•	VH240727
b. Reading specialists or literacy coaches	0	O	VH240728
c. Speech pathologists	0	O	VH240729
d. Paraprofessionals or teacher aides who are trained to work with students with disabilities	0	Φ	VH240733
e. Parent volunteers	8	0	VH240730

8. In addition to English/language arts teachers, does your school have the following personnel to assist with English/language arts class instruction for twelfth-grade English-language learners (ELLs)? Select one circle in each row.

VH860277

	Yes	No	
a. Certified ELL/bilingual education teachers	8	0	VH860283
b. Reading specialists or literacy coaches	0	0	VH860278
c. Speech pathologists	0	0	VH860279
d. Paraprofessionals or teacher aides who are trained to work with students who are ELLs	0	Θ	VH860280
e. Parent volunteers	0	0	VH860281

How much is your school's ability to provide instruction affected by a lack of the following resources? Select one circle in each row. VH260137

	Not at all	A little	Some	A lot	
Teachers with a specialization in English/ language arts	0	θ	0	0	VH260138
 Computer software for English/language arts instruction 	0	θ	0	0	VH260140
c. Library books	0	0	0	0	VH260142

VH240026

10. Does your school offer online English/language arts courses for credit?

Yes

No

11. Are courses of at least one semester in length taught in your school in each of the following subjects? Select one circle in each row.

	Yes	No	
a. Advanced Placement English Language and Composition	0	0	VH240743
b. Advanced Placement English Literature and Composition	0	0	VH240745
 English language and composition (beyond an introductory course) 	0	0	VH240747
d. English literature and composition (beyond an introductory course)	0	•	VH240748
e. International Baccalaureate® Language A1	0	0	VH240746

VH240750

12. Approximately what percentage of students in this year's graduating class has enrolled in an English/language arts academic course for dual credit taught at the following locations? Select one circle in each row.

(Dual credit is defined for this survey as a course or program where high school students can earn both high school and postsecondary credits for the same courses. Postsecondary institutions include public and private 2- or 4-year colleges or universities, community colleges, and technical or vocational schools. The dual credit options must either be legislated by your state or have an articulated or formal written agreement between your school and a postsecondary institution. Do NOT include Advanced Placement and International Baccalaureate® courses.)

	0%	1–5%	6–10%	11–25%	26-50%	51–75%	Over 75%	
a. On your high school campus	8	9	0	0	Θ	Ө	0	VH240751
b. On a postsecondary campus	8	Θ	0	0	Θ	Ө	0	VH240752
c. Through distance learning	0	Θ	0	0	Θ	Ө	0	VH240753

Appendix J3-10: Operational Grade 8 (Science)

VH859453

- In addition to their regular classroom teacher, are there any additional full- or part-time science staff (e.g., a science specialist, science lead teacher, science supervisor, or science department head) available to eighth-grade students at your school?
 - Yes, available full-time to eighth-grade students
 - 1 Yes, available part-time to eighth-grade students
 - © No

VH859456

2. To what extent is each of the following a responsibility of the additional science staff available to eighth-grade students at your school? Select one circle in each row.

	Not at all	Small extent	Moderate extent	Large extent	
Provide science course-related support, remediation, or intervention to individual students	0	θ	9	0	VH241371
b. Provide science course-related support, remediation, or intervention to groups of students	0	θ	0	Θ	VH241372
c. Provide science enrichment to individual students	0	Θ	0	0	VH241373
d. Provide science enrichment to groups of students	0	Θ	0	0	VH241374

- 3. Are there any additional full- or part-time science staff (e.g., a science coach, science lead teacher, science supervisor, or science department head) available to eighth-grade teachers at your school?
 - Yes, available full-time to eighth-grade teachers
 - Tes, available part-time to eighth-grade teachers
 - O No

4. To what extent is each of the following a responsibility of the additional science staff available to eighth-grade teachers at your school? Select one circle in each row.

	Not at all	Small extent	Moderate extent	Large extent	
Provide support/assistance with science content or the teaching of science to individual teachers	Θ	θ	0	Θ	VH241376
 Provide technical support/ assistance with lab equipment to individual teachers 	Θ	θ	0	Θ	VH640268
c. Conduct professional development about science or the teaching of science for groups of teachers	0	θ	0	Θ	VH241377

VH241305

5. To what extent is your school's science program structured according to the following resources? Select one circle in each row.

	Not at all	Small extent	Moderate extent	Large extent	
District curriculum standards or curriculum guides	0	θ	0	0	VH241307
 State curriculum standards or frameworks 	8	0	0	0	VH241306
 In-school curriculum frameworks and standards for learning 	0	θ	0	0	VH241309
d. Recommendations from school science department	8	Θ	0	0	VH241311

VH241379

6. To what extent do your school's eighth-grade science curricula focus on preparation for the following types of assessments? Select one circle in each row.

	Not at all	Small extent	Moderate extent	Large extent	
a. State assessments	Ø	00	0	0	VH241383
b. District assessments	⊗	0	0	0	VH241382
 School assessments (e.g., quizzes or tests created by teachers) 	8	Θ	0	0	VH643937

7.	To what extent does your school provide up-to-date technology resources for
	science teaching and learning?

- Not at all
- (II) Small extent
- O Moderate extent
- D Large extent

- 8. Does your school have laboratory facilities for eighth-grade science instruction?
 - Yes
 - No

9. To what extent do your school's science laboratories that are available for eighth-grade instruction have the following features? Select one circle in each row.

	Not at all	Small extent	Moderate extent	Large extent	
a. Demonstration stations	0	Φ	0	0	VH241385
b. Internet connection	Ø	Φ	0	0	VH241389
c. Student lab stations	Ø	Φ	0	0	VH241386
d. Storage areas for chemicals and other supplies	®	0	0	0	VH241387
e. Electricity (for example, power outlets for using lab equipment)	8	0	0	0	VH241388
f. Running water	®	Φ	0	0	VH241394
g. Gas for burners	0	Φ	0	0	VH241390
h. Hoods or air hoses	0	Φ	0	0	VH241391
i. Safety equipment (e.g., goggles, fire extinguishers, or eye wash stations)	8	0	0	0	VH241392
j. Computers and other digital devices	Ø	0	0	0	VH241393

10. In this school year, are any of the following types of science clubs offered to eighth-grade students in your school? Select one circle in each row.

	Yes	No	
Teacher volunteered (initiated and run by individual teachers)	0	0	VH241447
 School sponsored (initiated by school and run by school designated personnel) 	0	Θ	VH241449
c. Partnered with external agencies (e.g., universities, science museums, or companies)	0	θ	VH241448

11. To what extent does your school provide eighth-grade students with the following learning experiences? Select one circle in each row.

	Not at all	1–2 times per year	3 or more times per year	
a. Science fairs	0	9	0	VH241452
b. Science competitions	0	0	©	VH241453
c. Science-related field trips (e.g., museums, zoos, aquariums, science centers, or other similar sites)	0	0	0	VH241454

Appendix J3-11: Operational Grade 4, 8, and 12 Charter School

		VH240223
1.	Is your school a public charter school?	
	(A charter school is a public school that, in accordance with an enabling state statute, has been granted a charter exempting it from selected state or local rules and regulations. A charter school may be a newly created school, or it may previously have been a public or private school.)	
	® No	
2.	In which year did your school start providing instruction as a charter school?	VH254022
2	What was a larger to be a larger to be at a 2	V18860788
3.	Who granted your school's current charter?	
	 School district State board of education (includes state board of regents and District of Columbi of Education) 	a State Board
	© Postsecondary institution	
	State charter-granting agency	
	City or state public charter school board	
		VH240225
4.	What is the legal status of your school?	
	Officially part of the school district or local education agency (LEA)	
	Independent from the school district or local education agency (LEA)	

O A separate local education agency (LEA) as stipulated by state law

5.	Is this school operated by a company or organization that also operates other
	charter schools?

- @ Yes
- ® No

- 6. Which one of the following best describes your charter school's primary focus in terms of program content?
 - We have a comprehensive curriculum with no specialized area of focus.
 - We have a special curricular focus, for example, the arts, math/science, foreign language immersion.
 - Our curriculum is based on a particular educational theory, for example, Montessori, open school, Core Knowledge.
 - Our curriculum is based on a particular moral philosophy or set of values, for example, African-centered education, character-based education, Eastern philosophy.

- 7. Does your school provide a written contract for parents?
 - Yes, and parents are required to abide by it.
 - Yes, but signing it is voluntary.
 - O No

8. Are the following elements addressed in your charter-parent contract? Select one circle in each row.

	Yes	No	
a. Dress code	0	Ф	VH241947
b. Home learning environment	0	Φ	VH241951
c. Homework	0	Ф	VH241946
d. Parent-teacher communication	0	Φ	VH241953
e. Parent volunteering	®	Φ	VH241952
f. School discipline policy	0	Φ	VH241948
g. Student attendance	0	Φ	VH241945
h. Student promotion policy	0	Ф	VH241950