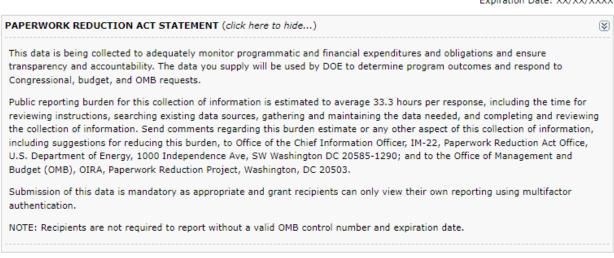
Energy Efficiency Revolving Loan Fund Program Status Report (landing page)

Performance and Accountability for Grants in Energy (PAGE)

Help	Training Videos	Reference	Library FAQ	s Submit Succe	ss Story WAP Communication	ons Portal Lo	gout	•
Grant	Search:				ı	My Favorites	:	~
Grant	#: EE0010337	*	Grantee	: Illinois Enviror	mental Protection Agency	y	Status:	Active

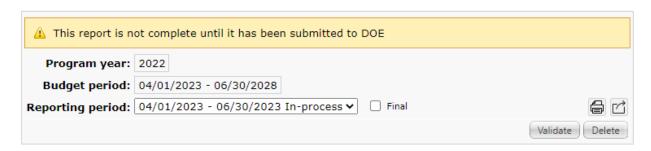
Quarterly Performance Reporting

DOE F 540.7 OMB Control No: XXXX-XXXX
Expiration Date: XX/XX/XXXX



The State Energy Program (RLF) Quarterly Performance Reports are due no later than 30 calendar days after the end of each quarter. The Quarterly Performance Reports contain activity level information on costs, milestones, metrics, and qualitative descriptions that combined provide a comprehensive view of activity progress.

Quarterly Performance Reports are submitted to, and approved by DOE via this page. After a grantee enters the performance information for all activities, simply check the "Ready for submission" box on each, at which time a "Sign and Submit" button will be enabled to sign and submit the Program Performance Report to DOE. After reviewing the Program Performance Report for each activity, DOE will follow the same process to approve or reject the submitted report.



Title (Activity)	Costs (DOE)	Re	ady for submission	n 🗆
	Planned:	\$15,154,200		
Energy Efficiency Revolving Loan Fund - Commercial (Program Management)	To Date:	\$0		
(Frogram Hanagement)	Work Complete:	0%		
	Planned:	\$151,550		
<u>Energy Efficiency Revolving Loan Fund - Program Admin</u> (Program Management)	To Date:	\$0		
(Trogram Hanagement)	Work Complete:	0%		
		Planned	To Date	
Total Costs	Federal:	\$15,305,750	\$0	
Total Costs	Non-Federal:	\$0	\$0	
	Total:	\$15,305,750	\$0	

 Inity Energy Programs
 Office of the Under Secretary of Infrastructure
 U.S. Department of Energy

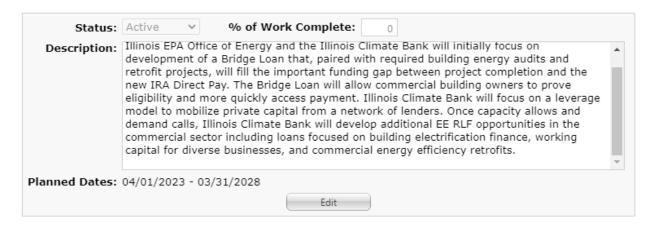
 Webmaster
 Web Site Policies
 Security & Privacy
 USA.gov

Energy Efficiency Revolving Loan Fund Program Status Report (details page)

Performance and Accountability for Grants in Energy (PAGE)

Performance Period: 04/01/2023 - 06/30/2023 In-process **∨**

Help	Training Videos	Reference Library	FAQs	Submit Success Story	WAP Communications Portal	Logout	•
Gran	it Search:				My Favo	rites:	
Gran	t#: EE0010337	∕ ★ Gr	antee: I	Ilinois Environmenta	Protection Agency	Status:	Active
			Quarte	erly Performance	e Report		
DOE F	540.7					B Control No: XX ration Date: XX/X	
PAPI	ERWORK REDUCT	ION ACT STATEME	NT (click	here to hide)			₩
Publ revie the inclu	gressional, budget, lic reporting burden ewing instructions, collection of inform uding suggestions for Department of Ene	and OMB requests. for this collection of searching existing displayed ation. Send commer or reducing this burdergy, 1000 Independent	f informat ata sourc its regard den, to Of lence Ave	ion is estimated to avera es, gathering and mainta ing this burden estimate fice of the Chief Informa	determine program outcomes a age 33.3 hours per response, in aining the data needed, and con or any other aspect of this colle tion Officer, IM-22, Paperwork R 585-1290; and to the Office of M	cluding the time f npleting and revie ection of informat leduction Act Offi	ewing tion,
	mission of this data nentication.	is mandatory as ap	propriate	and grant recipients can	only view their own reporting u	using multifactor	
NOT	E: Recipients are n	ot required to report	t without	a valid OMB control num	ber and expiration date.		
A	This report is n	ot complete until	it has b	een submitted to DO	E		
	Program ye	ar: 2022 od: 04/01/2023					



Milestones



Required Metrics

Financial Metrics								
Source Of Funds Previously Reported		This Quarter Outlays	Total Cumulative To Date	Action				
Outlays								
Recipient								
Federal			\$0.00	1				
Total Outlays :	\$0.00	\$0.00	\$0.00					

Pro	cess Metrics		
	Previously Reported	This Quarter	Cumulative To Date
tric area: 3. Energy Audits			
letric: 3a. Energy audits, by sector and savin	gs unit type		
Sector: Commercial Savings unit type: Electricity (kWh)			
Number of investment grade audits (IGAs) performed (count)			0
Number of non-investment grade audits (IGAs) performed (count)			0
Square footage of buildings/facilities audited (square feet)			0
Auditor's projection of energy savings (user- specified units)			0
Average Daily Flow of WWTF audited (MGD)			0
Number of projects started based on audits (count)			0

Qualitative Descriptions

Accomplishments, publicity, good news	Edit
Is Infrastructure Investment	
Infrastructure Investment Rationale	Edit
Performance outcome data collected	Edit
Remarks (problems, issues, variance from plan)	<u>Edit</u>
remarks (problems, issues, variance from plan)	Luit
(vr.	
Validate	
Created by Roman Vaysman on 04/27/2023 01:10:14 PM	
Last updated by <u>Roman Vaysman</u> on 04/27/2023 01:10:14 PM	

| Neb Site Policies | Security & Privacy | U.S. Department of Energy | U.S. Department