

Who is responsible for submitting: All owners, lessees, and charterers of a vessel registered to a catcher-processor endorsed limited entry trawl permit at any time in 2023.

Complete all questions. If a question is not applicable, write "NA" in the answer box. The survey will not be considered complete unless there is an answer to every question.

Submit by September 1, 2024.

Submissions: Completed EDC web forms must be submitted electronically or submitted as paper forms mailed and postmarked by, or hand-delivered to NMFS no later than September 1, 2024. Mail or deliver to

Economic Data Collection Program (FRAM Division) Northwest Fisheries Science Center 2725 Montlake Boulevard East Seattle, WA 98112

Retain a copy. Retain a copy of the completed form.

More information & questions: <u>www.nwfsc.noaa.gov/edc</u> or contact Erin Steiner at (866) 791-3726 or <u>NWFSC.EDC@noaa.gov</u>.

Public Reporting Burden Statement

Public reporting burden for this collection of information is estimated to take 8 hours per response, including time for reviewing the instructions, searching existing data sources, gathering and maintaining the data needed, and completing and reviewing the collection of information. Send comments regarding this burden to Erin Steiner, National Marine Fisheries Service, Northwest Fisheries Science Center, 2725 Montlake Blvd E, Seattle, WA 98112.

Additional Information

Before completing this form, please note the following: 1) Notwithstanding any other provision of the law, no person is required to respond to, nor shall any person be subject to a penalty for failure to comply with, a collection of information subject to the requirements of the Paperwork Reduction Act, unless that collection of information displays a currently valid OMB Control Number; 2) This information is mandatory and is required to manage commercial fishing efforts under 50 CFR part 660 and under section 402(a) of the Magnuson-Stevens Act (16 U.S.C. 1801, *et seq.*); 3) Responses to this information request are confidential under 402(b) of the Magnuson-Stevens Act (16 U.S.C. 1801, *et seq.*). They are also confidential under NOAA Administrative Order 216-100, which sets forth procedures to protect the confidentiality of fishery statistics.

Privacy Act Statement

The Department of Commerce Privacy Impact Assessment (PIA) requires that forms used to collect Business Identifiable Information (BII) be notified of their protections under the Privacy Act.

Authority to Collect : All participants of the West Coast Groundfish Trawl Fishery must complete an annual Economic Data Collection (EDC) form as required by the Magnuson-Stevens Fishery Conservation and Management Act (50 CFR 660.114). **Purpose** The web-based system contains the EDC forms required to be submitted by regulation 50 CFR 660.114. Fishery participants use the system to submit EDC forms. The information is used for economic analysis of the West Coast Groundfish Trawl Fishery. **Routine Uses:** The data submitted are confidential under the Magnuson-Stevens Fishery Conservation and Management Act and NOAA Administrative Order 216-100. Disclosure of this information is permitted under the Privacy Act of 1974 (5 U.S.C. Section 552a), to be shared within NMFS offices, for use in economic analysis of the West Coast Groundfish Trawl Fishery continue uses as identified in and managed as identified in the Privacy Act System of Records Notice COMMERCE/NOAA-23. The individual level data will only be studied by NMFS employees or their contractors. **Disclosure:** Furnishing this information is mandatory. Failure to provide accurate information may prevent renewal of limited entry trawl permits or first receiver site licenses, changes in vessel registration, and/or participation in the West Coast

Groundfish Trawl Fishery; or result in a violation of the Magnuson-Stevens Fishery Conservation and Management Act or regulations promulgated under the Act.

I. Contact Information and Vessel Characteristics

Item	Vessel Information
Vessel Name	
USCG Vessel Number	
Home Port	
Length Overall (feet)	
Fuel Capacity (gallons)	
Horsepower of Main Engines	

1. Provide the following information about this vessel and its physical characteristics.

2. Provide the contact information for the owner of the catcher-processor vessel.

Name of Company, Partnership, or Oth	ner Business Ei	ntity	
Business Mailing Address Street / PO Box			Business Phone
			Business Fax
City	State	Zip Code	Business Email

3. If the vessel was leased or bareboat chartered during 2023, provide the contact information for **the lessee or charterer of the catcher-processor vessel**. If necessary, use the last page for additional lessees or charterers.

Name of Company, Partnership, or Oth	her Business E	ntity	
Business Mailing Address			Business Phone
Street / PO Box			()
			Business Fax
			()
City	State	Zip Code	Business Email

4. List the catcher-processor endorsed limited entry trawl permit(s) used with this vessel during 2023 in the **West Coast** whiting fishery (**West Coast** includes Washington, Oregon, and California).

Catcher-Processor Endorsed Permit Number	Permit Owned or Leased? Owned Leased
Catcher-Processor Endorsed Permit Number (2)	Permit Owned or Leased? Owned Leased
Catcher-Processor Endorsed Permit Number (3)	Permit Owned or Leased? Owned Leased

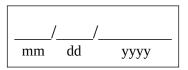
5. Provide the contact information for the **individual responsible for follow-up questions pertaining to this report**. If your address, phone, and email are provided in the owner or lessee/charterer information, you do not need to repeat them here, but please provide your name and title.

Catcher-Processor Vessel Own				
Name			Tit	1 /
Business Mailing Address Street / PO Box			Business Phone () Business Fax ()	
City State Zip Code			Business Email	

6. Answer the following questions related to the most recent marine survey of the vessel.


What was the year of this vessel's last marine survey?	уууу
What was the <i>market value</i> of this vessel from the survey, rounded to the nearest 100 dollars?	\$
What was the <i>replacement value</i> of this vessel from the survey, rounded to the nearest 100 dollars?	\$
Did the survey values given above include the value of permits associated with this vessel at the time of the survey?	Yes No
Did the survey values given above include the value of quota associated with this vessel at the time of the survey?	Yes No
Did the survey values given above include the value of all processing equipment on this vessel at the time of the survey?	Yes No
Did the survey values given above include the value of all fishing gear on this vessel at the time of the survey?	Yes No

7. For the remainder of the survey, report values from your 2023 fiscal year. When did this vessel's 2023 fiscal year begin?



Please report values from your 2023 fiscal year for the remainder of this survey.

8. Was this vessel hauled out in 2023?



- **9.** Provide this vessel's average fuel use per day (for propulsion or other uses) when engaged in each of the following activities in 2023.
 - West Coast includes Washington, Oregon, and California.
 - Fuel use should include all fuels used for propulsion or other uses.

Activity	Fuel Use
Fishing, processing, and steaming in the West Coast whiting fishery	gal/day
Steaming between the West Coast and Alaska	gal/day

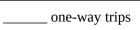
- **10.** How many gallons of fuel did this vessel use (for propulsion or other uses) during 2023 in the **West Coast** whiting fishery?
 - Exclude activities in Alaska and steaming between the West Coast and Alaska.

Type of Fuel	Gallons
Diesel	gal
Bunker oil	gal
Fish oil	gal

- **11.** Provide the number of days this vessel was at sea during 2023 in each of the following activities. (*This information will be used to allocate certain expenses and expenditures between the West Coast and Alaska*).
 - Count partial days as full days.

Activity	Days at Sea
Fishing and processing in the West Coast whiting fishery	days
Steaming in the West Coast whiting fishery	days
Off-loading in the West Coast whiting fishery	days
Steaming between the West Coast and Alaska	days
All Alaska fisheries	days

12. Provide the number of **one-way** trips (count a round trip as 2 one-way trips) this vessel made steaming between the West Coast and Alaska during 2023.



- **13.** Provide the average number of processing crew members and the average number of non-processing crew members (including the captain) when the vessel was operating in the **West Coast** whiting fishery during 2023.
 - Processing crew includes line workers, fishmeal crew, quality control, technicians, cleanup, factory managers, mechanics who work on processing equipment, and combis.
 - **Non-processing crew** includes captain, deckhands, wheelhouse, galley, and engine room.

Fishery	Average Number of Processing Crew	Average Number of Non-Processing Crew
West Coast whiting		

- **14.** Provide the total number of individuals who worked on this vessel during 2023 while fishing and processing in the **West Coast** whiting fishery.
 - This value should represent the total number of individuals who worked at any point during the year, rather than the number of positions reported in Question 13.
 - **Do not include** observers.

individuals on this vessel (**processing crew**) individuals on this vessel (**non-processing crew**)

II. Capitalized Expenditures

15. Provide the 2023 **capitalized expenditures** associated with each of the following categories for this vessel. Note that some capitalized expenditures are for **All** Fisheries the vessel participates in (West Coast, Alaska, and other) and others are for the **West Coast** whiting fishery only. Round all answers to the nearest 100 dollars. (*Capitalized expenditures shared across fisheries will be allocated to the West Coast based on days or tonnage*).

	Capitalized	Capitalized
	Expenditures in	Expenditures in West
Capitalized Expenditure Category	All Fisheries	Coast Fisheries Only
	West Coast,	Washington, Oregon,
	Alaska, and Other	and California

Vessel and On-board Equipment

- Include the purchase of a new or used vessel, electronics, safety equipment, and machinery not used to harvest or process fish.
- Include any major upgrades, repairs, or maintenance to the vessel or equipment.
- Exclude fishing gear and processing equipment.

New or used vessel and on-board equipment
(Regardless of where the vessel operated, enter all expenditures
for vessel and on-board equipment under All Fisheries)

\$	
----	--

Processing Equipment

- Exclude all equipment, machines, and buildings based primarily on shore.
- Exclude any processing equipment that is not used at least partially in the West Coast whiting fishery.
- Include on-board freezers, storage equipment, packing equipment, conveyers, and on-board cargo handling equipment.

Processing equipment used only in the West Coast whiting fishery	\$
Processing equipment shared by the West Coast whiting and other fisheries	\$

Fishing Gear

- Include nets, cables, doors, and fishing machinery used in the West Coast whiting fishery.
- Exclude any fishing gear that is not used at least partially in the West Coast whiting fishery.

Fishing gear used only in the West Coast whiting fishery	\$
Fishing gear shared by the West Coast whiting and other fisheries	\$

III. Co-op Shares and Permit Costs

16. Provide the total amount paid for the purchase or lease of co-op shares and catcher-processor endorsed limited entry trawl permits during 2023 for use in the **West Coast** whiting fishery.

Purchase or Lease of Co-op Shares and Permits	Total Cost
Purchase of co-op shares	\$
Lease of co-op shares	\$
Purchase of catcher-processor endorsed permit	\$
Lease of catcher-processor endorsed permit	\$

IV. Annual Expenses

17. Provide the total amount **expensed** during 2023 in each of the categories below. Note that some expenses are for **All** Fisheries (West Coast, Alaska, and other) and others are for the **West Coast** whiting fishery only. Round all answers to the nearest 100 dollars.

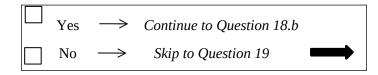
	Expenses Category	Expenses in All Fisheries West Coast, Alaska, and Other	Expenses in West Coast Fisheries Only <i>Washington, Oregon, and</i> <i>California</i>
a.	Processing crew (include wages, bonuses, benefits, payroll taxes, and unemployment insurance)		\$
b.	Non-processing crew (include wages, bonuses, benefits, payroll taxes, and unemployment insurance)		\$
c.	Crew travel not deducted from crew wages		\$
d.	Observer fees		\$
e.	Sea State data monitoring		\$
f.	Co-op membership fees		\$
g.	Marine Stewardship Council fees		\$
h.	Fuel and lubrication (do not include steaming between West Coast and Alaska)		\$
	Food		\$
	Non-fish ingredients (additives)		\$
	Packing materials		\$
	Freight to the vessel on supplies		\$
	Other supplies (linens, clothing, cleaning, etc.)		\$
	Communications		\$
	Off-load expenses (cross-dock fees, port tariffs, etc.)		\$
k.	On-board cargo / product / protection and indemnity insurance		\$
	Fishing gear purchases, upgrades, repairs, and maintenance used only in the West Coast whiting fishery (expensed in 2023)		\$
m.	Fishing gear purchases, upgrades, repairs, and maintenance shared by the West Coast whiting fishery and Alaska (expensed in 2023)	\$	
n.	Processing equipment purchase, repair, and maintenance (expensed in 2023)	\$	

17. (Continued)


	Expenses Category (continued)	Expenses in All Fisheries West Coast, Alaska, and Other	Expenses in West Coast Fisheries Only Washington, Oregon, and California
	Vessel and on-board equipment purchases, upgrades, repairs, or maintenance (expensed in 2023)	\$	
0.	Insurance premium payments (hull and machinery, pollution insurance)	\$	
p.	Moorage	\$	
q.	Lease or bareboat charter of this catcher-processor vessel	\$	
r.	Depreciation (vessel, on-board equipment, fishing gear, processing equipment, and quota share) taken during 2023	\$	

18. Loan Payments.

a. Were there any loan(s) on this vessel at any time during 2023?



b. If you answered "Yes" to Question 18.a, record total amount **still owed** (remaining balance) at the end of 2023.



c. Provide the total **loan payments** associated with this vessel. Split total payments into amount paid to interest and principal. If you do not know how the payments were split, record the total payments under "Principal repaid" and record "NA" for "Interest paid."

	Loan Payments
Principal repaid in 2023	\$
Interest paid in 2023	\$

19. Provide the total round weight of all fish processed by this vessel during 2023. Round to the nearest metric ton. (*This information will be used to allocate certain expenditures between the West Coast and Alaska in order to avoid asking more detailed information about the vessel's activity in Alaska*).

Fishery	Total Round Weight as a Catcher-Processor	Total Round Weight as a Mothership
West Coast whiting fishery (exclude tribal)	mt	
All Other fisheries (include tribal)	mt	mt

V. Annual Earnings

- **20.** Provide the total weight and value of production in the **West Coast** whiting fishery during 2023. Report weights to the nearest metric ton.
 - Do not include any additional payment received to cover any shipping, handling, or storage costs associated with the sale beyond the FOB port of discharge.
 - Please include any post-season adjustments for products produced in 2023.
 - For products produced in 2023 and held in inventory at the end of the year, estimate the value based on the average price received for similar products sold during the year.
 - Include products shipped to other establishments of your company.
 - Do not include revenue associated with fish caught in any fishery except the **West Coast** whiting fishery.

Type of Fish	Total Weight of Production	Total Value of Production
Whiting		
Surimi	mt	\$
Fillets	mt	\$
H&G	mt	\$
Round (unprocessed)	mt	\$
Fishmeal	mt	\$
Fish oil	mt	\$
Roe	mt	\$
Minced	mt	\$
Stomachs	mt	\$
Other (specify):	mt	\$
Other (specify):	mt	\$
Other Species		
All other species on the West Coast	mt	\$

21. Provide the percentage, by value, of all products off-loaded from this catcher-processor vessel in the **West Coast** whiting fishery at each of the following locations. The column should sum to 100%.

Location	Percentage of Total Off-load Value
Seattle	%
Blaine / Bellingham	%
Port Angeles	%
Tacoma	%
Astoria	%
Coos Bay	%
At sea (tramper)	%
Other (specify):	%

22. For each of the earnings sources listed below, indicate the income earned during 2023.

Earnings Source	Revenue Received
Sale of West Coast catcher-processor endorsed permits	\$
Lease of West Coast catcher-processor endorsed permits	\$
Sale of co-op shares	\$
Lease of co-op shares	\$
Lease or bareboat charter of this vessel	\$
Insurance settlements	\$

VI. Certification

23. Read the following statement, and sign and date the box below.

I certify under penalty of perjury that I have reviewed all the information i complete to the best of my knowledge.	n this form and that it is true and
Signature	Date signed
	//
	mm dd yyyy

Questionnaire Comments:

THIS PAGE INTENTIONALLY LEFT BLANK