File a Form

Select the form you want to file online. Once you start your form, we will automatically save your information for 30 days, or from the last time you worked on the form.

Fee waiver: If you are requesting a fee waiver, you cannot file online. You must file a paper version of both the Form I-912, Request for Fee Waiver and the form for the specific benefit you are requesting. You can review the fee waiver guidance at www.uscis.gov/feewaiver.

Select the form you want to file online.

N-600K, Application for Citizenship and Issuance of Certificate Under Sectio


Use this form to request naturalization and obtain a Certificate of Citizenship for a child who regularly resides outside of the United States in the legal and physical custody of a U.S. citizen parent.

Start form

Return to top

Schedule An Appointment Topics Citizenship **Contact Us Find A Doctor Find A Class**







Contact USCIS



USCIS.gov

An official website of the <u>U.S. Department of Homeland Security</u>

About USCIS

<u>Accessibility</u>

Budget and Performance

DHS Components

Freedom of Information Act

No FEAR Act Data

<u>Privacy and Legal Disclaimers</u>

Site Map

The White House

Office of the Inspector General





N-600K, Application for Citizenship and Issuance of Certificate Under Section 322

Form N-600K, Application for Citizenship and Issuance of Certificate Under Section 322 is used to obtain a Certificate of Citizenship for a U.S. citizen child who regularly resides outside of the United States.

Learn more about <u>applying for Citizenship and Issuance of Certificate.</u>



Before You Start Your Application

Eligibility

A child may obtain U.S. citizenship if he or she meets all the following criteria to be eligible for citizenship under INA section 322:

- 1. The child is not married;
- 2. U.S. Citizenship and Immigration Services (USCIS) must administer the Oath of Allegiance to the child before reaching 18 years of age;
- 3. The child regularly resides outside the United States;
- 4. In the legal **and** physical custody of the U.S. citizen parent;

5. The child's U.S. citizen parent has been physically present in the United States for a period or periods totaling at least five years, at least two of which were after 14 years of age. If the U.S. citizen parent does not meet this requirement, the U.S. citizen parent's own U.S. citizen parent (grandparent) has to have been physically present in the United States for a period or periods totaling at least five years, at least two of which were after 14 years of age.

In cases where the U.S. citizen parent died in the preceding five years, and Form N-600K has been properly filed on behalf of the child by the U.S. citizen grandparent or by the U.S. citizen legal guardian, the child does NOT have to be residing in the legal and physical custody of the person as long as the person who has legal and physical custody of the child does not object to the Form N-600K; and

6. The child is temporarily present in the United States at the time of interview in a lawful status pursuant to a lawful admission.

Note: It is the responsibility of the individual seeking the child's Certificate of Citizenship under INA section 322 to secure any visa or other document necessary for lawful admission to the United States. USCIS cannot assist in obtaining any necessary visa or other document.

Fee

We will automatically calculate the cost for you before you submit your request. For specific information about fees applicable to this form, see Form G-1055.

Fee waiver: If you are requesting a fee waiver, you cannot file online. You must file a paper version of both the Form I-912, Request for Fee Waiver and the form for the specific benefit you are requesting. You can review the fee waiver guidance at www.uscis.gov/feewaiver.

Refund policy: USCIS does not refund fees, regardless of any action we take on your application, petition, or request, or how long USCIS takes to reach a decision. By continuing this transaction, you acknowledge that you must submit fees in the exact amount and that you are paying the fees for a government service.

Please refer to the instructions for the form(s) you are filing for additional information or you may call the USCIS Contact Center at 800-375-5283. For TTY (deaf or hard of hearing) 800-767-1833.

Documents you may need

The following is a list of documents everyone filing this form must provide:

- 2x2 passport photograph
- Child's birth certificate;
- U.S. citizen parent's proof of citizenship; and

We will automatically determine which additional documents you need to provide as you fill out the application. The other documents you need will depend on the information you provide in the application, such as your personal history, family, and circumstances.

After You Submit Your Application

Track your case online

After you submit your form, you can track its status through your USCIS account. Sign in to your account often to check your case status and read any important messages from USCIS.

Respond to requests for information

After you submit your form, you can track its status through your USCIS account. Sign in to your account often to check your case status and read any important messages from USCIS.

★ Attend the interview

We will request that the child and the applicant (parent, grandparent, or legal guardian) appear at a USCIS office for an interview. At the time of any interview, we may require that you provide the child's biometrics to verify their identity.

☐ Take the Oath of Allegiance

If we approve your application, and you are over 14 years of age, you will be scheduled to appear at a USCIS office to take the Oath of Allegiance. If you are under 14 years of age, you may not be required to take the Oath of Allegiance.

Next

Return to top

Topics Contact Us

Citizenship

Schedule An Appointment

Find A Doctor

Find A Class













Contact USCIS



USCIS.gov
An official website of the <u>U.S. Department of Homeland Security</u>

Site Map

About USCIS

Accessibility

Budget and Performance

DHS Components

Freedom of Information ActNo FEAR Act DataPrivacy and Legal Disclaimers

Office of the Inspector General

The White House

USA.gov





Completing Your Form Online

☐ Filing online

Submitting your application online is the same as mailing in a completed paper form. They both gather the same information and cost the same.

Complete the Getting Started section first

You should answer all questions in the Getting Started section first so we can best customize the rest of your online form experience.

☑ Provide as many responses as you can

You should provide as many responses as you can. Incomplete or missing information may slow down processing of your case after you submit the form.

We will automatically save your responses

We will automatically save your information when you select next to go to a new page or navigate to another section of the form. We will save your information for 30 days from today, or from the last time you worked on the form.

How to continue filling out your form

After you start your form, you can sign into your account to continue your form.

DHS Privacy Notice

AUTHORITIES: The information requested on this application, and the associated evidence, is collected under INA section 322 and 101(c).

PURPOSE: The primary purpose for providing the requested information is to determine if you have established eligibility for naturalization and issuance of a Certificate of Citizenship for a child who regularly resides outside the United States. DHS will use the information you provide to grant or deny the immigration benefit you are seeking.

DISCLOSURE: The information provided is voluntary. However, failure to provide the requested information, including your Social Security number (if applicable), and any requested evidence, may delay a final decision or result in denial of the beneficiary's benefit request.

ROUTINE USES: DHS may share the information you provide on this application and any additional requested evidence with other Federal, state, local, and foreign government agencies and authorized organizations. DHS follows approved routine uses, as described in the associated published system of records notices [DHS/USCIS/ICE/CBP-001 - Alien File, Index, and National File Tracking, DHS/USCIS-007 Benefits Information System, and DHS/ USCIS-018 Immigration Biometric and Background Check] and the published privacy impact assessments [DHS/USCIS/PIA-056 USCIS Electronic Immigration System and DHS/USCIS/ PIA-071 myUSCIS Account Experience] which you can find at www.dhs.gov/privacy. DHS may also share the information, as appropriate, for law enforcement purposes or in the interest of national security.

Paperwork Reduction Act

An agency may not conduct or sponsor an information collection, and a person is not required to respond to a collection of information, unless it displays a currently valid Office of Management and Budget (OMB) control number. The public reporting burden for this collection of information is estimated at 1 hour and 8 minutes per response, including time for reviewing instructions, gathering the required documentation and information, completing the application, preparing statements, attaching necessary documentation, and submitting the application. Send comments regarding this burden estimate or any other aspect of this collection of information, including suggestions for reducing this burden, to:

U.S. Citizenship and Immigration Services Office of Policy and Strategy, Regulatory Coordination Division 5900 Capital Gateway Drive, Mail Stop #2140 Camp Springs, MD 20588-0009

Do not mail your completed form N-600K to this address.

OMB No. 1615-0087 Expires: 11/30/2025

Security reminder

If you do not work on your form for more than 30 days, we will delete your data in order to prevent storing personal information indefinitely.

Back

Start

Return to top

Citizenship **Schedule An Appointment Topics Find A Doctor** Find A Class **Contact Us**





Contact USCIS



USCIS.gov

An official website of the U.S. Department of Homeland Security

<u>Accessibility</u>

DHS Components

About USCIS

Budget and Performance

No FEAR Act Data

Site Map

Privacy and Legal Disclaimers

Freedom of Information Act

Office of the Inspector General The White House

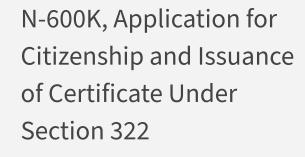
USA.gov



My Account ▼

Resources <

Sign Out



Getting Started

Basis for eligibility

Preparer and interpreter information

About Child

Child's Family

Child's Interview

Evidence

Additional Information

Review and Submit

What is your basis for eligibility?

- I am a BIOLOGICAL child of a U.S. citizen parent
- I am an ADOPTED child of a U.S. citizen parent
- Other

Have you previously applied for a Certificate of Citizenship or a U.S. Passport?

- Yes
- O No

Back

Next

Return to top

Topics Contact Us Citizenship Schedule An Appointment Find A Doctor Find A Class















Contact USCIS



USCIS.gov

An official website of the <u>U.S. Department of Homeland Security</u>

About USCIS

Freedom of Information Act

Office of the Inspector General

<u>Accessibility</u>

No FEAR Act Data

The White House


Budget and Performance

<u>Privacy and Legal Disclaimers</u>

<u>USA.gov</u>

DHS Components

<u>Site Map</u>





N-600K, Application for Citizenship and Issuance of Certificate Under Section 322

Getting Started Basis for eligibility Preparer and interpreter information **About Child** Child's Family Child's Interview

Evidence

Additional Information

Review and Submit

What is your basis for eligibility?

I am a BIOLOGICAL child of a U.S. citizen parent

I am an ADOPTED child of a U.S. citizen parent Other

Provide an explanation.

0/2000

Have you previously applied for a Certificate of Citizenship or a U.S. Passport?

Yes

O No

Provide an explanation.

0/2000

1 You may not be eligible to file an Application for

If you have previously filed only an application for a passport, please disregard this message.

If you previously filed an Application for Certificate of Citizenship and received a decision from USCIS, you should not file this application again. USCIS will reject any newly filed application for Certificate of Citizenship (N-600) you file.

If USCIS denied your prior Application for Certificate of Citizenship, you may be eligible to appeal that decision using the Notice of Appeal or Motion (Form I-290B). If the time for appeal has expired, you should submit a motion to reopen or reconsider using Form I-290B. Review your decision notice for more information.

If you are seeking to replace a lost or stolen certificate, you should submit the Application for Replacement Naturalization/

Back

Next

Return to top

Citizenship Schedule An Appointment













Contact USCIS



USCIS.gov

An official website of the <u>U.S. Department of Homeland Security</u>

Site Map

About USCIS <u>Accessibility</u>

DHS Components

Budget and Performance

<u>Freedom of Information Act</u> No FEAR Act Data **Privacy and Legal Disclaimers** Office of the Inspector General The White House <u>USA.gov</u>



My Account ▼

Resources •

Sign Out

N-600K, Application for Citizenship and Issuance of Certificate Under Section 322

Getting Started Basis for eligibility **Preparer and interpreter** information **About Child**

Child's Family Child's Interview Evidence **Additional Information Review and Submit**

Is someone assisting you with completing this application?

Yes

O No

Back

Next

Return to top

Topics Citizenship **Schedule An Appointment Contact Us Find A Doctor** Find A Class



U.S. Citizenship and Immigration Services











Contact USCIS



USCIS.gov

An official website of the <u>U.S. Department of Homeland Security</u>

About USCIS

<u>Freedom of Information Act</u>

Office of the Inspector General

<u>Accessibility</u>

No FEAR Act Data

DHS Components

Budget and Performance

<u>Privacy and Legal Disclaimers</u>

<u>USA.gov</u>

The White House

Site Map





N-600K, Application for Citizenship and Issuance of Certificate Under Section 322

Getting Started

Basis for eligibility

Preparer and interpreter information

Preparer information

About Child

Child's Family

Child's Interview

Evidence

Additional Information

Review and Submit

Is someone assisting you with completing this application?

YesNo

Is a preparer assisting you with completing this application?

A preparer is anyone who completes or helps you complete all or part of your application using information and answers that you provide.

Yes

O No

Is an interpreter assisting you with completing this application?

Yes

Back

Next

Return to top

Topics Contact Us Citizenship Schedule An Appointment Find A Doctor Find A Class













Contact USCIS



USCIS.gov

An official website of the <u>U.S. Department of Homeland Security</u>

About USCIS

<u>Accessibility</u>

Budget and Performance

DHS Components

<u>Freedom of Information Act</u>

No FEAR Act Data

Privacy and Legal Disclaimers

Site Map

Office of the Inspector General

The White House





N-600K, Application for Citizenship and Issuance of Certificate Under Section 322

Getting Started	^
Basis for eligibility	
Preparer and interpreter information	
Preparer information	
Interpreter information	
•	
About Child	~
Child's Family	~
Child's Interview	~
Evidence	~
Additional Information	~
Review and Submit	~

What is your preparer's full name?

Given name (first name)	Family name (last name)
What is your preparer's l name?	business or organization
My preparer is not part of a busi	ness or organization
What is your preparer's	mailing address?
Country	
	•
Address line 1	
Street number and name	
Address line 2	
Apartment, suite, unit, or floor	
City or town State/Pro	vince ZIP code/Postal code
	Provide a 5 or 9-digit ZIP code.
What is your preparer's (contact information?
Daytime telephone number	
Provide a 10-digit phone number	
Mobile telephone number My preparer does not have a mo	bile telephone number.
Provide a 10-digit phone number	
Email address	
My preparer does not have an e	mail address.
Example: user@domain.com	

Return to top

Citizenship **Schedule An Appointment Find A Class Topics Contact Us Find A Doctor**

Back







Next







Contact USCIS



USCIS.gov

An official website of the <u>U.S. Department of Homeland Security</u>

About USCIS <u>Accessibility</u> **Budget and Performance**

DHS Components

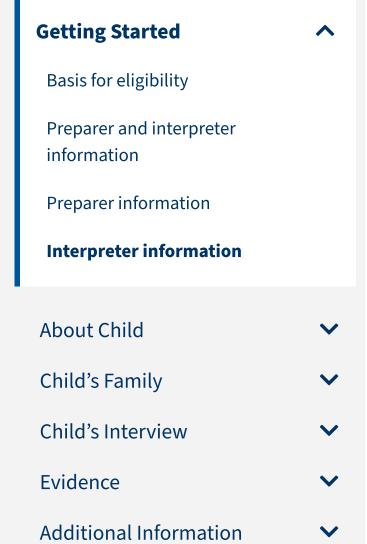
<u>Freedom of Information Act</u> No FEAR Act Data <u>Privacy and Legal Disclaimers</u> Office of the Inspector General <u>The White House</u>

<u>USA.gov</u>



Site Map





Review and Submit

V

Address line 2

City or town

Apartment, suite, unit, or floor

Daytime telephone number

What is your interpreter's full name?

Given name (first name)	Family name (last name)
What is your interprete organization name?	er's business or
organization name:	
My preparer is not part of a b	ousiness or organization
What is your interpret	er's mailing address?
Country	
	•
Address line 1	
Street number and name	

What is your interpreter's contact information?

State/Province

ZIP code/Postal code

Provide a 5 or 9-digit

ZIP code.

Provide a 10-digit phone number
Mobile telephone number
My interpreter does not have a mobile telephone number.
Provide a 10-digit phone number
Email address
My interpreter does not have an email address.
Example: user@domain.com
What language is your interpreter using to interpret this application for you?

Return to top

Topics Contact Us Citizenship **Schedule An Appointment Find A Doctor Find A Class**

Back





Next







Contact USCIS



USCIS.gov An official website of the <u>U.S. Department of Homeland Security</u>

Site Map

About USCIS <u>Accessibility</u> **Budget and Performance**

DHS Components

<u>Freedom of Information Act</u> No FEAR Act Data <u>Privacy and Legal Disclaimers</u> Office of the Inspector General <u>The White House</u> <u>USA.gov</u>





N-600K, Application for Citizenship and Issuance of Certificate Under Section 322

Getting Started	~
About Child	^
Child's name	
Child's contact information	
Child's additional information	
Child's immigration information	
Describe child	
Child's adoption	
Child's Family	~
Child's Interview	~
Evidence	~
Additional Information	~
Review and Submit	~

What is the child's current legal name?

The child's current legal name is the name on their birth certificate, unless it changed after birth by a legal action such as marriage or court order. Do not provide any nicknames here.

Given name (first name)	Middle name
Family name (last name)	
(decinante)	

What is the child's name exactly as it appears on the child's Permanent Resident Card?

Provide the child's name exactly as it appears on their Permanent Resident Card, even if it is misspelled.

The name on the child's Permanent Resident Card matches their

current legal name.

Yes

Given name (first name)	Middle name
Family name (last name)	

Has the child used any other names since birth?

Other names used may include aliases, name at birth, and nicknames.

No	
Provide all the other names the child aliases, name at birth, and nickname	d has ever used since birth, including es.
Given name (first name)	Middle name

amily name (last name)	
+ Add another name	

Return to top

Topics Citizenship **Schedule An Appointment Find A Doctor Find A Class Contact Us**

Back





Next









Contact USCIS



USCIS.gov

An official website of the <u>U.S. Department of Homeland Security</u>

Site Map

About USCIS <u>Accessibility</u>

DHS Components

Budget and Performance

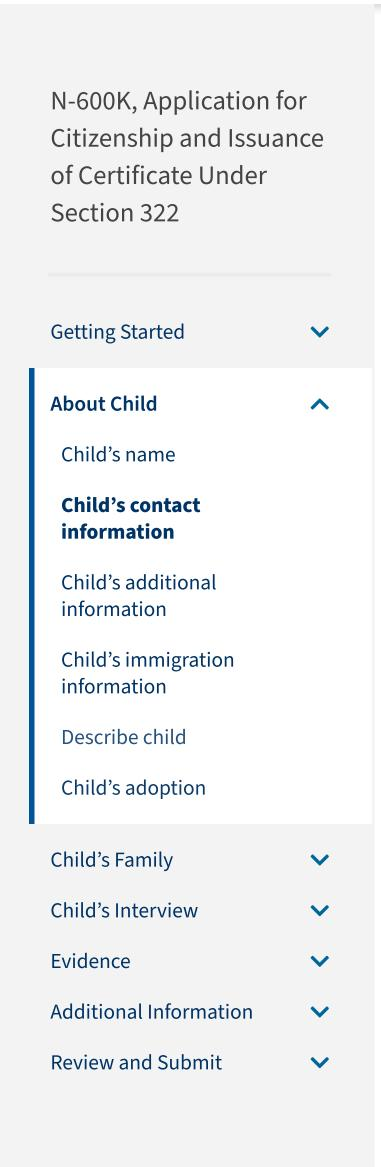
<u>Freedom of Information Act</u> No FEAR Act Data

Office of the Inspector General

The White House



National Terrorism Advisory



orovide a complete	cess. We may not be able to c and valid address.	ontact them if you do not
In care of name (if a	any)	
Country		
		•
Address line 1		
Street number and r	name	
Address line 2		
Apartment, suite, ur	nit, or floor	
City or town	State/Province	ZIP code/Postal code
	, 	
		Provide a 5 or 9-digit
		ZIP code.
Yes No		
No No What is the c	hild's current physi	cal address?
No No What is the c	hild's current physi	cal address?
No No Country	hild's current physi	cal address?
No No Country	hild's current physi	cal address?
No What is the classification of the classi		cal address?
No What is the class to the cl		cal address?
No What is the class to the cl		cal address?
No What is the class to the class line 1 Street number and Address line 2	name	cal address?
No What is the class to the cl	name nit, or floor	
No What is the class to the cl	name	cal address? ZIP code/Postal code
No What is the class to the cl	name nit, or floor	ZIP code/Postal code
No What is the class to the cl	name nit, or floor	
No What is the class to the cl	name nit, or floor	ZIP code/Postal code Provide a 5 or 9-digit
No What is the class to the class to the class line 1 Street number and Address line 2 Apartment, suite, under the class line 2	name nit, or floor	ZIP code/Postal code Provide a 5 or 9-digit
No What is the c Country Address line 1 Street number and Address line 2 Apartment, suite, un City or town	name nit, or floor	ZIP code/Postal code Provide a 5 or 9-digit
No What is the c Country Address line 1 Street number and Address line 2 Apartment, suite, un City or town	name nit, or floor State/Province	ZIP code/Postal code Provide a 5 or 9-digit
No What is the c Country Address line 1 Street number and Address line 2 Apartment, suite, un City or town	name State/Province contact the child?	ZIP code/Postal code Provide a 5 or 9-digit
No What is the clountry Address line 1 Street number and Address line 2 Apartment, suite, uncity or town Daytime telephone	name nit, or floor State/Province contact the child? number	ZIP code/Postal code Provide a 5 or 9-digit
No What is the clountry Address line 1 Street number and Address line 2 Apartment, suite, und City or town	name State/Province contact the child?	ZIP code/Postal code Provide a 5 or 9-digit
What is the contry Address line 1 Street number and Address line 2 Apartment, suite, und City or town Country code Mobile telephone reconstructions and address line 2	name State/Province contact the child? number Phone number	ZIP code/Postal code Provide a 5 or 9-digit ZIP code.

Mobile telephone number They do not have a mobile telephone number. Country code Phone number Email address They do not have an email address. Example:user@domain.com Back Next

Return to top

Topics Contact Us Citizenship

Schedule An Appointment

Find A Doctor

Find A Class



U.S. Citizenship and Immigration Services









Contact USCIS



USCIS.gov
An official website of the <u>U.S. Department of Homeland Security</u>

<u>Site Map</u>

About USCIS

Accessibility

Budget and Performance

DHS Components

Freedom of Information Act

No FEAR Act Data

Privacy and Legal Disclaimers

Office of the Inspector General

The White House

USA.gov





What is the child's date of birth? N-600K, Application for Citizenship and Issuance of Certificate Under MM/DD/YYYY Section 322 **Getting Started** What is the child's country of birth? **About Child** ^ Child's name Child's contact information Child's additional information Child's immigration Were the child's parents married to each other information when the child was born (or adopted)? Describe child Child's adoption Yes O No Child's Family Child's Interview Evidence V **Additional Information** Was the child adopted? **Review and Submit** Yes O No What is the child's U.S. Social Security number? They do not have or know their U.S. Social Security number. Provide a 9-digit Social Security number. What is the child's USCIS Online Account Number? Your child will only have an Online Account Number, or OAN, if they previously filed a form that has a receipt number that begins with IOE. If the child filed the form online, they can find their OAN in their account profile. If they mailed us the form, they can find their OAN at the top of the Account Access Notice we sent them. If the child does not have a receipt number that begins with IOE, they do not have an OAN. (The OAN is not the same as an A-Number.) They do not have or know their USCIS Online Account Number.


Return to top

Schedule An Appointment Topics Contact Us Citizenship **Find A Class Find A Doctor**

Back

Provide a 12-digit Online Account Number.





Next

Contact USCIS



USCIS.gov An official website of the <u>U.S. Department of Homeland Security</u>

Site Map

About USCIS <u>Accessibility</u> **Budget and Performance**

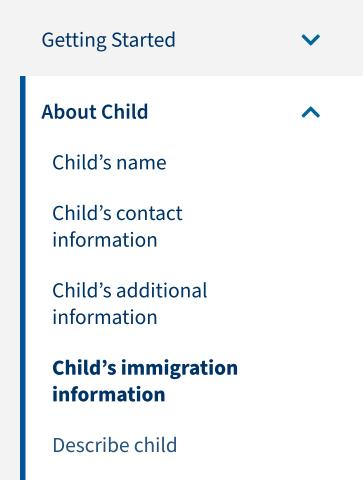
DHS Components

No FEAR Act Data <u>Privacy and Legal Disclaimers</u> Office of the Inspector General The White House <u>USA.gov</u>





N-600K, Application for Citizenship and Issuance of Certificate Under Section 322



Child's adoption

Child's Family

Evidence

Child's Interview

Additional Information

Review and Submit

What is the child's A-Number?

The child's A-Number is located on their Permanent Resident Card (formerly known as the Alien Registration Card or referred to as the Green Card), and consists of a 7, 8, or 9-digit number.

The A-Number may be located on the front or back of the card, depending on when the card was issued.

Where to find the child's A-Number





I do not have or know their A-Number.

Α-

V

Provide a 7, 8, or 9-digit number. If your A-Number is fewer than 9 digits, the system will automatically add zero(s) after the "A" and before the first digit so there is a total of 9 digits, for example: A-001234567.

What is the child's prior country of citizenship or nationality?

Provide the name of the child's country of citizenship or nationality before the child became a U.S. citizen.

Note: If the country no longer exists or the child is stateless, provide the name of the foreign country where the child was last a citizen or national.

If the child is a citizen or national of more than one country, provide the name of the country that issued the latest passport.


Back

Next

Return to top

Citizenship **Schedule An Appointment Find A Doctor Topics Find A Class Contact Us**





Contact USCIS



USCIS.gov

An official website of the U.S. Department of Homeland Security

Site Map

About USCIS

<u>Accessibility</u>

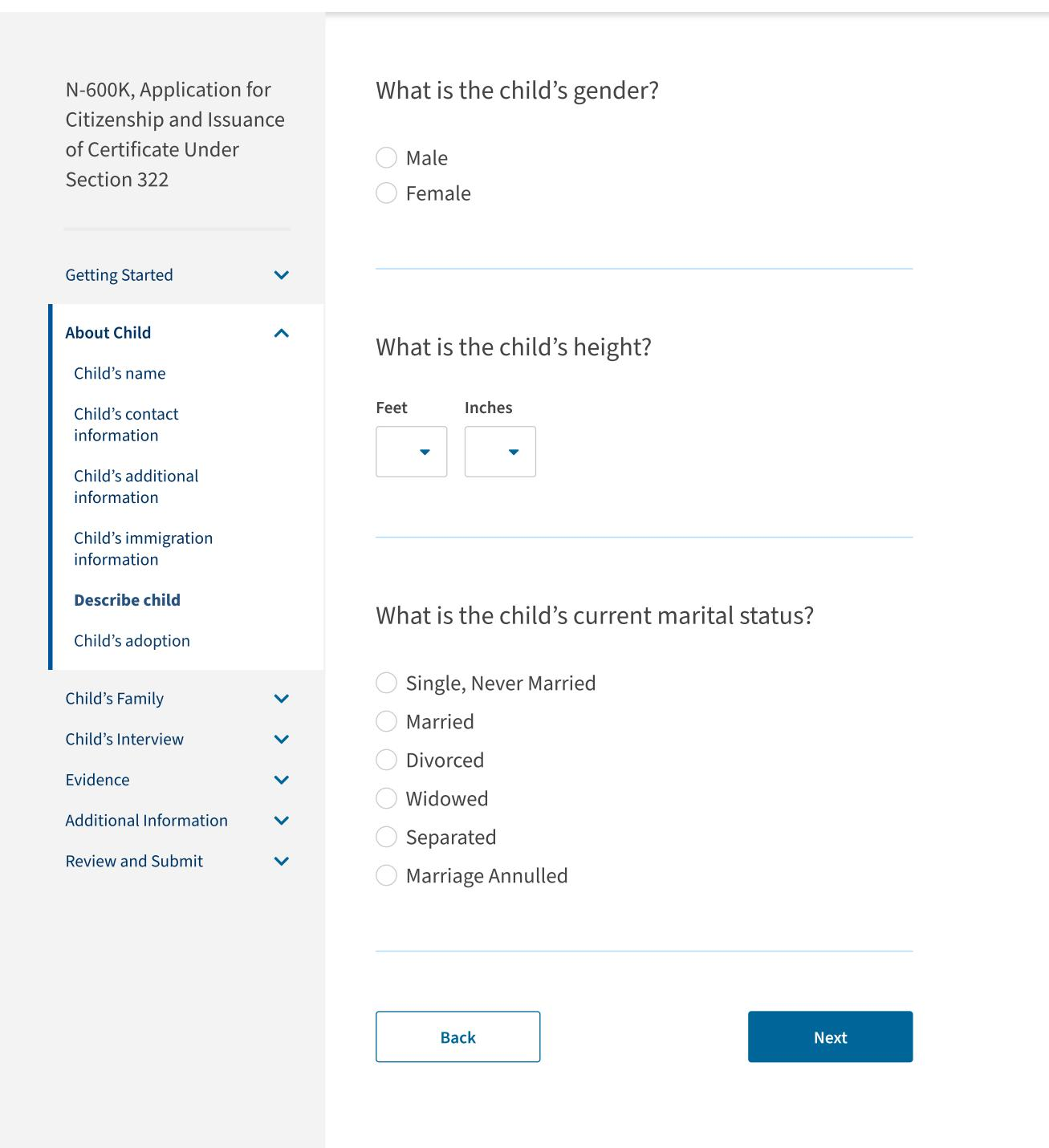
Budget and Performance

DHS Components

Freedom of Information Act No FEAR Act Data **Privacy and Legal Disclaimers**

Office of the Inspector General The White House





Citizenship **Schedule An Appointment Find A Class Topics Contact Us Find A Doctor**















USCIS.gov

An official website of the <u>U.S. Department of Homeland Security</u>

<u>Freedom of Information Act</u>

About USCIS <u>Accessibility</u>

No FEAR Act Data **Budget and Performance** <u>Privacy and Legal Disclaimers</u>

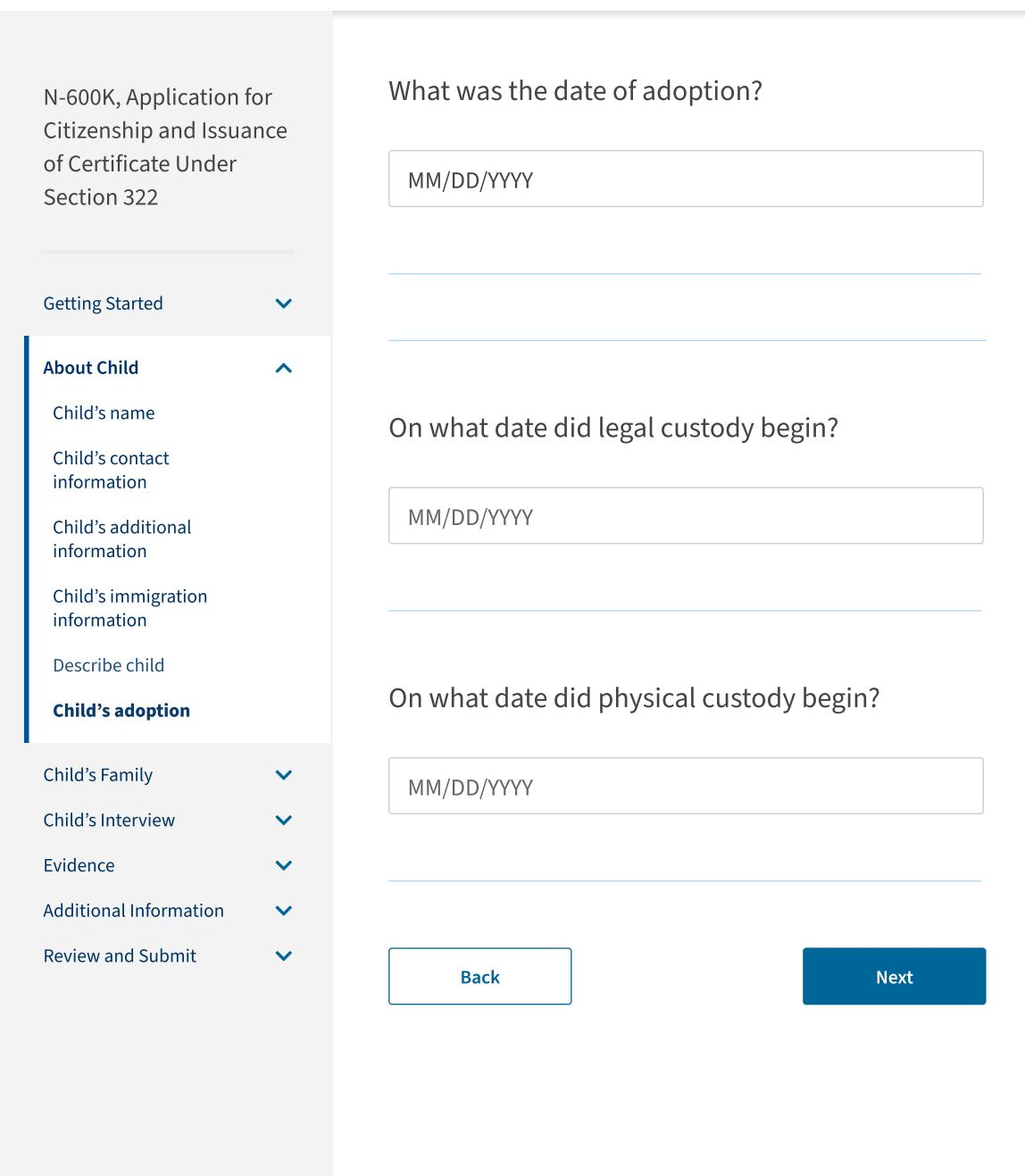
Office of the Inspector General The White House

<u>USA.gov</u>

Site Map








Citizenship **Schedule An Appointment Topics Find A Class Contact Us Find A Doctor**





Contact USCIS



USCIS.gov

An official website of the <u>U.S. Department of Homeland Security</u>

About USCIS

<u>Accessibility</u>

DHS Components

Budget and Performance

Freedom of Information Act

No FEAR Act Data

<u>Privacy and Legal Disclaimers</u>

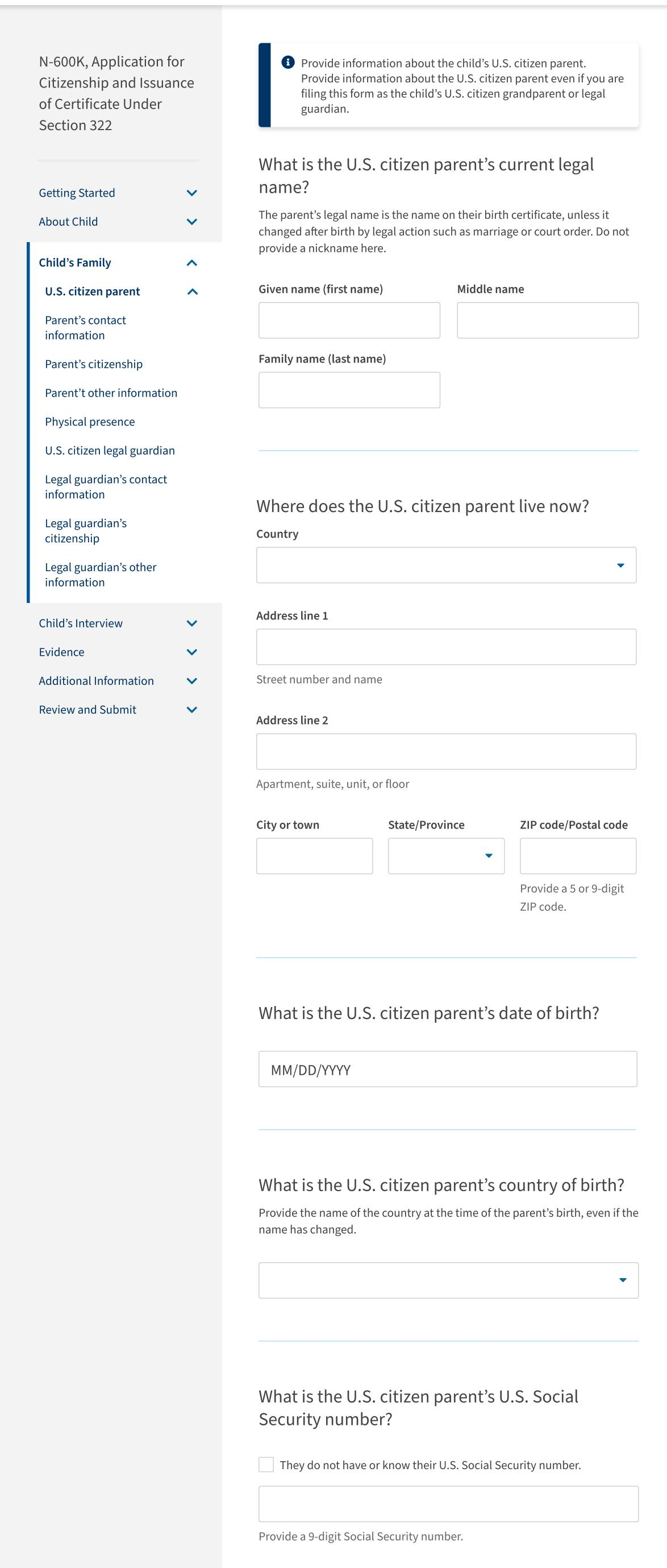
Site Map

Office of the Inspector General

The White House







Topics Citizenship **Schedule An Appointment Contact Us Find A Doctor** Find A Class

Back





Next













About USCIS

USCIS.gov An official website of the <u>U.S. Department of Homeland Security</u>

Site Map

<u>Accessibility</u>

Budget and Performance

DHS Components

No FEAR Act Data

<u>Privacy and Legal Disclaimers</u>

<u>Freedom of Information Act</u>



My Account ▼

Resources •

Sign Out

N-600K, Application for		How can we contact the U.S. citizen parent?
Citizenship and Issuar of Certificate Under	nce	Daytime telephone number
Section 322		
		Provide a 10-digit phone number
Getting Started	~	Mobile telephone number
About Child	~	They do not have a mobile telephone number.
Child's Family	^	
U.S. citizen parent		Provide a 10-digit phone number
Parent's contact information		Email address
Parent's citizenship		They do not have an email address.
Parent't other information		
Physical presence		Example: user@domain.com
U.S. citizen legal guardian		Work telephone number
Legal guardian's contact information		They do not have a work telephone number.
Legal guardian's citizenship		
Legal guardian's other information		Provide a 10-digit phone number.
Child's Interview	~	Evening telephone number
Evidence	~	
Additional Information	~	Provide a 10-digit phone number
Review and Submit	~	
		Back Next

Return to top

Topics Contact Us Citizenship Schedule An Appointment Find A Doctor Find A Class





Contact USCIS



USCIS.gov

An official website of the <u>U.S. Department of Homeland Security</u>

<u>Freedom of Information Act</u>

About USCIS
Accessibility

Accessibility

No FEAR Act Data

Budget and Performance

Privacy and Legal Disclaimers

<u>Site Map</u>

Office of the Inspector General

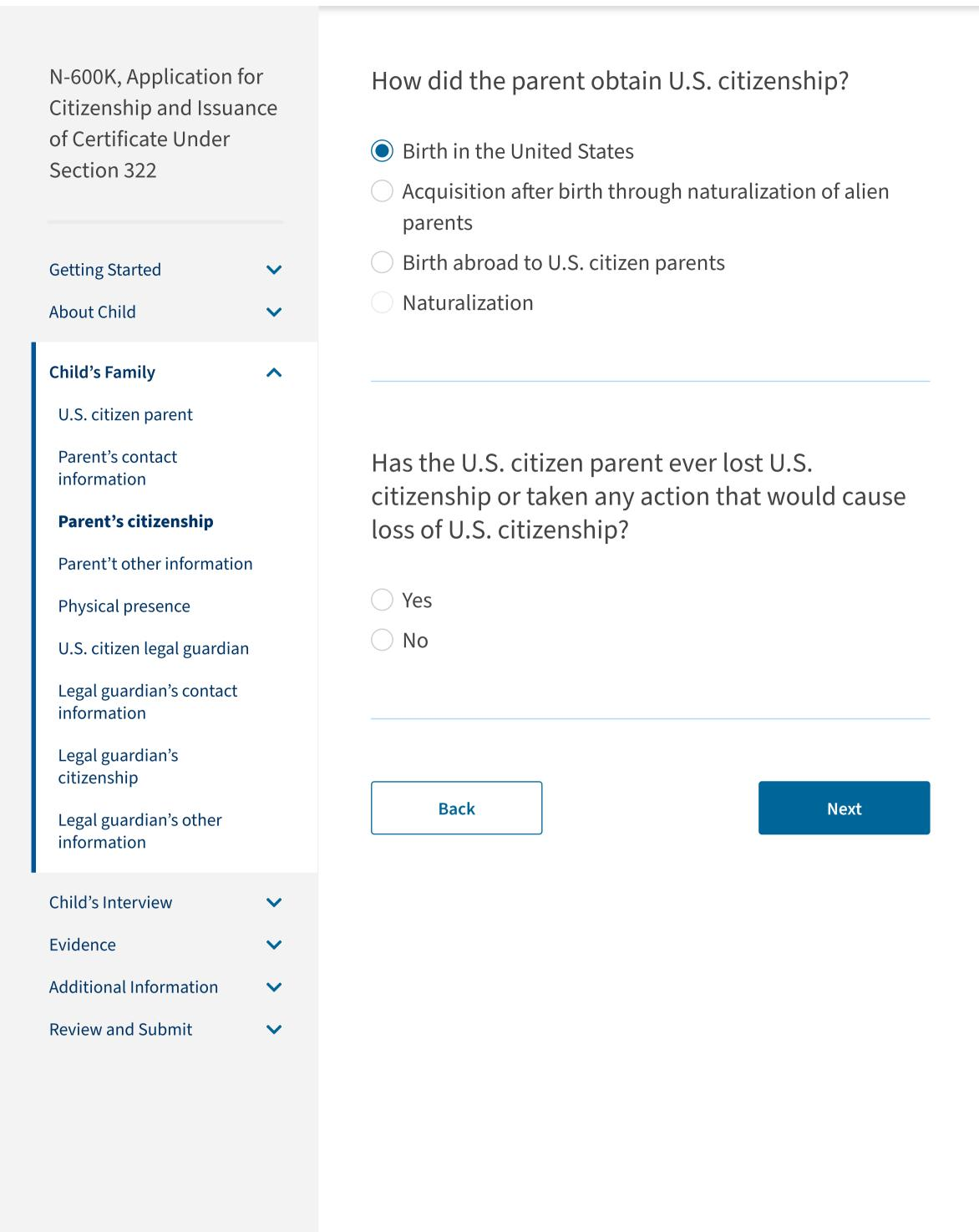
The White House

<u>USA.gov</u>

<u>gov</u>








Topics Contact Us Citizenship Schedule An Appointment Find A Doctor Find A Class





Contact USCIS



About USCIS

Accessibility

Budget and Performance

DHS Components

<u>Freedom of Information Act</u> <u>No FEAR Act Data</u>

<u>Privacy and Legal Disclaimers</u>

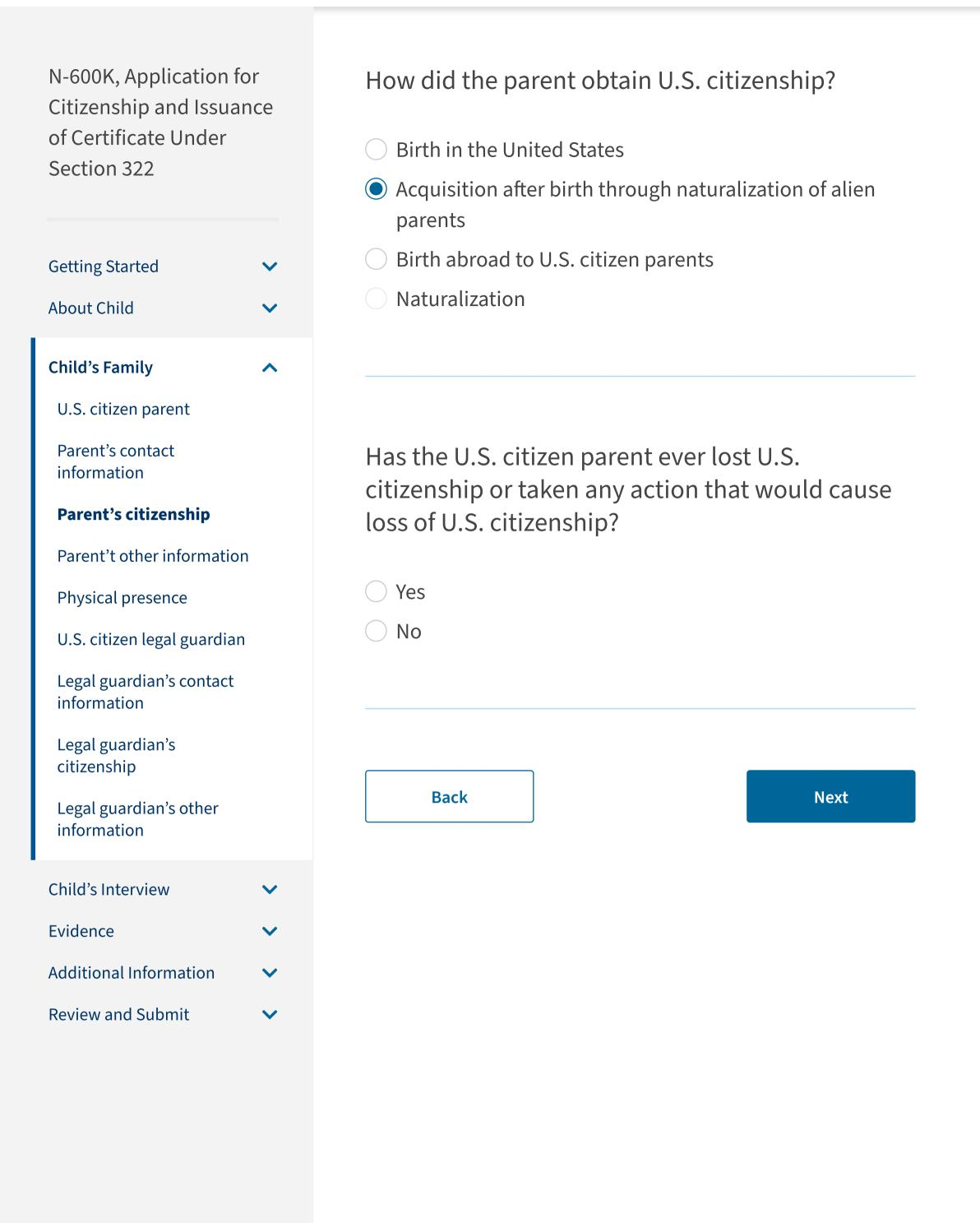
Office of the Inspector General

The White House
USA.gov

<u>Site Map</u>







Topics Contact Us Citizenship Schedule An Appointment Find A Doctor Find A Class





Contact USCIS



About USCIS

Accessibility

Budget and Performance

DHS Components

<u>Freedom of Information Act</u> <u>No FEAR Act Data</u>

<u>Privacy and Legal Disclaimers</u>

Office of the Inspector General

The White House

<u>USA.gov</u>

Site Map






N-600K, Application fo Citizenship and Issuan of Certificate Under Section 322		How did the parent obtain U.S. citizenship? Birth in the United States Acquisition after birth through naturalization of alien parents
Getting Started About Child	~	Birth abroad to U.S. citizen parentsNaturalization
Child's Family U.S. citizen parent Parent's contact information Parent's citizenship Parent't other information Physical presence U.S. citizen legal guardian Legal guardian's contact information Legal guardian's citizenship Legal guardian's other information		What is the parent's Certificate of Citizenship number? What is the parent's A-Number? They do not have or know their A-Number A-
Child's Interview Evidence Additional Information Review and Submit		Provide a 7, 8, or 9-digit number. If your A-Number is fewer than 9 digits, the system will automatically add zero(s) after the "A" and before the first digit so there is a total of 9 digits, for example: A-001234567. Has the U.S. citizen parent ever lost U.S. citizenship or taken any action that would cause loss of U.S. citizenship? Yes No

Topics Contact Us Citizenship Schedule An Appointment Find A Doctor Find A Class





Contact USCIS



USCIS.gov

An official website of the <u>U.S. Department of Homeland Security</u>

<u>Site Map</u>

About USCIS

Accessibility

Budget and Performance

<u>DHS Components</u>

Freedom of Information Act

No FEAR Act Data

Privacy and Legal Disclaimers

Office of the Inspector General

The White House

USA.gov





N-600K, Application for Citizenship and Issuance of Certificate Under Section 322	How did the parent obtain U.S. citizenship? Birth in the United States Acquisition after birth through naturalization of alien parents
Getting Started About Child	Birth abroad to U.S. citizen parentsNaturalization
Child's Family U.S. citizen parent Parent's contact information Parent's citizenship Parent't other information	Where was the parent naturalized? Name of court or USCIS office location
Physical presence U.S. citizen legal guardian Legal guardian's contact information Legal guardian's citizenship	City or town State
Legal guardian's other information	
Child's Interview Evidence Additional Information Review and Submit	What is the parent's Certificate of Naturalization number?
	What date was the parent naturalized?
	What is the parent's A-Number?
	They do not have or know their A-Number A-
	Provide a 7, 8, or 9-digit number. If your A-Number is fewer than 9 digits, the system will automatically add zero(s) after the "A" and before the first digit so there is a total of 9 digits, for example: A-001234567.
	Has the U.S. citizen parent ever lost U.S. citizenship or taken any action that would cause loss of U.S. citizenship? Yes
	○ No
	Back

Topics Contact Us Citizenship Schedule An Appointment Find A Doctor Find A Class





Contact USCIS



USCIS.gov
An official website of the <u>U.S. Department of Homeland Security</u>

<u>Site Map</u>

<u>Freedom of Information Act</u>

<u>Accessibility</u>

DHS Components

About USCIS

Budget and Performance

No FEAR Act Data

Privacy and Legal Disclaimers

Office of the Inspector General
The White House






N-600K, Application for Citizenship and Issuar of Certificate Under Section 322		Is the U.S. citizen parent a member of the U.S. Armed Forces? Yes No
Getting Started	~	
About Child	~	
Child's Family U.S. citizen parent Parent's contact information Parent's citizenship Parent's other information Physical presence U.S. citizen legal guardian Legal guardian's contact information Legal guardian's citizenship Legal guardian's other information		How many times has the U.S. citizen parent been married? Include annulled marriages and marriages to the same person. What is the U.S. citizen parent's current marital status? Single, Never Married Married Divorced
Child's Interview	~	WidowedSeparated
Evidence	~	Marriage Annulled
Additional Information	~	Other
Review and Submit		Back

Topics Contact Us Citizenship Schedule An Appointment Find A Doctor Find A Class





Contact USCIS



<u>Site Map</u>

About USCIS

Accessibility

Budget and Performance

DHS Components

Freedom of Information Act
No FEAR Act Data

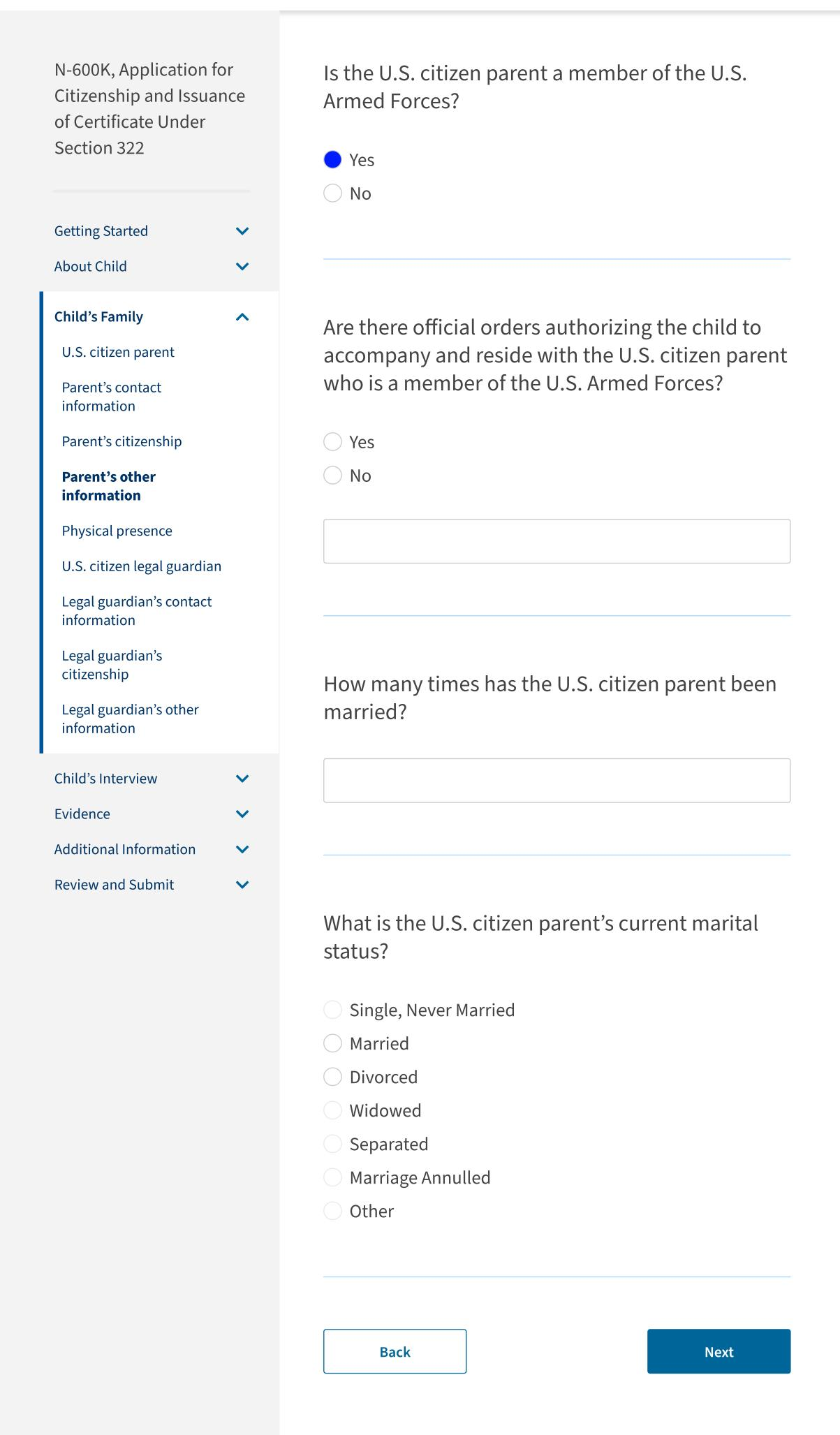
Office of the Inspector General

The White House

<u>Privacy and Legal Disclaimers</u> <u>USA.gov</u>







Citizenship **Schedule An Appointment Topics Find A Class Contact Us Find A Doctor**













Contact USCIS



USCIS.gov

An official website of the <u>U.S. Department of Homeland Security</u>

Site Map

About USCIS

<u>Accessibility</u>

DHS Components

Budget and Performance

<u>Freedom of Information Act</u> No FEAR Act Data

<u>Privacy and Legal Disclaimers</u>

Office of the Inspector General The White House






N-600K, Application fo Citizenship and Issuan of Certificate Under Section 322		Is the U.S. citizen parent a member of the U.S. Armed Forces? Yes No
Getting Started	~	
About Child	~	
Child's Family	^	
U.S. citizen parent		How many times has the U.S. citizen parent been married?
Parent's contact information		Include annulled marriages and marriages to the same person.
Parent's citizenship		
Parent's other information		
Physical presence		
U.S. citizen legal guardian		What is the U.S. citizen parent's current marital
Legal guardian's contact information		status?
Legal guardian's		Single, Never Married
citizenship		Married
Legal guardian's other information		Divorced
Child's Interview	~	Widowed
		Separated
Evidence	~	Marriage Annulled
Additional Information	~	Other
Review and Submit	~	
		Provide an explanation.
		0 / 500
		Do ala
		Back

Contact Us Topics Citizenship **Schedule An Appointment** Find A Class **Find A Doctor**













Contact USCIS



USCIS.gov

An official website of the <u>U.S. Department of Homeland Security</u>

<u>Site Map</u>

About USCIS <u>Accessibility</u> **Budget and Performance**

DHS Components

<u>Freedom of Information Act</u> No FEAR Act Data <u>Privacy and Legal Disclaimers</u>

Office of the Inspector General The White House <u>USA.gov</u>



Topics Contact Us Citizenship Schedule An Appointment Find A Doctor Find A Class

Back





Next













USCIS.gov
An official website of the <u>U.S. Department of Homeland Security</u>

Site Map

About USCIS

Accessibility

Budget and Performance

DHS Components

Freedom of Information Act

No FEAR Act Data

Privacy and Legal Disclaimers

Office of the Inspector General
The White House





N-600K, Application for What is the parent's spouse's date of birth? Citizenship and Issuance of Certificate Under MM/DD/YYYY Section 322 **Getting Started About Child** What is the parent's spouse's country of birth? **Child's Family** ^ U.S. citizen parent Parent's contact information Parent's citizenship Parent's other information What is the parent's spouse's immigration status? Parent's current spouse Physical presence U.S. Citizen U.S. citizen legal guardian Lawful permanent resident Legal guardian's contact Other information Legal guardian's citizenship Legal guardian's other information Where does the U.S. citizen parent live now? Country Child's Interview Evidence **Additional Information** V Address line 1 **Review and Submit** V Street number and name Address line 2 Apartment, suite, unit, or floor City or town State/Province ZIP code/Postal code Provide a 5 or 9-digit ZIP code. Is the U.S. citizen parent's current spouse also the child's biological (or adopted) parent? Yes O No

Return to top

Topics Contact Us Citizenship Schedule An Appointment Find A Doctor Find A Class


Back





Next







Contact USCIS



USCIS.gov

An official website of the <u>U.S. Department of Homeland Security</u>

Accessibility
Budget and Performance

Freedom of Information Act

No FEAR Act Data

Privacy and Legal Disclaimers

Site Map

Office of the Inspector General
The White House
USA.gov



DHS Components





Getting Started

About Child

Child's Family

U.S. citizen parent

Parent's contact information

Parent's citizenship

Parent's other information

Physical presence

U.S. citizen legal guardian

Legal guardian's contact information

Legal guardian's citizenship

Legal guardian's other information

Child's Interview

Evidence

Additional Information

Review and Submit

V

V

What dates did the U.S. citizen parent or U.S. citizen grandparent live in the United States?

Provide the dates that the U.S. citizen parent or grandparent was present in the United States. If the U.S. citizen parent has not been physically present in the United States for five years (two years of which were after 14 years of age) then the child must use the physical presence of the U.S. citizen grandparent.

Select who you will be providing information for

U.S. citizen parent

U.S. citizen grandparent

Period of physical presence in the United States

From

MM/DD/YYYY

То

MM/DD/YYYY

Back

Next

Return to top

Topics Contact Us Citizenship Schedule An Appointment Find A Doctor Find A Class



















USCIS.gov

An official website of the <u>U.S. Department of Homeland Security</u>

<u>Site Map</u>

About USCIS

Accessibility

Budget and Performance

DHS Components

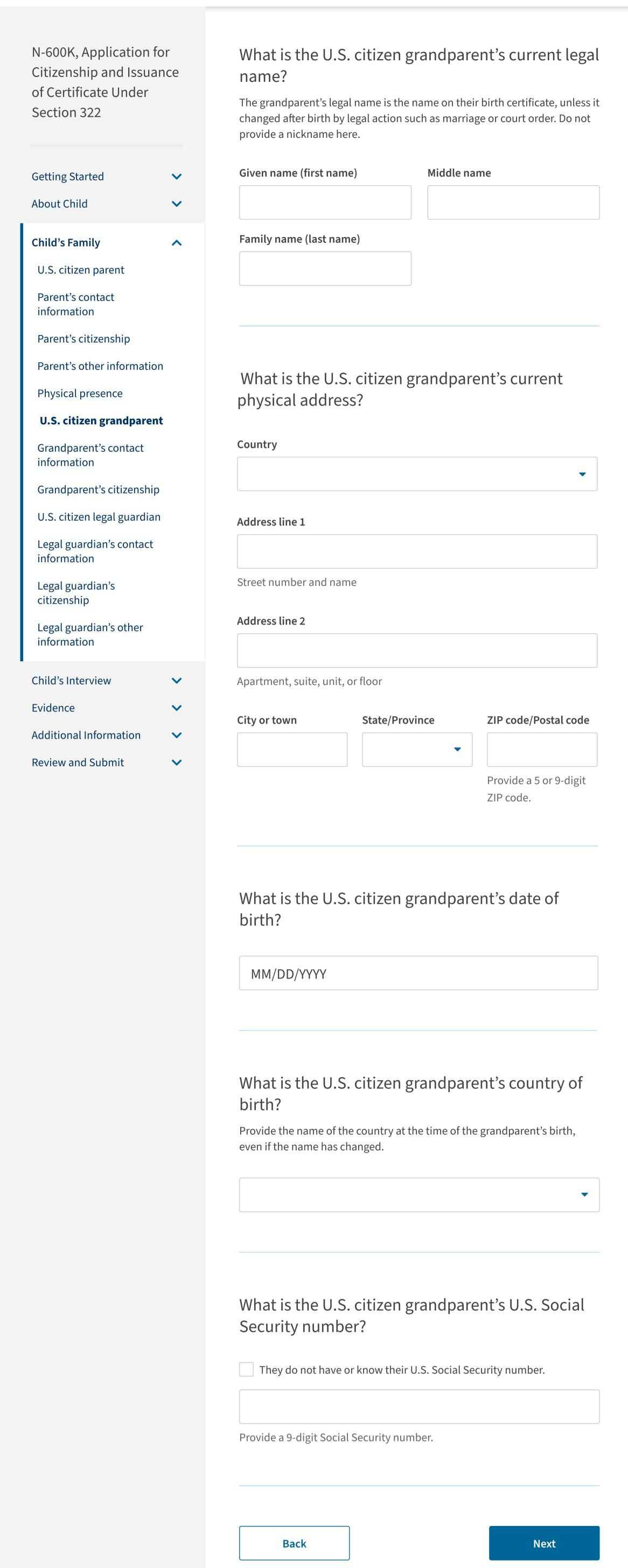
Freedom of Information Act

No FEAR Act Data

Privacy and Legal Disclaimers

Office of the Inspector General
The White House





Topics Contact Us Citizenship Schedule An Appointment Find A Doctor Find A Class



USCIS.gov







About USCIS

DHS Components

An official website of the <u>U.S. Department of Homeland Security</u>

Site Map

Accessibility No FEAR Act [

Budget and Performance Privacy and Leg

No FEAR Act Data

Privacy and Legal Disclaimers

<u>Freedom of Information Act</u>

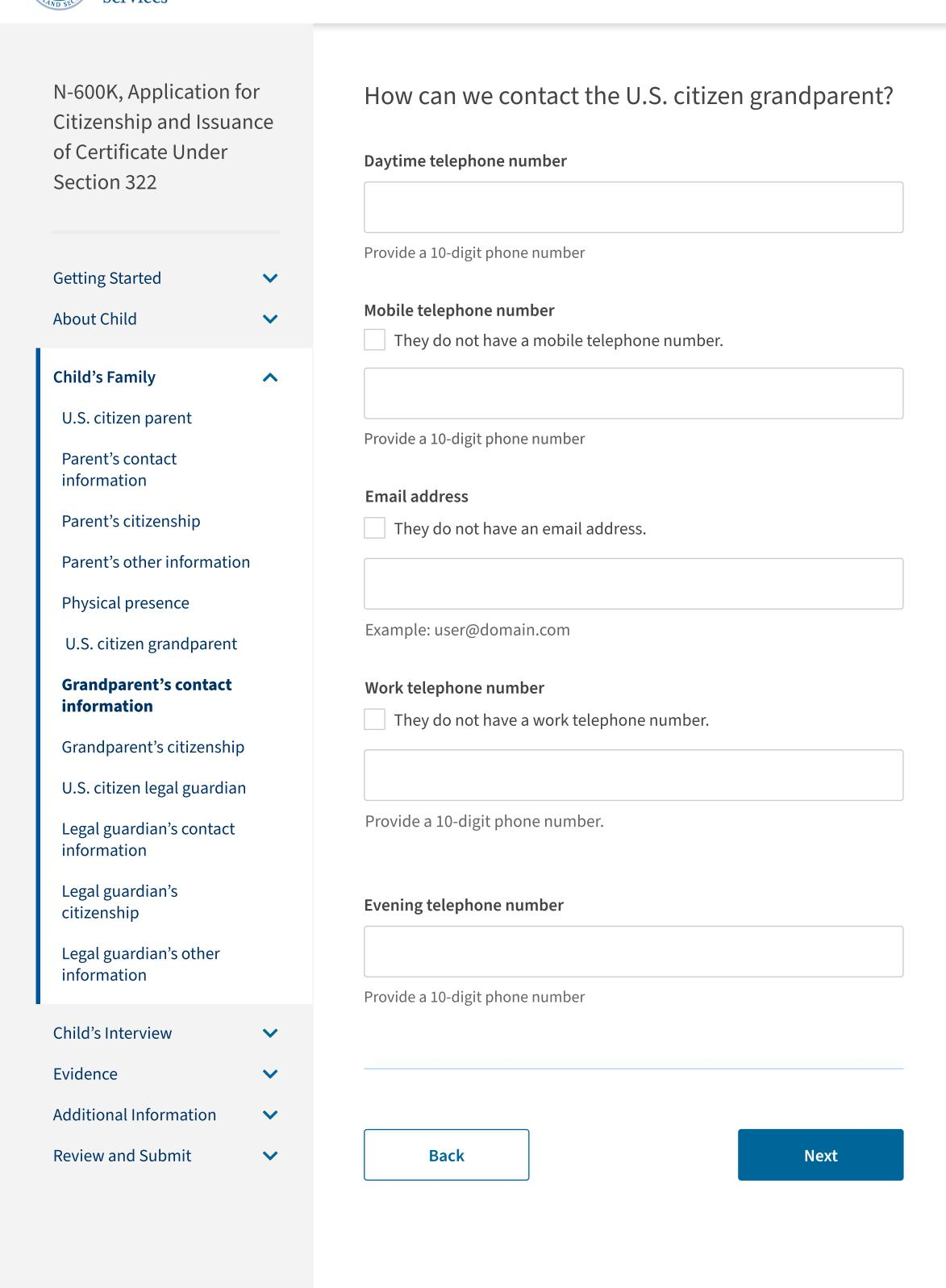
Office of the Inspector General

The White House

USA.gov




My Account ▼ Resources < Sign Out



Return to top

Citizenship **Schedule An Appointment Find A Class Topics Contact Us Find A Doctor**





Contact USCIS



USCIS.gov

An official website of the <u>U.S. Department of Homeland Security</u>

Site Map

About USCIS <u>Accessibility</u> **Budget and Performance**

DHS Components

<u>Freedom of Information Act</u> No FEAR Act Data Privacy and Legal Disclaimers Office of the Inspector General

The White House <u>USA.gov</u>





Citizensh	application for ip and Issuand ate Under		How did the U.S citizenship?	S. citizen grar	ndparent obta	ain U.S.
Section 3	22		Birth in the Uni	ted States		
			Acquisition after parents	er birth through	naturalization o	of alien
Getting Star		~	Birth abroad to	U.S. citizen par	rents	
About Child		~	Naturalization	·		
Child's Fam	ily	^				
U.S. citizer	n parent					
Parent's co informatio			What is the gran	ndnarent's Ca	artificate of	
Parent's cit	tizenship		Citizenship nun	•	si tilicate oi	
Parent's ot	her information		'			
Physical pr	resence					
U.S. citize	n grandparent					
Grandpare informatio	nt's contact n					
Grandpare citizenshi			What is the gran	ndparent's A-	Number?	
U.S. citizer	n legal guardian			•		
Legal guard informatio	dian's contact n			r know their A-Num	ıber	
Legal guar			A-			
citizenship 			Provide a 7, 8, or 9-digithe system will automa	-		
Legal guard informatio	dian's other n		digit so there is a total			
Child's Inter	view	~				
Evidence		~				
Additional I	nformation	~	Hasthall S sit	izon grandna	rant over last	·
Review and		~	Has the U.S. citicitizenship or ta			
			loss of U.S. citiz			
			Yes			
			○ No			
eturn to top			Back			Next
opics C	Contact Us	Citizenship	Schedule An A _l	ppointment	Find A Doctor	Find A Clas





Contact USCIS



USCIS.gov

An official website of the <u>U.S. Department of Homeland Security</u>

About USCIS

<u>Accessibility</u> **Budget and Performance**

DHS Components

<u>Freedom of Information Act</u> No FEAR Act Data

<u>Privacy and Legal Disclaimers</u>

<u>USA.gov</u>

<u>Site Map</u>







How did the U.S. citizen grandparent obtain U.S. N-600K, Application for citizenship? Citizenship and Issuance of Certificate Under Section 322 Birth in the United States Acquisition after birth through naturalization of alien parents **Getting Started** Birth abroad to U.S. citizen parents **About Child** Naturalization **Child's Family** ^ U.S. citizen parent Parent's contact information Where was the grandparent naturalized? Parent's citizenship Name of court or USCIS office location Parent's other information Physical presence U.S. citizen grandparent City or town Grandparent's contact information **Grandparent's** citizenship State U.S. citizen legal guardian Legal guardian's contact information Legal guardian's citizenship Legal guardian's other What is the grandparent's Certificate of information Naturalization number? Child's Interview V Evidence V **Additional Information Review and Submit** V What date was the grandparent naturalized? What is the grandparent's A-Number? They do not have or know their A-Number Α-Provide a 7, 8, or 9-digit number. If your A-Number is fewer than 9 digits, the system will automatically add zero(s) after the "A" and before the first digit so there is a total of 9 digits, for example: A-001234567. Has the U.S. citizen grandparent ever lost U.S. citizenship or taken any action that would cause loss of U.S. citizenship? Yes O No

Return to top

Topics Citizenship **Schedule An Appointment Find A Doctor Find A Class Contact Us**

Back





Next











USCIS.gov

An official website of the <u>U.S. Department of Homeland Security</u>

Site Map

About USCIS <u>Accessibility</u>

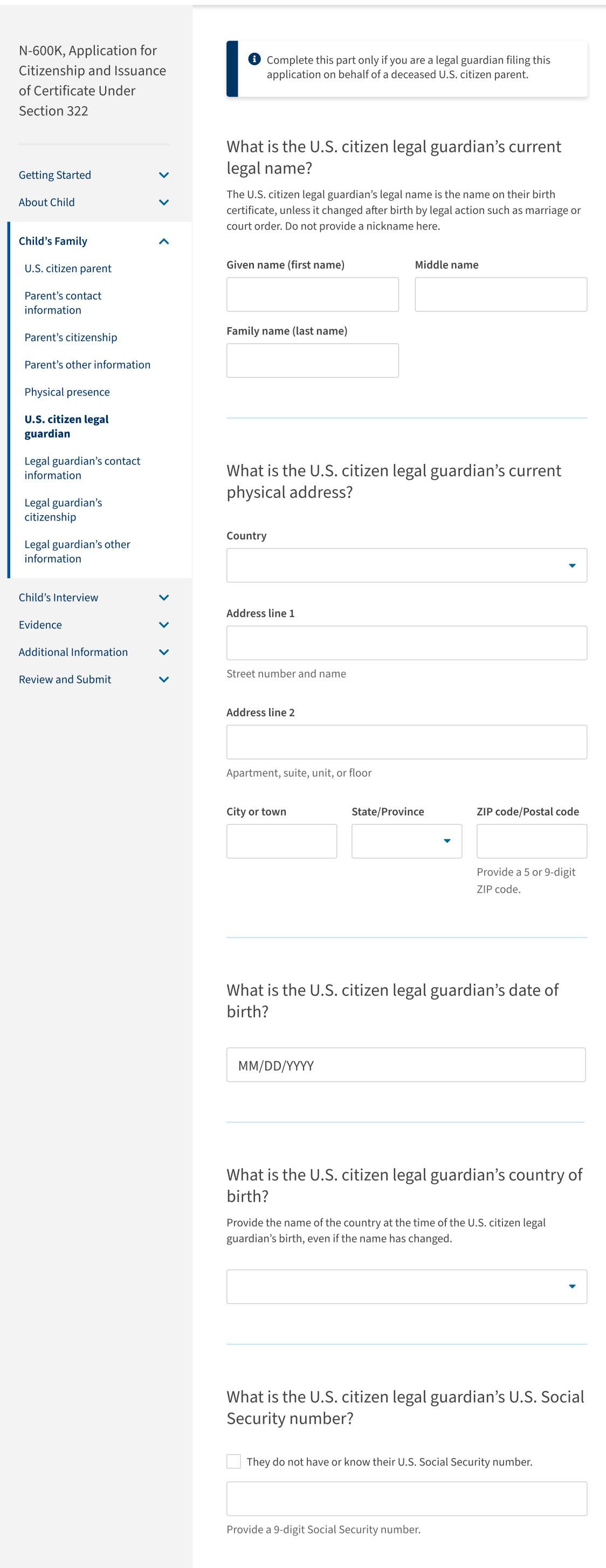
DHS Components

Budget and Performance

Freedom of Information Act No FEAR Act Data **Privacy and Legal Disclaimers** Office of the Inspector General The White House <u>USA.gov</u>







Citizenship **Schedule An Appointment Topics Contact Us Find A Doctor Find A Class**

Back





Next









Contact USCIS



USCIS.gov An official website of the <u>U.S. Department of Homeland Security</u>

Site Map

<u>Accessibility</u>

DHS Components

Budget and Performance

About USCIS

No FEAR Act Data <u>Privacy and Legal Disclaimers</u> Office of the Inspector General The White House



My Account ▼

Resources ▼

Sign Out

N-600K, Application for Citizenship and Issuance of Certificate Under Section 322

Getting Started \ About Child V **Child's Family** ^ U.S. citizen parent Parent's contact information Parent's citizenship Parent't other information Physical presence U.S. citizen legal guardian Legal guardian's contact information Legal guardian's citizenship Legal guardian's other information

Child's Interview

Additional Information

Review and Submit

V

V

V

Evidence

Complete this part only if you are a legal guardian filing this application on behalf of a deceased U.S. citizen parent.	
--	--

How can we contact the U.S. citizen legal guardian?

Provide a 10-digit phone number Mobile telephone number They do not have a mobile telephone number. Provide a 10-digit phone number Email address They do not have an email address.	
Mobile telephone number They do not have a mobile telephone number. Provide a 10-digit phone number Email address	
They do not have a mobile telephone number. Provide a 10-digit phone number Email address	
Provide a 10-digit phone number Email address	
Email address	
They do not have an email address.	
Example: user@domain.com	
Work telephone number	
They do not have a work telephone number.	
Provide a 10-digit phone number.	
Evening telephone number	
Back Next	

Return to top

Topics Contact Us Citizenship Schedule An Appointment Find A Doctor Find A Class





Contact USCIS



USCIS.gov

An official website of the <u>U.S. Department of Homeland Security</u>

<u>Freedom of Information Act</u>

About USCIS

Accessibility

Accessibility No FEAR Act Data

Budget and Performance Privacy and Legal Disclaimers

Office of the Inspector General

The White House

<u>USA.gov</u>

<u>DHS Components</u> <u>Site Map</u>

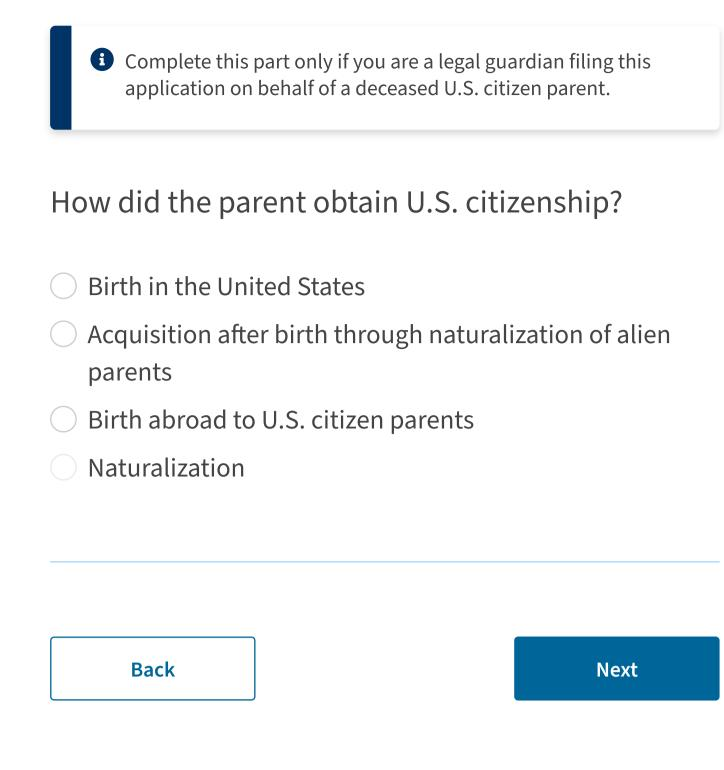


My Account ▼

Resources •

Sign Out





Return to top

Topics Contact Us Citizenship Schedule An Appointment Find A Doctor Find A Class





Contact USCIS



About USCIS

Accessibility

Budget and Performance

DHS Components

<u>Freedom of Information Act</u> <u>No FEAR Act Data</u>

<u>Privacy and Legal Disclaimers</u>

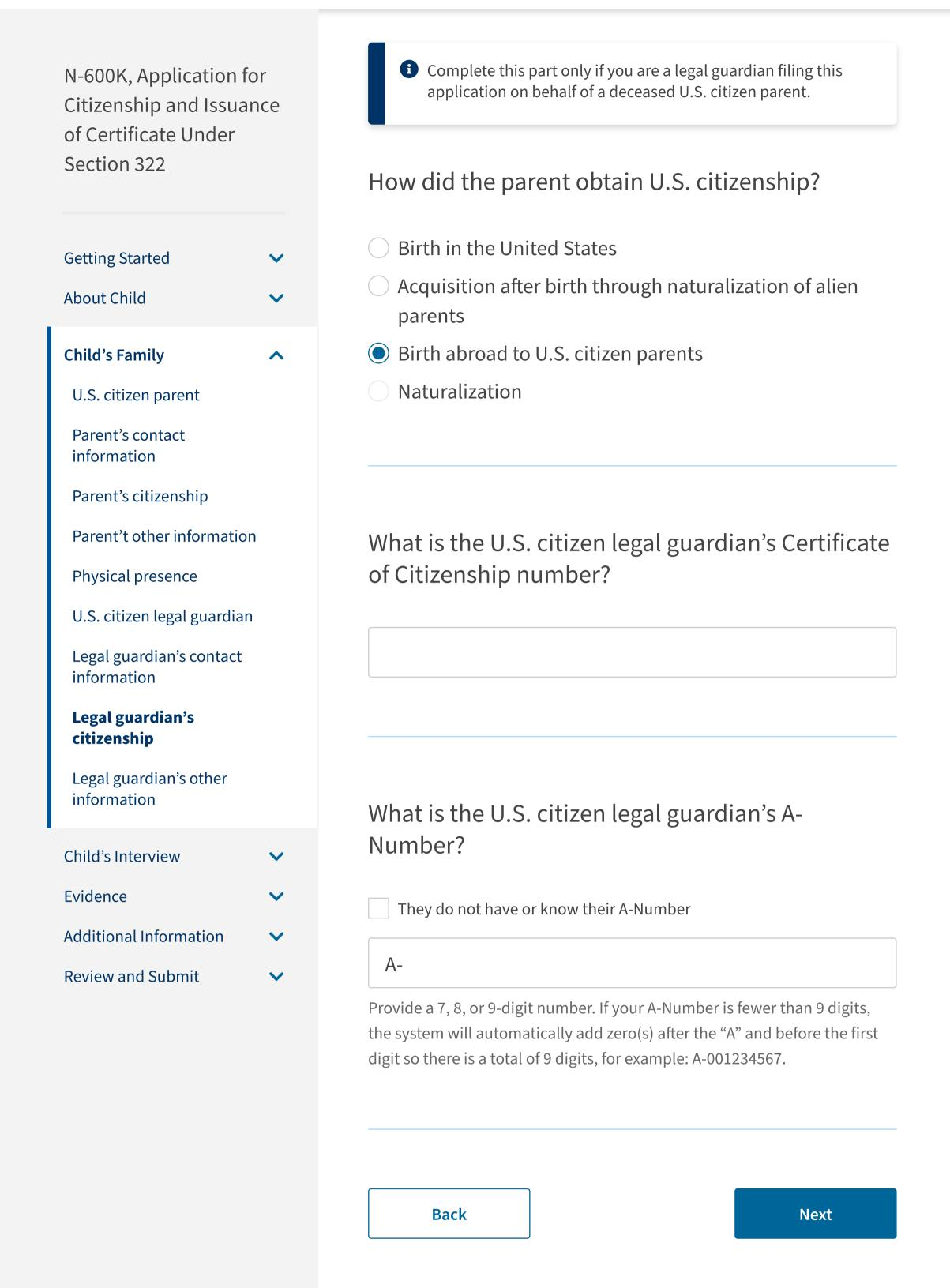
Office of the Inspector General

The White House
USA.gov

<u>Site Map</u>








Topics Contact Us Citizenship Schedule An Appointment Find A Doctor Find A Class





Contact USCIS



About USCIS

Accessibility

Budget and Performance

DHS Components

<u>Freedom of Information Act</u>

<u>No FEAR Act Data</u>

Privacy and Legal Disclaimers

Office of the Inspector General

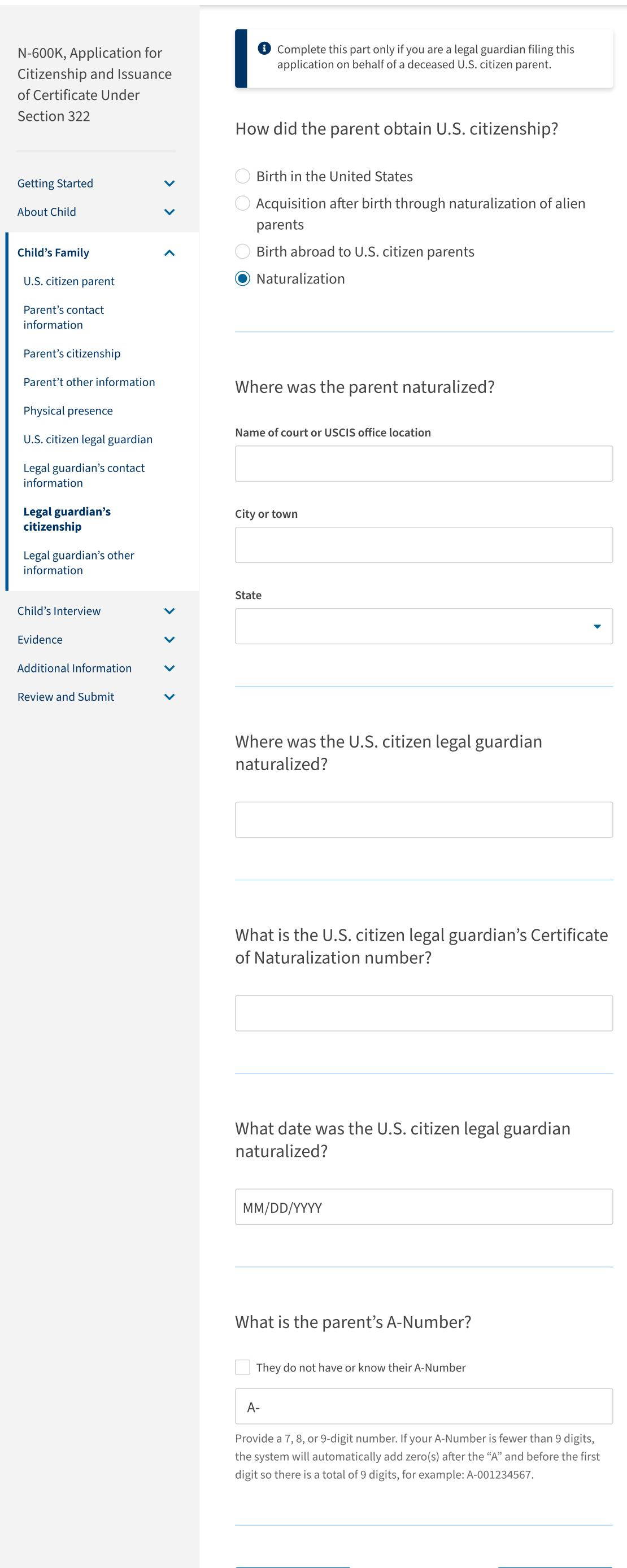
<u>The White House</u>

<u>USA.gov</u>

<u>Site Map</u>







Topics Citizenship **Schedule An Appointment Find A Class Contact Us Find A Doctor**

Back





Next











USCIS.gov An official website of the <u>U.S. Department of Homeland Security</u>

Site Map

About USCIS <u>Accessibility</u>

DHS Components

Budget and Performance

<u>Freedom of Information Act</u> No FEAR Act Data <u>Privacy and Legal Disclaimers</u> Office of the Inspector General The White House <u>USA.gov</u>





Getting Started

About Child

Child's Family

U.S. citizen parent

Parent's contact information

Parent's citizenship

Parent't other information

Physical presence

U.S. citizen legal guardian

Legal guardian's contact



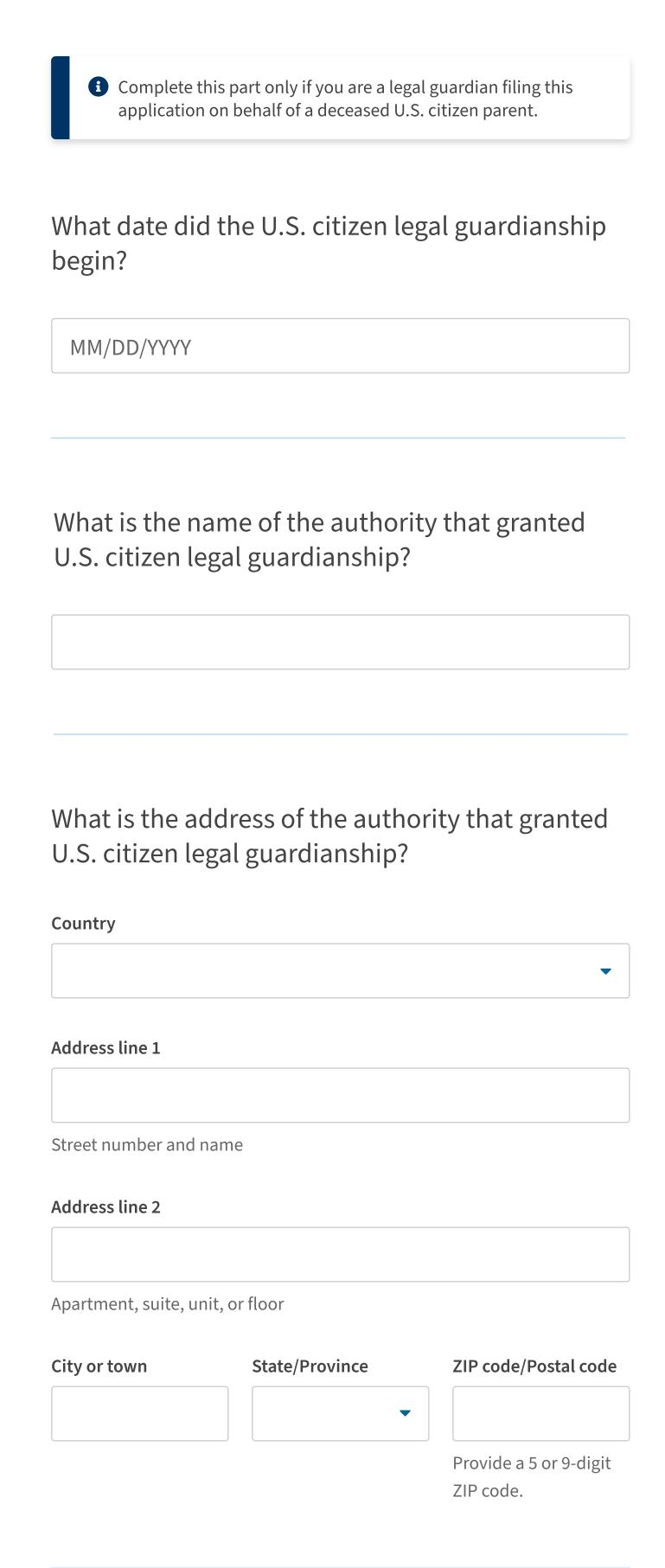
information

citizenship

information

Legal guardian's

Legal guardian's other



Return to top

Topics Contact Us Citizenship Schedule An Appointment Find A Doctor Find A Class

Back





Next

Contact USCIS



USCIS.gov
An official website of the <u>U.S. Department of Homeland Security</u>

Site Map

About USCIS
Accessibility

DHS Components

<u>Budget and Performance</u>

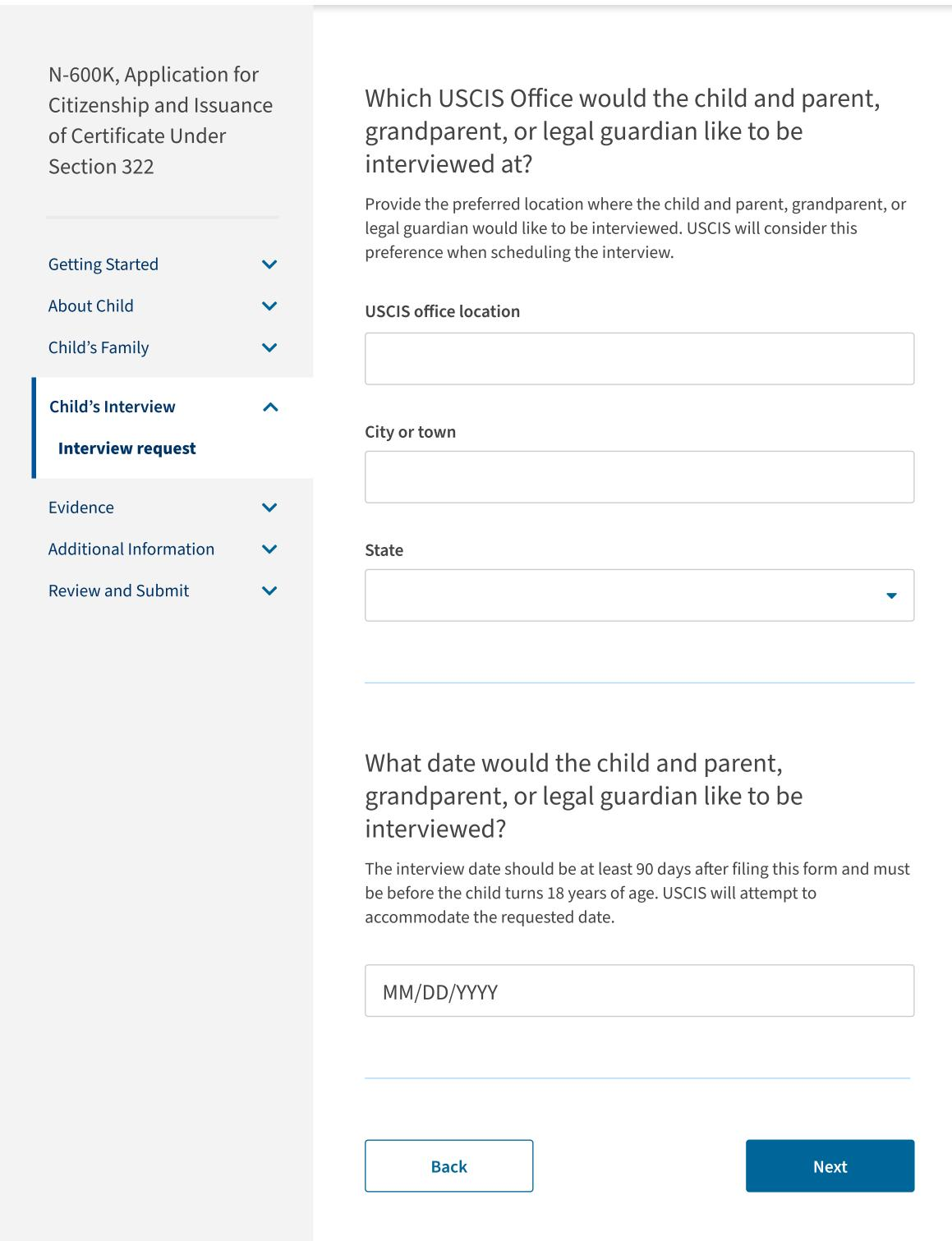
Freedom of Information Act
No FEAR Act Data

Office of the Inspector General

The White House








Return to top

Topics Contact Us Citizenship Schedule An Appointment Find A Doctor Find A Class





Contact USCIS



USCIS.gov

An official website of the <u>U.S. Department of Homeland Security</u>

About USCIS

<u>Accessibility</u>

Budget and Performance

DHS Components

Freedom of Information Act

No FEAR Act Data

<u>Privacy and Legal Disclaimers</u>

The White House

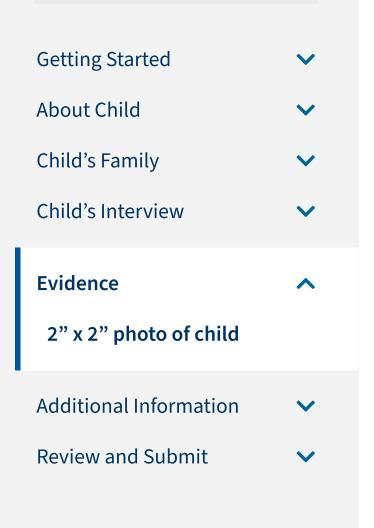
USA.gov

Office of the Inspector General

Site Map







2" x 2" Photo of Child

Upload two copies of a recent color photograph of the child taken recently. The photograph must measure 2 inches by 2 inches, with the child's face measuring 1 inch to 1 3/8 inch from their chin to the top of their head. The child's eyes should be between 1 1/8 inch and 1 3/8 inch from the bottom of the photo.

Make sure the whole face is visible, the child is facing the camera directly, and the background is white or off-white. The child's head must be bare, unless contrary to the child's religious beliefs.

If you need help understanding the photo requirements or want to resize, rotate, or crop your photo, you can use the Department of State's photo composition tools.

File requirements

- Clear and readable
- Accepted file formats: JPG, JPEG, PDF, TIF or TIFF
- No encrypted or password-protected files
- If your documents are in a foreign language, upload a full English translation and the translator's certification with each original document.
- Upload no more than five documents at a time
- Accepted file name characters: English letters, numbers, spaces, periods, hyphens, underscores, and parentheses
- Maximum size: 12MB per file

Choose or drop files here to upload Back Next

Return to top

Topics Citizenship **Schedule An Appointment Contact Us Find A Doctor** Find A Class















USCIS.gov

An official website of the U.S. Department of Homeland Security

Site Map

About USCIS Accessibility

Budget and Performance

DHS Components

Freedom of Information Act

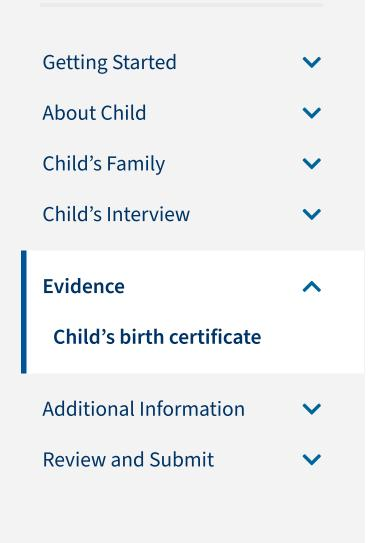
No FEAR Act Data

Privacy and Legal Disclaimers

Office of the Inspector General The White House







Child's Birth Certificate

Upload a copy or image of the child's birth certificate or record that was issued and certified by a civil authority in their country of birth.

File requirements

- Clear and readable
- Accepted file formats: JPG, JPEG, PDF, TIF or TIFF
- No encrypted or password-protected files
- If your documents are in a foreign language, upload a full English translation and the translator's certification with each original document.
- Upload no more than five documents at a time
- Accepted file name characters: English letters, numbers, spaces, periods, hyphens, underscores, and parentheses
- Maximum size: 12MB per file

Back

Choose or drop files here to upload

Return to top

Citizenship **Schedule An Appointment Find A Class Topics Contact Us Find A Doctor**





Next













USCIS.gov

An official website of the <u>U.S. Department of Homeland Security</u>

About USCIS

<u>Accessibility</u> No FEAR Act Data **Budget and Performance**

Privacy and Legal Disclaimers

Freedom of Information Act

Office of the Inspector General

The White House

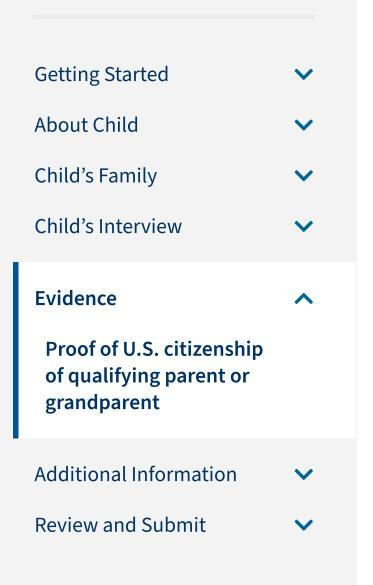
<u>USA.gov</u>



DHS Components

Site Map





Proof of U.S. Citizenship of Qualifying Parent or Grandparent

Upload a copy or image of the U.S. citizen parent's proof of U.S. citizenship. Upload documents for the U.S. citizen grandparent if the parent does not meet the requirement. Examples include:

- A U.S. birth certificate;
- Form N-550, Certificate of Naturalization;
- Form H-560, Certificate of Citizenship;
- Form FS-240, Consular Report of Birth Abroad of United States Citizen;
- A valid unexpired U.S. passport.

File requirements

- Clear and readable
- Accepted file formats: JPG, JPEG, PDF, TIF or TIFF
- No encrypted or password-protected files
- If your documents are in a foreign language, upload a full English translation and the translator's certification with each original document.
- Upload no more than five documents at a time
- Accepted file name characters: English letters, numbers, spaces, periods, hyphens, underscores, and parentheses
- Maximum size: 12MB per file

Choose or drop files here to upload Back Next

Return to top

Citizenship **Topics Schedule An Appointment Contact Us Find A Doctor** Find A Class













Contact USCIS



USCIS.gov

An official website of the <u>U.S. Department of Homeland Security</u>

No FEAR Act Data

Site Map

About USCIS

DHS Components

Budget and Performance

<u>Accessibility</u>

Privacy and Legal Disclaimers

Freedom of Information Act

Office of the Inspector General

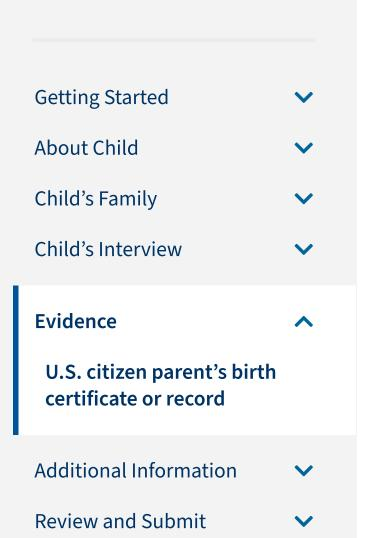
The White House



Resources <

Sign Out





U.S. Citizen Parent's Birth Certificate or Record

Upload a copy or image of the U.S. citizen parent's birth certificate or record that was issued and certified by a civil authority in their country of birth.

File requirements

- Clear and readable
- Accepted file formats: JPG, JPEG, PDF, TIF or TIFF
- No encrypted or password-protected files
- If your documents are in a foreign language, upload a full English translation and the translator's certification with each original document.
- Upload no more than five documents at a time
- Accepted file name characters: English letters, numbers, spaces, periods, hyphens, underscores, and parentheses
- Maximum size: 12MB per file

Choose or drop files here to upload

Back

Next

Return to top

Schedule An Appointment Citizenship **Find A Class Topics Contact Us Find A Doctor**













Contact USCIS



USCIS.gov

An official website of the <u>U.S. Department of Homeland Security</u>

Site Map

About USCIS

<u>Accessibility</u>

Budget and Performance

DHS Components

Freedom of Information Act

No FEAR Act Data

Privacy and Legal Disclaimers

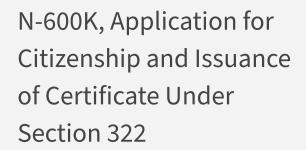
The White House <u>USA.gov</u>

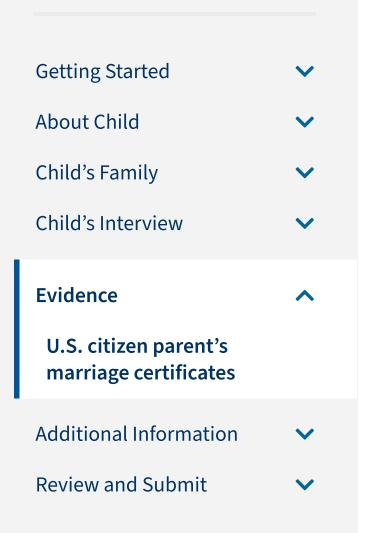
Office of the Inspector General



Resources <

Sign Out





U.S. citizen parent's marriage certificates

Upload a copy or image of your U.S. citizen parent's marriage certificate that was issued and certified by a civil authority in the state or country of marriage. If your U.S. citizen parent has been married more than once, upload a copy or image of all of their marriage certificates.

File requirements

- Clear and readable
- Accepted file formats: JPG, JPEG, PDF, TIF or TIFF
- No encrypted or password-protected files
- If your documents are in a foreign language, upload a full English translation and the translator's certification with each original document.
- Upload no more than five documents at a time
- Accepted file name characters: English letters, numbers, spaces, periods, hyphens, underscores, and parentheses
- Maximum size: 12MB per file

Choose or drop files here to upload Back Next

Return to top

Citizenship **Schedule An Appointment Find A Class Topics Contact Us Find A Doctor**



















USCIS.gov

An official website of the <u>U.S. Department of Homeland Security</u>

Site Map

About USCIS

<u>Accessibility</u>

Budget and Performance

DHS Components

No FEAR Act Data

Privacy and Legal Disclaimers

Freedom of Information Act

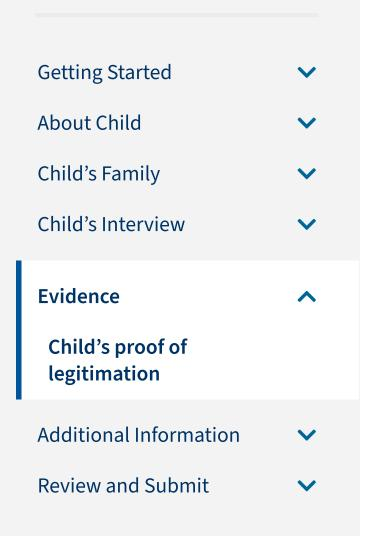
Office of the Inspector General The White House



Resources <

Sign Out





Child's Proof Of Legitimation

Upload a copy or image of legitimation documentation from the country or state in which the child was legitimated. Legitimation can also be established according to the laws of the child's father's residence or the child's residence. The child must have been in legal custody of the parents at the time of legitimation.

Find more information about legitimation here.

File requirements

- Clear and readable
- Accepted file formats: JPG, JPEG, PDF, TIF or TIFF
- No encrypted or password-protected files
- If your documents are in a foreign language, upload a full English translation and the translator's certification with each original document.
- Upload no more than five documents at a time
- Accepted file name characters: English letters, numbers, spaces, periods, hyphens, underscores, and parentheses
- Maximum size: 12MB per file

Choose or drop files here to upload

Return to top

Citizenship **Schedule An Appointment Topics Contact Us Find A Doctor** Find A Class

Back





Next











Contact USCIS



USCIS.gov

An official website of the <u>U.S. Department of Homeland Security</u>

About USCIS

<u>Accessibility</u>

Budget and Performance

DHS Components

Freedom of Information Act

No FEAR Act Data

Privacy and Legal Disclaimers

Site Map

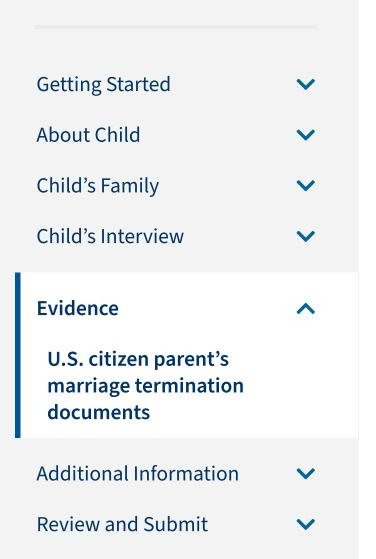
Office of the Inspector General

The White House









U.S. Citizen Parent's Marriage Termination **Documents**

Upload a copy or image of the certified divorce decree, death certificate, or annulment document that terminated your U.S. citizen parent's marriage. If your U.S. citizen parent has been married more than once, upload a copy or image of all of their marriage termination documents.

File requirements

- Clear and readable
- Accepted file formats: JPG, JPEG, PDF, TIF or TIFF
- No encrypted or password-protected files
- If your documents are in a foreign language, upload a full English translation and the translator's certification with each original document.
- Upload no more than five documents at a time
- Accepted file name characters: English letters, numbers, spaces, periods, hyphens, underscores, and parentheses
- Maximum size: 12MB per file

Choose or drop files here to upload Back Next

Return to top

Citizenship **Schedule An Appointment Find A Class Topics Contact Us Find A Doctor**









Resources <

Sign Out









USCIS.gov

An official website of the <u>U.S. Department of Homeland Security</u>

About USCIS <u>Accessibility</u>

No FEAR Act Data **Budget and Performance**

Privacy and Legal Disclaimers

Freedom of Information Act

The White House

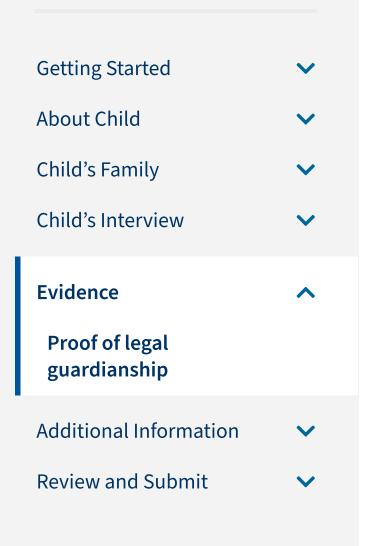
Office of the Inspector General



Resources <

Sign Out





Proof Of Legal Guardianship

Upload a copy or image of certified evidence of legal guardianship issued by the legal authority of the guardian's residence or domicile.

File requirements

- Clear and readable
- Accepted file formats: JPG, JPEG, PDF, TIF or TIFF
- No encrypted or password-protected files
- If your documents are in a foreign language, upload a full English translation and the translator's certification with each original document.
- Upload no more than five documents at a time
- Accepted file name characters: English letters, numbers, spaces, periods, hyphens, underscores, and parentheses
- Maximum size: 12MB per file

Back

Choose or drop files here to upload

Return to top

Citizenship **Schedule An Appointment Find A Class Topics Contact Us Find A Doctor**







Next











USCIS.gov

An official website of the <u>U.S. Department of Homeland Security</u>

Site Map

About USCIS

<u>Accessibility</u> **Budget and Performance**

DHS Components

Freedom of Information Act

No FEAR Act Data

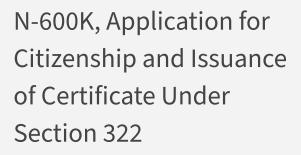
Privacy and Legal Disclaimers

Office of the Inspector General The White House



Resources <

Sign Out



Getting Started About Child Child's Family Child's Interview **Evidence** ^ U.S. citizen parent's proof of legal and physical custody **Additional Information** V

V

Review and Submit

U.S. Citizen Parent's Proof Of Legal And Physical Custody

Upload a copy or image of any document showing that the qualifying U.S. citizen parent has legal and physical custody of the child.

File requirements

- Clear and readable
- Accepted file formats: JPG, JPEG, PDF, TIF or TIFF
- No encrypted or password-protected files
- If your documents are in a foreign language, upload a full English translation and the translator's certification with each original document.
- Upload no more than five documents at a time
- Accepted file name characters: English letters, numbers, spaces, periods, hyphens, underscores, and parentheses
- Maximum size: 12MB per file

Choose or drop files here to upload

Back

Next

Return to top

Citizenship **Schedule An Appointment Find A Class Topics Contact Us Find A Doctor**

















USCIS.gov

An official website of the <u>U.S. Department of Homeland Security</u>

About USCIS

<u>Accessibility</u>

Budget and Performance

DHS Components

Freedom of Information Act

No FEAR Act Data

Privacy and Legal Disclaimers

The White House

Office of the Inspector General

<u>USA.gov</u>



Site Map



Getting Started V **About Child** Child's Family V Child's Interview V **Evidence** ^ Child's proof of lawful admission and maintenance of lawful status

Additional Information

Review and Submit

V

V

Child's Proof Of Lawful Admission And Maintenance Of Lawful Status

Form I-94, Arrival-Departure Record, is required, if available, at the time of interview for all children seeking citizenship under INA section 322, except for eligible children of members of the U.S. Armed Forces.

If U.S. Customs and Border Protection (CBP) or USCIS issued Form I-94, Arrival-Departure Record to the child, provide Form I-94 number and the date that the child's authorized period of stay expires or expired (as shown on Form I-94). The Form I-94 number also is known as the Departure Number on some versions of Form I-94. If the child does not have an I-94 number, one of the following scenarios may apply:

- If CBP or USCIS issued Form I-94 to the child, but it is now lost or destroyed, he or she may apply for a replacement by filing Form I-102, Application for Replacement/Initial Nonimmigrant Arrival-Departure Document.
- If CBP or USCIS did not issue Form I-94 to the child and he or she believes that Form I-94 should have been issued, the person filing this form may contact the agency that should have issued it to attempt to resolve the matter.
- If CBP did not issue Form I-94 to the child because it captured arrival information electronically, type or print "N/A" in the fields that request an I-94 Arrival-Departure Record Number. In this instance, it is important for the child to provide a passport or travel document number where it is requested on the application. (See below.)

Note: If the child was admitted to the United States by CBP at an airport or seaport after April 30, 2013, he or she may have been issued an electronic Form I-94 by CBP, instead of a paper Form I-94. You may visit the CPB website at www.cbp.gov/i94 to obtain a paper version of an electronic Form I-94. CBP does not charge a fee for this service. Some travelers admitted to the United States at a land border, airport, or seaport, after April 30, 2013 with a passport or travel document, who were issued a paper Form I-94 by CBP, may also be able to obtain a replacement Form I-94 from the CBP website without charge. If you cannot obtain your Form I-94 from the CBP website, you may obtain it by filing Form I-102, Application for Replacement/Initial Nonimmigrant Arrival-Departure Record, with USCIS. USCIS **does** charge a fee for this service. For specific information about fees applicable to this form, see Form G-1055.

File requirements

- Clear and readable
- Accepted file formats: JPG, JPEG, PDF, TIF or TIFF
- No encrypted or password-protected files
- If your documents are in a foreign language, upload a full English translation and the translator's certification with each original document.
- Upload no more than five documents at a time
- Accepted file name characters: English letters, numbers, spaces, periods, hyphens, underscores, and parentheses
- Maximum size: 12MB per file

Choose or drop files here to upload Back Next

Return to top

Citizenship **Schedule An Appointment** Find A Class **Topics Contact Us** Find A Doctor



USCIS.gov



Contact USCIS



An official website of the U.S. Department of Homeland Security

About USCIS

Accessibility

Budget and Performance

DHS Components

No FEAR Act Data **Privacy and Legal Disclaimers** Site Map

Freedom of Information Act

Office of the Inspector General The White House <u>USA.gov</u>



Getting Started About Child Child's Family Child's Interview Evidence Child's passport and travel document numbers

V

V

Additional Information

Review and Submit

Child's Passport and Travel Document Numbers

If the child used a passport or travel document to travel to the United States, provide a copy of the passport or travel document, even if the passport or travel document is currently expired.

File requirements

- Clear and readable
- Accepted file formats: JPG, JPEG, PDF, TIF or TIFF
- No encrypted or password-protected files
- If your documents are in a foreign language, upload a full English translation and the translator's certification with each original document.
- Upload no more than five documents at a time
- Accepted file name characters: English letters, numbers, spaces, periods, hyphens, underscores, and parentheses
- Maximum size: 12MB per file

Choose or drop files here to upload

Back

Return to top

Topics Contact Us Citizenship Schedule An Appointment Find A Doctor Find A Class

















USCIS.gov

An official website of the <u>U.S. Department of Homeland Security</u>

Site Map

About USCIS

Accessibility

<u>y</u> <u>No FEAR Act Data</u>

<u>Privacy and Legal Disclaimers</u>

Freedom of Information Act

Office of the Inspector General

The White House

<u>USA.gov</u>



Budget and Performance



Getting Started About Child Child's Family Child's Interview **Evidence** ^

Proof of required residence or physical presence in the United **States of qualifying** parent or grandparent

Additional Information

Review and Submit V

Proof of required residence or physical presence in the United States of qualifying parent or grandparent

Upload a copy or image of any document that proves the U.S. citizen parent's residence or physical presence in the United States. This pertains to grandparents if the parent does not meet the requirement. This proof may include, but is not limited to the following:

- School, employment, or military records;
- Deeds, mortgages, or leases showing residence;
- U.S. Social Security quarterly reports;
- Attestations by churches, unions, or other organizations; or
- Affidavits of third parties having knowledge of the parent's (or grandparent's) residence and physical presence.

File requirements

- Clear and readable
- Accepted file formats: JPG, JPEG, PDF, TIF or TIFF
- No encrypted or password-protected files
- If your documents are in a foreign language, upload a full English translation and the translator's certification with each original document.
- Upload no more than five documents at a time
- Accepted file name characters: English letters, numbers, spaces, periods, hyphens, underscores, and parentheses
- Maximum size: 12MB per file

Choose or drop files here to upload

Return to top

Topics Citizenship **Schedule An Appointment Contact Us Find A Doctor** Find A Class

Back





Next









Contact USCIS



USCIS.gov

An official website of the U.S. Department of Homeland Security

About USCIS

<u>Accessibility</u>

Budget and Performance

DHS Components

Freedom of Information Act

No FEAR Act Data

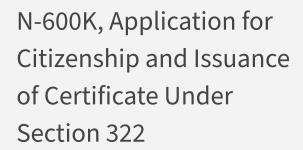
Privacy and Legal Disclaimers

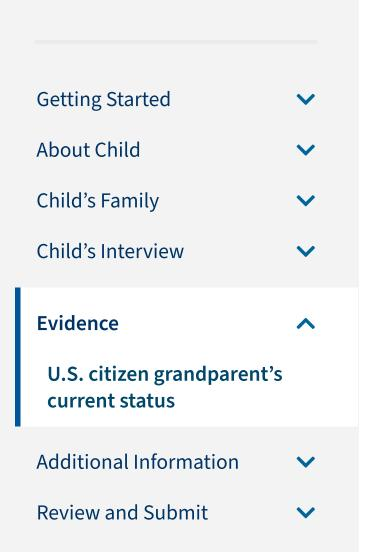
Site Map

Office of the Inspector General

The White House







U.S. Citizen Grandparent's Current Status

Upload a copy or image of any document that proves that the grandparent is a U.S. citizen, or was one at the time of the U.S. citizen parent's death.

Note: If a legal guardian is filing this application, upload a copy or image of any document that proves that the grandparent was a U.S. citizen and was still alive at the time of the U.S. citizen parent's death if the U.S. citizen parent has died and the grandparent's physical presence is relied upon. Evidence must also be submitted to prove that the U.S. citizen parent died within the preceding five years.

File requirements

- Clear and readable
- Accepted file formats: JPG, JPEG, PDF, TIF or TIFF
- No encrypted or password-protected files
- If your documents are in a foreign language, upload a full English translation and the translator's certification with each original document.
- Upload no more than five documents at a time
- Accepted file name characters: English letters, numbers, spaces, periods, hyphens, underscores, and parentheses
- Maximum size: 12MB per file

Choose or drop files here to upload Back Next

Return to top

Topics Citizenship **Schedule An Appointment Contact Us Find A Doctor** Find A Class













Contact USCIS



USCIS.gov

An official website of the <u>U.S. Department of Homeland Security</u>

About USCIS

<u>Accessibility</u>

Budget and Performance

DHS Components

Freedom of Information Act

No FEAR Act Data

Site Map

Privacy and Legal Disclaimers

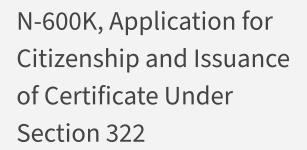
The White House

Office of the Inspector General



Resources <

Sign Out



Getting Started About Child Child's Family Child's Interview **Evidence** ^ Child's notice of approval and supporting documentation **Additional Information Review and Submit** V

Child's notice of approval and supporting documentation

Provide the following documentation if you have it:

- Form I-600, Petition to Classify Orphan as an Immediate Relative; or
- Form I-800, Petition to Classify Convention Adoptee as an Immediate Relative.

Note: All adopted children seeking naturalization under INA 322 must have had either Form I-600 or Form I-800 approved or have complied with the two years of legal custody and joint residence requirement of INA section 101(b)(1)(E).

File requirements

- Clear and readable
- Accepted file formats: JPG, JPEG, PDF, TIF or TIFF
- No encrypted or password-protected files
- If your documents are in a foreign language, upload a full English translation and the translator's certification with each original document.
- Upload no more than five documents at a time
- Accepted file name characters: English letters, numbers, spaces, periods, hyphens, underscores, and parentheses
- Maximum size: 12MB per file

Choose or drop files here to upload Next Back

Return to top

Topics Citizenship **Schedule An Appointment Contact Us Find A Doctor** Find A Class

















USCIS.gov

An official website of the <u>U.S. Department of Homeland Security</u>

About USCIS

<u>Accessibility</u>

Budget and Performance

DHS Components

Freedom of Information Act No FEAR Act Data

The White House

Office of the Inspector General

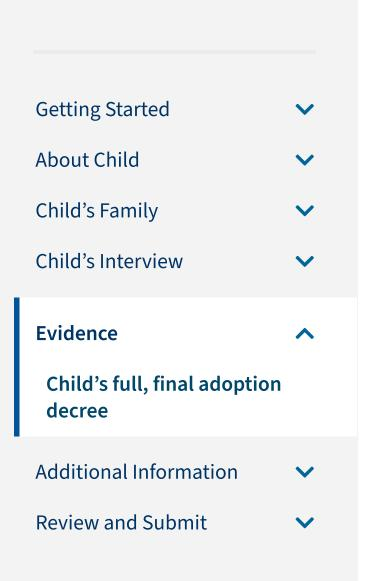
Privacy and Legal Disclaimers

<u>USA.gov</u>



Site Map





Child's full, final adoption decree

Upload a copy or image of your full, final adoption decree.

File requirements

- Clear and readable
- Accepted file formats: JPG, JPEG, PDF, TIF or TIFF
- No encrypted or password-protected files
- If your documents are in a foreign language, upload a full English translation and the translator's certification with each original document.
- Upload no more than five documents at a time
- Accepted file name characters: English letters, numbers, spaces, periods, hyphens, underscores, and parentheses
- Maximum size: 12MB per file

Back

Choose or drop files here to upload

Return to top

Citizenship **Schedule An Appointment Find A Class Topics Contact Us Find A Doctor**





Next









Contact USCIS



USCIS.gov

An official website of the <u>U.S. Department of Homeland Security</u>

Site Map

About USCIS <u>Accessibility</u>

Budget and Performance

DHS Components

Freedom of Information Act

No FEAR Act Data

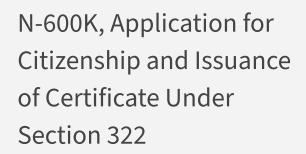
Privacy and Legal Disclaimers

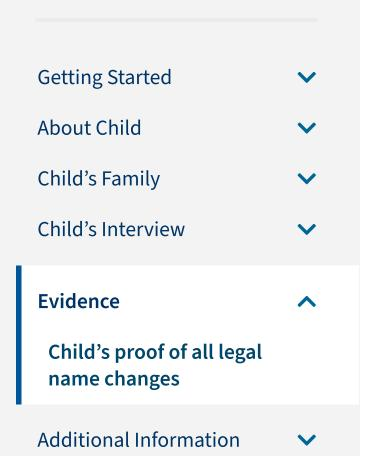
Office of the Inspector General The White House <u>USA.gov</u>



Resources <

Sign Out





Review and Submit

Child's Proof Of All Legal Name Changes

Upload a readable image of the legal document that formally changed the child's name. This can be one of the following:

- Marriage certificate
- Divorce decree
- Adoption decree
- Court document

File requirements

- Clear and readable
- Accepted file formats: JPG, JPEG, PDF, TIF or TIFF
- No encrypted or password-protected files
- If your documents are in a foreign language, upload a full English translation and the translator's certification with each original document.
- Upload no more than five documents at a time
- Accepted file name characters: English letters, numbers, spaces, periods, hyphens, underscores, and parentheses
- Maximum size: 12MB per file

Choose or drop files here to upload Back Next

Return to top

Citizenship **Schedule An Appointment Find A Class Topics Contact Us Find A Doctor**













Contact USCIS



USCIS.gov

An official website of the <u>U.S. Department of Homeland Security</u>

About USCIS

<u>Accessibility</u>

Budget and Performance

DHS Components

Freedom of Information Act

No FEAR Act Data

Site Map

Privacy and Legal Disclaimers


The White House

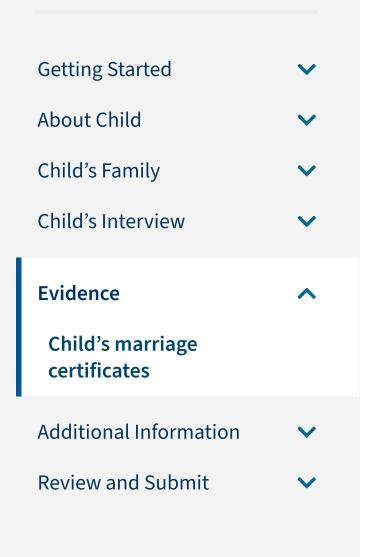
Office of the Inspector General



Resources <

Sign Out





Child's Marriage Certificates

Upload a copy or image of the child's marriage certificate that was issued and certified by a civil authority in the state or country of marriage. If they have been married more than once, upload a copy or image of all of their marriage certificates.

File requirements

- Clear and readable
- Accepted file formats: JPG, JPEG, PDF, TIF or TIFF
- No encrypted or password-protected files
- If your documents are in a foreign language, upload a full English translation and the translator's certification with each original document.
- Upload no more than five documents at a time
- Accepted file name characters: English letters, numbers, spaces, periods, hyphens, underscores, and parentheses
- Maximum size: 12MB per file

Choose or drop files here to upload Back Next

Return to top

Citizenship **Schedule An Appointment Find A Class Topics Contact Us Find A Doctor**

















USCIS.gov

An official website of the <u>U.S. Department of Homeland Security</u>

Site Map

About USCIS

<u>Accessibility</u>

Budget and Performance

DHS Components

Freedom of Information Act

No FEAR Act Data

Privacy and Legal Disclaimers

<u>USA.gov</u>

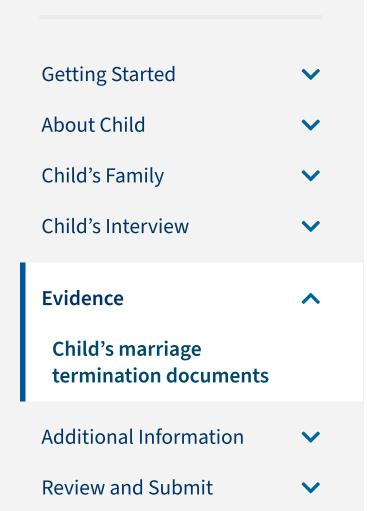
Office of the Inspector General The White House



Resources <

Sign Out





Child's Marriage Termination Documents

Upload a copy or image of the certified divorce decree, death certificate, or annulment document that terminated the child's marriage. If they have been married more than once, upload a copy or image of all of their marriage termination documents.

File requirements

- Clear and readable
- Accepted file formats: JPG, JPEG, PDF, TIF or TIFF
- No encrypted or password-protected files
- If your documents are in a foreign language, upload a full English translation and the translator's certification with each original document.
- Upload no more than five documents at a time
- Accepted file name characters: English letters, numbers, spaces, periods, hyphens, underscores, and parentheses
- Maximum size: 12MB per file

Choose or drop files here to upload Back Next

Return to top

Citizenship **Schedule An Appointment Find A Class Topics Contact Us Find A Doctor**

















USCIS.gov

An official website of the <u>U.S. Department of Homeland Security</u>

About USCIS

<u>Accessibility</u>

DHS Components

Budget and Performance

No FEAR Act Data

Freedom of Information Act

Privacy and Legal Disclaimers

The White House

Office of the Inspector General

<u>USA.gov</u>



Site Map

Resources •

Sign Out

N-600K, Application for Citizenship and Issuance of Certificate Under Section 322

Getting Started

About Child

Child's Family

Child's Interview

Evidence ^
Secondary evidence

V

Additional Information

Review and Submit

Secondary Evidence

If a required document is unavailable, you must provide a typed or printed explanation of the reasons why required documents are unavailable and submit secondary evidence to establish eligibility. Secondary evidence must overcome the unavailability of the required documents. USCIS may request an original typed or printed statement from the appropriate government or other legal authority to support your claim that the documents are available.

The following are examples of secondary evidence that may be submitted to establish eligibility:

Baptismal certificate	~
School record	~
Census records	~
Affidavits	~

File requirements

- Clear and readable
- Accepted file formats: JPG, JPEG, PDF, TIF or TIFF
- No encrypted or password-protected files
- If your documents are in a foreign language, upload a full English translation and the translator's certification with each original document.
- Upload no more than five documents at a time
- Accepted file name characters: English letters, numbers, spaces, periods, hyphens, underscores, and parentheses
- Maximum size: 12MB per file


Choose or drop files here to upload

Back

Return to top

Topics Contact Us Citizenship Schedule An Appointment Find A Doctor Find A Class





Contact USCIS



USCIS.gov

An official website of the <u>U.S. Department of Homeland Security</u>

Site Map

About USCIS

Accessibility

Budget and Performance

DHS Components

Freedom of Information Act
No FEAR Act Data

Office of the Inspector General

<u>The White House</u>

<u>Privacy and Legal Disclaimers</u> <u>USA.gov</u>



My Account ▼ Resources ▼ | Sign Out

N-600K, Application for Citizenship and Issuance of Certificate Under Section 322

About Child
Child's Family
Child's Interview
Evidence

Additional Information
Additional Information
Review and Submit

Additional Information

If you need to provide any additional information for any of your answers to the questions in this form, enter it into the space below. You should include the questions that you are referencing.

If you do not need to provide any additional information, you may leave this section blank.

+ Add a response

Back

Next

Return to top

Topics Contact Us Citizenship Schedule An Appointment Find A Doctor Find A Class





Contact USCIS



USCIS.gov
An official website of the <u>U.S. Department of Homeland Security</u>

About USCIS <u>Freedom of Information Act</u>

Office of the Inspector General

<u>Accessibility</u>

No FEAR Act Data

The White House

Budget and Performance

DHS Components

Privacy and Legal Disclaimers

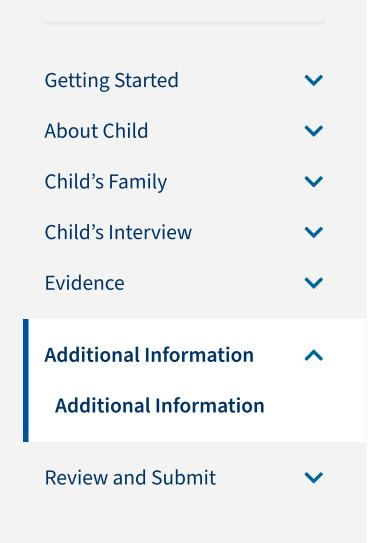
<u>USA.gov</u>

<u>Site Map</u>









Additional Information

If you need to provide any additional information for any of your answers to the questions in this form, enter it into the space below. You should include the questions that you are referencing.

If you do not need to provide any additional information, you may leave this section blank.

ection		
age		
		•
Question		
		▼
additional information	on	
		//
		0 / 50

Return to top

Topics Citizenship **Schedule An Appointment Find A Doctor Find A Class Contact Us**





Contact USCIS



USCIS.gov

An official website of the <u>U.S. Department of Homeland Security</u>

Site Map

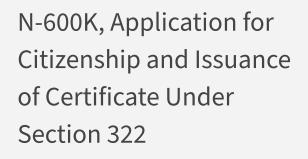
About USCIS <u>Accessibility</u> **Budget and Performance**

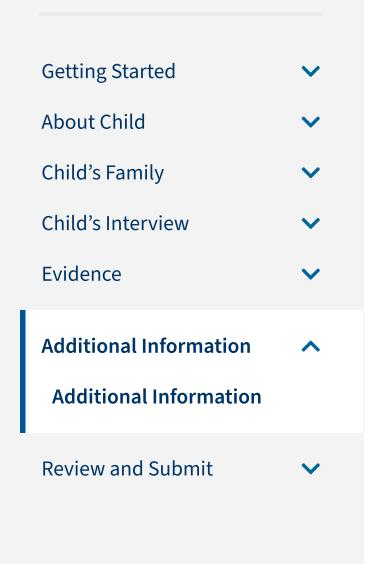
DHS Components

Freedom of Information Act No FEAR Act Data <u>Privacy and Legal Disclaimers</u> Office of the Inspector General The White House <u>USA.gov</u>







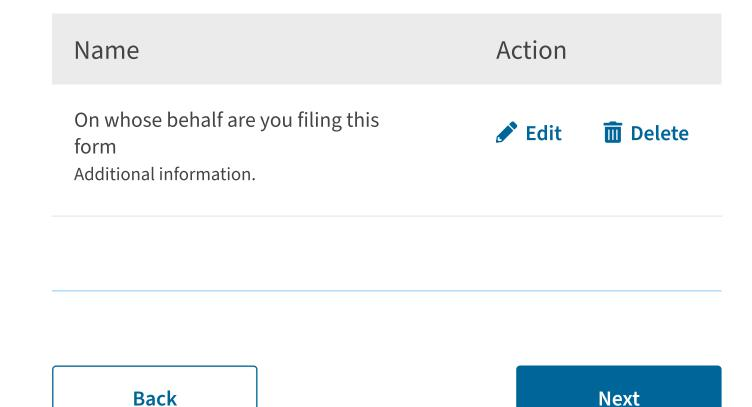


Additional Information

If you need to provide any additional information for any of your answers to the questions in this form, enter it into the space below. You should include the questions that you are referencing.

If you do not need to provide any additional information, you may leave this section blank.





Return to top

Topics Contact Us Citizenship Schedule An Appointment Find A Doctor Find A Class







Contact USCIS



<u>Accessibility</u>

USCIS.gov

Budget and Performance

An official website of the <u>U.S. Department of Homeland Security</u>

About USCIS Freedom of Information Act

No FEAR Act Data

<u>The</u>

<u>USA.gov</u>

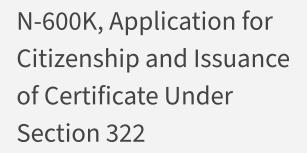
<u>DHS Components</u> <u>Site Map</u>

<u>Privacy and Legal Disclaimers</u>

Office of the Inspector General
The White House



National Terrorism Advisory



Getting Started

About Child 🗸

Child's Family

Child's Interview

Evidence

Additional Information

Review and Submit

Review your application

Your application summary

Applicant's certification

and signature

Check your application before you submit

Please review your application and check it for accuracy and completeness before you submit it.

We encourage you to provide as many responses as you can throughout the application. Missing or incomplete information may slow down the review process after you submit your application.

You can return to this page to review your application as many times as you want before you submit it.

Your fee

Your form filing fee is: \$[XXX]

Refund policy: USCIS does not refund fees, regardless of any action we take on your application, petition or request, or how long USCIS takes to reach a decision. By continuing this transaction, you acknowledge that you must submit fees in the exact amount and that you are paying the fees for a government service.

Alerts and warning

A green alert means you have completed all required fields and responses.

✓ We found no alerts or warnings in your declaration.

Back

Next

Return to top

Topics Contact Us Citizenship Schedule An Appointment Find A Doctor Find A Class





Contact USCIS

National Terrorism Advisory



USCIS.gov

An official website of the <u>U.S. Department of Homeland Security</u>

About USCIS

Accessibility No FEAR Act Data

The White House

Office of the Inspector General

<u>USA.gov</u>



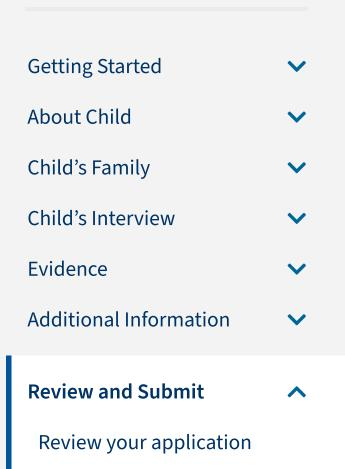
Budget and Performance

DHS Components

<u>Privacy and Legal Disclaimers</u> <u>Site Map</u>

Freedom of Information Act





Your application

Applicant's certification

summary

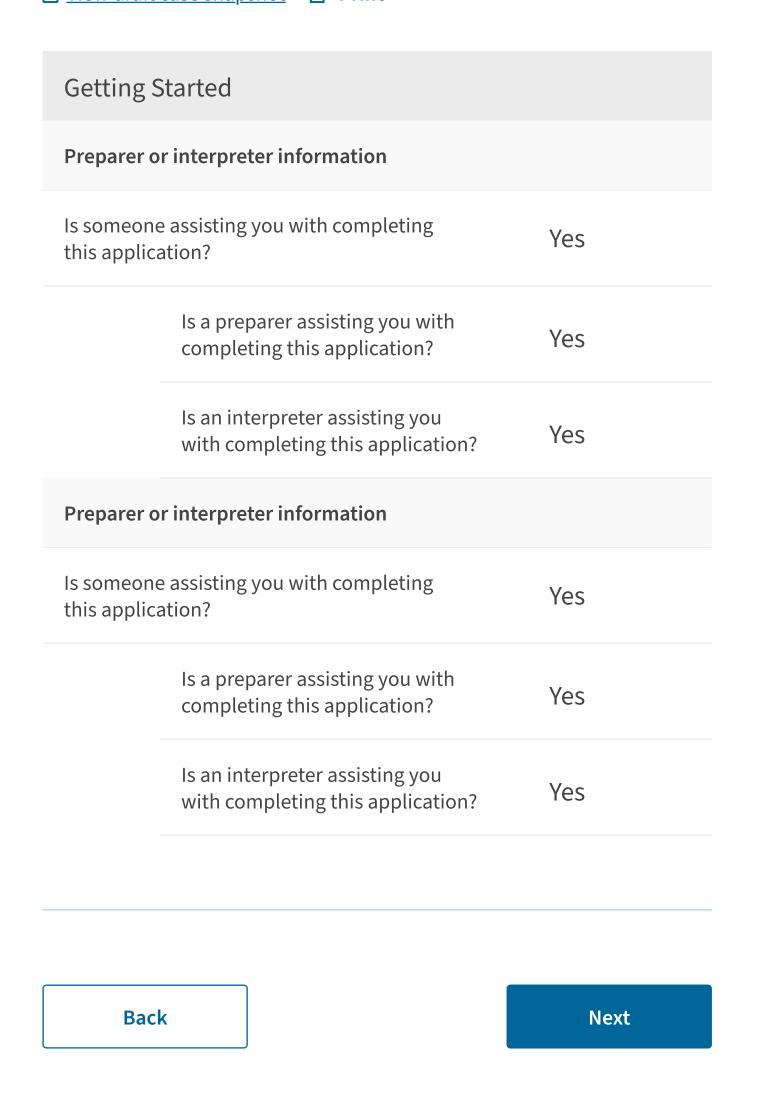
and signature

Review the N-600K form information

Here is a summary of all the information you provided in your application.

Make sure you have provided responses for everything that applies to you before you submit your application. You can edit your responses by going to each application section using the site navigation.


We also prepared a draft case snapshot with your responses, which you can download below.



Return to top

Citizenship **Find A Class Topics Schedule An Appointment Contact Us Find A Doctor**





Contact USCIS



USCIS.gov

An official website of the **U.S. Department of Homeland Security**

<u>Site Map</u>

<u>Accessibility</u>

About USCIS

Budget and Performance

DHS Components

Freedom of Information Act No FEAR Act Data

Privacy and Legal Disclaimers

Office of the Inspector General The White House <u>USA.gov</u>





Getting Started

About Child

Child's Family

Child's Interview

Evidence

Review and Submit

Additional Information

Review your application

Your application summary

Preparer statement

Preparer signature

Interpreter certification

Interpreter signature

Your signature

Pay and submit

Preparer's certification and signature

Your preparer must read and agree to the certification below.



I certify, under penalty of perjury, that I prepared this application for the applicant at their request and with express consent and that all of the responses and information contained in and submitted with the application are complete, true, and correct and reflects only information provided by the applicant. The applicant reviewed the responses and information and informed me that they understand the responses and information in or submitted with the application.

As the applicant's preparer, you must sign on paper and provide your signature page to the applicant. Follow these steps:

<u>\$</u>

1. <u>Download the Preparer Signature page</u>

2. Print the Preparer Signature page

3. Read and sign the Preparer Signature page

4. Give the signed Preparer Signature page to the applicant

The applicant will need to scan and upload your completed signature page on the next screen.

Back

Next

Return to top

Topics Contact Us Citizenship Schedule An Appointment Find A Doctor Find A Class

















USCIS.gov

An official website of the <u>U.S. Department of Homeland Security</u>

Site Map

About USCIS

Accessibility

Budget and Performance

DHS Components

Freedom of Information Act
No FEAR Act Data

Privacy and Legal Disclaimers

Office of the Inspector General

The White House

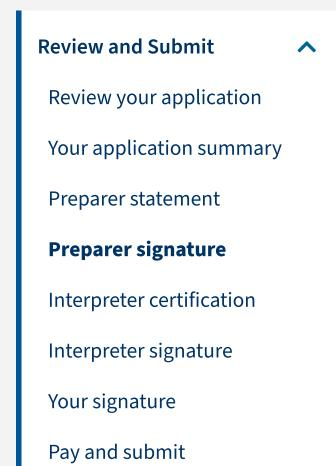


Resources <

Sign Out

N-600K, Application for Citizenship and Issuance of Certificate Under Section 322





Preparer's Signature Upload

Scan and upload your preparer's completed signature page below.

File requirements

- Clear and readable
- Accepted file formats: JPG, JPEG, PDF, TIF or TIFF
- No encrypted or password-protected files
- If your documents are in a foreign language, upload a full English translation and the translator's certification with each original document.
- Upload no more than five documents at a time
- Accepted file name characters: English letters, numbers, spaces, periods, hyphens, underscores, and parentheses
- Maximum size: 12MB per file

Choose or drop files here to upload

Back

Next

Return to top

Topics Contact Us Citizenship Schedule An Appointment Find A Doctor Find A Class

















USCIS.gov

An official website of the <u>U.S. Department of Homeland Security</u>

Site Map

Accessibility

DHS Components

Accessibility

Budget and Performance

<u>Freedom of Information Act</u>

<u>No FEAR Act Data</u>

<u>Privacy and Legal Disclaimers</u>

Office of the Inspector General

The White House





Getting Started

About Child

Child's Family

Child's Interview

Additional Information

^

Review and Submit

Review your application

Evidence

Your application summary

Preparer statement

Preparer signature

Interpreter certification

Interpreter signature

Your signature

Pay and submit

Interpreter's certification and signature

Your interpreter must read and agree to the certification below.



I certify, under penalty of perjury that: I am fluent in English and the language provided in the Getting Started section of this application, and I have interpreted every question on the application and Instructions and interpreted the applicant's answers to the questions in that language, and the applicant informed me that they understood every instruction, question, and answer on the application.

As the applicant's interpreter, you must sign on paper and provide your signature page to the applicant. Follow these steps:

选

1. <u>Download the Interpreter Signature page</u>

2. Print the Interpreter Signature page



3. Read and sign the Interpreter Signature page



4. Give the signed Interpreter Signature page to the applicant

The applicant will need to scan and upload your completed signature page on the next screen.

Back

Next

Return to top

Topics Contact Us Citizenship Schedule An Appointment Find A Doctor Find A Class





Contact USCIS



USCIS.gov

An official website of the <u>U.S. Department of Homeland Security</u>

Site Map

About USCIS

Accessibility

Budget and Performance

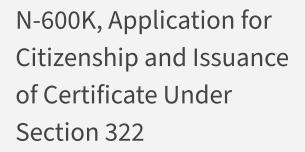
DHS Components

Freedom of Information ActNo FEAR Act DataPrivacy and Legal Disclaimers

Office of the Inspector General

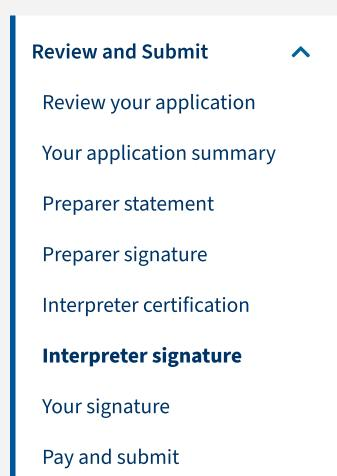
The White House





Getting Started About Child Child's Family Child's Interview Evidence

Additional Information



Interpreter's Signature Upload

Scan and upload your interpreter's completed signature page below.

File requirements

- Clear and readable
- Accepted file formats: JPG, JPEG, PDF, TIF or TIFF
- No encrypted or password-protected files
- If your documents are in a foreign language, upload a full English translation and the translator's certification with each original document.
- Upload no more than five documents at a time
- Accepted file name characters: English letters, numbers, spaces, periods, hyphens, underscores, and parentheses
- Maximum size: 12MB per file

Choose or drop files here to upload

Back

Next

Return to top

Topics Contact Us Citizenship Schedule An Appointment Find A Doctor Find A Class















USCIS.gov

An official website of the <u>U.S. Department of Homeland Security</u>

Site Map

<u>Accessibility</u>

DHS Components

About USCIS

Budget and Performance

<u>Freedom of Information Act</u>

<u>No FEAR Act Data</u>

<u>Privacy and Legal Disclaimers</u>

Office of the Inspector General

<u>The White House</u>





Getting Started About Child Child's Family

Child's Interview

Additional Information

^

Review and Submit

Evidence

Review your application

Your application summary

Preparer statement

Preparer signature

Interpreter certification

Interpreter signature

Your signature

Pay and submit

Applicant's certification and signature

You must read and agree to the certification below. If you knowingly and willfully falsify or conceal a material fact or submit a false document with your application, we can deny your application and may deny any other immigration benefit. You may also face criminal prosecution and penalties provided by law.



I certify, under penalty of perjury, that I provided or authorized all of the responses and information contained in and submitted with my application, I read and understand or, if interpreted to me in a language in which I am fluent by the interpreter named in the Getting Started section, understood, all of the responses and information contained in, and submitted with, my application, and that all of the responses and the information are complete, true, and correct. Furthermore, I authorize the release of any information from any and all of my records that USCIS may need to determine my eligibility for an immigration request and to other entities and persons where necessary for the administration and enforcement of U.S. immigration law.

✓ I have read and agree to the applicant's statement

You must provide your digital signature below by typing your full legal name. We may deny your application if you do not completely fill out this application or fail to submit required documents. We will record the date of your signature with your application.

Back

Next

Return to top

Schedule An Appointment Citizenship **Find A Class Topics Contact Us** Find A Doctor













Contact USCIS



USCIS.gov

An official website of the U.S. Department of Homeland Security

About USCIS <u>Accessibility</u>

DHS Components

Budget and Performance

Freedom of Information Act

Privacy and Legal Disclaimers

Office of the Inspector General

The White House No FEAR Act Data

<u>USA.gov</u>

Site Map





Getting Started

About Child

Child's Family

Child's Interview

Evidence

Additional Information

Review and Submit

Review your application

Your application summary

Preparer statement

Preparer signature

Interpreter certification

Interpreter signature

Your signature

Pay and submit

Pay for and submit your application

The final step to submit your Form N-600K, Application for Citizenship and Issuance of Certificate Under Section 322, is to pay the required fee.

Your application fee is: **\$[xxx]**

Refund policy: By continuing this transaction, you agree that you are paying for a government service and that the filing fee, biometric services fee and all related financial transactions are final and not refundable, regardless of any action USCIS takes on an application, petition or request, or how long USCIS takes to reach a decision. You must submit all fees in the exact amounts.



We will send you to Pay.gov — our safe and secure payment website — to pay your fees and submit your form online.

Here are the steps in the payment and submission process:

- 1. Provide your billing information on Pay.gov
- 2. Provide your credit card or U.S. bank account information
- 3. Submit your payment

When you have paid your fee, your form will be submitted.

Pay.gov will redirect you to a uscis.gov confirmation screen, which will include your receipt number. Please keep a copy of your receipt number for your records. You can track the status of your application through your USCIS online account.

Pay and submit

Back

Next

Return to top

Topics Contact Us Citizenship Schedule An Appointment Find A Doctor Find A Class





Contact USCIS



<u>Accessibility</u>

Budget and Performance

DHS Components

USCIS.gov

An official website of the U.S. Department of Hon

An official website of the <u>U.S. Department of Homeland Security</u>

About USCIS Freedom of Information Act

No FEAR Act Data

<u>Privacy and Legal Disclaimers</u>

<u>Site Map</u>

Office of the Inspector General

The White House

