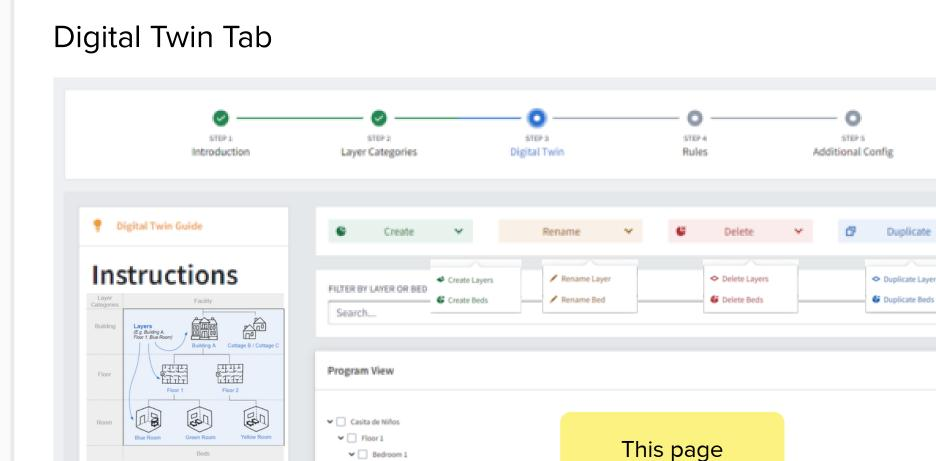
Bed Configuration Module Introduction Tab STEP 2 STEP 3 STEP 4 STEP 5 Introduction Layer Categories Digital Twin Rules Additional Config ₽ Next Step 1: Introduction Menu Layer Facility **Digital Twin Construction** Categories ₽ Guide Building Welcome to your Digital Twin Constructor! By following the steps laid out in the left panel, you will be able to set up a digital representation of your program layout. With this "digital twin", you will have the ability to set "rules" on different parts of your program to reflect what your program Floor can support (ex: Covid positive children, children ages 10-14, pregnant children, etc.) and understand your program capacity in greater detail. To get started, please select your program in the menu on Room If at any time you are stuck and need help, please use the Help button in the bottom left hand corner. Beds This page navigates users to other forms. It is itself display only and system populated. Layer Categories Tab 0 \$T07.2 570P3 STOP 4 STOPS Digital Twin Rules Additional Config Introduction Layer Categories What are Layer Categories? Create Delete Layer categories are the different words you use to describe the classifications of physical space in your program in relation to where beds are in your program. No created Layer Categories. Please use the create button above to create new Layer For example, if you have buildings that contain floors and dorms, and each floor or dorm has Categories before proceeding to the next section! rooms that contain beds, then the layer categories would be "Building", "Floor", "Dorm", and "Room". See the diagram below for an example facility with different layer categories. Facility Categories Building This page navigates users to other forms. It Floor is itself display only and system Room populated. Beds ← Back Next \rightarrow Create New Layer Category Create New Layer Category LAYER CATEGORY NAME * Rename Layer Category Rename Layer Category



navigates users

to other forms. It

is itself display

only and system

populated.

▼ □ Bedroom 1

> Bedroom 3 > Bedroom 4

> Bedroom 5

> Floor 2

Bedroom 1 Bed 1

Bedroom 1 Bed 2 Bedroom 1 Bed 3

Bedroom 1 Bed 4

Bedroom 1 Bed 5

31

6

6

31

Next →

LAYER CATEGORY * @ Select an option...

NEW LAYER CATEGORY NAME * @

Delete Layer Category

LAYER TYPE TO DELETE * 0 Select an option..

← Back

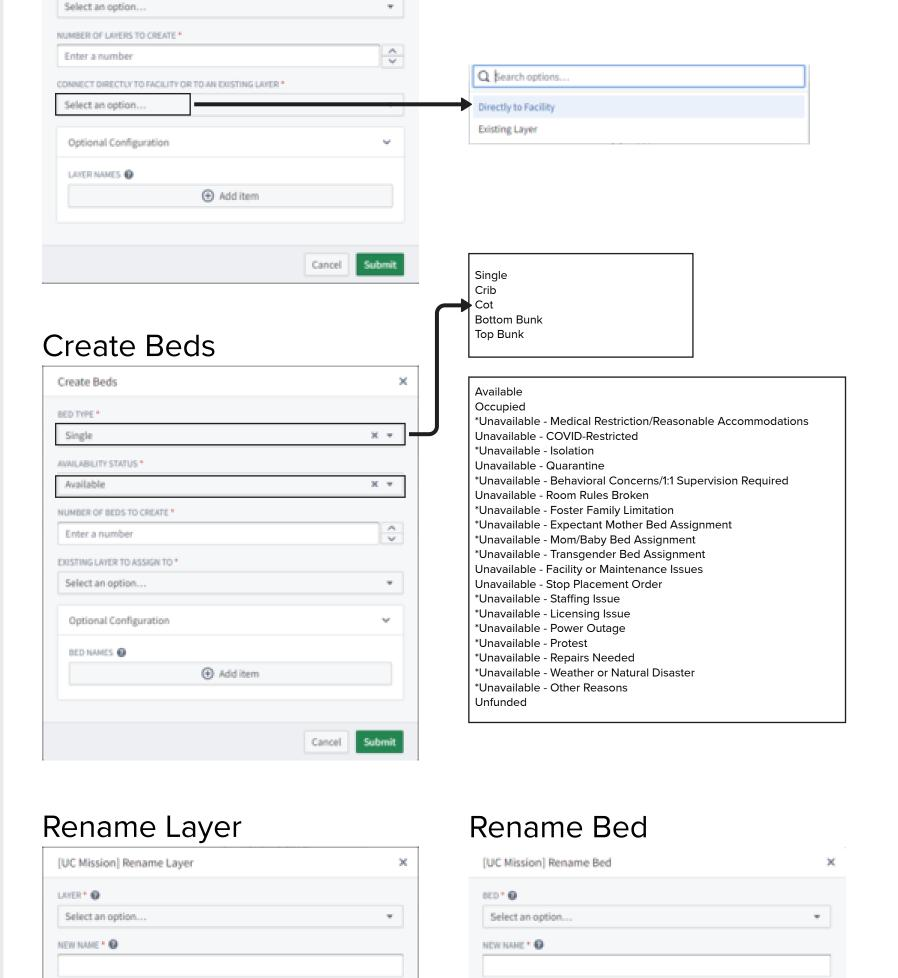
Create Layers

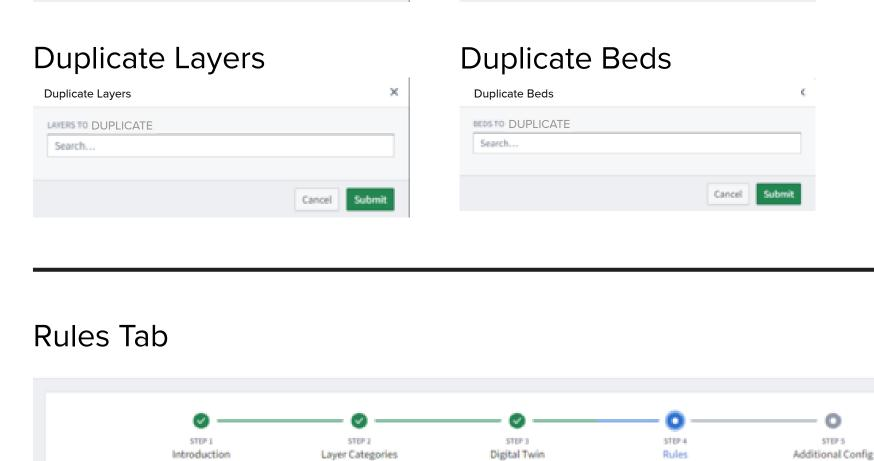
LAYER CATEGORY . 0

Create Layers

Delete Layer Category

Cancel





Submit

Delete Beds

Delete Beds

BEDS TO DELETE *

Search...

Cancel

Cancel

Delete Layers

Delete Layers

LAYERS TO DELETE *

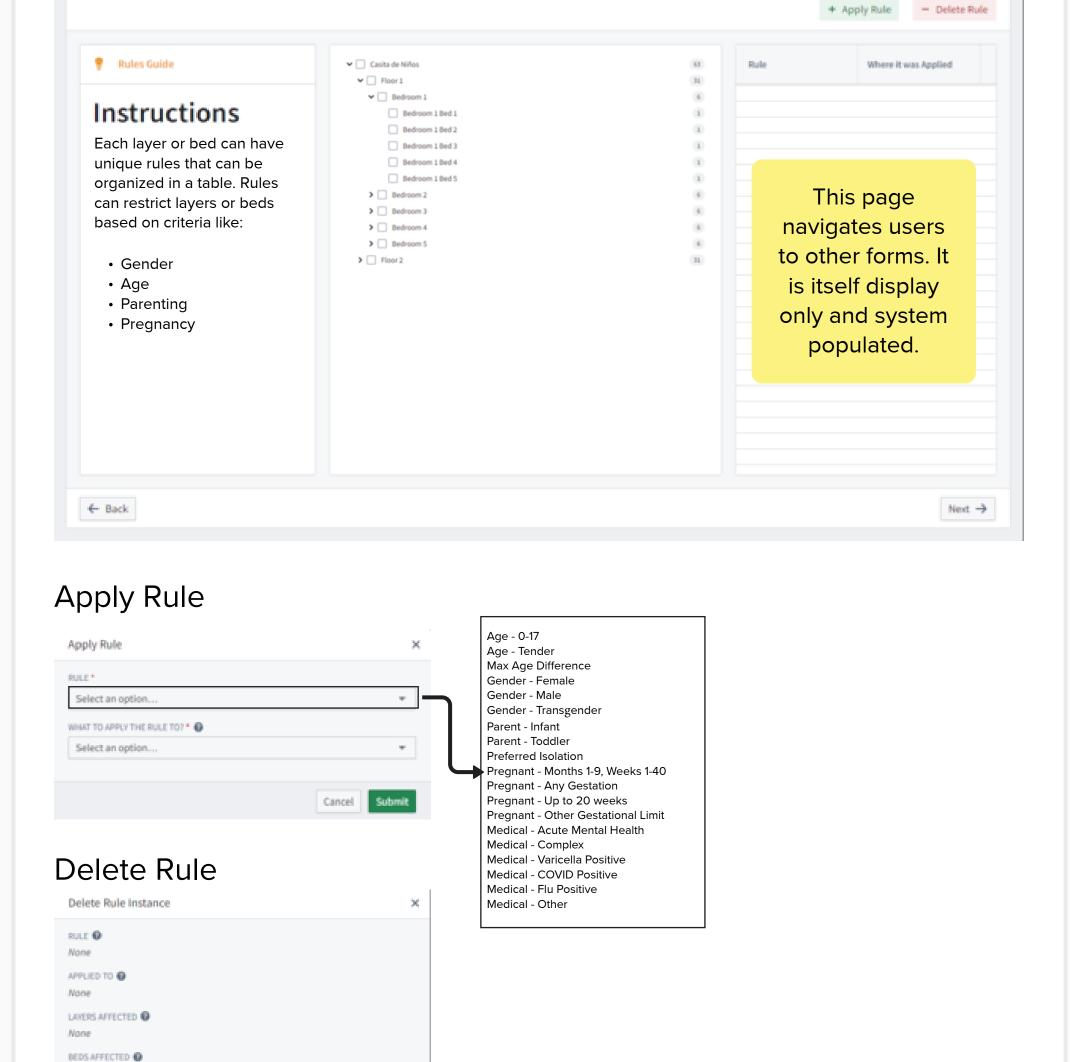
Search..

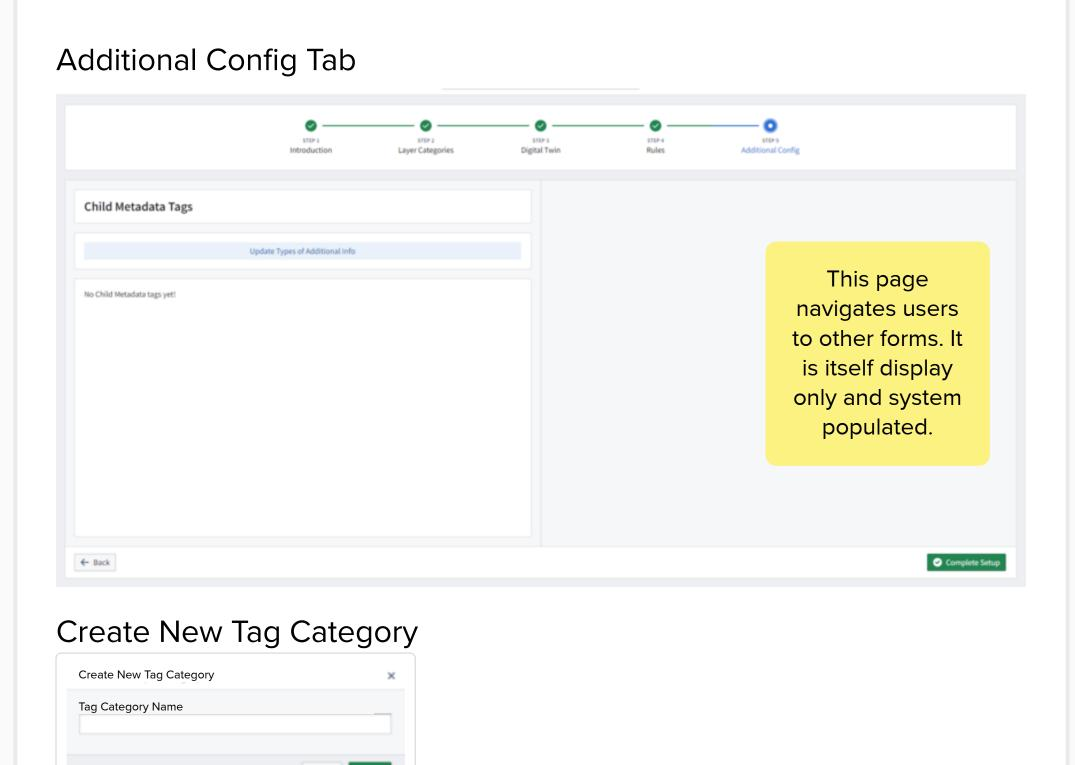
None

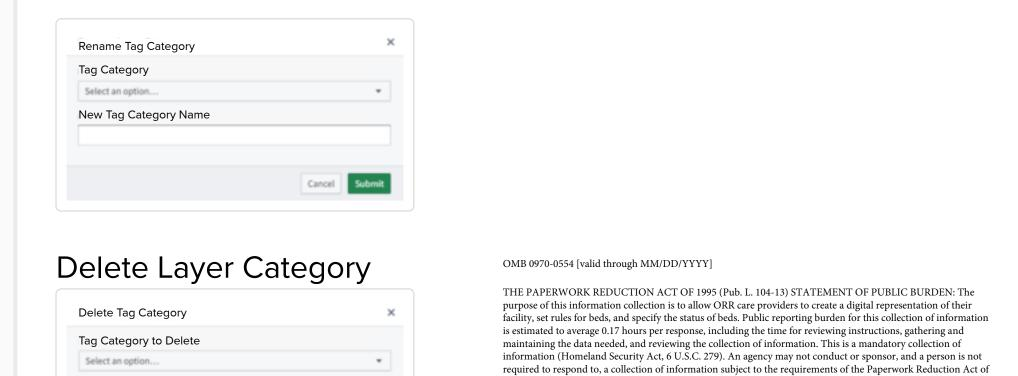
Cancel

Rename Layer Category

Submit







1995, unless it displays a currently valid OMB control number. If you have any comments on this collection of

 $information\ please\ contact\ UCPolicy @acf. hhs. gov.$

P-12A [Revised MM/DD/YYYY]