FCC FORM 855: HEARING AID COMPATIBILITY CERTIFICATION INSTRUCTIONS FOR SERVICE PROVIDERS

Contents

I.	Purpose	-2
II.	Who Must File An FCC Form 855 Certification?	-2
III.	Access to Electronic Filing System for FCC Form 855	-2
	A. Obtaining an FCC Registration Number (FRN)	
	B. Accessing the Hearing Aid Compatibility Reporting Site	-2
IV.	Instructions for Completing the FCC Form 855 Certification	-2
	A. De Minimis Exception	-3
	B. Company Information	-5
	C. Certification	
V.	Submitting, Updating, and Printing Filed FCC Form 855 Certifications	-7
	FCC Notice Required by the Paperwork Reduction Act of 1995	
<u>Fig</u>	ures in Appendix	
Fig	ure 1 Register and Receive an ECC Registration Number	q

Figure 1	Register and Receive an FCC Registration Number	9
Figure 2	Login Page	.10
Figure 3	License Manager Page	11
Figure 4	My Applications Page Summary	.12
Figure 5	Company Information Page 1	.13
Figure 6	Company Information Page 2	.14
Figure 7	Company Information Page 3	.15
Figure 8	Certification Page A	.16
Figure 9	Certification Page B	.17
Figure 10	Attachment Utility Page	.18
	Return to Filing Page	
Figure 12	Confirmation Page	.20
Figure 13	My Applications Page Saved Certification	21
Figure 14	My Applications Page Submitted Certification	.22

I. PURPOSE

The Federal Communications Commission (FCC) requires that certain digital mobile Service Providers electronically file FCC Form 855 certifying whether or not they are in compliance with the Commission's wireless hearing aid compatibility requirements. This Hearing Aid Compatibility Certification is required to be filed by January 31 of each calendar year using the same electronic system Device Manufacturer use to file FCC Form 655. *See* 47 CFR § 20.19(i) (1). The use of the Commission's electronic filing system ensures that each Service Provider's certification includes all the required information in a consistent format, facilitates filing subsequent certifications, and enables the FCC's compilation of data. The electronic system also provides the public with improved access to review the filed certifications.

II. WHO MUST FILE AN FCC FORM 855 CERTIFICATION?

Certain digital mobile service providers, including mobile virtual network operators ("MVNOs") and resellers, are required to annually file an FCC Form 855 certification with the Commission stating whether or not they are in full compliance with the Commission's hearing aid compatibility rules. Specifically, this certification requirement applies to "providers of digital mobile service in the United States to the extent that they offer terrestrial mobile service that enables two-way real-time voice communications among members of the public or a substantial portion of the public, including both interconnected and non-interconnected VoIP services, and such service is provided over frequencies in the 614 MHz to 6 GHz bands." *See* 47 CFR § 20.19(a). Entities meeting this definition are referred to herein as Service Providers.

III. ACCESS TO ELECTRONIC FILING SYSTEM FOR FCC FORM 855

A. Obtaining an FCC Registration Number (FRN)

In order to access the electronic filing system for Hearing Aid Compatibility, each Service Provider must use its FCC Registration Number (FRN). A company may choose to obtain a new FRN for the purpose of filing its FCC Form 855 Hearing Aid Compatibility Certification or it may use an existing FRN that is assigned to it. If an agent files certifications for multiple entities, the agent should obtain a separate FRN for each certifying entity. The same FRN can be used for the entity's future filings. FRNs can be obtained at

https://apps.fcc.gov/coresWeb/publicHome.do (see Figure 1).

B. Accessing the Hearing Aid Compatibility Reporting Site

The certification site can be accessed at <u>https://www.fcc.gov/filing-hearing-aid-compatibility-</u> reports-and-certifications. This web page contains a link to the License Manager Login page (*see* **Figure 2**) in the FCC's Universal Licensing System (ULS). The Login page can also be accessed through the *FCC Forms* page (<u>https://www.fcc.gov/licensing-databases/forms</u>) on the main FCC website. After login, click "*My Reports*," then "*File Hearing Aid Compatibility Certification*" on the left panel to start filing your certification (*see* **Figure 3**). If you want to update a submitted or saved certification, click the "HAC Submitted" or "Saved" link (*see* **Figure 4**). If you do not see the "*My Reports*" link, that means you have already submitted a certification for the current filing window. You must then click the "HAC Submitted" link from the "My Applications" summary page to update your certification. This mechanism is installed to prevent a Service Provider from submitting two certifications for the same filing period (i.e., submitting a new certification rather than amending the existing certification).

IV. INSTRUCTIONS FOR COMPLETING THE FCC FORM 855 CERTIFICATION

Each year Service Providers must electronically file certifications using FCC Form 855 by January 31. The certifications provide information for the preceding year –January 1 through December 31. When January 31 falls on a weekend or holiday, the certification is due on the next business day. The electronic filing system is designed to be user-friendly with many illustrative texts and information icons. If you are a returning filer, the system will allow you to pre-fill certain information from your previous submission, update and add any necessary information.

Because the electronic FCC Form 855 interface periodically changes, you must review the accuracy of all copied or pre-filled information, and update and/or complete any missing information.

You should provide the requested information for the Service Provider. You can edit the Service Provider information while in this section (*see* Figure 5, Figure 6, and Figure 7). Letters, numbers, and common punctuation characters may be used to enter your information. The system will accept the following characters: , . '_ - ()?!@[]:; # " \$ | / &. However, common word processing software will often embed hidden characters that convey additional information, typically about formatting, and are considered "invalid characters" by the electronic version of the form. Invalid characters are detected by our data entry system when copying text from word processing software into a data entry field. These characters may appear as a square or other symbol such as $+ \sim *$ etc. Instead of copying information from word processing software, one alternative is to copy that information from a basic text editor that does not embed hidden characters. Windows Notepad is one example of a basic text editor. Another alternative is to delete the text and re-key the information directly into the data entry field.

Company Information: If you are a returning Service Provider, click "Copy Company Information from previous submission." The system will load your previously submitted company information (*see* **Figure 5**). If you are a new Service Provider click "Continue" at the bottom of the page and go to the company information section and fill in the requested information (*see* **Figure 6** and **Figure 7**).

A. De Minimis Exception

The *de minimis* exception for Service Providers applies to Service Providers that offer between zero and five handset models in an air interface in the United States or only obtain handsets from manufacturers that offer between one and three handsets models in an air interface in the United States (*see* **Figure 6**).

- Service Providers that offer two or fewer handset models in an air interface:
 - O Service Providers that offer two or fewer handset models in an air interface in the United States are under most circumstances exempt from requirements to offer hearing aid-compatible handsets over that air interface. A Service Provider that qualifies for this exception is still subject to the annual certification requirements. *See* 47 CFR § 20.19(e), (i).
 - Answer the question: "For the reporting period, have you only been offering two or fewer handset models in an air interface in the United States?" A handset is a device used in delivery of covered services that contains a built-in speaker and is typically held to the ear in any of its ordinary uses. "Typically" encompasses any intended or anticipated ordinary use and does not mean "usually" or "most often."
 - Answer the question: "For the reporting period, have you had more than 1500 employees for at least two years, been offering handsets over an air interface for at least two years, and been offering one or two handset models in that air interface in the United States for at least two years?" For purposes of this question, employees of a parent, subsidiary, or affiliate company under common ownership or control with the Service Provider are considered employees of the Service Provider.
 - O If you answer "Yes" to the first question above and "No" to the second question above, you qualify for the *de minimis* exception and are not required to offer hearing aid-compatible handsets. You are, however, still subject to the annual certification requirements. If you answer "Yes" to the first question above and "Yes" to the second question above, then you must offer at least one hearing aid-compatible handset model in that air interface and complete the rest of this

certification demonstrating compliance with the FCC's wireless hearing aid compatibility requirements. *See* 47 CFR § 20.19(e)(1)(i)-(ii).

- Service Providers that obtain handsets only from manufacturers that offer two or fewer handset models in an air interface:
 - O Service Providers that obtain handsets only from manufacturers that offer two or fewer handset models in an air interface in the United States are under most circumstances exempt from requirements to offer hearing aid-compatible handsets over that air interface. A Service Provider that qualifies for this exception is still subject to the annual certification requirements. *See* 47 CFR § 20.19(e), (i).
 - Answer the question: "For the reporting period, did you only obtain handsets from manufacturers that offer two or fewer handset models in an air interface in the United States?" A handset is a device used in delivery of covered services that contains a built-in speaker and is typically held to the ear in any of its ordinary uses. "Typically" encompasses any intended or anticipated ordinary use and does not mean "usually" or "most often."
 - Answer the question: "For the reporting period, did you obtain handsets only from manufacturers that offer one or two handset models in an air interface in the United States, and that have had more than 750 employees for at least two years, and have offered handsets over that air interface for at least two years?" For purposes of this question, employees of a parent, subsidiary, or affiliate company under common ownership or control with a manufacturer are considered employees of the manufacturer.
 - If you answer "Yes" to the first question above and "No" to the second question above, you qualify for the *de minimis* exception and are not required to offer hearing aid-compatible handsets. You are, however, still subject to the annual certification requirements. If you answer "Yes" to the first question above and "Yes" to the second question above, then you must offer at least one handset model in that air interface that is hearing aid-compatible. *See* 47 CFR § 20.19(e) (1)(i)-(ii).
- Service Providers that obtain handsets only from manufacturers that offer three handsets models in an air interface:
 - Answer the question: "For the reporting period, did you only obtain handsets from manufacturers that offer three handset models in an air interface in the United States?" A handset is a device used in delivery of covered services that contains a built-in speaker and is typically held to the ear in any of its ordinary uses. "Typically" encompasses any intended or anticipated ordinary use and does not mean "usually" or "most often."
 - Service Providers that obtain handsets only from manufacturers that offer three handset models in an air interface in the United States are required to offer at least one handset model in that air interface that is hearing aid-compatible. *See* 47 CFR § 20.19(e)(2).
- Service Providers that only offer three, four, or five handset models in an air interface:
 - Answer the question: "For the reporting period, did you only offer three handset models in an air interface, four handset models in an air interface, or five handset models in an air interface?"
 - O Service Providers that offer three handset models in an air interface must offer at least one hearing aid-compatible handset model in that air interface. Service Providers that offer four handset models in an air interface must offer at least two hearing aid-compatible handset models in that air interface. Service Providers who offer five handset models in an air interface must offer at least three hearing aid-compatible handset models in that air interface. Service Providers who offer five handset models in that air interface. Service Providers who offer five handset models in that air interface. Service Providers covered by these provisions must complete the rest of this certification demonstrating

compliance with the FCC's wireless hearing aid compatibility requirements. *See* 47 CFR § 20.19(e)(2)-(3).

• Service Providers that offer more than five handset models in an air interface do not qualify for the *de minimis* exception.

B. Company Information

- Company Information (*see* **Figure 7**): Provide the company name for the certifying entity. If the certifying entity also has a "Doing Business As (dba)" name, include both the company name and the dba name in the Company Name box. The format can be "Company Name dba Doing Business As Name."
- Brand Name(s) Included: You should provide the brand names under which the Service Provider is offering services. For example, if the Service Provider is offering both postpaid and prepaid services under a common brand name *ABC*, enter *ABC* in the box. If the Service Provider is offering a postpaid service under a brand name *ABC* and a prepaid service under another brand name *XYZ*, enter *ABC* and *XYZ* in two separate boxes. If the Service Provider has more than five brand names, enter the first four names separately in the first four boxes, and enter all the remaining names in the last box using format "DEF/GHI/LMN."
- Address: You should provide the company address for the Service Provider. If the Service Provider is a non-U.S. company, please use the Service Provider's U.S. business office address for filing purposes. If the Service Provider does not have a U.S. business office address, please use its U.S. agent's address.
- Contact Information: You should provide the name, 10-digit U.S. phone number, 10-digit U.S. FAX number, and e-mail address of the contact person for the certifying Service Provider. If the Service Provider is a non-U.S. company, please use the contact person's U.S. business contact information for filing purposes. If the contact person does not have U.S. business office contact information, please use the Service Provider's U.S. agent's contact information. All fields are required except the U.S. FAX number. If the contact does not have a U.S. FAX number, leave the field blank.
- Filing Agent: If the certification is being filed by an agent (such as a law firm) in the U.S. on behalf of a Service Provider, select "Yes" and provide the name, address, and contact information for the agent as well.
- Once you have completed the Service Provider's company information, click "Save and Continue" at the bottom of the page. The system will take you to the certification page (*see* **Figure 8**).

C. Certification

You must certify whether the Service Provider was in full compliance with all the Commission's wireless hearing aid compatibility requirements throughout the relevant reporting period. These requirements include applicable deployment benchmarks, web site posting, labeling, and disclosure requirements, among others. This certification requirement applies to all covered Service Providers, including *de minimis* service providers. The person making the certification must be a knowledgeable executive of the Service Provider (*see* Figure 8).

- If you are a knowledgeable executive certifying that the Service Provider *was in full compliance* with all the applicable hearing aid compatibility requirements for the relevant reporting period, then check the box labelled "in full compliance" (*see* Figure 8).
 - By checking this box, the Service Provider represents and warrants, and the person certifying is declaring under penalty of perjury that the certification is truthful and accurate. The Service Provider also acknowledges that false

statements and misrepresentations to the Commission are punishable and may subject it to enforcement action.

- Next, after checking the "in full compliance" box, YOU MAY, BUT ARE NOT REQUIRED TO click on the "Attachments" button to submit an attachment that provides additional information about your compliance or your entries on the form (*see* **Figure 8**).
- If you click on the "Attachments" button, you will be transferred to a separate "Attachment Utility" page. On that page, select "Other" from the dropdown menu in the "Type" box and then click on the "Choose File" button right below the "Type" box to select the file to be attached (*see* Figure 10).
- After submitting the attachment on the Attachment Utility page click on the "RETURN TO APPLICATION" button to go back to the filing page (*see* Figure 11).
- O After checking the "in full compliance" box and making a decision on whether to include an optional attachment, you should provide the percentage of hearing aid-compatible handsets the Service Provider made available in the calendar year covered by the certification (*see* Figure 8). You can derive this percentage by determining the number of hearing aid-compatible handsets offered across all air interfaces during the year divided by the total number of handsets (hearing aid-compatible and non-hearing aid-compatible) offered during the year.
- O Next, you must provide the publicly accessible web site address of page(s) containing the hearing aid compatibility information required by the Commission's hearing aid compatibility rules (*see* Figure 8). A *de minimis* Service Provider is not required to provide this information but may provide this information if it wishes to inform the Commission and the public of the web site address where the applicable information can be found.
- Lastly, you must provide the "Party Authorized To Sign" information (*see* Figure 8). You must provide the party's first name, middle initial, last name, address, phone, email, title, and the date.
- After completing this information, click on the "Submit Filing" button on the bottom of the page.
- If you are a knowledgeable executive certifying that the Service Provider *was not in full compliance* with all the applicable hearing aid compatibility requirements for the relevant reporting period, then check the box labelled "not in full compliance" (*see* **Figure 9**).
 - By checking this box, the Service Provider represents and warrants, and the person certifying is declaring under penalty of perjury that the certification is truthful and accurate. The Service Provider also acknowledges that false statements and misrepresentations to the Commission are punishable and may subject it to enforcement action (*see* Figure 9).
 - O After checking the "not in full compliance" box, you must click on the "Attachments" button to submit an attachment explaining which wireless hearing aid compatibility requirements the Service Provider was not in full compliance with, and when the non-compliance began and (if applicable) ended with respect to each requirement (*see* Figure 9).
 - Once you click on the "Attachments" button, you will be transferred to the Attachment Utility page. On that page, select "Other" from the dropdown menu

in the "Type" box and then click on the "Choose File" button right below the "Type" box to select the file to be attached (*see* **Figure 10**).

- After submitting the attachment on the Attachment Utility page, click on the "RETURN TO APPLICATION" button to go back to the filing page (*see* **Figure 11**).
- O Next, you should provide the percentage of hearing aid-compatible handsets the Service Provider made available in the calendar year covered by the certification (*see* Figure 9). You can derive this percentage by determining the number of hearing aid-compatible handsets offered across all air interfaces during the year divided by the total number of handsets offered during the year.
- O Next, you must provide the publicly accessible web site address of page(s) containing the hearing aid compatibility information required by the Commission's hearing aid compatibility rules (*see* Figure 9). A *de minimis* Service Provider is not required to provide this information but may provide this information if it wishes to inform the Commission and the public of the web site address where the applicable information can be found.
- Lastly, you must provide the "Party Authorized To Sign" information (*see* Figure 9). You must provide the party's first name, middle initial, last name, address, phone, email, title, and the date.
- After completing this information, click on the "Submit Filing" button on the bottom of the page.

V. SUBMITTING, UPDATING, AND PRINTING FILED FCC FORM 855 CERTIFICATIONS

After completing the certification section, you must then submit the Service Provider's certification by selecting the "Submit Filing" button at the bottom of the Certification screen (*see* Figure 8). The system will then provide you with a Filing Confirmation Number. Please write down this confirmation number for your future reference (*see* Figure 12). You must submit your certification on or before the filing deadline. Failure to submit your certification in a timely manner may trigger FCC enforcement action.

Saving without Submitting Your Certification: You can stop at any time while completing the certification by selecting the "Quit Application" button at the top-right corner of the screen. Whenever you select "Quit Application," the pending certification will be saved and put into the "Saved" category (*see* **Figure 4**). A "Saved" certification is not considered to be a "Hearing Aid Compatibility Certification." You must remember to **submit** the certification on or before the filing deadline. To submit a saved certification, you must update the certification and submit it.

If you are accidentally timed out by the system, the pending certification will be placed in the "Saved" category. You will need to re-log into the system and update the pending certification (*see* below on updating a saved certification).

Updating Your Certification: You can update your saved or submitted certification at any time before the filing deadline. However, you **cannot** update your certification once the deadline has passed. To update your certification, you need to access the electronic Form 855 and go to the "Saved" category if you have a saved certification or the "HAC Submitted" category if you have a submitted certification (*see* **Figure 4**). After clicking on the appropriate link to your certification (either "*Not Assigned*" or a File No.), select "Continue" or "Update" to update your saved or submitted certification (*see* **Figure 13** or **Figure 14**). The system will take you directly to the Company Information screen (*see* **Figure 5**). From there, you can update your certification. After completing your update, you must submit your certification again in order for it to be considered "HAC Submitted." A submitted certification that has been

opened for updating but not re-submitted will be placed in the "Saved" category and not the "HAC Submitted" category.

FCC Form 855 Certifications always have a purpose code of "HA." Knowing this will help you find your Certification.

Printing Your Certification: When you are on the Filing Confirmation screen, you can view your certification by clicking the "Print Certification" button () at the top of the screen (*see* **Figure 12**). The system will generate a PDF file that contains all the information you have entered into your certification as well as the FRN you used for filing the certification.

VI. FCC NOTICE REQUIRED BY THE PAPERWORK REDUCTION ACT OF 1995

We have estimated that each response to this collection of information will take, on average, a half (0.5) hour. Our estimate includes the time to read the instructions, look through existing records, gather and maintain the required data, enter the data in the on-line template, and submit it electronically. If you have any comments on this estimate, or how we can improve the collection and reduce the burden it causes you, please write the Federal Communications Commission, AMD-PERM, Washington, D.C. 20554, Paperwork Reduction Project (3060-0999). We also will accept your comments via the Internet if you send them to <u>PRA@fcc.gov</u>. DO NOT SEND COMPLETED FCC FORM 855 CERTIFICATION TO THIS ADDRESS.

Remember – You are not required to respond to a collection of information sponsored by the Federal government, and the government may not conduct or sponsor this collection, unless it displays a currently valid Office of Management and Budget (OMB) control number. This collection has been assigned an OMB control number of 3060-0999.

Service Providers failing to file FCC Form 855 Certifications in a timely fashion may be subject to penalties under the Communications Act, including sections 502 and 503(b).

THE FOREGOING NOTICE IS REQUIRED BY THE PAPERWORK REDUCTION ACT OF 1995, PUBLIC LAW 104-13, OCTOBER 1, 1995, 44 U.S.C. SECTION 3507.

APPENDIX

Figure 1 Register and Receive an FCC Registration Number

Obtain a new FCC Registration Number (FRN) for the purpose of filing Hearing Aid Compatibility annual certifications for each reporting entity. The same FRN can be used again to file future certifications for the entity. Each certifying entity should use its own FRN.

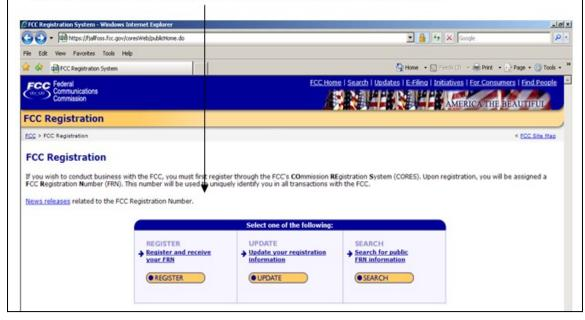


Figure 2 Login Page

FCC Federal Communications	License Manager
Commission	ECC > <u>Wireless</u> > <u>Licensing</u> > <u>Online Systems</u> > License Manager
Log In	(B) Halo
	o view and manage your licenses and applications, apply for a new license, and perform other nent tasks based on your FCC Registration Number (FRN). 10-digit FRN is required.
your application, an official copy	An FRN is a 10-digit number that is assigned to fyour license will be automatically emailed to you after the application has granted. An FRN is a 10-digit number that is assigned to business or individual registering with the FCC. This unique FRN is used to identify the registrant's business dealings with the FCC.
FCC Registration Number Password	The FCC will use the FRN to determine if all of a registrant's fees have been paid. You are encouraged to register with the Commission
Forgot your password? <u>Conta</u>	SUBHIT as soon as you expect to do business with the FOC. This way, you will be ready to access any of the electronic licensing systems without
• Need an FRN? <u>Register with th</u>	
	Check your Resears to determine if they've been assigned an FRN For more information, see <u>Public Notice DA</u> U1-2452.
	nd Mobile licence? Log in using your access code
	Enter Your FRN
ECC Wireless ULS CORES P.	
Federal Communications Commissio	
452 L Street NE	TTY: 1-717-338-2824 Submit Help Request
Washington, DC	20554

Figure 3 License Manager Page

FCC Federal Communications	License Manager					
Commission	ECC > Wireless > Licensing > Online Systems > License Manager					
Logged In: 0029385044 (Log	Qut)					
Apply for a New License	My Licenses @ table					
<u>700 MHz Relicensing</u> <u>Set Paper Authorization</u> Preferences	Change your paper authorization preferences here, or download your official electronic authorizations now.					
Download Electronic Authorizations	You currently have no licenses associated with your FRN. In order to utilize the License Manager with this FRN, you must first either (1) associate your FRN with existing licenses or (2) apply for a new license.					
Associate Licenses With Your FRN	Don't See Your Licenses Here?					
My Licenses	It's possible that your licenses have not been associated with your FRN. In order to manage a license using the License Manager, you must first associate the license with your FRN.					
My Applications	Re-associate Your Licenses With Another FRN You may re-associate at or some of these locenses with another FRN. Licenses may only be associated with one FRN, so by re-associating these locenses with another FRN, they will be disassociated from this FRN. ROLE: You cannot use this function to update the FRN if the change is due to the sale (transfer of control) of the Call Sign(s) to another party. Disassociate Your Licenses From This FRN					
My Reports						
My Ownership Disclosure Information						
My Unicensed LPAD						
Registrations (including wireless microphones)	You may also disassociate that or some of these licenses from this FRN.					
Find My Licenses						
Call Sign:	Click My Reports					
ECC Wireless ULS COSE	S Paving Ees Help Jech Support					
Federal Communications Con 452 L Street NE	mission Phone: 1-877-480-3201 TTY: 1-717-338-2824 Submit Help Request					
Washington, DC 2	0554					

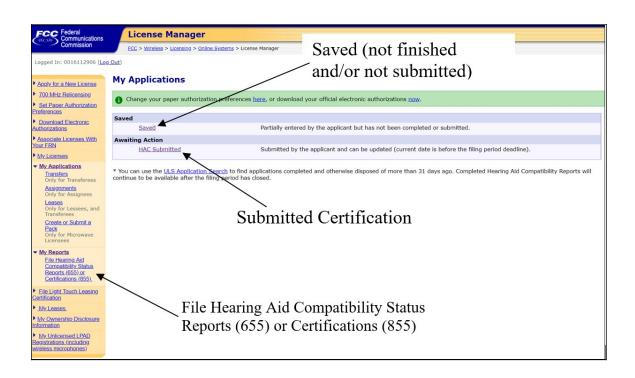


Figure 4 My Applications Page -- Summary

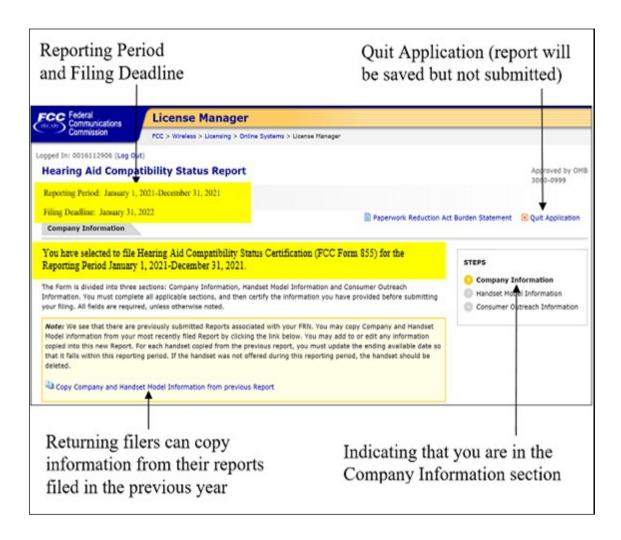


Figure 5 Company Information Page 1

Figure 6 Company Information Page 2

FCC Federal Communications Commission	License Manager	Information	n icon for har	ndset definition
Logged In: 0016112906 (Log Ot				
	atibility Status Certification			Approved by OMB
Reporting Period: January 1,	2021-December 31, 2021			3060-0999
Filing Deadline: January 31,	2022			
Company Information			Paperwork Reduction Act E	Burden Statement 🔳 Quit Application
	to file Hearing Aid Compatib Reporting Period January 1, 2			STEPS Company Information
DE MINIMIS EXCEPTION	1			Certification
For the reporting period	od, have you only been offering t	wo or fewer handset	i models in an air inte	erface in the United States?
o Yes o No		_		
	od, have you had more than 1500 wo years, and been offering one o			
o Yes o No				
For the reporting perio interface in the United	od, did you only obtain handsets f 1 States?	from manufacturers th	at only offer two or fe	wer handset models in an air
o Yes o No				
	od, did you obtain handsets only f I States, and that have had more t I least two years?			
o Yes o No				
	od, did you only obtain handsets f	from manufacturers th	at offer three handset i	models in an air interface in
o Yes				
o No				
For the reporting perio	od, did you only offer:			
 Four hands 	dset models in an air interface set models in an air interface set models in an air interface			

Figure 7 Company Information Page 3

COMPANY INFORMATION					
Company Name:					
Provide the brand name	s under which you are offering digital commercial mobile radio services. 🔢				
Brand Name(s) included					
(enter at least one):	(required)				
PO Box:	(optional)				
Street Address:	(optional when specifying a PO Box)				
City:					
State:	Select V				
Zip Code:					
Contact Name:					
Contact Phone:					
Contact Fax:	(optional)				
Contact Email:					
FILING AGENT					
Is this report being filed	by an agent on behalf of a service provider?				
No					
🥥 Yes					

Figure 8 Certification Page A (for Service Providers in Full Compliance)

	(Log Out)	and the second			
-	ompatibility Status				
	uary 1, 2021-December 31, 2021				
iling Deadline: Janua	ry 31, 2022				
Certification		Attachments	Print Certification	vork Reduction Act	Burden Statement 💽 Quit Appl
	executive of ABCD Corp regar ity requirements at a wireless		e Federal Communications Commis 5 by those requirements.	sion's wireless	STEPS
I certify that the pro	ovider was (choose one)				O Certification
 (in full compliant (not in full compliant 		-Compli	ant Service Provi	iders	
	he applicable time period with other relevant wireless hearing		ss hearing aid compatibility deployr rements.	ment	
that the above certil Commission. The co	fication is consistent with 47 C impany also acknowledges that	FR § 1.17, which require t false statements and r	der penalty of perjury pursuant to es truthful and accurate statements nisrepresentations to the Commissi ient action pursuant to Sections 50	to the on are	Attachment Button
or your entries on t	he form,		s additional information about your	compliance	
Attachments	In the Attachment Utility, selec	Type as "Other" before	returning to the application.		
	handset models in an air	on. For the reporti	reperiod, if the service prov ited States, enter "0" for the	rider	
offered ZERO) in the box belov % Web site address (if	overed by this certificati handset models in an air w. applicable) of page(s) contain sins any of these symbols: 16 + =	on. For the reporti interface in the U	ng period, if the service prov	rider a percent	
offered ZERO : in the box below % Web site address (if If a web address cont Ublicy to submit it wit	overed by this certificati handset models in an air w. applicable) of page(s) contain eins any of these symbols: 16 + = h this form.	on. For the reporti interface in the U	ing period, if the service provinted States, enter "0" for the	rider a percent	
offered ZERO i in the box belor % Web site address (if If a web address cont Ubility to submit it with PARTY AUTHORIZ	overed by this certificati handset models in an air w. applicable) of page(s) contain eins any of these symbols: 16 + = h this form.	on. For the reporti interface in the U	ing period, if the service provinted States, enter "0" for the	rider a percent	
offered ZERO : in the box below % Web site address (if If a web address cont Ubility to submit it with District to submit it with PARTY AUTHORIZ First Name:	overed by this certificati handset models in an air w. applicable) of page(s) contain eins any of these symbols: 16 + = h this form.	on. For the reporti interface in the U	ing period, if the service provinted States, enter "0" for the	rider a percent	
offered ZERO : in the box below % Web site address (if If a web address cont Ubility to submit it with District to submit it with PARTY AUTHORIZ First Name:	overed by this certificati handset models in an air w. applicable) of page(s) contain eins any of these symbols: 16 + = h this form.	on. For the reporti interface in the U	ing period, if the service provinted States, enter "0" for the	rider a percent	
offered ZERO I in the box below 16 Web site address (if If a web address cont Ubility to submit it with PARTY AUTHORIZ First Name: Middle Initial:	evered by this certificati handset models in an air w. applicable) of page(s) contain ins any of these symbols: % + = h this form.	on. For the reporti interface in the U	ing period, if the service provinted States, enter "0" for the	rider a percent	
offered ZERO I in the box below % Web site address (if If a web address cont Ubility to submit it with PARTY AUTHORIZ First Name: Middle Initial: Last Name:	evered by this certificati handset models in an air w. applicable) of page(s) contain ins any of these symbols: % + = h this form.	on. For the reporti interface in the U	ing period, if the service provinted States, enter "0" for the	rider a percent	
offered ZERO I in the box below % Web site address (if If a web address cont Ubility to submit it with PARTY AUTHORIZ First Name: Middle Initial: Last Name:	evered by this certificati handset models in an air w. applicable) of page(s) contain ins any of these symbols: % + = h this form.	on. For the reporti interface in the U	ing period, if the service provinted States, enter "0" for the	rider a percent	
offered ZERO : in the box below % Web site address (if If a web address cont Ublicy to submit it wit	evered by this certificati handset models in an air w. applicable) of page(s) contain ins any of these symbols: % + = h this form.	on. For the reporti interface in the U	ing period, if the service provinted States, enter "0" for the	rider a percent	
offered ZERO i in the box below % Web site address (if If a web address cont Ublicy to submit it with PARTY AUTHORIZ First Name: Middle Initial: Last Name: Address:	evered by this certificati handset models in an air w. applicable) of page(s) contain ins any of these symbols: % + = h this form.	on. For the reporti interface in the U	ing period, if the service provinted States, enter "0" for the	rider a percent	
offered ZERO I in the box below % Web site address (if If a web address cont Utility to submit it with PARTY AUTHORIZ First Name: Middle Initial: Last Name: Address: Phone:	evered by this certificati handset models in an air w. applicable) of page(s) contain ins any of these symbols: % + = h this form.	on. For the reporti interface in the U	ing period, if the service provinted States, enter "0" for the	rider a percent	
offered ZERO I in the box below 16 Web site address (if 17 a web address cont Ubility to submit it with PARTY AUTHORIZ First Name: Middle Initial: Last Name: Address: Phone: Email:	evered by this certificati handset models in an air w. applicable) of page(s) contain ins any of these symbols: % + = h this form.	on. For the reporti interface in the U	ing period, if the service provinted States, enter "0" for the	rider a percent	

Figure 9 Certification Page B (for Service Providers Not in Full Compliance)

-	ary 1, 2021-December 31, 2021				
ing Deadline: Janu	ry 31, 2022				
ertification	ප්	Attachments	Print Certification	nvork Reduction Act	Burden Statement 💽 Quit Applicati
	executive of ABCD Corp regarding cor ty requirements at a wireless service ;			ission's wireless	STEPS
certify that the pro	vider was (choose one)				O Certification
(in full compliant) (in full compliant) (in full compliant)	ce) Mance) 🗲	Non-Con	pliant Service Pro	oviders	
	e applicable time period with the com other relevant wireless hearing aid cor			yment	
hat the above certif Commission. The co	ents and warrants, and I certify by thi ication is consistent with 47 CFR § 1.1 mpany also acknowledges that false st le 18 of the U.S. Code and may subje	7, which require tatements and m	truthful and accurate statemen srepresentations to the Commis	ts to the sion are	A Non-Compliant Service Provider
Rease upload an att	achment to explain which wireless her lance with, and when the non-complia				Must Attach a
equirement.	n the Attachment Utility, select Type a				Document
	earing aid compatible handse			STATISTICS OF STATISTICS	
n the box below	iandset models in an air inter v.			•	
% Web site address (i	v. $applicable)$ of page(s) containing he ains any of chese symbols: 16 + = ~ " p	earing aid compa		Section 20.19(h)	
% Web site address (i Y a web address con	v. $applicable)$ of page(s) containing he ains any of chese symbols: 16 + = ~ " p	earing aid compa		Section 20.19(h)	
% Web site address (i Y a web address con	v . applicable) of page(s) containing he ains any of these symbols: $16 + = - * p$ h this form.	earing aid compa		Section 20.19(h)	
% Web site address (i Y a web address con /bility to submit it wi	v . applicable) of page(s) containing he ains any of these symbols: $16 + = - * p$ h this form.	earing aid compa		Section 20.19(h)	
% Web site address (i) If a web address con Itility to submit it wit PARTY AUTHORI	v . applicable) of page(s) containing he ains any of these symbols: $16 + = - * p$ h this form.	earing aid compa		Section 20.19(h)	
% Neb site address (i) If a web address con folley to submit it wit PARTY AUTHORIE First Name: Middle Initial:	v. applicable) of page(s) containing he ains any of these symbols: % + = ~ * p h this form. TED TO SIGN	earing aid compa		Section 20.19(h)	
% Web site address (i) If a web address cont chility to submit it wit PARTY AUTHORIZ First Name:	v. applicable) of page(s) containing he ains any of these symbols: % + = ~ * p h this form. TED TO SIGN	earing aid compa		Section 20.19(h)	
% Neb site address (i) Y a web address cont chility to submit it wit PARTY AUTHORIZ First Name: Middle Initial: Last Name:	v. applicable) of page(s) containing he ains any of these symbols: % + = ~ * p h this form. TED TO SIGN	earing aid compa		Section 20.19(h)	
% Web site address (i) If a web address con /bility to submit it wil /bility to submit it wil PARTY AUTHORIZ First Name: Middle Initial: Last Name: Address:	v. applicable) of page(s) containing he ains any of these symbols: % + = ~ * p h this form. TED TO SIGN	earing aid compa		Section 20.19(h)	
% Neb site address (i) # a web address con /tilley to submit it wit /tilley to submit it wit PARTY AUTHORIZ First Name: Middle Initial: Last Name: Address: Phone:	v. applicable) of page(s) containing he ains any of these symbols: % + = ~ * p h this form. TED TO SIGN	earing aid compa		Section 20.19(h)	
% Neb site address (i) # a web address con # a web address (i) # a web address (i)	v. applicable) of page(s) containing he ains any of these symbols: % + = ~ * p h this form. TED TO SIGN	earing aid compa		Section 20.19(h)	
% Web site address (i) Y a web address con Jolity to submit it will Jolity to submit it will PARTY AUTHORIZ First Name: Middle Initial: Last Name: Address: Phone: Email: Title:	v. applicable) of page(s) containing he ains any of these symbols: % + = ~ * p h this form. EED TO SIGN (optional)	earing aid compa		Section 20.19(h)	

Figure 10 Attachment Utility Page

FCC Federal Communications Commission		ECC Home Search U
Universal Licensing Sys	tem	
FCC > WTB > ULS > License Manager	Select "Other"	Choose File
Add Attachment		-
Type File*	Other Choose File No file chosen	
Description RETURN TO APPLICATION		(ADD ATTACHMENT) (RESET)
* ULS accepts a variety o		for a list of specific file types accepted. An attachment may not be greater than 1 GB.
Current Attachments None	(¢ REFRESH)	

Figure 11 Return to Filing Page

Attachment file uploaded The attachment file Certification Attachment Test.docx was successfully uploaded.						
Add Attachment						
Type File*	Choose File No file cho	▼ osen	Return to the Filing Page			
Description RETURN TO APPLICATION	4	ADD ATTACHME	NT) (RESET)			
*ULS accepts a variety of greater than 1 GB.	file types as attachmen	ts. Refer to the ULS Help for a list of	sepecific file types accepted. An attachment may not	be		
Current Attachments	¢REFRESH		Add Another Attachment			
SELECT ALL DELETE SELEC	CTED					
Туре		Description	Date Uploaded			
Other		This is a test attachment	07/22/2019			
(SELECT ALL) (DELETE SELECTED)						

Figure 12 Confirmation Page

FCC Federal Communications	License Manager		
Commission	FCC > Wireless > Licensing > Online !	Systems > License Manager	
Lopped In: 0016112906 (Log O Reporting Period: January 1, 20 Filing Deadline: January 31, 20	021-December 31, 2021	Print Certification	
Filing Confirmation	Print Certification	Paperwork Reduction Act Burden Statement	++ Return to License Manager - My Applications
FILING RECEIVED Thank you for your submiss Filing Confirmation Number:	ion. Your filing has been received. 0002935753		
FCC Wireless ULS CORE	S Paying Fees	firmation Number —	Help Tech Support
Federal Communications Con 452 L. Street NE Washington, DC 2055			Phone: 1-877-480-3201 TTY: 1-717-338-2824 Submit Help Request

FCC Federal Communications	License Man	ager			
Commission	FCC > Wireless > Licens	ing > Online Systems > License Mana	-		
Logged In: 0016112906 (Lo	<u>g_Out</u>)		"Saved"	' Status	Continue to file
Apply for a New License 700 MHz Relicensing	My Applications Application 000	2935753 At A Glan		submitted)	the certification
 Set Paper Authorization Preferences 	Change your paper a	uthorization preferences <u>here</u> , o	or download your official electronic authorizations	s <u>now</u> .	
Download Electronic Authorizations		'Saved' status. You must comp ts will not be removed from the	ete and submit the report before the filing windo	ow closes.	
Associate Licenses With Your FRN	Carea Into Report				
My Licenses					
 <u>My Applications</u> <u>Transfers</u> Only for Transferees 	File Number Call Sign/Lease ID	0002935753	Status Purpose	Sayed HA	Work on this Continue
Assignments Only for Assignees	Applicant Name &	Address			Delete
Leases Only for Lessees, and Transferees Create or Submit a Pack Only for Microwave	ABCD Corp 123 adf rockville, MD 20850				
Licensees	Dates	07/00/0010		/	
✓ My Reports File Hearing Aid Compatibility Status Reports (655) or Certifications (855).	Saved	07/23/2019	/	/	
File Light Touch Leasing Certification			Purpose Code will	be "HA"	
My Leases			(for Hearing Aid C	ompatibility	
<u>My Ownership Disclosure</u> Information My Unlicensed LPAD	View Complete Application	ion	certification)	- 0	
Registrations (including wireless microphones)					

Figure 13 My Applications Page -- Saved Certification




Figure 14 My Applications Page -- Submitted Certification