

Appointment Request



Overview Flow

My Appointment page – English Language

Select your language
[Dropdown] English (Selected)

[Copy above this will not be updated]

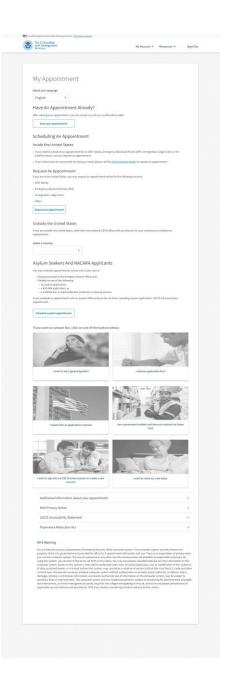
[H3] Request An Appointment

If you are in the United States, you may request an appointment online for the following services:

- ADIT Stami
- Emergency Advanced Parole (EAP)
- Immigration Judge Grant
- Other

[Button] Request an appointment

[Copy below this will not be updated]



My Appointment page – Non-English Language

Select your language
[Dropdown] Espanol (Selected)

[Copy above this will not be updated]

[H3] Request An Appointment

If you are in the United States, you may request an appointment online for the following services:

- ADIT Stamp
- Emergency Advanced Parole (EAP)
- Immigration Judge Grant
- Other

[Button] Request an appointment

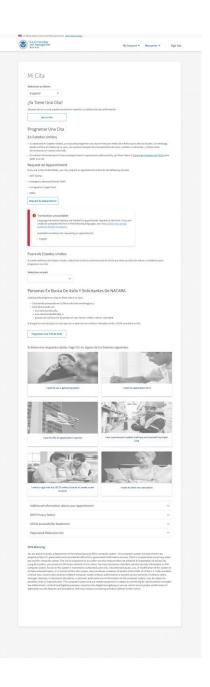
[Red Alert heading] Translation unavailable

[Alert body] Language translation options are limited for appointment requests at this time. If you are unable to complete the form in the following languages, you may contact the contact center for further assistance. [Link goes to https://www.uscis.gov/contactcenter]

Available translations for requesting an appointment:

English

[Copy below this will not be updated]




Appointment Types

[H1] Appointment Types[H2] Primary Appointment Types[Body] Appointment requests at USCIS offices are for matters relating to the following categories:

ADIT Stamp Emergency Advance Parole Immigration Judge Grant

Note: If you need services that are not listed, make your request by calling the USCIS Contact Center at 800-375-5283 (TTY 800-767-1833).

[button label] Next



Appointment Types

Primary Appointment Types

Contact Center at 800-375-5283 (TTY 800-767-1833).

Appointment requests at USCIS offices are for matters relating to the following categories:

ADIT Stamp	~
Emergency Advance Parole	~
Immigration Judge Grant	~
lote: If you need services that are not listed, make your request by calling the USCIS	

Next

Appointment Types Expanded

[H1] Appointment Types

[H2] Primary Appointment Types

[Body] Appointment requests at USCIS offices are for matters relating to the following categories:

[ADIT Stamp Expanded]

ADIT Stamp

An Alien Documentation Identification and Telecommunication (ADIT) stamp (also known as an I-551 stamp) may be issued to Lawful Permanent Residents (LPRs) as evidence of their lawful permanent resident status in limited circumstances. An ADIT stamp is placed in the individual's unexpired passport or, if the individual's passport is expired or unavailable, on Form I-94, Arrival/Departure Record. Applicants who do not possess a valid passport must bring two passport-style photos to their appointment to create a Form I-94.

Note: If you were issued an extension notice after filing, and you are in possession of your expired Permanent Resident Card (PRC), please show these two documents as your valid proof of status upon request. If you are not in possession of your expired Permanent Resident Card, your extension notice is no longer valid, please make an appointment to obtain proof of status.

<u>Check your case status online</u>. [link goes to https://egov.uscis.gov/casestatus/landing.do]

An official website of the United States government Here's how you know



My Account ▼ Resources ▼

Sign Out

Appointment Types

Primary Appointment Types

Appointment requests at USCIS offices are for matters relating to the following categories:

ı		
	ADIT Stamp	^
	An Alien Documentation Identification and Telecommunication (ADIT) stamp (also known as an I-551 stamp) may be issued to Lawful Permanent Residents (LPRs) as evidence of their lawful permanent resident status in limited circumstances. An ADI stamp is placed in the individual's unexpired passport or, if the individual's passport is expired or unavailable, on Form I-94, Arrival/Departure Record. Applicants who d not possess a valid passport must bring two passport-style photos to their appointment to create a Form I-94.	t
	Note: If you were issued an extension notice after filing, and you are in possession of your expired Permanent Resident Card (PRC), please show these two documents as your valid proof of status upon request. If you are not in possession of your expired Permanent Resident Card, your extension notice is no longer valid, please make an appointment to obtain proof of status.	5
	Check your case status online: https://egov.uscis.gov/casestatus/landing.do	
	Emergency Advance Parole	~
	Immigration Judge Grant	~
	lote: If you need services that are not listed, make your request by calling the USCIS contact Center at 800-375-5283 (TTY 800-767-1833).	

Next

Appointment Types Expanded

[H1] Appointment Types

[H2] Primary Appointment Types

[Body] Appointment requests at USCIS offices are for matters relating to the following categories:

[Emergency Advance Parole Expanded]

Emergency Advance Parole

Field offices sometimes receive emergency requests for issuance of an advance parole document. Whether or not to grant a request for emergency advance parole document depends on if the travel need is considered emergent. "Emergent" means "arising unexpectedly," while "emergency" means "calling for prompt action." If you are experiencing an extremely urgent situation, you may request an emergency advance parole appointment at your local field office. You should bring the following items to your appointment:

- A completed and signed Form I-131, Application for Travel Document; [link goes to https://www.uscis.gov/i-131]
- Valid Passport;
- The correct I-131 filing fee;
- Evidence to support the emergency request (e.g., death certificate, medical documentation); and
- Two passport-style photos.

Determine if you are eligible for Emergency Advance Parole: Emergency Travel [link goes to https://www.uscis.gov/greencard/greencardprocesses/traveldocuments/emergencytravel]

Note: Asylum applicants, asylees (individuals who have been granted asylum), refugees, and lawful permanent residents who obtained such status based on their asylum or refugee status are also subject to special rules regarding traveling outside the United States. Additional information regarding traveling outside the United States as well as the consequences that could result if an asylum applicant, an asylee, a refugee, or a lawful permanent resident who obtained such status based on his or her asylum or refugee status returns to his or her country of claimed persecution may be found in the Fact Sheet entitled Traveling Outside the United States as an Asylum Applicant, an Asylee, or a Lawful Permanent Resident Who Obtained Such Status Based on Asylum Status. [link goes to https://www.uscis.gov/sites/default/files/document/news/Asylee travel information.pdf]

Note: Asylees (individuals who have been granted asylum) and lawful permanent residents who obtained such status based on their asylum status may travel abroad with the prior approval of the Secretary of the Department of Homeland Security (DHS). Such prior approval comes in the form of a refugee travel document. A refugee travel document is valid for one year and is issued to an asylee to allow his or her return to the United States after temporary travel abroad. Like advance parole, a refugee travel document does not guarantee admission into the United States. Rather, the asylee must still undergo inspection by an immigration inspector from the U.S. Customs and Border Protection (CBP) who will determine whether the asylee should be readmitted to the United States with the refugee travel document.



My Account ▼ Resources ▼ Sign Out

Appointment Types

Primary Appointment Types

Appointment requests at USCIS offices are for matters relating to the following categories:

ADIT Stamp Emergency Advance Parole Field offices sometimes receive emergency requests for issuance of an advance parole document. Whether or not to grant a request for emergency advance parole document depends on if the travel need is considered emergent. "Emergent" means "arising unexpectedly," while "emergency" means "calling for prompt action." If you are experiencing an extremely urgent situation, you may request an emergency advance parole appointment at your local field office. You should bring the following items to your appointment: A completed and signed Form I-131, Application for Travel Document

Valid Passport:

The correct I-131 filing fee;

Evidence to support the emergency request (e.g., death certificate, medical documentation); and

Determine if you are eligible for Emergency Advance Parole: Emergency Travel

Note: Asylum applicants, asylees (individuals who have been granted asylum) refugees, and lawful permanent residents who obtained such status based on their asylum or refugee status are also subject to special rules regarding traveling outside the United States. Additional information regarding traveling outside the United States as well as the consequences that could result if an asylum applicant, an asylee, a refugee, or a lawful permanent resident who obtained such status based on his or her asylum or refugee status returns to his or her country of claimed persecution may be found in the Fact Sheet entitled Traveling Outside the United States as an Asylum Applicant, an Asylee, or a Lawful Permanent Resident Who Obtained Such Status Based on Asylum Status.

Note: Asylees (individuals who have been granted asylum) and lawful permanent residents who obtained such status based on their asylum status may travel abroad with the prior approval of the Secretary of the Department of Homeland Security (DHS). Such prior approval comes in the form of a refugee travel document. A refugee travel document is valid for one year and is issued to an asylee to allow his or her return to the United States after temporary travel abroad. Like advance parole, a refugee travel document does not guarantee admission into the United States. Rather, the asylee must still undergo inspection by an immigration inspector from the U.S. Customs and Border Protection (CBP) who will determine whether the asylee should be readmitted to the United States with the refugee travel document

Immigration Judge Grant

Note: If you need services that are not listed, make your request by calling the USCIS Contact Center at 800-375-5283 (TTY 800-767-1833).

Appointment Types Expanded

[H1] Appointment Types

[H2] Primary Appointment Types

[Body] Appointment requests at USCIS offices are for matters relating to the following categories:

[Immigration Judge Grant Expanded] Immigration Judge Grant

When an applicant is granted lawful permanent residence or asylum by an Immigration Judge (IJ) during immigration court proceedings or by the Board of Immigration Appeals (BIA), USCIS is responsible for producing the applicant's Permanent Resident Card (PRC) or providing proof of status. Typically, the applicant is required to go into the local field office to initiate card production or obtain evidence of status. Please ensure you are in possession of your copy of the Final Order and bring your photo identification and valid passport to your appointment.


- IJ Asylum grant applicants should also bring two passport-style photos to the appointment.
- IJ LPR grant applicants who do not possess a valid passport need to bring two passport-style photos
 to the appointment. If USCIS determines that an applicant does not have valid fingerprints on file, USCIS
 may schedule the applicant for an Application Support Center appointment to produce the I-551 LPR
 Card.



Appointment Types

Primary Appointment Types

Appointment requests at USCIS offices are for matters relating to the following categories:



Note: If you need services that are not listed, make your request by calling the USCIS Contact Center at 800-375-5283 (TTY 800-767-1833).

Next

Appointment Options

[H1] Appointment Options [Body]

Note: If you are an attorney or accredited representative and have filed a G-28, Notice of Entry of Appearance as Attorney or Accredited Representative, you may submit an appointment request on behalf of your client. You must fill out the form using the client's information and ensure that you add any of their family member s who may need to attend. You do not need to add yourself as a participant to attend the appointment with your client.

To request a disability accommodation (such as a sign language interpreter) call the USCIS Contact Center at 800-375-5283 (TTY 800-767-1833) for help in English or Spanish.

There are other ways to get information about immigration services and ask questions about your case online without an office visit or a phone call. If you have a question about a pending application, petition, or request, you can:

- Check your case status, including your employment authorization card and clock date [link goes to https://egov.uscis.gov/casestatus/landing.do]
- Change your address online [link goes to https://www.uscis.gov/addresschange]
- Check case processing times [link goes to https://egov.uscis.gov/processing-times]
- Find free forms [link goes to https://www.uscis.gov/forms/all-forms]
- File certain forms online [link goes to https://www.uscis.gov/forms/all-forms]

If you need help with document services that are not listed or have an emergency, call the USCIS Contact Center at 800-375-5283 (TTY 800-767-1833) for help in English and Spanish.

[button label] Back [button label] Next An official website of the United States government Here's how you know



My Account ▼ Resources ▼

Sign Out

Appointment Options

Note: If you are an attorney or accredited representative and have filed a G-28, Notice of Entry of Appearance as Attorney or Accredited Representative, you may submit an appointment request on behalf of your client. You must fill out the form using the client's information and ensure that you add any of their family member s who may need to attend. You do not need to add yourself as a participant to attend the appointment with your client.

To request a disability accommodation (such as a sign language interpreter) call the USCIS Contact Center at 800-375-5283 (TTY 800-767-1833) for help in English or Spanish.

There are other ways to get information about immigration services and ask questions about your case online without an office visit or a phone call. If you have a question about a pending application, petition, or request, you can:

- Check your case status, including your employment authorization card and clock date
- · Change your address online
- Check case processing times
- · Find free forms
- · File certain forms online

If you need help with document services that are not listed or have an emergency, call the USCIS Contact Center at 800-375-5283 (TTY 800-767-1833) for help in English and Spanish.

Back

Next



Requester Information

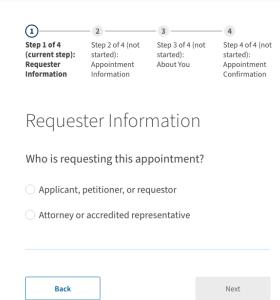
Requester Information

[H1] Requester Information

[Body] Who is requesting this appointment? [Radio button options] Applicant, petitioner, or requestor; Attorney or accredited representative

[Primary button] Next [Secondary button] Back An official website of the United States government Here's how you know ~

U.S. Citizenship and Immigration Services My Account Resources Sign Out



Requester Information – (IF Attorney or accredited representative)

[H1] Requester Information

[Body] Who is requesting this appointment?

[Radio button options] Applicant, petitioner, or requestor; Attorney or accredited representative (Selected)

[H2] Attorney or accredited representative information

[Body] What is your current legal name?

[Help text] Your current legal name is the name on your birth certificate, unless it was changed after birth by a legal action such as marriage or court order. Do not provide any nicknames here.

[Text field label] First name (required)

[Text field]

[Text field label] Middle name

[Text field]

[Text field label] Last name (required)

[Body] What is your contact information?

[Text field label] Email address (required)

[Text field]

[Help text] Example: user@domain.com

[Text field label] Phone number (required)

[Instructional text] If you would like to receive text messages, provide a mobile phone number.

[Text field]

[Help text] Provide a 10-digit phone number.

[Body] Is this a mobile phone number?

[Radio] Yes, No

[Body] How would you prefer to be contacted?

[Instructional text] Standard SMS/text messaging rates may apply.

[Radio] Phone call, SMS/Text message, Email

[Body] What is your USCIS Online Account Number?

[Instructional text] You will only have an Online Account Number, or OAN, if you previously filed a form that has a receipt number that begins with IOE. If you filed the form online, you can find your OAN in your account profile. If you mailed us the form, you can find your OAN at the top of the Account Access Notice we sent you.

If you do not have a receipt number that begins with IOE, you do not have an OAN.

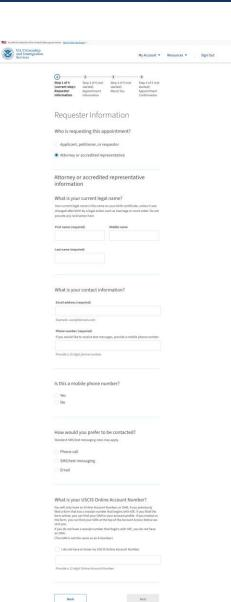
(The OAN is not the same as an A-Number)

[Checkbox] I do not have or know my USCIS Online Account Number.

[Text field]

[Help text] Provide a 12-digit Online Account Number.

[Primary button] Next [Secondary button] Back





ADIT Stamp Flow

ADIT Stamp

[H1] Appointment Request Details

[Body] What type of appointment are you requesting? [Radio button options] ADIT Stamp **(Selected)**, Emergency Advance Parole (EAP), Immigration Judge Grants, Other

[Body] When do you need to have your proof of status for work, travel, or other benefits? You have proof of status if you have a valid, unexpired I-551 Permanent Resident Card (Green Card), a machine-readable Immigrant Visa (MRV) with a CBP Admission Stamp, a Temporary Resident Stamp (ADIT Stamp) contained in a passport or on Form I-94, or a valid re-entry permit.

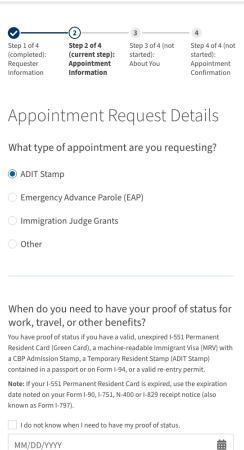
Note: If your I-551 Permanent Resident Card is expired, use the expiration date noted on your Form I-90, I-751, N-400 or I-829 receipt notice (also known as Form I-797).

[Checkbox] I do not know when I need to have my proof of status. [Date field] MM/DD/YYYY

[Primary button] Next [Secondary button] Back

■ An official website of the United States government Here's how you know >

U.S. Citizenship and Immigration My Account ▼ Resources ▼ Sign Out



Back

ADIT Stamp

[H1] Appointment Request Details

[Body] What type of appointment are you requesting? [Radio button options] ADIT Stamp (Selected), Emergency Advance Parole (EAP), Immigration Judge Grants, Other

[Body] When do you need to have your proof of status for work, travel, or other benefits? You have proof of status if you have a valid, unexpired I-551 Permanent Resident Card (Green Card), a machine-readable Immigrant Visa (MRV) with a CBP Admission Stamp, a Temporary Resident Stamp (ADIT Stamp) contained in a passport or on Form I-94, or a valid re-entry permit.

Note: If your I-551 Permanent Resident Card is expired, use the expiration date noted on your Form I-90, I-751, N-400 or I-829 receipt notice (also known as Form I-797).

[Checkbox] I do not know when I need to have my proof of status. [Date field] MM/DD/YYYY (Filled)

[Text field label] Provide an explanation. [Text field]

[Body] What day(s) of the week would you prefer to come into the field office for your appointment? Select your preferred day of the week for an appointment from the following options. Due to the limited availability of appointments, we may not be able to accommodate your requested day, but we will take it into consideration. [Checkbox options]Monday, Tuesday, Wednesday, Thursday, Friday, No preference

[Body] What time of the day would you prefer to have your appointment? [Radio button options] Morning, Afternoon (Selected), No preference

[Primary button] Next [Secondary button] Back



ADIT Stamp

[H1] ADIT Stamp Appointment Request

[H2] About You

[Body] To confirm your appointment request details, enter the information requested below. We need your telephone number in case we need to contact you about your appointment.

What is your legal name?

[Instructional text] Your current legal name is the name on your birth certificate, unless it was changed after birth by a legal action such as marriage or court order. Do not provide any nicknames here.

[Text field] First name (required)

[Text field] Middle name

[Text field] Last name (required)

[Text field label] What is your date of birth? (required)

[Help text] MM/DD/YYYY

[Text field label] What is your ZIP code? (required)

[Help text] Provide a 5 or 9-digit ZIP code.

[Dropdown label] What is your country of birth? (required)

[Dropdown]

What is your receipt number or A-Number?

[Blue alert body] You must provide your receipt number or A-Number to submit your request.

[Text field label] Receipt number of your related application, petition, or request?

[Help text] Provide a 13-character receipt number, beginning with 3 capitalized letters followed by 10 digits.

[Text field label] A-Number

[Help text] Provide a 7, 8, or 9-digit number. If your A-Number is fewer than 9 digits, the system will automatically add zero(s) after the "A" and before the first digit so there is a total of 9 digits, for example: A-001234567.

What is your contact information?

[Text field label] Email address (required)

[Text field label] Confirm your email address (required)

[Text field label] Phone number (required)

[Body] Do you have additional family members who need the service you selected?

[Radio button options] Yes (Selected)/No

[Body] Information of additional family members

Enter the information for your family member(s) who also need the service.

[Button label] + Add family member

[Primary button] Next [Secondary button] Back





Appointment Confirmation

[H1] Review Your Appointment Request

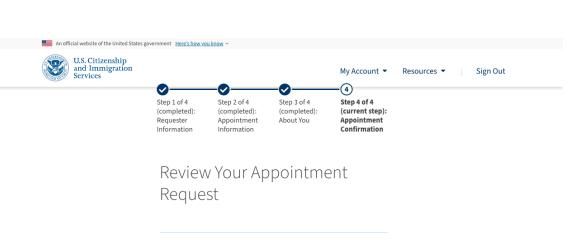
[H2] Your information

[Body] Name (required) Date of birth Family name (last name) Phone number Country of birth Email address (required)

[H2] Your appointment information

[Body] Appointment type A-Number Receipt number(s) Number attending (Including you)

[Button] Back [Button] Submit



Phone Number

222-222-2222

Your information

Name (required) Date of birth 01/01/2001 Pdo not have a first name

Family name (last name)

Hyphenated-Lastname

Country of Birth

United States

Email Address

Email@domain.com

Appointment Type ADIT Stamp

Your appointment information

000456789

IOE100000000

Receipt number(s)

A-Number

Number Attending (including you)

Back

Submit

Appointment Confirmation

[H1] Your Request Has Been Submitted

[Body] While we are happy to receive your request for an appointment, USCIS may be able to resolve your request without the need for an in-person appointment. USCIS Contact Center will contact you within 3-5 business days either by email or phone in reference to Service Item number XXX1234. If by phone, calls begin at 7:00 AM local time.

To verify the return call is coming from USCIS, the number on your caller ID will be 202-838-2104. If you provided a cell number for your return call, you may want to add this number as a USCIS contact in your phone. If you do not receive an email or call within 3-5 business days, make sure you check your spam folder before reaching back out to us.

An official website of the United States government Here's how you know



My Account ▼ Resources ▼ Sign Out



Your request has been submitted

While we are happy to receive your request for an appointment, USCIS may be able to resolve your request without the need for an in-person appointment. USCIS Contact Center will contact you within 3-5 business days either by email or phone in reference to Service Item number XXX1234. If by phone, calls begin at 7:00 AM local time.

To verify the return call is coming from USCIS, the number on your caller ID will be 202-838-2104. If you provided a cell number for your return call, you may want to add this number as a USCIS contact in your phone. If you do not receive an email or call within 3-5 business days, make sure you check your spam folder before reaching back out to us.



ADIT Stamp Red Flow

ADIT Stamp Red Flow

[H1] Appointment Request Details

[Body] What type of appointment are you requesting? [Radio button options] ADIT Stamp **(Selected)**, Emergency Advance Parole (EAP), Immigration Judge Grants, Other

[Body] When do you need to have your proof of status for work, travel, or other benefits? You have proof of status if you have a valid, unexpired I-551 Permanent Resident Card (Green Card), a machine-readable Immigrant Visa (MRV) with a CBP Admission Stamp, a Temporary Resident Stamp (ADIT Stamp) contained in a passport or on Form I-94, or a valid re-entry permit.

Note: If your I-551 Permanent Resident Card is expired, use the expiration date noted on your Form I-90, I-751, N-400 or I-829 receipt notice (also known as Form I-797).

[Checkbox] I do not know when I need to have my proof of status. (Checked) [Date field] MM/DD/YYYY (Disabled)

[If user selects checkbox 'I do not know my expiration date' OR if user inputs date more than 60 days away] [Red alert heading] You cannot request an appointment online at this time [Red alert body] Contact the USCIS Contact Center at 800-375-5283 (TTY 800-767-1833) to submit your request.

[Primary button]Next (Disabled)
[Secondary button]Back

U.S. Citizenship and Immigration Services My Account ▼ Resources ▼ | Sign Out



An official website of the United States government Here's how you know

Appointment Request Details

Mhat type of	appointment ar	e you requesting?

•	ADIT Stamp
	Emergency Advance Parole (EAP)
	Immigration Judge Grants
	Other

When do you need to have your proof of status for work, travel, or other benefits?

You have proof of status if you have a valid, unexpired I-551 Permanent Resident Card (Green Card), a machine-readable Immigrant Visa (MRV) with a CBP Admission Stamp, a Temporary Resident Stamp (ADIT Stamp) contained in a passport or on Form I-94, or a valid re-entry permit.

Note: If your I-551 Permanent Resident Card is expired, use the expiration date noted on your Form I-90, I-751, N-400 or I-829 receipt notice (also known as Form I-797).

You cannot request			
this time	ап аррс	intment o	online at
Contact the USCIS Contact Cen 800-767-1833) to submit your re			283 (TTY

ADIT Stamp Red Flow

[H1] Appointment Request Details

[Body] What type of appointment are you requesting? [Radio button options] ADIT Stamp (Selected), Emergency Advance Parole (EAP), Immigration Judge Grants, Other


[Body] When do you need to have your proof of status for work, travel, or other benefits? You have proof of status if you have a valid, unexpired I-551 Permanent Resident Card (Green Card), a machine-readable Immigrant Visa (MRV) with a CBP Admission Stamp, a Temporary Resident Stamp (ADIT Stamp) contained in a passport or on Form I-94, or a valid re-entry permit.

Note: If your I-551 Permanent Resident Card is expired, use the expiration date noted on your Form I-90, I-751, N-400 or I-829 receipt notice (also known as Form I-797).

[Checkbox] I do not know when I need to have my proof of status. [Date field] MM/DD/YYYY

[If user inputs date within 10 days from today's date]
[Red alert heading] You cannot request an appointment online at this time
[Red alert body] The date you selected is within ten days. You must contact the USCIS Contact Center at 800-375-5283 (TTY 800-767-1833) to submit your appointment request.

[Primary button]Next (Disabled)
[Secondary button]Back





App	pointment Request Detai	ls
What	type of appointment are you requestin	g?
ADI	IT Stamp	
○ Em	nergency Advance Parole (EAP)	
O Imr	migration Judge Grants	
Oth	her	
	n do you need to have your proof of stat s, travel, or other benefits?	us for
Resident a CBP Ac	re proof of status if you have a valid, unexpired I-551 Perman It Card (Green Card), a machine-readable Immigrant Visa (N dmission Stamp, a Temporary Resident Stamp (ADIT Stamp ed in a passport or on Form I-94, or a valid re-entry permit.	IRV) with
Note: If y	your I-551 Permanent Resident Card is expired, use the exp ted on your Form I-90, I-751, N-400 or I-829 receipt notice (a as Form I-797).	
l do	o not know when I need to have my proof of status.	
11/15	5/2023	曲
9	You cannot request an appointment online at this time	
	The date you selected is within ten days. You must contact USCIS Contact Center at 800-375-5283 (TTY 800-767-1833 submit your appointment request.	
_		



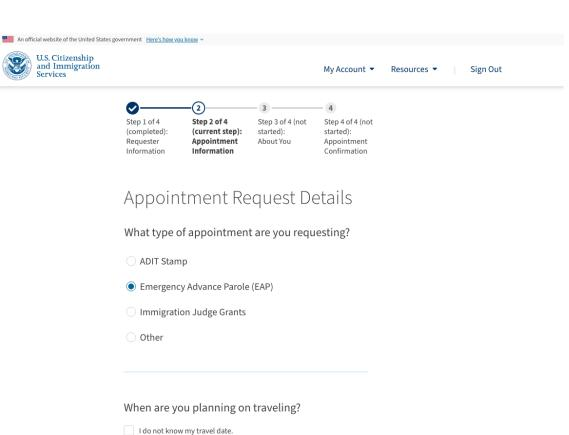
Emergency Advance Parole (EAP)

[H1] Appointment Request Details

[Body] What type of appointment are you requesting? [Radio button options] ADIT Stamp, Emergency Advance Parole (EAP) (Selected), Immigration Judge Grants, Other

[Body] When are you planning on traveling? [Checkbox] I do not know my travel date. [Text field] MM/DD/YYYY

[Primary button] Next [Secondary button] Back



曲

Services

MM/DD/YYYY

Back

Emergency Advance Parole (EAP)

[H1] Appointment Request Details

[Body] What type of appointment are you requesting?
[Radio button options] ADIT Stamp, Emergency Advance Parole (EAP) (Selected), Immigration Judge Grants, Other

[Body] When are you planning on traveling? [Checkbox] I do not know my travel date. [Text field] MM/DD/YYYY (Filled)

[Body] Do you have proof of the emergency to support your need to travel? Bring the following documents to your appointment:

- Your Appointment Notice, which can be printed from our website;
- Proof of eligibility (evidence of current status or pending application, petition, or request);
- Proof of the emergency such as medical documentation, death certificate, or other documents;
- Proof of relationship (if applicable); and
- A completed Form I-131, Application for Travel Document, with payment (if payment is required).

Note: If the document is in any other language than English, it must be accompanied by a Certified English Translation.

Payment if you file at a field office: You cannot pay fees with a money order or cashier's check when filing at a field office. You can only pay with a personal check, debit card, credit card, a reloadable prepaid credit or debit card.

[Radio buttons] Yes (Selected)/No

[Text field label] Provide an explanation. [Text field]

[Body] What day(s) of the week would you prefer to come into the field office for your appointment? Select your preferred day of the week for an appointment from the following options. Due to the limited availability of appointments, we may not be able to accommodate your requested day, but we will take it into consideration. [checkboxes] Monday, Tuesday, Wednesday, Thursday, Friday, No preference

[Body] What time of day would you prefer to have your appointment? [Radio buttons] Morning, Afternoon (Selected), No preference

[Primary button] Next [Secondary button] Back



Emergency Advance Parole (EAP)

[H1] Emergency Advance Parole (EAP) Appointment Request

[H2] About You

[Body] To confirm your appointment request details, enter the information requested below. We need your telephone number in case we need to contact you about your appointment.

What is your legal name?

[Instructional text] Your current legal name is the name on your birth certificate, unless it was changed after birth by a legal action such as marriage or court order. Do not provide any nicknames here.

[Text field] First name (required)

[Text field] Middle name

[Text field] Last name (required)

[Text field label] What is your date of birth? (required)

[Help text] MM/DD/YYYY

[Text field label] What is your ZIP code? (required)

[Help text] Provide a 5 or 9-digit ZIP code.

[Dropdown label] What is your country of birth? (required)

[Dropdown]

What is your receipt number or A-Number?

[Blue alert body] You must provide your receipt number or A-Number to submit your request.

[Text field label] Receipt number of your related application, petition, or request

[Help text] Provide a 13-character receipt number, beginning with 3 capitalized letters followed by 10 digits.

[Text field label] A-Number

[Help text] Provide a 7, 8, or 9-digit number. If your A-Number is fewer than 9 digits, the system will automatically add zero(s) after the "A" and before the first digit so there is a total of 9 digits, for example: A-001234567.

What is your contact information?

[Text field label] Email address (required)

[Text field label] Confirm your email address (required)

[Text field label] Phone number (required)

[Body] Do you have additional family members who need the service you selected?

[Radio button options] Yes (Selected)/No

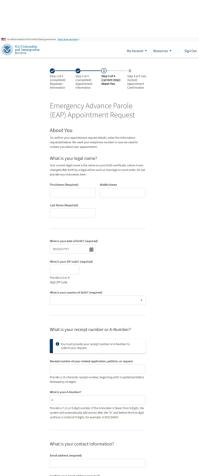
[Body] Information of additional family members

Enter the information for your family member(s) who also need the service.

[Button label] + Add family member

[Primary button] Next

[Secondary button] Back



the service you selected?



Appointment Confirmation

[H1] Review Your Appointment Request

[H2] Your information

[Body] Name (required) Date of birth Family name (last name) Phone number Country of birth Email address (required)

[H2] Your appointment information

[Body] Appointment type A-Number Receipt number(s) Number attending (including you)

[Button] Back [Button] Submit An official website of the United States government Here's how you know ~ U.S. Citizenship and Immigration Services

My Account ▼ Resources ▼

Sign Out



Review Your Appointment Request

Your information

Name Date of birth 01/01/2001 I do not have a first name Family name (last name) Phone Number Hyphenated-Lastname 222-222-2222

Email Address Email@domain.com

Your appointment information

Appointment Type Emergency Advance Parole (EAP)

A-Number 000456789

Receipt number(s) IOE100000000

Number Attending (including you)

Back

Appointment Confirmation

[H1] Your Request Has Been Submitted

[Body] While we are happy to receive your request for an appointment, USCIS may be able to resolve your request without the need for an in-person appointment. USCIS Contact Center will contact you within 3-5 business days either by email or phone in reference to Service Item number XXX1234. If by phone, calls begin at 7:00 AM local time.

To verify the return call is coming from USCIS, the number on your caller ID will be 202-838-2104. If you provided a cell number for your return call, you may want to add this number as a USCIS contact in your phone. If you do not receive an email or call within 3-5 business days, make sure you check your spam folder before reaching back out to us.

An official website of the United States government Here's how you know



My Account ▼

Resources *

Sign Out



Your request has been submitted

While we are happy to receive your request for an appointment, USCIS may be able to resolve your request without the need for an in-person appointment. USCIS Contact Center will contact you within 3-5 business days either by email or phone in reference to Service Item number XXX1234. If by phone, calls begin at 7:00 AM local time.

To verify the return call is coming from USCIS, the number on your caller ID will be 202-838-2104. If you provided a cell number for your return call, you may want to add this number as a USCIS contact in your phone. If you do not receive an email or call within 3-5 business days, make sure you check your spam folder before reaching back out to us.



[H1] Appointment Request Details

[Body] What type of appointment are you requesting? [Radio button options] ADIT Stamp, Emergency Advance Parole (EAP) (Selected), Immigration Judge Grants, Other

[Body] When are you planning on traveling? [Checkbox] I do not know my travel date. (Checked) [Text field] MM/DD/YYYY (Disabled)

[If user selects 'I do not know my travel date.']

[Red alert heading] You cannot request an appointment at this time

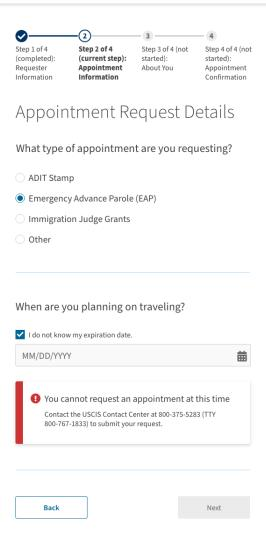
[Red alert body] Contact the USCIS Contact Center at 800-375-5283 (TTY 800-767-1833) to submit your request.

[Primary button] Next (Disabled)

[Secondary button] Back

■ An official website of the United States government Here's how you know >

U.S. Citizenship and Immigration
Services My Account ▼ Resources ▼ Sign Out



[H1] Appointment Request Details

[Body] What type of appointment are you requesting? [Radio button options] ADIT Stamp, Emergency Advance Parole (EAP) (Selected), Immigration Judge Grants, Other

[Body] When are you planning on traveling? [Checkbox] I do not know my travel date. [Text field] MM/DD/YYYY

[If travel date is less than 10 days away from time of request]
[Red alert heading] You cannot request an appointment online at this time
[Red alert body] The date you selected is within ten days. You must contact the USCIS Contact Center at 800-375-5283 (TTY 800-767-1833) to submit your appointment request.

[Primary button] Next (Disabled)
[Secondary button] Back

■ An official website of the United States government Here's how you know ~

U.S. Citizenship and Immigration Services My Account ▼ Resources ▼ Sign Out



Appointment Request Details

What type of appointment are you requesting?

rnat type of appointment are you requesting?				
ADIT Stamp				
Emergency Advance Parole (EAP)				
Immigration Judge Grants				
Other				
hen are you planning on traveling?				
I do not know my travel date.				
09/21/2023				
 You cannot request an appointment online at this time 				
The date you selected is within ten days. You must contact the USCIS Contact Center at 800-375-5283 (TTY 800-767-1833) to submit your appointment request.				

[H1] Appointment Request Details

[Body] What type of appointment are you requesting? [Radio button options] ADIT Stamp, Emergency Advance Parole (EAP) (Selected), Immigration Judge Grants, Other

[Body] When are you planning on traveling? [Checkbox] I do not know my travel date. [Text field] MM/DD/YYYY

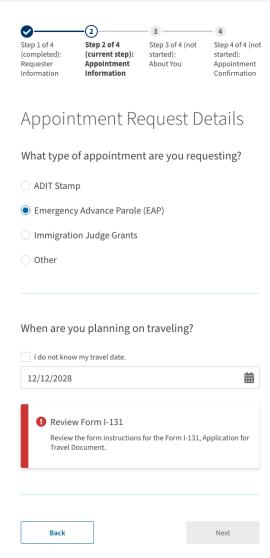
[If user enters travel date more than 90 days away from time of request]
[Red alert heading] Review Form I-131

[Red alert body] Review the form instructions for the Form I-131, Application for Travel Document.

[Primary button] Next (Disabled)
[Secondary button] Back

■ An official website of the United States government Here's how you know >

U.S. Citizenship and Immigration Services My Account ▼ Resources ▼ | Sign Out



[H1] Appointment Request Details

[Body] What type of appointment are you requesting? [Radio button options] ADIT Stamp, Emergency Advance Parole (EAP) (Selected), Immigration Judge Grants, Other

[Body] When are you planning on traveling? [Checkbox] I do not know my travel date. [Text field] MM/DD/YYYY

[Body] Do you have proof of the emergency to support your need to travel? Bring the following documents to your appointment:

- Your Appointment Notice, which can be printed from our website;
- Proof of eligibility (evidence of current status or pending application, petition, or request);
- Proof of the emergency such as medical documentation, death certificate, or other documents;
- Proof of relationship (if applicable); and
- A completed Form I-131, Application for Travel Document, with payment (if payment is required).

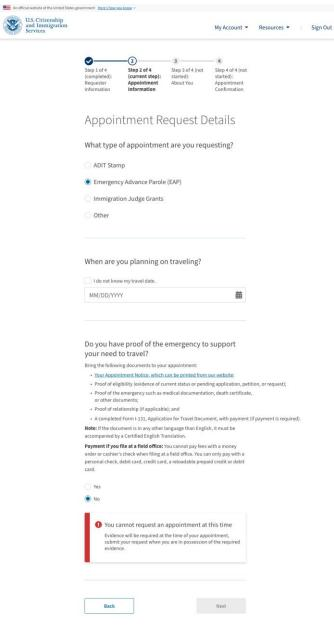
Note: If the document is in any other language than English, it must be accompanied by a Certified English Translation.

Payment if you file at a field office: You cannot pay fees with a money order or cashier's check when filing at a field office. You can only pay with a personal check, debit card, credit card, a reloadable prepaid credit or debit card.

[Radio buttons] Yes/No (Selected)

[If user selects 'No' to 'Do you have proof of the emergency...']
[Red alert heading] You cannot request an appointment at this time
[Red alert body] Evidence will be required at the time of your appointment, submit your request when you are in possession of the required evidence.

[Primary button] Next (Disabled)
[Secondary button] Back



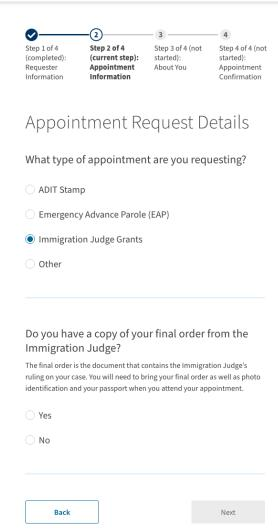


Immigration Judge Grants Flow

Immigration Judge Grants

[H1] Appointment Request Details

[Body] What type of appointment are you requesting? [Radio button options] ADIT Stamp, Emergency Advance Parole (EAP), Immigration Judge Grants (Selected), Other

[Primary button] Next [Secondary button] Back 

Immigration Judge Grants

[H1] Appointment Request Details

[Body] What type of appointment are you requesting? [Radio button options] ADIT Stamp, Emergency Advance Parole (EAP), Immigration Judge Grants (Selected), Other

[Body] Do you have a copy of your final order from the Immigration Judge?

The final order is the document that contains the Immigration Judge's ruling on your case. You will need to bring your final order as well as your passport or other photo identification when you attend your appointment.

[Radio button options] Yes (Selected)No

[Text field label] Provide an explanation. [Text field]

[Body] What day(s) of the week would you prefer to come into the field office for your appointment? Select your preferred day of the week for an appointment from the following options. Due to the limited availability of appointments, we may not be able to accommodate your requested day, but we will take it into consideration. [checkboxes] Monday, Tuesday, Wednesday, Thursday, Friday, No preference

[Body] What time of the day would you prefer to have your appointment? [Radio buttons] Morning, Afternoon (Selected), No preference

[Primary button] Next [Secondary button] Back





Immigration Judge Grants

[H1] Immigration Judge Grants Appointment Request

[H2] About You

[Body] To confirm your appointment request details, enter the information requested below. We need your phone number in case we need to contact you about your appointment.

What is your legal name?

[Instructional text]Your current legal name is the name on your birth certificate, unless it was changed after birth by a legal action such as marriage or court order. Do not provide any nicknames here.

[Text field] First name (required)

[Text field] Middle name

[Text field] Last name (required)

[Text field label] What is your date of birth? (required)

[Help text] MM/DD/YYYY

[Text field label] What is your ZIP code? (required)

[Help text] Provide a 5 or 9-digit ZIP code.

[Dropdown label] What is your country of birth? (required)

[Dropdown]

What is your receipt number or A-Number?

[Blue alert body] You must provide your receipt number or A-Number to submit your request.

[Text field label] Receipt number of your related application, petition, or request

[Help text] Provide a 13-character receipt number, beginning with 3 capitalized letters followed by 10 digits.

[Text field label] A-Number

[Help text] Provide a 7, 8, or 9-digit number. If your A-Number is fewer than 9 digits, the system will automatically add zero(s) after the "A" and before the first digit so there is a total of 9 digits, for example: A-001234567.

What is your contact information?

[Text field label] Email address (required)

[Text field label] Confirm your email address (required)

[Text field label] Telephone number (required)

[Body] Do you have additional family members who need the service you selected?

[Radio button options] Yes (Selected)/No

[Body] Information of additional family members

Enter the information for your family member(s) who also need the service.

[Button label] + Add family member

[Primary button] Next

[Secondary button] Back



000 1 074	Siep 2 of 4	3 Strp 3 of 4	- 4
tep 1 of 4 completed): requester iformation	Step 2 of 4 (completed): Appointment Information	Step 3 of 4 (current step): About You	Step 4 of 4 (no started): Appointment Confirmation
	ration Ju ntment R	dge Gran equest	ts
About You	u		
o confirm your equested below ou about your r	appointment reques s. We need your phor appointment.	t details, enter the infi renumber in case we	ormation need to contact
What is you	ur legal name?		te, unless it was out order. Do no
rovide any reck irst Name (Req		Hiddle Name	
ast Name (Reg	oired)		
MAK IS YOUR DAY	te of birth? (required		
that is your ZIF	Poode? (required)		
rovide a 5 or 5- light ZIP code.			
	untry of birth? (requ	ired)	
O You mu submit	st provide your recei your request.	pt number or A Kumb	erta
eceipt number	of your related peti	tion, application, or r	equest
rovide a 13-cha ollowed by to d	scacter receipt numb ligits.	ec, beginning with 3 ca	pitalized letters
rhat is your A-b A-	Sumber?		
rovide a 7, 8, or ystem will auto o there is a tota	r S-digit number. If th enatically add zero(s if of 9 digits, for exam	e A-Number is fewer to after the "A" and before gie: A-001234567.	han 9 digits, the ore the first digit
What is you	ur contact info	rmation?	
mail address (r	required)		
	nall address (requin		
onfirm your er	nell address (require	4	
bone number ((required)		
o you hav he service	e additional f you selected	amily member	s who need
Yes No			
	n of additiona	l family memb	ers need the service
+ Add family	member		

Appointment Confirmation

[H1] Review Your Appointment Request

[H2] Your information

[Body]
Name (required)
Date of birth
Family name (last name)
Phone number
Country of birth
Email address (required)

[H2] Your appointment information

[Body]
Appointment type
A-Number
Receipt number(s)
Number attending (including you)

[Button] Back [Button] Submit An official website of the United States government Here's how you know ~



My Account ▼ Resources ▼

Sign Out



Review Your Appointment Request

Your information

Name Date of birth
2do not have a first name 01/01/2001
Family name (last name) Phone Number

Family name (last name) Phone Number
Hyphenated-Lastname 222-2222

Email Address Email@domain.com

Your appointment information

Appointment Type Immigration Judge Grant

A-Number 000456789

Receipt number(s)

Number Attending (including you)

Back

Submit

Appointment Confirmation

[H1] Your Request Has Been Submitted

[Body] While we are happy to receive your request for an appointment, USCIS may be able to resolve your request without the need for an in-person appointment. USCIS Contact Center will contact you within 3-5 business days either by email or phone in reference to Service Item number XXX1234. If by phone, calls begin at 7:00 AM local time.

To verify the return call is coming from USCIS, the number on your caller ID will be 202-838-2104. If you provided a cell number for your return call, you may want to add this number as a USCIS contact in your phone. If you do not receive an email or call within 3-5 business days, make sure you check your spam folder before reaching back out to us.

An official website of the United States government Here's how you know



My Account ▼ Resources ▼ Sign Out



Your request has been submitted

While we are happy to receive your request for an appointment, USCIS may be able to resolve your request without the need for an in-person appointment. USCIS Contact Center will contact you within 3-5 business days either by email or phone in reference to Service Item number XXX1234. If by phone, calls begin at 7:00 AM local time.

To verify the return call is coming from USCIS, the number on your caller ID will be 202-838-2104. If you provided a cell number for your return call, you may want to add this number as a USCIS contact in your phone. If you do not receive an email or call within 3-5 business days, make sure you check your spam folder before reaching back out to us.



Immigration Judge Grants Red Flow

Immigration Judge Grants Red Flow

[H1] Appointment Request Details

[Body] What type of appointment are you requesting? [Radio button options] ADIT Stamp, Emergency Advance Parole (EAP), Immigration Judge Grants (Selected), Other

[Body] Do you have a copy of your final order from the Immigration Judge?

[Instructional text] The final order is the document that contains the Immigration Judge's ruling on your case. You will need to bring your final order as well as photo identification and your passport when you attend your appointment. [Radio button options] Yes, No (Selected)

[If user selects 'No' for 'Do you have a copy of...']
[Red alert heading] You cannot request an appointment at this time
[Red alert body] Submit your request when you are in possession of the final order issued by the Immigration Judge.

[Primary button] Next (Disabled) [Secondary button] Back

An official website of the United States government Here's how you know U.S. Citizenship and Immigration Services

My Account ▼ Resources ▼ Sign



Appointment Request Details

What type	of appointment are y	ou requesting

) ADI	T Stamp
) Eme	ergency Advance Parole (EAP)
) lmn	nigration Judge Grants
Oth	er
mmig he final uling on	u have a copy of your final order from the gration Judge? order is the document that contains the Immigration Judge's your case. You will need to bring your final order as well as photo tition and your passport when you attend your appointment.
0	You cannot request an appointment at this time Submit your request when you are in possession of the final order issued by the Immigration Judge.

Back

Next



Other Flow



Other Red Flow

Other Red Flow

[H1] Appointment Request Details

[Body] What type of appointment are you requesting? [Radio button options] ADIT Stamp, Emergency Advance Parole (EAP), Immigration Judge Grants, Other (Selected)

[Red alert heading] You must contact the USCIS Contact Center

[Red alert body] If you are requesting a service that is not related to an ADIT Stamp, Emergency Advance Parole, or an Immigration Judge Grant, you must contact the USCIS Contact Center at 800-375-5283 (TTY 800-767-1833) to submit your request. You cannot submit a request online.

[Primary button] Next (Disabled)

[Secondary button] Back

An official website of the United States government Here's how you know



My Account ▼ Resources ▼



Appointment Request Details

What type of appointment are you requesting?
ADIT Stamp
Emergency Advance Parole (EAP)
Immigration Judge Grants
Other
What is the reason for your appointment? Please select the reason from the list. Other reason for an appointment
_
1 You must contact the USCIS Contact Center If you are requesting a service that is not related to an ADIT Stamp, Emergency Advance Parole, or an Immigration Judge Grant, you must contact the USCIS Contact Center at 800-375-5283 (TTY 800-767-1833) to submit your request. You cannot submit a request online.

Back



Add A Family Member Flow

Add A Family Member

[H1] Add A Family Member

[H3] What is their legal name?

[Instructional text] Their current legal name is the name on their birth certificate, unless it was changed after birth by a legal action such as marriage or court order. Do not provide nicknames here.

[Text field] First name (required)

[Text field] Last name (required)

[Body] What is their date of birth? [Text field] MM/DD/YYY

[Body] What is their country of birth?

[Dropdown]

[Body] What is their A-Number?


[Text field] A-

[Help text] Provide a 7, 8, or 9-digit number. If the A-Number is fewer than 9 digits, the system will automatically add zero(s) after the "A" and before the first digit so there is a total of 9 digits, for example: A-001234567.

[Body] What is the receipt number of their related application, petition, or request? [Help text] Provide a 13-character receipt number, beginning with 3 capitalized letters followed by 10 digits.

[Body] What is your relationship to this family member? [Text field]

[Primary button]Save entry [Secondary button]Cancel





Add A Family Member

What is their legal name?

changed after birth by a legal action such as marriage or court order. Do not

First name (required)	Last name (required)
What is their date of birtl	n? (required)
MM/DD/YYYY	

What is	their	country	of birth?	(required)

		•
What is their A-Number?		

A-	
Provide a 7, 8, or 9-digit number. If the A-Number	
system will automatically add zero(s) after the "A"	
so there is a total of 9 digits, for example: A-00123	

What is the receipt number of their related petit	ion
or application?	

Provide a 13-character receipt number, beginning with 3 capitalized letter followed by 10 digits.	s

What is your relationship to this family member?

Save Entry Cancel



Unhappy Path

Appointment Confirmation Red Flow

[IF request fails to send]

[Red alert heading] We did not receive your request

[Red alert body] There was an unexpected interruption during the submission. You may try submitting your request again by using the back button to return to the previous page, then proceed to this page again to re-submit. You may also try starting a new request at a later time.

[H1] Review Your Appointment Request

[H2] Your information

[Body] Name (required) Date of birth Family name (last name) Phone number Country of birth Email address (required)

[H2] Your appointment information

[Body] Appointment type A-Number Receipt number(s) Number attending (including you)

[Button] Back [Button] Submit (Disabled) An official website of the United States government Here's how you know >



My Account ▼ Resources ▼ | Sign Out



We did not receive your request

There was an unexpected interruption during the submission. You may try submitting your request again by using the back button to return to the previous page, then proceed to this page again to re-submit. You may also try starting a new request at a

Date of hirth

01/01/2001

Review Your Appointment Request

Your information

Name (required) ₽do not have a first name

Family name (last name) Phone Number 222-222-2222

Hyphenated-Lastname Country of Birth

United States

Email Address Email@domain.com

Your appointment information

Appointment Type

ADIT Stamp

A-Number 000456789

Receipt number(s)

IOE100000000

Number Attending (including you)

Appointment Confirmation Red Flow

[IF duplicate pending appointment]

[Red alert heading] You cannot submit another request for this type of appointment.

[Red alert body] You already submitted a request for this type of appointment. You must attend or <u>cancel your confirmed appointment</u> before you can submit another request. If you need to reschedule your appointment, contact the USCIS Contact Center at 1 (800). 375-5283. [link goes to https://my.uscis.gov/en/appointment/v2/manage]

[H1] Review Your Appointment Request

[H2] Your information

[Body]
Name (required)
Date of birth
Family name (last name)
Phone number
Country of birth
Email address (required)

[H2] Your appointment information

[Body]
Appointment type
A-Number
Receipt number(s)
Number attending (including you)

[Button] Back [Button] Submit ■ An official website of the United States government Hear's how you know >

U.S. Citizenship and Immigration

My Account ▼ Resources ▼ Sign Out





Review Your Appointment Request

Your information

Name (required)

2do not have a first name

Date of birth
01/01/2001

Family name (last name)
Hyphenated-Lastname

222-2222222

Country of Birth United States

Email Address Email@domain.com

Your appointment information

Appointment Type
ADIT Stamp

A-Number 000456789

Receipt number(s

IOE100000000

Number Attending (including you)

Back

Submit