OT21-2103 Success Stories

Form Approved

OMB No. 0920-1282

Expiration Date 08/31/2026



The CDC OT21-2103 Team is collecting success stories that highlight sample achievements of OT21-2103 recipients expending awarded funds and performing their proposed activities in accordance with this funding opportunity. **This effort is optional and not required as part of the grant funding agreement.**

This success story form allows writers to highlight and share how an OT21-2103 recipient is leveraging the grant resources to address COVID-19 related health disparities and advance health equity by expanding state, local, US territorial, and freely associated state health department capacity and services.

Tips for a strong success story

- · Review the guidance document for more context and tips.
- · Reference the optional "prompts to get started" and "questions" as guides and starting points to your story.
- Assume the reader does not have much context about recipients and efforts related to the OT21-2103 grant.
- . Include content in a story telling manner; avoid listing activities and copy and pasting content without tailoring to tell a meaning story.

Form Instructions

- . If possible, use Chrome as the browser while completing this form.
- · Each success story may take an average of about 6 hours to develop content and submit this form.
- · Feel free to draft the responses in a separate tool, like a Word Document, then copy and paste once ready to submit.
- . Select "Save & Return" option to avoid losing work and especially before switching tasks.
- If you select the "Save & Return" option, then a new page will open with a unique URL link for the draft, so that the writer may return
 to continue editing and to share the draft with chosen collaborators or reviewers.
 - You may copy and paste the link for your records.
 - We recommend entering your email address to receive the link via email as well.
- If you select "Submit", then you will have the option to download a PDF version. An email with the PDF will also be provided to the submitter's email.
 - Please be sure to obtain the necessary reviews, approvals, and/or clearance from the recipient organization before submitting the success story.

CDC estimates the average public reporting burden for this collection of information as 370 minutes per response, including the time for reviewing instructions, searching existing data/information sources, gathering and maintaining the data/information needed, and completing and reviewing the collection of information. An agency may not conduct or sponsor, and a person is not required to respond to a collection of information unless it displays a currently valid OMB control number. Send comments regarding this burden estimate or any other aspect of this collection of information, including suggestions for reducing burden to CDC/ATSDR Information Collection Review Office, 1600 Clifton Road NE, MS H21-8, Atlanta, Georgia 30333; ATTN: PRA (0920-0879).

By clicking the checkbox you agree that any content and material shared in the success story may be used by CDC and partners.

-		
T.		

Did you use plain language?

Attachment B— OT21-2103 Success Stories Form- REDCap
Success Story Background
Answer the form questions below to build your success story.
1. Success Story Title Choose a tag line that is concise while highlighting the accomplishments you aim to share. * must provide value
Challenge
2. What COVID-19 related health disparity(ies) did the OT21-2103 recipient target to improve capacity and services that address COVID-19 health disparities and advance health equity? **Optional: Prompts to help get you started** **What were the circumstances related to the disparity(ies) before you applied OT21-2103 resources to address them? **How did the COVID-19 pandemic affect the health disparity(ies)?* **How does the health disparity affect the populations of focus you are trying to highlight?* **What other observations do you want the reader to know?*
Expand Optional: Before you move on to the next questions, you can use the checkboxes below to review your response.
Did you include proper details? Did you provide supportive information or data?
Did you trim excess content?
Did you break your response into a logical flow?
Did you use jargon?
Did you spell out acronyms?

0			

3. How has the recipient addressed COVID-19 related health disparity(ies) and/or advanced health equity through use of OT21-2103 resources?

For your reference, the intended outcomes of the grant are to:

reduce COVID-19-related health disparities, 2) improve and increase testing and contact tracing among populations at higher
risk and that are underserved, including racial and ethnic minority groups and people living in rural communities, and 3) improve
state, local, US territorial and freely associated state health department capacity and services to prevent and control COVID-19
infection (or transmission) among populations at higher risk and that are underserved, including racial and ethnic minority
groups and people living in rural communities.

Optional: Prompts to get started

- . How were the OT21-2103 resources (e.g., financial, technical assistance) leveraged?
- · Which of the three intended outcomes did the recipient target?
- · Is there anything unique about how the recipient used the resources?
- · How is the work advancing health equity?

800 charac	cters remaining	
Optional:	Expa Before you move on to the next questions, you can use the checkboxes below to review your response.	ma
0	Did you include proper details?)
0	Did you provide supportive information or data?	
0	Did you trim excess content?	
0	Did you break your response into a logical flow?	
0	Did you use jargon?)
•	Did you spell out acronyms?)
0	Did you use plain language?)

Impact 4. What is the impact of the recipient's efforts addressing COVID-19 health disparities and advancing health equity?

- Optional: Prompts to get started
 - · Will the positive implications of the efforts highlighted in the success story continue?
 - Is it likely that the highlighted outcomes will become long lasting?
 - . Is it likely that the highlighted outcome will continue in a positive direction?
 - · Has the work led to fostering relationships with non-traditional partners?
 - · Has the work increased collaboration to tackle the focus area(s) highlighted in the success story?
 - · Were there any unintended consequences, lessons learned, etc.?

900 sharestors are sister		
800 characters remaining	E	Expar
Ontingel Before you make the good questions	way and the sheek house heles to entire years	
Optional: Before you move on to the next questions,	, you can use the checkboxes below to review your response.	
Did you include proper details?		
		\leq
Did you provide supportive information of	or data?	
Did you trim excess content?		
		\preceq
Did you break your response into a logical	al flow?	
A S W S S S S S S S S S S		5
Did you use jargon?		J
Did you spell out acronyms?		
		\preceq
Did you use plain language?		

Success Story Support

Use the following section to upload files, submit hyperlinks, and enter additional text content for support.

5. Submit Files

Upload any supporting files (e.g., project photo, publication, promotional material).

Use the drop-down menu under material type to select the type of material that is associated with the file. Then use the upload file button to upload the file associated with the selected material.

	Material Type	Upload
Upload Set 1	V	⊥ <u>Upload file</u>
Upload Set 2	Testimonials Quote from partner/participant	♣ <u>Upload file</u>
Upload Set 3	Sample of materials produced Press Release	♣ <u>Upload file</u>
	Promotional materials	
6. Submit Hyperlinks	Project photo(s) Publication(e.g., news story, journal article)	
Share hyperlinks to supporting materials	Video/audio clip Other	e).

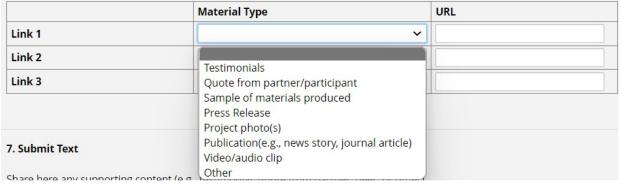
Screenshot above demonstrates the drop-down list included in this section of the form.

Attachment B— OT21-2103 Success Stories Form- REDCap

6. Submit Hyperlinks

Share hyperlinks to supporting materials (e.g., sample material, publication, press release).

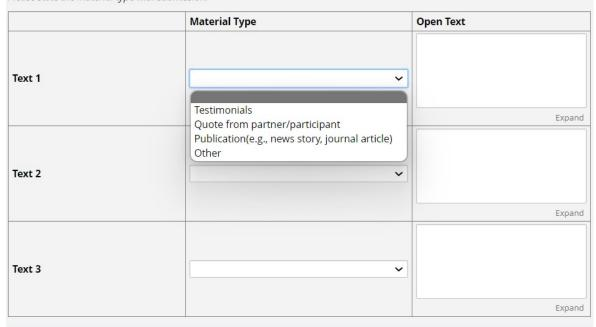
Use the drop-down menu under material type to select the type of material that is associated with the hyperlink. Then use the hyperlink space to copy and paste the URL to the stated material.



Screenshot above demonstrates the drop-down list included in this section of the form.

7. Submit Text

Share here any supporting content (e.g., testimonial, quote from partner, peer, or other). *Please state the material type with submission.*



Screenshot above demonstrates the drop-down list included in this section of the form.

Recipient Information

Answer the questions below to categorize the success story.

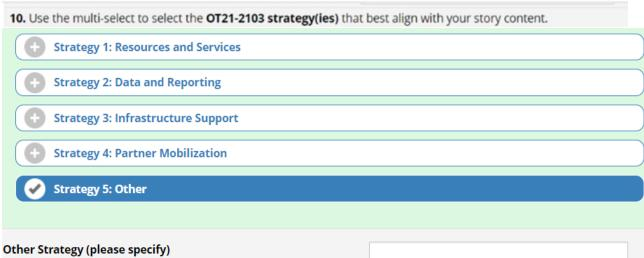
Attachment B— OT21-2103 Success Stories Form- REDCap



eenshot above demonstrates the drop-down list included in this section of the form.



Screenshot above demonstrates the drop-down list included in this section of the form.



Screenshot above demonstrates the branching logic if "Strategy 5: Other" is selected.

11. Use the multi-select to select the related population(s) of focus. Select all that apply. (Note: You may refer to the associated work plan activity for this information.)

Scr

Attachment B— OT21-2103 Success Stories Form- REDCap Adults aged 65 and over Lesbian, gay, bisexual, transgender and queer (LGBTQ+) persons Non-US-born persons People experiencing homelessness People experiencing mental illness People experiencing poverty People living in other congregate housing (not legally bound) People living in rural areas People who are incarcerated People with disabilities People with substance use disorders **Racial/Ethnic Populations Religious minority** Youth and young adults Other-please specify Use the multi-select to select all related ethnic population(s) American Indian or Alaska Native Asian **Black or African American** Hispanic or Latino Middle Eastern or North African Native Hawaiian or Pacific Islander White Screenshot above demonstrates the branching logic, if "Ethical/Racial Populations" is selected. Other-please specify Other Population Focus (if applicable)

Screenshot above demonstrates the branching logic, if "Other" is selected.

12. Use the multi-select to select the **applicable activity focus area(s)**.

+ Addressing mistrust or hesitancy
Communications
Community capacity/engagement
Contact tracing and case investigation
Council, community group, coalition or other working group
Culturally appropriate messaging
Data collection or analysis
Data systems infrastructure
Evaluation
Evidence-based policies, systems, and environmental strategies to address COVID-19
Health education
Health equity staffing
Health equity training
+ Healthcare
• Inclusive workforce
Mental and behavioral health
+ Organization infrastructure

Attachment B— OT21-2103 Success Stories Form- REDCap ✓ Partnerships Preventive care and disease management Programs/services/resources Quarantine and Isolation Social determinants of health Testing Vaccine administration support Other-please specify **Partnerships** Academic institutions Asian American and Pacific Islander Serving Institution Community-based and civic organizations Corporation, industry or private sector Correctional facilities and institutions Council, community group, coalition or other working group Faith-based organizations Federal agency (other than CDC) Governmental organizations focused on non-health services Healthcare providers Health-related organizations (e.g., pharmacies, testing centers, community health workers) Individual community members Local businesses and business community networks and organizations (e.g., employers, local chambers of commerce, small business community groups) Local governmental agencies and community leaders Local health department Mental or behavioral health Non-governmental organization

Attachment B— OT21-2103 Success Stories Form- REDCap
Rural health clinics and critical access hospitals
Schools/school districts
Social services providers
State health department
State Offices of Rural Health or equivalent
Tribes, tribal organizations
Other-please specify
Screenshot above demonstrates the branching logic, if "Partnerships" is selected.
Other Activity Focus (if applicable)
Screenshot above demonstrates the branching logic, if "Other" is selected.
Submission
 Please note that you can save a draft of the success story and return at any time. If you select Save & Return: A unique link will be provided so that you may return to the working draft. You can also share the link with chosen collaborators or reviewers. If you select Submit: A PDF copy of the story will be emailed to the email address you provided. If you have updates or edits to the content after the story is submitted, please contact OT21-2103Support@cdc.gov.
13. Submitter Name
* must provide value 14. Submitter Business Email Address
Submit
Save & Return Later