

Warm sun, shady tree, pillowy tufts of grass, it's the perfect place for a sweet summer nap... and ticks that carry Lyme disease. Protect yourself and your pets by doing regular tick checks. Remove attached ticks immediately and contact your doctor if you develop a rash or fever within weeks after a tick bite.

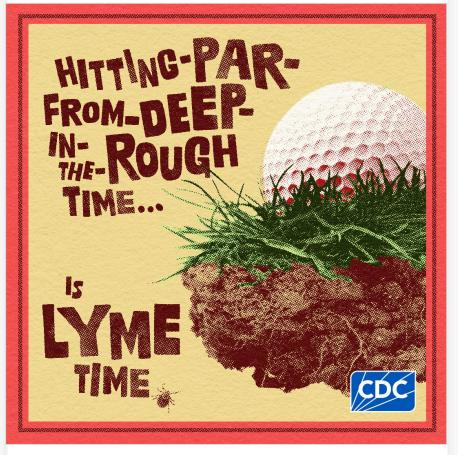
Learn how to protect against Lyme disease this season at

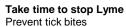
GDG.GOV/LYME





Don't play caddy to ticks out on the links. Use layered protection to prevent tick bites and stop Lyme disease.





Learn More

...



72 Comments 58 Shares





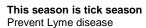




•••

Bird nerds, beware! Ticks that carry Lyme disease could be in your fave birdwatching spot. Learn how to stay protected.





Learn More



72 Comments 58 Shares







- 3 days in the wild
- ✓ 10 minutes treating clothes with permethrin

## No time for Lyme.

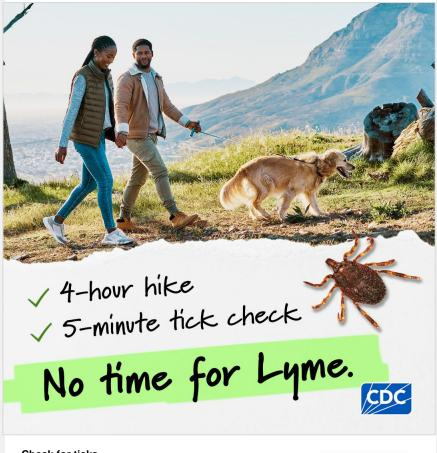
It takes only a few moments to prevent tick bites and protect against Lyme disease. Choose any (or all!) of the following actions:

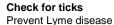
- · Treat outdoor clothes with permethrin.
- Use EPA-registered insect repellent.
- · Wear long, light-colored clothing.
- Do regular tick checks after time outside.





Doing regular tick checks is a quick and easy way to prevent tick bites and Lyme disease when you're spending time outside.





Learn More

•••



72 Comments 58 Shares



Comment





Quickly removing ticks can help stop Lyme disease. If you develop a rash or fever afterward, notify your healthcare provider.

## 15 minutes gardening 20 seconds removing a tick No time for Lyme.



Remove ticks ASAP Prevent Lyme disease

Learn More

•••



72 Comments 58 Shares



Comment





# Don't let ticks tag along.

Ticks aren't just a nuisance. They can infect you and your loved ones with Lyme disease. Use EPA-registered insect repellent and check for ticks after engaging in outdoor activities.

Learn more about tick prevention at **cdc-gov/lyme** 





Pets can pick up ticks, and ticks can carry Lyme disease. Make sure to check yourself and your pets for ticks regularly.





Learn More

•••



72 Comments 58 Shares



Like



⇔ Share



CONFIDENTIAL .



Fast action to remove ticks can prevent Lyme disease. If you develop a rash or fever after a tick bite, contact your doctor.



Prevent Lyme disease Remove ticks immediately

Learn More

•••



72 Comments 58 Shares

Share









### CRAWLING UP TO NO GOOD

Ticks are more than a nuisance. Their bites can cause Lyme disease. However, you can protect yourself against these blood-sucking hooligans with a layered approach that combines any (or all!) of these steps.

- ✓ Check for ticks after outdoor activity.
- ✓ Use EPA-registered insect repellent.
- ✓ Wear long, light colored clothing.
- ✓ Treat clothes with permethrin.



GET ALL THE FACTS AT CDC.GOV/LYME



### Look out for Lyme

**SOCIAL - RESPONSE** 

[Overlay, graphic of a tick being removed from someone's arm]

Remove trespassers from your premises.

Look out for Lyme

[Status]

Give attached ticks the boot ASAP to help prevent Lyme disease. If you get a rash or fever later on, talk to your doctor.

[Headline]

Remove ticks ASAP

[Subhead]

Look out for Lyme



### Look out for Lyme

SOCIAL - PREVENTION - Alternate line

[Overlay, graphic of a tick crawling above the sock-line on someone's leg]

Beware of hitch hikers on the trail.

Look out for Lyme

[Status]

Ticks aren't just tiny and sneaky. The little buggers can carry Lyme disease too. Do tick checks after spending time outside.

[Headline]

Prevent tick bites

[Subhead]

Look out for Lyme



