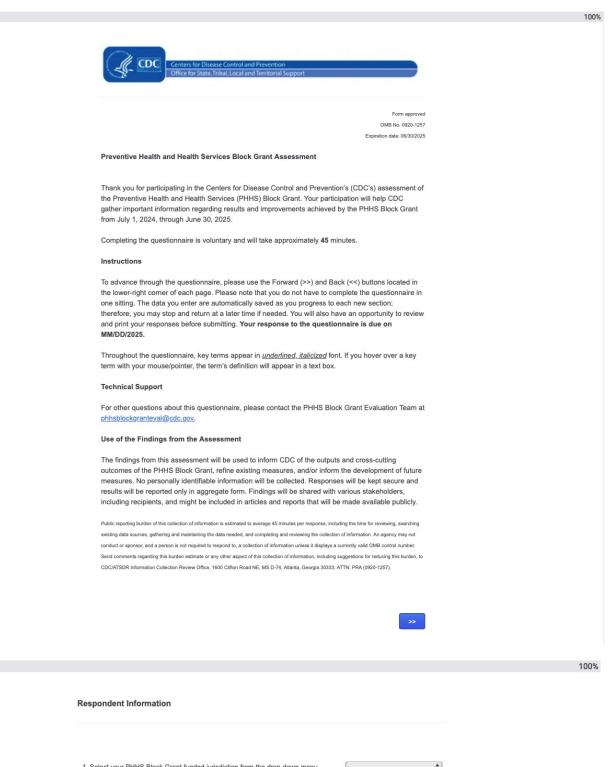
Screen 2



1. Select your PHHS Block Grant-funded jurisdiction from the drop-down menu.

II. Public Health Infrastructure

Public health infrastructure includes the organizational capacity (i.e., the systems, workforce, partnerships, and resources) that enables agencies to perform their core functions and provide essential services. Improvements to infrastructure may occur within the recipient health department, either department-wide or within a specific program, or across the recipient jurisdiction's public health system.

This section includes questions related to <u>measure 1.1</u> and <u>measure 1.2</u>, which are focused on two aspects of public health infrastructure respectively: 1) information systems capacity improvement and 2) quality improvement.



Screen 4

100%

Information Systems Capacity Improved - Measure 1.1


Please answer the following questions related to <u>information systems</u> that were newly developed, improved, and/or maintained through <u>PHHS Block Grant-funded support</u> during the <u>12-month reporting period</u>.



Screen 5

0%

2. Have any **agencies** in your jurisdiction used PHHS Block Grant funds to support development, improvement, and/or maintenance of one or more information systems?





Screen 6

0%

3. What type of **agency** in your jurisdiction used PHHS Block Grant funds to support development, improvement, and/or maintenance of one or more information systems? Select all that apply.



Data Collection Instrument: Web Version

Screen 6 continued

| | 3a. How many <u>unique</u> local health departments used development, improvement, and/or maintenance of one | | |
|----------|---|---|------|
| | Number of local health departments | | |
| | 3b. How many <u>unique</u> tribal health departments used development, improvement, and/or maintenance of one | | |
| | Number of tribal health departments | | |
| | 3c. How many <u>unique</u> local organizations used PHHS improvement, and/or maintenance of one or more infor | | |
| | Number of local organizations | | |
| | « | >> | |
| Screen 7 | | | 100% |
| | What is the total number of <u>unique</u> information syst and/or maintained by agencies within your jurisdiction? Number: | tems that were newly developed, improved, | |
| Screen 8 | « « | >> | |
| 0% | | | 100% |
| | 4a. What is the name/title of the newly developed, impre | oved, and/or maintained information system? | |
| | System #1 | | |
| | « < | >> | |

System

4a.1. What type of system was newly developed, improved, and/or maintained?

Laboratory data system

Surveillance system

Vital events database (e.g., birth, death, fetal death)

Registry (e.g., cancer registry)

Performance management system

Program administration

Financial management system

Human capital management system (e.g., human resources, personnel)

Health information exchange (HIE)

Electronic health record (EHR) system

Public health database (e.g., public facing database)

Public health digital library (e.g., publications, journals)

Online mapping system (e.g., GIS)

Other information system

4a.2. What type of agency developed, improved, and/or maintained this information system? Select all that apply.

Recipient health department

Local health department

Tribal health department

Local organization

Screen 9 continued

4a.2. What type of agency developed, improved, and/or maintained this information system? Select all that apply.

| Recipient health department |
|--|
| Local health department |
| Tribal health department |
| Local organization |
| |
| 4a.2a. For the recipient health department developed, improved, and/or maintained information systems, what types of agencies and how many used or had access to the system? |
| Number of local health departments: |
| |
| Number of tribal health departments: |
| Number of local organizations: |
| Number of local organizations. |
| Not sure |
| 4a.3. Which of the following best describes how PHHS Block Grant funds were used to support this information system capacity? |
| <u>Initiated</u> development of a new system or module |
| <u>Maintained</u> an existing system or module |
| Enhanced or expanded an existing system or module |
| <u>Sustained</u> or <u>restored</u> a system or module |
| |
| |
| << >> |

0% 100%

Recipient Health Department

Other (please specify)

| 5b. What is the total number of <u>unique</u> operations, programs, or services for which an efficiency and/or effectiveness improvement was achieved by your (recipient) health department using PHHS Block Grant-funded support? |
|--|
| Number: |
| |
| 5b.1. What types of improvements were achieved? Select all that apply. |
| Time saved |
| Reduced number of steps |
| <u>Costs saved</u> |
| Costs avoided |
| Revenue generated due to billable service |
| Increased staff satisfaction |
| Organizational design improvements |
| Quality enhancements of operations, programs, or services |
| Other (please specify) |
| |
| Other (please specify) |
| |
| Other (please specify) |
| |
| Other (please specify) |

<< |

| | | 100% |
|----------------------------------|--|--|
| | Recipient Health Department | |
| | 5b.2. Indicate the number of operati improvements: | ns, programs, or services that achieved the following |
| | | Number |
| | Time saved Reduced number of steps | |
| | <u>Costs saved</u> <u>Costs avoided</u> | |
| | Revenue generated due to billable servic | |
| | Increased staff satisfaction Organizational design improvements | |
| | Quality enhancements of operations, pro- | ams, or services |
| | | |
| | « | >> |
| Screen 15 (<i>N</i> nto Q5b) | ote: the numerical of value of '8, | shown below, is a piped-text entry based on the value inpu |
| 0% | | 100% |
| | | |
| | Recipient Health Department | |
| | Recipient Health Department | |
| | | rams, or services were PHHS Block Grant funds used |
| | 5b.3. For how many operations, proto: | rams, or services were PHHS Block Grant funds used should equal your previous response of 8. |
| | 5b.3. For how many operations, proto: | |
| | 5b.3. For how many operations, proto: | Number of operations, programs, or services (if none, enter a zero) |
| | 5b.3. For how many operations, proto: to: Note: The sum of your responses | Number of operations, programs, or services (if none, enter a zero) and/or effectiveness? |
| | 5b.3. For how many operations, proto: Note: The sum of your responses Initiate new efforts to improve efficiency Maintain ongoing efforts to improve efficiency and/or effeongoing from previous reporting period | Number of operations, programs, or services (if none, enter a zero) and/or effectiveness? |

| Local Health Departments |
|--|
| 5c. How many local health departments used PHHS Block Grant funds to achieve an efficiency and/or effectiveness improvement for an operation, program, or service? |
| Number of local health departments: |
| |
| 5c.1. What is the total number of <u>unique</u> operations, programs, or services for which an efficiency and/or effectiveness improvement was achieved by local health departments using PHHS Block Grant-funded support? |
| Number: |
| |
| 5c.2. What types of improvements were achieved? Select all that apply. |
| Time saved |
| Reduced number of steps |
| <u>Costs saved</u> |
| <u>Costs avoided</u> |
| Revenue generated due to billable service |
| Increased staff satisfaction |
| Organizational design improvements |
| Quality enhancements of operations, programs, or services |
| Other (please specify) |
| Others (alleges are settle) |
| Other (please specify) |
| Other (please specify) |

Other (please specify)

Other (please specify)

| Screen 17 | | | 10 | 00% |
|----------------------|---|------------------------|---------------------------|-------------------|
| | Local Health Departments | | | |
| | 5c.3. Indicate the number of operations, programs, or services that improvements: | achieved the following | | |
| | | Enter number | | |
| | Time saved | | | |
| | Reduced number of steps | | | |
| | Costs saved | | | |
| | Costs avoided Revenue generated due to billable service | | | |
| | Increased staff satisfaction | | | |
| | Organizational design improvements | | | |
| | Quality enhancements of operations, programs, or services | | | |
| | | | | |
| | | | | |
| | « | >> | l | |
| | _ | | | |
| Screen 18: (Note: th | e numerical of value of '8,' shown | helow is a nined- | text entry based on | the value input |
| into Q5c.1) | e numerical of value of 6, shown | below, is a pipeu- | text entry based on | i the value imput |
| 0% | | | | 100% |
| 0 70 | | | | 100 /0 |
| | | | | |
| | | | | |
| Loc | cal Health Departments | | | |
| | | | | |
| 5c.4 | 4. For how many operations, programs, or s | ervices were PHHS B | lock Grant funds used | |
| to: | | | | |
| | | | | |
| No | te: The sum of your responses should e | qual your previous re | esponse of 8. | |
| | | Ne | imber of operations, | |
| | | | ms, or services (if none, | |
| | | | enter a zero) | |
| <u>Ini</u> | itiate new efforts to improve efficiency and/or effe | ctiveness? | | |
| M | aintain ongoing efforts to improve efficiency and/ | or. | | |
| eff | fectiveness (i.e. efficiency and/or effectiveness ef | fort was | | |
| on | going from previous reporting period, but improv hieved during this reporting period)? | ement was | | |
| | | | | |
| <u>Er</u> | <u>nhance or expand</u> efforts to improve efficiency an fectiveness? | d/or | | |
| ell | echaches; | | | |
| | ustain or restore efforts to improve efficiency and | 'or | | |
| еп | fectiveness? | | | |
| | | | | |

Tribal Health Departments

5d. How many **tribal health departments** used PHHS Block Grant funds to achieve an efficiency and/or effectiveness improvement for an operation, program, or service?

Number of tribal health departments:

5d.1. What is the **total number** of <u>unique</u> operations, programs, or services for which an efficiency and/or effectiveness improvement was achieved by **tribal health departments** in your jurisdiction using PHHS Block Grant-funded support?

Number:

Screen 19 continued

5d.2. What types of improvements were achieved? Select all that apply.



<<

| Screen 20 | | | 1000 | |
|------------------------------------|---|----------------------------|--|-----------|
| 0% | | | 100% | |
| | Tribal Health Departments | | | |
| | | | | |
| | 5d.3. Indicate the number of operations, progra improvements: | ms, or services that achie | eved the following | |
| | | | Enter number | |
| | Time saved | | | |
| | Reduced number of steps | | | |
| | <u>Costs saved</u> | | | |
| | Costs avoided | | | |
| | Revenue generated due to billable service Increased staff satisfaction | | | |
| | Organizational design improvements | | | |
| | Quality enhancements of operations, programs, or serv | vices | | |
| | | | | |
| | | | | |
| | « | | >> | |
| | | | | |
| Screen 21: (Note: t into Q5d.1) | he numerical of value of '8,' | shown below | , is a piped-text entry based on the va | lue input |
| 0% | | | | 100% |
| | | | | |
| | | | | |
| Ti | ribal Health Departments | | | |
| | | | | |
| 5 | d.4. For how many operations, prog | rams, or services | s were PHHS Block Grant funds used | |
| to | : | | | |
| | | | | |
| N | ote: The sum of your responses : | snouia equai yo | ur previous response of 8. | |
| | | | Number of operations, | |
| | | | programs, or services (if none, enter a zero) | |
| | | | | |
| | Initiate new efforts to improve efficiency | and/or effectivenes | ss? | |
| | Maintain ongoing efforts to improve effici | | | |
| | effectiveness (i.e. efficiency and/or effect ongoing from previous reporting period, l | | | |
| | achieved during this reporting period)? | | | |
| | Enhance or expand efforts to improve ef | ficiency and/or | | |
| • | effectiveness? | | | |
| | Sustain or restore efforts to improve effic | ciency and/or | | |
| • | effectiveness? | | | |
| | | | | |
| | | | | |

Local organizations

| 5e. How many <u>local organizations</u> used PHHS Block Grant funds to achieve an efficiency and/or effectiveness improvement for an operation, program, or service? |
|---|
| Number of local organizations: |
| |
| 5e.1. What is the total number of <u>unique</u> operations, programs, or services for which an efficiency and/or effectiveness improvement was achieved by a local organization using |

Number:

PHHS Block Grant-funded support?

5e.2. What types of improvements were achieved? Select all that apply.

| Time saved |
|---|
| Reduced number of steps |
| <u>Costs saved</u> |
| Costs avoided |
| Revenue generated due to billable service |
| Increased staff satisfaction |
| Organizational design improvements |
| Quality enhancements of operations, programs, or services |
| Other (please specify) |
| |

<<

| Local Organizations | |
|--|----|
| 5e.3. Indicate the number of operations, programs, or services that achieved the following improvements: | |
| Enter number | |
| Time saved | |
| Reduced number of steps | |
| Costs saved | |
| Costs avoided | |
| Revenue generated due to billable service | |
| Increased staff satisfaction | |
| Organizational design improvements | |
| Quality enhancements of operations, programs, or services | |
| | |
| | |
| << | >> |

Screen 24: (Note: the numerical of value of '8,' shown below, is a piped-text entry based on the value input into Q5e.1)

Local Organizations

5e.4. For how many operations, programs, or services were PHHS Block Grant funds used to:

Note: The sum of your responses should equal your previous response of 8.

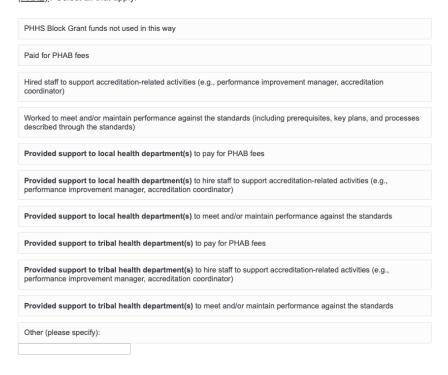
| | <u>Initiate new</u> efforts to improve efficiency and/or effectiveness? | Number of operations, programs, or services (if none, enter a zero) | |
|-----------|---|---|-----|
| | <u>Maintain</u> ongoing efforts to improve efficiency and/or effectiveness (i.e. efficiency and/or effectiveness effort was ongoing from previous reporting period, but improvement was achieved during this reporting period)? | | |
| | Enhance or expand efforts to improve efficiency and/or effectiveness? | | |
| | <u>Sustain</u> or <u>restore</u> efforts to improve efficiency and/or effectiveness? | | |
| Screen 25 | << | >> | |
| 0% | | 1 | 00% |
| | 5f. Was an established quality improvement method (e.g., Plan-Do-S by an agency to achieve any of the improvements in the efficiency and operation, program, or service you have reported on in this questionnal | or effectiveness of an | |
| | Yes | | |
| | No | | |
| | Not sure | | |
| | | | |
| | << | >> | |

Screen 25 continued (if 'yes' is selected for 5f)

Please provide the following information for one example of an improvement in the efficiency and/or effectiveness of an operation, program, or service for which a deliberate and defined quality improvement method was used by an agency:

| | 5f.1. Name/title of the operation, program, or service: | |
|-----------|--|----------|
| | | |
| | 5f.2. Specific issue being addressed through quality improvement: | |
| | | |
| | 5f.3. Quality improvement method used: | |
| | | fi. |
| | 5f.4. Brief description of the efficiency and/or effectiveness achieved: | |
| | | fi. |
| | | |
| | << >>> | |
| Screen 26 | | 100% |
| | To help us learn more about public health infrastructure improvements achieved through <u>PHHS Bloc Grant-funded support</u> during the <u>12-month reporting period</u> , please answer the following question focused on national standards and accreditation. | <u>k</u> |
| | << >>> | |

6. How did **your health department** use PHHS Block Grant funds to address national standards or conduct accreditation-related activities as established by the <u>Public Health Accreditation Board</u> (<u>PHAB)</u>? Select all that apply.



<<

>>

Screen 28

0% 100%

III. Emerging Needs


Emerging needs are public health issues that are beginning to present themselves as problems within the recipient's jurisdiction. They can affect the jurisdiction as a whole or specific areas within the jurisdiction, such as counties, tribes, and cities.

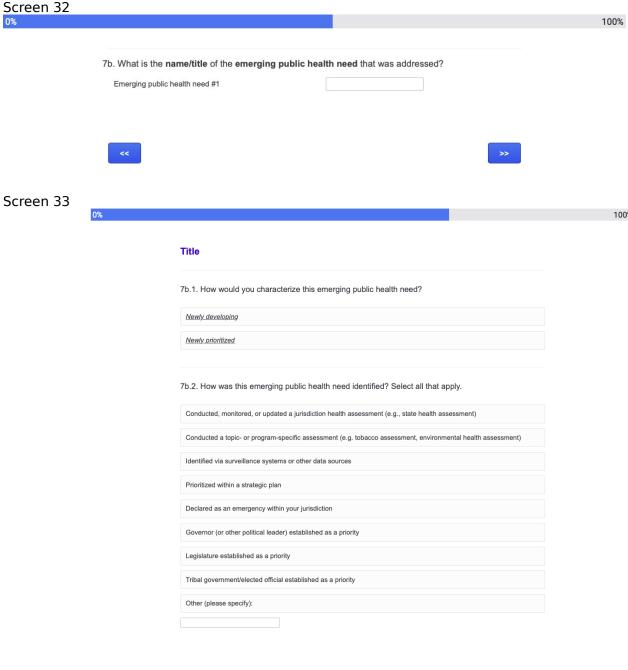
This section includes questions related to <u>measure 2.1</u>, which is focused on all types of emerging public health needs.

<<

>>







D% 100%

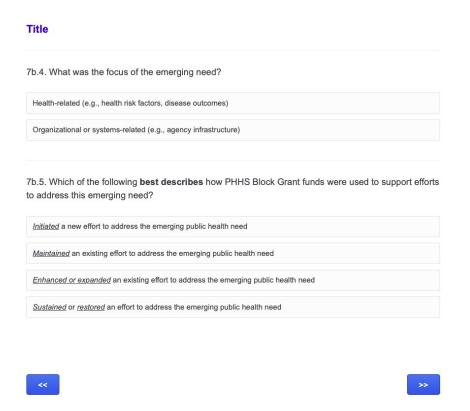
Title

7b.3. What <u>Healthy People 2030 health topic area</u> best aligns with the emerging need? Select the health topic area that was the primary focus for the emerging need.

| 1-Access to Health Services |
|---|
| 2-Adolescent Health |
| |
| 3-Arthritis |
| |
| 4-Blood Disorders and Blood Safety |
| 5-Cancer |
| |
| 6-Chronic Kidney Disease |
| |
| 7-Chronic Pain |
| |
| 8-Dementias, Including Alzheimer's Disease |
| |
| 9-Diabetes |
| |
| 10-Disability and Health |
| |
| 11-Early and Middle Childhood |
| |
| 12-Educational and Community-Based Programs |
| |
| 13-Environmental health |
| |
| 14- Family planning |
| |
| 15-Food safety |
| |
| 16-Global health |
| |
| 17-Health Communication and Health Information Technology |

Screen 34 continued

| 21-HIV |
|---|
| 22-Immunization and Infectious Diseases |
| 23-Injury and Violence Prevention |
| 24-Lesbian, gay, bisexual, and transgender Health |
| 25-Maternal, Infant, and Child Health |
| 26-Medical Product Safety |
| 27-Mental Health and Mental Disorders |
| 28-Nutrition and Weight Status |
| 29-Occupational Safety and Health |
| 30-Older Adults |
| 31-Oral Health |
| 32-Osteoporosis |
| 33-Physical Activity |
| 34-Preparedness |
| 35-Public Health Infrastructure |
| 36-Respiratory Diseases |
| 37-Sexually Transmitted Infections |
| 38-Sleep Health |
| 39-Social Determinants of Health |
| 40-Substance Use |
| 41-Tobacco Use |
| 42-Vision |



Screen 36 100%

Title

7b.4. What was the focus of the emerging need?

Health-related (e.g., health risk factors, disease outcomes) Organizational or systems-related (e.g., agency infrastructure)

7b.4a. What was the geographic area affected by this emerging need?

Jurisdiction-wide: Entire recipient jurisdiction Regional: More than one city, county, borough, etc. but not jurisdiction-wide Local: Limited to one city, county, borough, etc. Not sure

Screen 36 continued:

Screen 37

7b.4b. What was the size of the population potentially affected by this emerging need?

| b.4c. Please provide a brief description of how the population estimate was identified. | |
|---|--|
| | |
| b.5. Which of the following best describes how PHHS Block Grant funds were used to support efforts | |
| p address this emerging need? | |
| p address this emerging need? | |
| b address this emerging need? Initiated a new effort to address the emerging public health need | |
| | |
| Initiated a new effort to address the emerging public health need Maintained an existing effort to address the emerging public health need | |
| Initiated a new effort to address the emerging public health need Maintained an existing effort to address the emerging public health need Enhanced or expanded an existing effort to address the emerging public health need | |
| Initiated a new effort to address the emerging public health need Maintained an existing effort to address the emerging public health need Enhanced or expanded an existing effort to address the emerging public health need | |
| Initiated a new effort to address the emerging public health need Maintained an existing effort to address the emerging public health need Enhanced or expanded an existing effort to address the emerging public health need | |

IV. Evidence-Based Public Health

Evidence-based public health practice involves implementing effective interventions. It also includes both building and using evidence (i.e., data and information) to assess and define public health needs, prioritize public health needs for action, and determine the effectiveness of interventions.

This section includes questions related to <u>measure 3.1</u>, which is focused on a key aspect of evidence-based public health practice—implementing evidence-based public health interventions.

<<

>>

Recipient Health Department

8b.1. What is the total number of <u>unique</u> public health interventions that were implemented by your (recipient) health department through PHHS Block Grant-funded support?

Number of unique public health interventions:

8b.2. Which Healthy People 2030 health topic areas were addressed by the public health interventions implemented by your (recipient) health department? Select each health topic

Note: The number of health topic areas you select should be no greater than the number entered in the previous question.

area that was identified as the primary focus for an intervention.

| 1-Access to Health Services |
|---|
| 2-Adolescent Health |
| 3-Arthritis |
| 4-Blood Disorders and Blood Safety |
| 5-Cancer |
| 6-Chronic Kidney Disease |
| 7-Chronic Pain |
| 8-Dementias, Including Alzheimer's Disease |
| 9-Diabetes |
| 10-Disability and Health |
| 11-Early and Middle Childhood |
| 12-Educational and Community-Based Programs |
| 13-Environmental health |
| 14- Family planning |

Screen 41 continued

| 15-Food safety |
|---|
| 16-Global health |
| 17-Health Communication and Health Information Technology |
| 18-Healthcare-Associated Infections |
| 19-Hearing and Other Sensory or Communication Disorders |
| 20-Heart Disease and Stroke |
| 21-HIV |
| 22-Immunization and Infectious Diseases |
| 23-Injury and Violence Prevention |
| 24-Lesbian, gay, bisexual, and transgender Health |
| 25-Maternal, Infant, and Child Health |
| 26-Medical Product Safety |
| 27-Mental Health and Mental Disorders |
| 28-Nutrition and Weight Status |
| 29-Occupational Safety and Health |
| 30-Older Adults |
| 31-Oral Health |
| 32-Osteoporosis |
| 33-Physical Activity |
| 34-Preparedness |
| 35-Public Health Infrastructure |
| 36-Respiratory Diseases |
| 37-Sexually Transmitted Infections |
| 38-Sleep Health |
| 39-Social Determinants of Health |
| |

Screen 41 continued:

| 40-Substance Use | |
|------------------|----|
| 41-Tobacco Use | |
| 42-Vision | |
| | |
| | |
| << | >> |

Screen 42: Note: the numerical of value of '8,' shown below, is a piped-text entry based on the value input into Q8b.1. The rows displayed are equal to the items selected in 8b.2

100% Recipient Health Department 8b.3. For each Healthy People 2030 health topic area addressed, how many of the public health interventions implemented by your (recipient) health department were supported by rigorous, strong, moderate, weak or no evidence? Note: The sum of the interventions listed in this question should be equal to your previous answer of 8. No Rigorous Strong Moderate Weak evidence Not sure 1-Access to Health Services 2-Adolescent Health 3-Arthritis

Local Health Departments

8c.1. What is the **total number** of <u>unique</u> public health interventions that were implemented by **local health department** through PHHS Block Grant-funded support?

Number of unique public health interventions:

8c.2. Which <u>Healthy People 2030 health topic areas</u> were addressed by the public health interventions implemented by **local health departments**? Select each health topic area that was identified as the primary focus for an intervention.

Note: The number of health topic areas you select should be no greater than the number entered in the previous question.

| 1-Access to health services |
|---|
| 2-Adolescent health |
| 3-Arthritis |
| 4-Blood disorders and blood safety |
| 5-Cancer |
| 6-Chronic kidney disease |
| 7-Chronic Pain |
| 8-Dementias, including Alzheimer's disease |
| 9-Diabetes |
| 10-Disability and health |
| 11-Early and middle childhood |
| 12-Educational and community-based programs |
| 13-Environmental health |
| 14- Family planning |

Screen 43 continued

| 15-Food safety |
|---|
| 16-Global health |
| 17-Health Communication and Health Information Technology |
| 18-Healthcare-Associated Infections |
| 19-Hearing and Other Sensory or Communication Disorders |
| 20-Heart Disease and Stroke |
| 21-HIV |
| 22-Immunization and Infectious Diseases |
| 23-Injury and Violence Prevention |
| 24-Lesbian, gay, bisexual, and transgender Health |
| 25-Maternal, Infant, and Child Health |
| 26-Medical Product Safety |
| 27-Mental Health and Mental Disorders |
| 28-Nutrition and Weight Status |
| 29-Occupational Safety and Health |
| 30-Older Adults |
| 31-Oral Health |
| 32-Osteoporosis |
| 33-Physical Activity |
| 34-Preparedness |
| 35-Public Health Infrastructure |
| 36-Respiratory Diseases |
| 37-Sexually Transmitted Infections |
| 38-Sleep Health |
| 39-Social Determinants of Health |
| |

Screen 43 continued:

| 40-Substance abuse | |
|--------------------|----|
| 41-Tobacco use | |
| 42-Vision | |
| | |
| | |
| << | >> |

Screen 44: Note: the numerical of value of '8,' shown below, is a piped-text entry based on the value input into O8c.1. The rows displayed are equal to the items selected in 8c.2

into Q8c.1. The rows displayed are equal to the items selected in 8c.2 0% 100% **Local Health Departments** 8c.3. For each Healthy People 2030 health topic area addressed, how many of the public health interventions implemented by local health departments were supported by rigorous, strong, moderate, weak or no evidence? Note: The sum of the interventions listed in this question should be equal to your previous answer of 8. No Rigorous Strong Moderate Weak evidence Not sure 1-Access to health services 2-Adolescent health 3-Arthritis



Local Health Departments 8c.3a. How many of the public health interventions with either weak or no evidence were untested, new, and/or innovative? 8c.3b. For how many of the public health interventions with either weak or no evidence were data or information collected to determine the intervention's effectiveness at achieving intended outcomes? Screen 46 100% Tribal Health Departments 8d.1. What is the total number of unique public health interventions that were implemented by tribal health departments through PHHS Block Grant-funded support? Number of unique public health interventions: 8d.2. Which Healthy People 2030 health topic areas were addressed by the public health interventions implemented by tribal health departments? Select each health topic area that was identified as the primary focus for an intervention. Note: The number of health topic areas you select should be no greater than the number entered in the previous question. 1-Access to health services 2-Adolescent health 3-Arthritis 4-Blood disorders and blood safety

5-Cancer

7-Chronic Pain

6-Chronic kidney disease

Screen 46 continued

| 8-Dementias, Including Alzheimer's Disease |
|---|
| 9-Diabetes |
| 10-Disability and Health |
| 11-Early and Middle Childhood |
| 12-Educational and Community-Based Programs |
| 13-Environmental health |
| 14- Family planning |
| 15-Food safety |
| 16-Global health |
| 17-Health Communication and Health Information Technology |
| 18-Healthcare-Associated Infections |
| 19-Hearing and Other Sensory or Communication Disorders |
| 20-Heart Disease and Stroke |
| 21-HIV |
| 22-Immunization and Infectious Diseases |
| 23-Injury and Violence Prevention |
| 24-Lesbian, gay, bisexual, and transgender Health |
| 25-Maternal, Infant, and Child Health |
| 26-Medical Product Safety |
| 27-Mental Health and Mental Disorders |
| 28-Nutrition and Weight Status |
| 29-Occupational Safety and Health |
| 30-Older Adults |
| 31-Oral Health |
| 32-Osteoporosis |
| |

Screen 46 continued:

| 33-Physical activity | |
|------------------------------------|--|
| 34-Preparedness | |
| 35-Public health infrastructure | |
| 36-Respiratory diseases | |
| 37-Sexually transmitted infections | |
| 38-Sleep health | |
| 39-Social determinants of health | |
| 40-Substance abuse | |
| 41-Tobacco use | |
| 42-Vision | |
| | |
| | |
| | |

Screen 47: Note: the numerical of value of '8,' shown below, is a piped-text entry based on the value input into Q8d.1. The rows displayed are equal to the items selected in 8d.2

0% 100%

Tribal Health Departments

8d.3. For each <u>Healthy People 2030 health topic area</u> addressed, how many of the public health interventions implemented by tribal health departments were supported by <u>rigorous</u>, <u>strong</u>, <u>moderate</u>, <u>weak</u> or <u>no evidence?</u>

Note: The sum of the interventions listed in this question should be equal to your previous answer of 8.

| | Rigorous | Strong | Moderate | Weak | No evidence | Not sure |
|-----------------------------|----------|--------|----------|------|----------------|----------|
| 1-Access to health services | | | | | | |
| 2-Adolescent health | | | | | | |
| 3-Arthritis | | | | | | |

<<

Screen 49

Tribal Health Departments 8d.3a. How many of the public health interventions with either weak or no evidence were untested, new, and/or innovative? 8d.3b. For how many of the public health interventions with either weak or no evidence were data or information collected to determine the intervention's effectiveness at achieving intended outcomes?

8e.1. What is the **total number** of <u>unique</u> public health interventions that were implemented by **local organizations** through PHHS Block Grant-funded support?

Number of unique public health interventions:

8e.2. Which <u>Healthy People 2030 health topic areas</u> were addressed by the public health interventions implemented by <u>local organizations</u>? Select each health topic area that was identified as the primary focus for an intervention.

Note: The number of health topic areas you select should be no greater than the number entered in the previous question.



Screen 49 continued

| nued |
|---|
| 9-Diabetes |
| 10-Disability and Health |
| 11-Early and Middle Childhood |
| 12-Educational and Community-Based Programs |
| 13-Environmental health |
| 14- Family planning |
| 15-Food safety |
| 16-Global health |
| 17-Health Communication and Health Information Technology |
| 18-Healthcare-Associated Infections |
| 19-Hearing and Other Sensory or Communication Disorders |
| 20-Heart Disease and Stroke |
| 21-HIV |
| 22-Immunization and Infectious Diseases |
| 23-Injury and Violence Prevention |
| 24-Lesbian, gay, bisexual, and transgender Health |
| 25-Maternal, Infant, and Child Health |
| 26-Medical Product Safety |
| 27-Mental Health and Mental Disorders |
| 28-Nutrition and Weight Status |
| 29-Occupational Safety and Health |
| 30-Older Adults |
| 31-Oral Health |
| 32-Osteoporosis |
| |

Screen 49 continued:

| 33-Physical activity | |
|----------------------------------|----|
| 34-Preparedness | |
| 35-Public health infrastructure | |
| 36-Respiratory diseases | |
| 37-Sexually transmitted diseases | |
| 38-Sleep health | |
| 39-Social determinants of health | |
| 40-Substance abuse | |
| 41-Tobacco use | |
| 42-Vision | |
| | |
| | |
| ee ee | >> |

Screen 50: Note: the numerical of value of '8,' shown below, is a piped-text entry based on the value input into Q8e.1. The rows displayed are equal to the items selected in 8e.2

| | | | | | | 100 |
|--|---------------------|---------------------|----------|------|----------|----------|
| | | | | | | |
| | | | | | | |
| Recipient Health Dep | artment | | | | | |
| | | | | | | |
| 8b.3. For each Healthy People 2030 health topic area addressed, how many of the public | | | | | | |
| health interventions implemented by your (recipient) health department were supported by | | | | | | |
| rigorous, strong, mode | <u>rate, weak</u> o | r <u>no evide</u> i | nce? | | | |
| | | | | | | |
| Note: The sum of the interventions listed in this question should be equal to your | | | | | | o your |
| previous answer of 8 | | | | | | |
| | | | | | No | |
| | Rigorous | Strong | Moderate | Weak | evidence | Not sure |
| 1-Access to Health | | | | | | |
| Services | | | | | | |
| 2-Adolescent Health | | | | | | |
| 3-Arthritis | | | | | | |
| | | | | | | |

<<

| Screen 51 | | |
|-----------|--|------|
| 0% | | 100% |
| | | |
| | Local Organizations | |
| | 8e.3a. How many of the public health interventions with either <u>weak</u> or <u>no evidence</u> were untested, new, and/or <u>innovative?</u> | |
| | 8e.3b. For how many of the public health interventions with either <u>weak</u> or <u>no evidence</u> were data or information collected to determine the intervention's effectiveness at achieving intended outcomes? | |
| | << >> | |
| Screen 52 | | |
| 0% | | 100% |
| | To help us learn more about evidence-based public health practice implemented through <u>PHHS Block Grant-funded support</u> during the <u>12-month reporting period</u> , please answer the following questions focused on 1) building the evidence base for public health, and 2) making evidence-based decisions. | |
| | << >> | |

9. How did **your health department** use PHHS Block Grant funds to support <u>building the evidence</u> <u>base for public health</u>? Select all that apply.

PHHS Block Grant funds not used in this way Conducted, monitored, or updated a jurisdiction health assessment (e.g., state health assessment) Conducted a topic- or program-specific assessment (e.g., tobacco assessment, environmental health assessment) Analyzed or monitored surveillance or other types of data Provided support to local health department(s) to conduct, monitor, or update a community health assessment Provided support to local health department(s) to conduct a topic- or program-specific assessment (e.g., tobacco assessment, environmental health assessment) Provided support to local health department(s) to analyze or monitor surveillance or other types of data Provided support to tribal health department(s) to conduct, monitor, or update a tribal health assessment Provided support to tribal health department(s) to conduct, monitor, or update a community health assessment Provided support to tribal health department(s) to conduct a topic- or program-specific assessment (e.g., tobacco assessment, environmental health assessment) Provided support to tribal health department(s) to analyze or monitor surveillance or other types of data Provided support to local organization(s) to conduct, monitor, or update a community health assessment Provided support to local organization(s) to conduct a topic- or program-specific assessment (e.g., tobacco assessment, environmental health assessment) Provided support to local organization(s) to analyze or monitor surveillance or other types of data Other (please specify):

100%

10. How did **your health department** use PHHS Block Grant funds to support <u>evidence-based</u> <u>decision making</u>? Select all that apply.

Developed or updated a jurisdiction's health improvement plan (e.g., state health improvement plan) based on a jurisdiction health assessment (e.g., state health assessment)

Developed or updated a community health improvement plan based on a community health assessment

Developed or updated a topic- or program-specific action plan

Provided support to local health department(s) to develop or update a community health improvement plan

Provided support to local health department(s) to develop or update a topic- or program-specific action plan

Provided support to tribal health department(s) to develop or update a tribal health improvement plan based on tribal health assessment

Provided support to tribal health department(s) to develop or update a tribal community health improvement plan

Provided support to tribal health department(s) to develop or update a tribal community health improvement plan

Provided support to tribal health department(s) to develop or update a topic- or program-specific action plan

Provided support to local organization(s) to develop or update a community health improvement plan

Provided support to local organization(s) to develop or update a topic- or program-specific action plan

Other (please specify):

You have reached the end of the survey. On the next page, you will be given an opportunity to review and print your responses

<<

Review your responses >>

You have not yet submitted your responses. Please review your responses to the survey below. Please review your responses to the survey below. You may also print a copy of your responses for your records. Use the back button (ii<ii) below to make any changes.

You may print a copy of your responses for your record using the "Download PDF" link.

If you are finished reporting your data, please scroll to the bottom of this page and **click the forward (>>) button to submit the questionnaire.** You will not be able to return to the questionnaire after submitting your responses.

To revise a response after submission, please contact ASTHO's Evaluation Team (evaluation@astho.org/202-371-9090).

Thank you!

Below is a summary of your responses

Download PDF

Screen 56

0%

Thank you!

Thank you for taking the time to participate in this assessment of the PHHS Block Grant. Please contact the PHHS Block Grant Evaluation Team at phhsblockgranteval@cdc.gov if you have any questions. Also, please feel free to provide any feedback about this survey, the process used to collect/report the required information, or the measures in general to phhsblockgranteval@cdc.gov.